



## HONASA CONSUMER LIMITED

Corporate Identity Number: U74999DL2016PLC306016					
<b>REGISTERED OFFICE</b>	CORPORATE	CONTACT	EMAIL AN	ND TELEPHONE	WEBSITE
	OFFICE	PERSON			
Unit No. 404, 4th Floor, City		3 0	E-mail: compli	iance@mamaearth.in	www.honasa.in
Centre, Plot No. 05, Sector -					
12, Dwarka – South West			<b>Telephone:</b> +9	1 124 4071960	
Delhi, New Delhi – 110 075,					
India	Haryana, India	Officer			
THE PRO	<b>DMOTERS OF OUR C</b>			AND GHAZAL ALA	GH
		DETAILS OF THE	1		
Туре	Fresh Issue size	Offer for Sale size	Total Offer size	Eligibility an	
Fresh Issue and Offer for Sale	Fresh issue of up to [●] Equity Shares aggregating up to ₹3,650.00 million		Equity Shares aggregating up	Regulation 6(2) of Exchange Board of Ind Disclosure Requirement as amended, ("SEBI For details in relation among Qualified Instit Institutional Investor	ICDR Regulations"). a to share reservation tutional Buyers, Non- s, Retail Individual Employees, see "Offer"
	DETA	ILS OF THE OFFE		Structure on page 383	) <b>.</b>
	DETA			WEIGHTED AVE	ERAGE COST OF
NAME OF THE SELLING SHAREHOLDER	ТҮРЕ	NUMBER OF EQU OFFER		ACQUISITION (I	N ₹ PER EQUITY RE) <sup>#</sup>
	Promoter Selling	Up to 3,186,300	Equity Shares		
Varun Alagh	Shareholder	aggregating up to 3		itegiig	,1010
		Up to 100,000	Equity Shares	Neglig	vible**
Ghazal Alagh	Shareholder	aggregating up to	1 2	1.08.6	,
		Up to 7,972,478		7.	33
Fireside Ventures Fund	Shareholder	aggregating up to			
G (°	Investor Selling	Up to 9,566,974	Equity Shares	112	2.07
Sofina	Shareholder	aggregating up to	₹ [•] million		
C( 11 )	Investor Selling	Up to 10,942,522		7.	82
Stellaris	Shareholder	aggregating up to	₹ [•] million		
W 1D 11	Other Selling	Up to 1,193,250	Equity Shares	3.	21
Kunal Bahl	Shareholder	aggregating up to			
Rishabh Harsh Mariwala		gUp to 5,700,188	Equity Shares	6.	05
	Shareholder	aggregating up to			
Rohit Kumar Bansal		Up to 1,193,250		3.	21
Konit Kunai Dalisai	Shareholder	aggregating up to	₹ [●] million		
Shilna Shetty Kundra	Other Selling	Up to 1,393,200		41	.86
Shilpa Shetty Kundra	Other Selling Shareholder	aggregating up to	₹ [•] million		.86

# As certified by B.B. & Associates, Chartered Accountants, by way of their certificate dated October 23, 2023. \*\* Negligible as below 0.01

**RISKS IN RELATION TO THE FIRST OFFER** 

This being the first public issue of Equity Shares of our Company, there has been no formal market for the Equity Shares. The face value of each Equity Share is ₹10. The Floor Price, Cap Price and Offer Price (determined by our Company, the Promoter Selling Shareholders and the Investor Selling Shareholders in consultation with the Book Running Lead Managers, in accordance with the SEBI ICDR Regulations), and on the basis of the assessment of market demand for the Equity Shares by way of the Book Building Process as stated in "*Basis for Offer Price*" on page 122 should not be taken to be indicative of the market price of the Equity Shares after the Equity Shares

are listed. No assurance can be given regarding an active or sustained trading in the Equity Shares or regarding the price at which the Equity Shares will be traded after listing.

**GENERAL RISK** 

Investments in equity and equity-related securities involve a degree of risk and Bidders should not invest any funds in the Offer unless they can afford to take the risk of losing their entire investment. Bidders are advised to read the risk factors carefully before taking an investment decision in the Offer. For taking an investment decision, Bidders must rely on their own examination of our Company and the Offer, including the risks involved. The Equity Shares in the Offer have neither been recommended, nor approved by the Securities and Exchange Board of India ("**SEBI**"), nor does SEBI guarantee the accuracy or adequacy of the contents of this Red Herring Prospectus. Specific attention of the Bidders is invited to "*Risk Factors*" on page 36.

**ISSUER'S AND SELLING SHAREHOLDERS' ABSOLUTE RESPONSIBILITY** 

Our Company, having made all reasonable inquiries, accepts responsibility for and confirms that this Red Herring Prospectus contains all information with regard to our Company and the Offer which is material in the context of the Offer, that the information contained in this Red Herring Prospectus is true and correct in all material aspects and is not misleading in any material respect, that the opinions and intentions expressed herein are honestly held and that there are no other facts, the omission of which makes this Red Herring Prospectus as a whole or any of such information or the expression of any such opinions or intentions misleading in any material respect. Each of the Selling Shareholders, severally and not jointly, accepts responsibility for and confirms only the statements expressly and specifically made by them in this Red Herring Prospectus to the extent of information specifically pertaining to them and their respective portion of the Offered Shares and assumes responsibility that such statements are true and correct in all material respect. Each of the Selling Shareholders, including, *inter alia*, any of the statements made by or relating to our Company or our Company's business or any other Selling Shareholder or any other person(s).

LISTING

The Equity Shares that will be offered through this Red Herring Prospectus are proposed to be listed on the BSE Limited ("**BSE**") and National Stock Exchange of India Limited ("**NSE**"). For the purposes of the Offer, NSE is the Designated Stock Exchange.

BOOK RUNNING LEAD MANAGERS								
Names and Logos of the	ie BRLMs C		Contact Person		E-mail and Telephone			
kotak*			Ganesh Rane		E-mail: honasa.ipo@kotak.com		m	
	-				<b>Tel:</b> +91 22 4336 0000			
Kotak Mahindra Capital	Company							
Limited								
Citi		-	Vedika Chitnis	5	E-mail: honasaipo@citi.com			
Citigroup Global Markets	India Privata				<b>Tel:</b> +9	1 22 6175	9999	
Limited	inula i livate							
			Prachee Dhuri		E-mail: honasa.ipo@jmfl.com			
JM FINANCIAL			I fachee Dhuff		<b>Tel:</b> + 91 22 6630 3030			
JM Financial Limited				101. 1	/1 22 0050	5050		
		Nidhi Wangnoo/ Himanshi Arora		F mail	HONAS	A IPO@jpn	organ com	
LPMorgan		Them wanghoo, Timanshi Thora			1 22 6157		iorgan.com	
5444					1 01. 19	1 22 0137	3000	
J.P. Morgan India Private Limited								
		REGIST	RAR TO THE		1			
Name of the Registrar		Contac	et Person	E-mail and Telephone				
KFin Technologies Limited		M Mura	li Krishna	E-mail: hcl.ipo@kfintech.com		n		
(formerly known as KFin Technologies Private Limited)				<b>Tel:</b> +9	01 40 6716	2222		
BID/ OFFER PERIOD								
ANCHOR INVESTOR	Monday, Octo	ber 30, 2023*	BID/	Tuesday,	BID/	OFFER	CLOSES	Thursday,
<b>BID/ OFFER PERIOD</b>			OFFER	October 31,	ON**			November 2,
OPENS AND CLOSES			OPENS ON	2023				2023**
ON*								

\* Our Company, the Promoter Selling Shareholders and the Investor Selling Shareholders may, in consultation with the BRLMs, consider participation by Anchor Investors in accordance with the SEBI ICDR Regulations. The Anchor Investor Bid/ Offer Period shall be one Working Day prior to the Bid/ Offer Opening Date i.e., Monday, October 30, 2023.

\*\* The UPI mandate end time and date shall be at 5:00 p.m. on Bid/Offer Closing Day i.e., Thursday, November 2, 2023.



#### HONASA CONSUMER LIMITED

Our Company was incorporated as 'Honasa Consumer Private Limited' at New Delhi as a private limited company under the Companies Act, 2013, pursuant to a certificate of incorporation dated September 16, 2016, issued by the RoC. Subsequently, our Company was converted to a public limited company and the name of our Company changed to 'Honasa Consumer Limited' pursuant to a Shareholder's resolution dated October 26, 2022 and a fresh certificate of incorporation dated November 11, 2022 was issued by the RoC. For details in relation to changes in the registered office of our Company, see "*History and Certain Corporate Matters*" on page 188. **Registered Office:** Unit No. 404, 4<sup>th</sup> Floor, City Centre, Plot No. 05, Sector - 12, Dwarka – South West Delhi, New Delhi – 110 075, India **Corporate Office:** 10<sup>th</sup> & 11<sup>th</sup> Floor, Capital Cyberscape, Ullahwas, Sector 59, Gurugram 122 102, Haryana, India **Telephone:** +91 124 4071906; **Contact person:** Dhanraj Dagar, Company Secretary and Compliance Officer **F. melic compliance** for the regulation regilization r

is compliance@mamaearth.in; Website: www.honasai.i; Corporate Identity Numer: U7499DL2016PLC306016 THE PROMOTERS OF OUR COMPANY ARE VARUN ALAGH AND GHAZAL ALAGH

THÉ PROMOTERS OF OUR COMPANY ARE VARUN ALAGH AND GHAZAL ALAGH INITIAL PUBLIC OFFER OF UP TO [●] EQUITY SHARES OF FACE VALUE OF ₹ 10 EACH ("EQUITY SHARES") OF HONASA CONSUMER LIMITED ("COMPANY" OR "ISSUER") FOR CASH AT A PRICE OF ₹ [●] PER EQUITY SHARE (INCLUDING A SHARE PREMIUM OF ₹ |●] PER EQUITY SHARE) ("OFFER PRICE") AGGREGATING UP TO ₹ |●] MILLION COMPRISING A FRESH ISSUE OF UP TO |●] EQUITY SHARES AGGREGATING UP TO ₹ 3,650.00 MILLION BY OUR COMPANY ("FRESH ISSUE") AND AN OFFER FOR SALE OF UP TO 41,248,162 EQUITY SHARES AGGREGATING UP TO ₹ |●] MILLION NO ("OFFERED SHARES") BY THE SELLING SHAREHOLDERS, COMPRISING UP TO 3,186,300 EQUITY SHARES AGGREGATING UP TO ₹ |●] MILLION BY VARUN ALAGH AND UP TO 100,000 EQUITY SHARES AGGREGATING UP TO ₹ | |●] MILLION BY GHAZAL ALAGH (THE ~PROMOTER SELLING SHAREHOLDERS"), UP TO 7,972,478 EQUITY SHARES AGGREGATING UP TO ₹ |●] MILLION BY FIRESIDE VENTURES INVESTMENT TRUST IN TO 1072,478 EQUITY SHARES AGGREGATING UP TO ₹ |●] MILLION BY FIRESIDE VENTURES INVESTMENT TRUST) ACTING THROUGH ITS TRUSTEE CATALYST TRUSTEESHIP LIMITED (ERSTWHILE MILESTONE TRUSTEESHIP SERVICES PRIVATE LIMITED) AND DULY REPRESENTED BY ITS INVESTMENT MANAGER, FIRESIDE INVESTMENT ADVISORY LLP, UP TO 9,566,974 EQUITY SHARES AGGREGATING UP TO ₹ |●] MILLION BY SOFINA VENTURE PARTNERS INDIA 1, (A SCHEME OF FILLARIS VENTURE PARTNERS INDIA 1, (A SCHEME OF TELLARIS VENTURE PARTNERS INDIA 1, (A

THE OFFER INCLUDES A RESERVATION OF UP TO [•] EQUITY SHARES, AGGREGATING UP TO ₹ 10 MILLION (CONSTITUTING UP TO [•]% OF THE POST-OFFER PAID-UP EQUITY SHARE CAPITAL), FOR SUBSCRIPTION BY ELIGIBLE EMPLOYEES ("EMPLOYEE RESERVATION PORTION"). THE OFFER LESS THE EMPLOYEE RESERVATION PORTION IS HEREINAFTER REFERRED TO AS THE "NET OFFER". THE OFFER AND THE NET OFFER SHALL CONSTITUTE [•]% AND [•]%, RESPECTIVELY, OF THE POST-OFFER PAID-UP EQUITY SHARE CAPITAL OF OUR COMPANY.

THE FACE VALUE OF EQUITY SHARES IS ₹ 10 EACH. THE OFFER PRICE IS [+] TIMES THE FACE VALUE OF THE EQUITY SHARES. THE PRICE BAND AND THE MINIMUM BID LOT WILL BE DECIDED BY OUR COMPANY, THE PROMOTER SELLING SHAREHOLDERS AND THE INVESTOR SELLING SHAREHOLDERS IN CONSULTATION WITH THE BOOK RUNNING LEAD MANAGERS AND WILL BE ADVERTISED IN ALL EDITIONS OF AN ENGLISH NATIONAL DAILY NEWSPAPER FINANCIAL EXPRESS AND ALL EDITIONS OF A HINDI NATIONAL DAILY NEWSPAPER, JANSATTA (HINDI ALSO BEING THE REGIONAL LANGUAGE OF NEW DELHI, WHERE OUR REGISTERED OFFICE IS LOCATED) EACH WITH WIDE CIRCULATION, AT LEAST TWO WORKING DAYS PRIOR TO THE BID/ OFFER OPENING

THE REGIONAL LANGUAGE OF NEW DELHI, WHERE OUR REGISTERED OFFICE IS LOCATED) EACH WITH WIDE CIRCULATION, AT LEAST TWO WORKING DAYS PRIOR TO THE BID/ OFFER OPENING DATE AND SHALL BE MADE AVAILABLE TO BSE AND NSE (TOGETHER WITH BSE, THE "STOCK EXCHANGES") FOR THE PURPOSE OF UPLOADING ON THEIR RESPECTIVE WEBSITES. In case of any revision to the Price Band, the Bid/ Offer Period will be extended by at least three additional Working Days following such revision of the Price Band, subject to the Bid/ Offer Period and exceeding 10 Working Days. In cases of force majeure, banking strike or similar circumstances, our Company, the Promoter Selling Shareholders and the Investor Selling Shareholders may, in consultation with the Book Running Lead Managers, for reasons to be recorded in writing, extend the Bid/ Offer Period for a minimum of three Working Days, subject to the Bid/ Offer Period into the Stock Exchanges, by issuing a public notice, and also by indicating the change on the respective websites of the Book Running Lead Managers and at the terminals of the Syndicate Members and by intimation to Self-Certified Syndicate Banks ("SCBB"), other Designated Intermediaries and the Sponsor Banks, as applicable. This is an Offer in terms of Rule 19(2)(b) of the SCRR read with Regulation 31 of the SEBI ICDR Regulations. This Offer is being made through the Book Building Process in compliance with Regulation 6(2) of the SEBI ICDR Regulations and 15% of the Offer shall be available for allocation to bank boards to any corvisident thas to company, the Protion (1) myoided that our Company, the Protion of The SEBI ICDR Regulations and to 6(2) of the SCBI ICDR Regulation 6(2) of the SEBI ICDR Regulations of the Stati Lord available for allocation to hone hord for statice available for allocation to achord into the Andre Portion (1) "GBB" and such and the reverted Selling CBB" and such anot the sevent of indext endowers selling CBB Records and the Inve Shareholders and the Investor Selling Shareholders, in consultation with the BRLMs, may allocate up to 60% of the QIB Portion to Anchor Investors on a discretionary basis in accordance with the SEBI ICDR Regulations ("Anchor Investor Portion"), of which one-in the Anchor Investor Portion, the balance Equity Shares shall be added to the Net QIB Portion. Further, 5% of the Net QIB Portion shall be available for allocation on a proportionate basis to Mutual Funds only and the remainder of the Net QIB Portion shall be available for allocation on a proportionate basis to all QIBs (other than Anchor Investors) including Mutual Funds, subject to valid Bids being received from shall be available for allocation on a proportionate basis to Mutual Funds only and the remainder of the Net QIB Portion. Further, 5% of the Net QIB Portion for proportionate allocation to QIBs. (ruther, not more than 15% of the Offer shall be available for allocation to Non-Institutional Bidders of which (a) one third portion shall be reserved for Bidders with application size of more than 70.20 million and up to 1.00 million; and (b) two-thirds of the portion shall be reserved for Bidders with application size of more than 10% of the Offer shall be available for allocation to Regulations, subject to valid Bids being received from them at or above the Offer Price. Further, Equity Shares available for allocated to Bidders in other sub-categories may be allocated with the SEBI ICDR Regulations, subject to valid Bids being received from them at or above the Offer Price. Further, Equity Shares available for allocation to a proportionate allocation to event the SEBI ICDR Regulations, subject to valid Bids being received from them at or above the Offer Price. Further, Equity Shares with Bell Econder and the SEBI ICDR Regulations, subject to valid Bids being received from them at or above the Offer Price. All Bidders (except Anchor Investors) are required to mandatorily utilis the Application Supported by Bickee Annount ("ASBA") process by providing d

**KISKS IN RELATION TO THE FIRST OFFER**This being the first public issue of Equity Shares of our Company, there has been no formal market for the Equity Shares. The face value of each Equity Share is ₹ 10. The Floor Price, Cap Price and Offer Price (determined by our Company, the Promoter Selling Shareholders, in consultation with the Book Running Lead Managers, in accordance with the SEBI ICDR Regulations), and on the basis of the assessment of market demand for the Equity Shares by way of the Book Building Process as stated in "*Basis for Offer Price*" on page 122 should not be considered to be indicative of the market price of the Equity Shares after the Equity Shares are listed. No assurance can be given regarding an active or sustained trading in the Equity Shares or regarding the price at which the Equity Shares will be traded after listing. GENERAL RISK

stments in equity and equity-related securities involve a degree of risk and Bidders should not invest any funds in the Offer unless they can afford to take the risk of losing their investment. Bidders are advised to read the risk factors carefully before taking an stment decision in the Offer unless they can afford to take the risk involved. The Equity Shares in the Offer have neither been recommended, nor approved by the SEBI, nor SEBI guarantee the accuracy or adequacy of the contents of this Red Herring Prospectus. Specific attention of the Bidders is involved to "*Risk Factors*" on page 26. ISSUER'S AND THE SELLING SHAREHOLDERS' ABSOLUTE RESPONSIBILITY

ISSUEUCS AND THE SELLING SHAREHOLIDERS' ABSOLUTE RESPONSIBILITY
ISSUEUTS AND THE SELLING SHAREHOLIDERS' ABSOLUTE RESPONSIBILITY
OUr Company, having made all reasonable inquiries, accepts responsibility for and confirms that this Red Herring Prospectus contains all information with regard to our Company and the Offer, which is material in the context of the Offer, that the information contained
in this Red Herring Prospectus is true and correct in all material aspects and is not misleading in any material respect, that the opinions and intentions expressed herein are honestly held and that there are no other facts, the omission of which makes this Red Herring
Prospectus as a whole or any of such information or the expression of any such opinions or intentions misleading in any material respect. Each of the Selling Shareholders, severally and not jointly, accepts responsibility for and confirms only the statements expressly and
psecifically made by them in this Red Herring Prospectus to the extent of information specifically pertaining to them and their respective portion of the Offered Shares and assumes responsibility that such statements are true and correct in all material respects. And not
misleading in any material respects as a General their respect. Each of the Selling Shareholders assume no responsibility, as a Selling Shareholder, for any other statement in this Red Herring Prospectus, inter *alia*, any of the statements made by or relating to our Company or any other
Selling Shareholder or any other persons(s)

#### LISTING

The Equity Shares that will be offered through this Red Herring Prospectus are proposed to be listed on the Stock Exchanges. Our Company has received 'in-principle' approvals from BSE and NSE for the listing of the Equity Shares pursuant to their letters dated January 18, 2023 and January 19, 2023, respectively. For the purposes of the Offer, the Designated Stock Exchanges shall be NSE. A signed copy of this Red Herring Prospectus has been filed with the RoC in accordance with Section 32 of the Companies Act, 2013, and the Prospectus shall be delivered to the RoC for filing. For details of the material contracts and documents that will be available for inspection from the date of this Red Herring Prospectus up to the Bid/ Offer Closing Date, see "Material Contracts and Documents for Inspection" on page 408.

	REGISTRAR TO THE OFFER			
kotak <sup>®</sup>	citi	JM FINANCIAL	J.P.Morgan	KEINTECH
Kotak Mahindra Capital Company Limited 1st Floor, 27 BKC, Plot No. C – 27 G Block, Bandra Kurla Complex Bandra (East), Mumbai 400 051 Maharashtra, India Tel: +91 22 4336 0000 E-mail: honasa:ipo@kotak.com Investor grievance e-mail: kmccredressal@kotak.com/ Website: https://investmentbank.kotak.com/ Contact Person: Ganesh Rane SEBI Registration No.: INM000008704	Citigroup Global Markets India Private Limited 1202, 12th Floor, First International Financial Centre, G-Block, C54 & 55 Bandra Kurla Complex, Bandra (East) Mumbai 400 098 Maharashtra, India Tel: +91 22 6175 9999 E-mail: honasaipo@citi.com Investor grievance e-mail: investors cgmib@citi.com Website: www.online.citibank.co.in/ntm/citigroupglobalscr cen1.htm Contact Person: Vedika Chitnis SEBI Registration No:: NM000010718	7th Floor, Cnergy	J.P. Morgan India Private Limited J.P. Morgan Tower Off CST Road, Kalina Santacruz East Mumbai 400 098 Maharashtra, India Tel: +91 22 6157 3000 E-mail: HONASA IPO/@jpmorgan.com ail: Investor grievance e-mail: investorsh jpmpip/@jpmorgan.com Website: www.jpmipl.com Contact Person: Nidhi Wangnoo and Himanshi Arora SEBI Registration No.: INM000002970	KFin Technologies Limited (formerly known as KFin Technologies Private Limited) Selenium, Tower B, Plot No. 31 and 32 Financial District Nanakramguda, Serilingampally Hyderabad, Rangaraddi 500 032 Telangana, India Tel: +91 40 6716 2222 E-mail: hcijno@kfintech.com Investor grievance e-mail: einward.ris@kfintech.com Website: www.kfintech.com Contact Person: M. Murali Krishna SEBI Registration No.: NR000000221
		<b>BID/ OFFER PROGRAMME</b>		1
BID/ OFFER OPENS ON*				Tuesday, October 31, 2023
DID OFFED OLOGEG ON**				T1 1 1 1 2 2022

#### **BID/ OFFER CLOSES ON**

Thursday, November 2, 2023 ith the SEBI ICDR Regulations. The Anchor Investor Selling Shareholders and the Investor Selling Shareholders may, in consultati vith the Book Running Lead Managers, consider participation by Anchor Investors in accordance v Our Company, the Promoter Selling Shareholders and the Investor Selling Shareholders may, in consultation with the Bid/ Offer Period shall be one Working Day prior to the Bid/ Offer Opening Date i.e., Monday, October 30, 2023... The UPI mandate end time and date shall be at 5:00 p.m. on Bid/Offer Closing Day i.e., Thursday, November 2, 2023.

(This page is intentionally left blank)

# TABLE OF CONTENTS

SECTION I: GENERAL	1
DEFINITIONS AND ABBREVIATIONS	1
CERTAIN CONVENTIONS, PRESENTATION OF FINANCIAL, INDUSTRY AND MARKET DATA	
FORWARD-LOOKING STATEMENTS	
SUMMARY OF THE OFFER DOCUMENT	
SECTION II: RISK FACTORS	
SECTION III: INTRODUCTION	
THE OFFER	
SUMMARY OF RESTATED IND AS SUMMARY STATEMENTS	
GENERAL INFORMATION	
CAPITAL STRUCTURE	
OBJECTS OF THE OFFER	
BASIS FOR OFFER PRICE STATEMENT OF SPECIAL TAX BENEFITS	
SECTION IV: ABOUT OUR COMPANY	
INDUSTRY OVERVIEW	
OUR BUSINESS KEY REGULATIONS AND POLICIES IN INDIA	
HISTORY AND CERTAIN CORPORATE MATTERS	
OUR MANAGEMENT	
OUR PROMOTERS AND PROMOTER GROUP	
OUR GROUP COMPANIES	
DIVIDEND POLICY	
SECTION V: FINANCIAL INFORMATION	220
RESTATED IND AS SUMMARY STATEMENTS	220
OTHER FINANCIAL INFORMATION	
FINANCIAL INDEBTEDNESS	
CAPITALISATION STATEMENT MANAGEMENT'S DISCUSSION AND ANALYSIS OF FINANCIAL CONDITION AND RESULTS OF OP	
MANAGEMENT'S DISCUSSION AND ANALYSIS OF FINANCIAL CONDITION AND RESULTS OF OF	
SECTION VI: LEGAL AND OTHER INFORMATION	
OUTSTANDING LITIGATION AND MATERIAL DEVELOPMENTS	
GOVERNMENT AND OTHER APPROVALS	
OTHER REGULATORY AND STATUTORY DISCLOSURES	
SECTION VII: OFFER INFORMATION	
TERMS OF THE OFFER	
OFFER STRUCTURE	
OFFER PROCEDURE	
RESTRICTIONS ON FOREIGN OWNERSHIP OF INDIAN SECURITIES	
SECTION VIII: DESCRIPTION OF EQUITY SHARES AND TERMS OF THE ARTICLES OF ASSOCI	ATION 404
SECTION IX: OTHER INFORMATION	408
MATERIAL CONTRACTS AND DOCUMENTS FOR INSPECTION	408
DECLARATION	

#### **SECTION I: GENERAL**

#### **DEFINITIONS AND ABBREVIATIONS**

This Red Herring Prospectus uses certain definitions and abbreviations which, unless the context otherwise indicates or implies, or unless otherwise specified, shall have the meaning as provided below. References to any legislations, acts, regulations, rules, guidelines, circulars, notifications, clarifications, directions, or policies shall be to such legislations, acts, regulations, rules, guidelines, circulars, notifications, clarifications, directions, or policies as amended, updated, supplemented, re-enacted or modified, from time to time, and any reference to a statutory provision shall include any subordinate legislation made, from time to time, under such provision.

The words and expressions used in this Red Herring Prospectus, but not defined herein shall have the meaning ascribed to such terms under the SEBI ICDR Regulations, the SEBI Act, the Companies Act, the SCRA, the Depositories Act and the rules and regulations notified thereunder, as applicable.

The terms not defined herein but used in "Statement of Special Tax Benefits", "Industry Overview", "Key Regulations and Policies in India", "Basis for Offer Price", "History and Certain Corporate Matters", "Restated Ind AS Summary Statements", "Outstanding Litigation and Material Developments", "Offer Procedure", and "Description of Equity Shares and Terms of the Articles of Association" on pages 131, 135, 182, 122, 188, 220, 356, 386 and 404, respectively, shall have the meanings ascribed to such terms in these respective sections.

#### **General Terms**

Term	Description
"our Company"/ "the Company", "the Issuer"/ "Honasa"	Honasa Consumer Limited, a public limited company incorporated under the Companies Act, 2013 with its registered office at Unit No. 404, 4th Floor, City Center, Plot No. 05, Sector - 12, Dwarka – South West Delhi, New Delhi – 110 075
"we"/ "us" / "our" / "Group"	Unless the context otherwise indicates or implies, refers to our Company together with our Subsidiaries, as at and during the relevant period/ Fiscal Year

Term	Description
"Articles of Association", "AoA", "Articles"	Articles of association of our Company, as amended from time to time
Audit Committee	The audit committee of our Board, as described in "Our Management - Committees of the Board – Audit Committee" on page 204
August 2017 SHA	The shareholder's agreement dated August 23, 2017 entered into between and amongst the Company, Promoters, Fireside Ventures Fund, Vijay Nehra, Fireside Ventures Trust (acting through its trustee Kanwaljit Singh), Shashank Shekhar, Kunal Bahl and Rohit Kumar Bansal
August 2018 SHA	The shareholder's agreement dated August 25, 2018 entered into between and amongst the Company, Promoters, Shilpa Shetty Kundra, Suhail Sameer, Vijay Nehra, Shashank Shekhar, Fireside Ventures Trust (acting through its trustee Kanwaljit Singh), Fireside Ventures Fund, Kunal Bahl, Rohit Kumar Bansal, Stellaris and Rishabh Harsh Mariwala, in relation to their rights as shareholders of the Company
BBlunt	Bhabani Blunt Hairdressing Private Limited
B:Blunt Spratt	B:Blunt-Spratt Hairdressing Private Limited
"Board"/ "Board of Directors"	The Board of Directors of our Company, and where applicable or implied by context, includes or a duly constituted committee thereof
"Chief Executive Officer"/ "CEO"	Varun Alagh, chief executive officer of our Company
"Chief Financial Officer"/ "CFO"	Raman Preet Sohi, chief financial officer of our Company
"Chief Innovation Officer"/ "CIO"	Ghazal Alagh, chief innovation officer of our Company
Committee(s)	Duly constituted committee(s) of our Board of Directors
Company Secretary and Compliance Officer	Dhanraj Dagar, Company Secretary and Compliance Officer of our Company
Corporate Office	10 <sup>th</sup> & 11 <sup>th</sup> Floor, Capital Cyberscape, Ullahwas, Sector 59, Gurugram 122 102, Haryana, India

#### **Company Related Terms**

Term	Description
Corporate Social Responsibility Committee	The corporate social responsibility committee of our Board, as described in "Our Management - Committees of the Board – Corporate Social Responsibility Committee" on page 208
"Preference Shares" or "NCCCPS"	Non-cumulative compulsory convertible preference shares of the Company, namely the Class A NCCCPS, Class B NCCCPS, Class C NCCCPS, Class D NCCCPS, Class E NCCCPS and Class F NCCCPS
Class A NCCCPS	0.001% class A compulsory convertible non-cumulative preference shares initially allotted to Kanwaljit Singh, managing trustee on behalf of Fireside Ventures Trust, Suhail Sameer, Vijay Nehra and Sashank Shekhar
Class B NCCCPS	0.001% class B compulsory convertible non-cumulative preference shares initially allotted to Fireside Ventures Fund, Kunal Bahl and Rohit Kumar Bansal
Class C NCCCPS	0.001% class C compulsory convertible non-cumulative preference shares initially allotted to Stellaris, Fireside Ventures Fund, Rishabh Harsh Mariwala, Kunal Bahl and Rohit Kumar Bansal
Class D NCCCPS	0.001% class D compulsory convertible non-cumulative preference shares initially allotted to Fireside Ventures Fund, Stellaris, PXV VI, Rishabh Harsh Mariwala and Redwood Trust
Class E NCCCPS	0.001% class E compulsory convertible non-cumulative preference shares initially allotted to Sofina, Evolvence India Fund III Ltd and PXV VI
Class F NCCCPS	0.001% class F compulsory convertible non-cumulative preference shares initially allotted to Sequoia Capital
December 2019 SHA	Shareholder's agreement dated December 13, 2019 entered into between and amongst the Company, Promoters, Suhail Sameer, Vijay Nehra, Shashank Shekhar, Fireside Ventures Trust, Fireside Ventures Fund, Kunal Bahl, Rohit Kumar Bansal, Stellaris, Rishabh Harsh Mariwala, in relation to their rights as shareholders of our Company
Director(s)	Director(s) on our Board
EBO	Exclusive Brand Outlets
ESOP 2021	Honasa Consumer Limited Employees Stock Option Plan, 2021
ESOP 2018	Employee Stock Option Scheme, 2018
ESOP Schemes	Collectively, ESOP 2018 and ESOP 2021
Equity Shares	Equity shares of face value of ₹10 each of our Company
Executive Director(s)	Executive director(s) of our Company. For further details of our Executive Directors, see "Our Management" on page 199
Fireside Ventures Fund	Fireside Ventures Investment Fund I (a scheme of Fireside Ventures Investment Trust) acting through its trustee Catalyst Trusteeship Limited (erstwhile Milestone Trusteeship Services Private Limited) and duly represented by its Investment Manager Fireside Investment Advisory LLP
Fireside Ventures Trust	Fireside Ventures Trust (acting through the trustee Kanwaljit Singh)
Fusion	Fusion Cosmeceutics Private Limited
Independent Directors	The independent Directors of our Company, appointed as per the Companies Act, 2013 and the SEBI Listing Regulations. For further details of our Independent Directors, see " <i>Our Management</i> " on page 199
July 2021 SHA	Shareholder's agreement dated July 2, 2021 entered into between and amongst the Company, Promoters, Suhail Sameer, Fireside Ventures Trust, Sofina, Fireside Ventures Fund, PXV VI, Redwood Trust, Stellaris, Kunal Bahl, Rohit Kumar Bansal, Rishabh Harsh Mariwala, Evolvence India Fund III Ltd, in relation to their rights as shareholders of our Company
Just4Kids	Just4Kids Services Private Limited
"Key Managerial Personnel"/ "KMP"	The key managerial personnel of our Company in terms of Regulation 2(1)(bb) of the SEBI ICDR Regulations, as described in "Our Management - Key Managerial Personnel" on page 213
Memorandum of Association/ MoA	The memorandum of association of our Company, as amended from time to time

Term	Description		
Momspresso	A content platform operating under our Subsidiary, Just4Kids Services Private Limited		
"Nomination and Remuneration Committee" or "NRC Committee"	The nomination and remuneration committee of our Board, as described in "Our Management - Committees of the Board - Nomination and Remuneration Committee" on page 206		
NielsenIQ or NIQ	NielsenIQ (India) Private Limited (formerly known as Nielsen (India) Private Limited)		
NielsenIQ's Retail Measurement System	Information derived from NielsenIQ's retail measurement system. Such information reflects estimates of market conditions based on samples, and is prepared primarily as a marketing research tool for consumers, service providers and others in the industry. This information should not be viewed as a basis for investments and references to NielsenIQ should not be considered as NielsenIQ's opinion as to the value of any security or the advisability of investing in the company.		
Non-Executive Director(s)	Non-executive director(s) of our Company. For further details of our Non-executive Directors, see "Our Management" on page 199		
Promoters	Varun Alagh and Ghazal Alagh		
Promoter Group	Individuals and entities constituting the promoter group of our Company in terms of Regulation 2(1)(pp) of the SEBI ICDR Regulations, as described in " <i>Our Promoters and Promoter Group</i> " on page 215		
RedSeer	RedSeer Management Consulting Private Limited		
"RedSeer Report" or "Industry Report"	The report titled "Report on Beauty and Personal Care Market in India" dated October 7, 2023 prepared and issued by RedSeer Management Consulting Private Limited, which has been commissioned by and paid for by our Company exclusively for the purposes of the Offer, pursuant to engagement letters dated July 7, 2022, August 11, 2023 and August 29, 2023.		
	The RedSeer Report will be made available on the website of our Company at https://honasa.in/investor/ from the date of this Red Herring Prospectus till the Bid/ Offer Closing Date.		
Registered Office	Unit No. 404, 4th Floor, City Centre, Plot No. 05, Sector - 12, Dwarka – South West Delhi, New Delhi – 110 078, India		
"Registrar of Companies" or "RoC"	The Registrar of Companies, National Capital Territory of Delhi and Haryana at New Delhi		
Restated Ind AS Summary	The restated Ind AS Summary Statements comprises of:		
Statements	(a) Restated Ind AS Summary Statement of Assets and Liabilities of the Company and its subsidiaries, (the Company together with its subsidiaries hereinafter referred to as "the Group") as at June 30, 2023, June 30, 2022, March 31, 2023 and March 31, 2022, the Restated Ind AS Summary Statement of Profit and Loss (including Other Comprehensive Income/Loss), Restated Ind AS Summary Statement of Cash Flows for the period ended June 30, 2023, June 30, 2022 and year ended March 31, 2023, March 31, 2022 and the summary of material accounting policies and explanatory notes ('Restated Ind AS Consolidated Summary Statements');		
	(b) Restated Standalone Ind AS Summary Statement of Assets and Liabilities as at March 31, 2021, Restated Standalone Ind AS Summary Statement of Profit and Loss (including Other Comprehensive Income/Loss), Restated Standalone Ind AS Summary Statement of Cash Flows for the year ended March 31, 2021 and the summary of material significant accounting policies and explanatory notes ('Restated Ind AS Standalone Summary Statements').		
	The paragraph (a) and (b) above are collectively referred to as the "Restated Ind AS Summary Statements".		
	These Restated Ind AS Summary Statements have been prepared by the management as required under the SEBI ICDR Regulations, in pursuance of the Securities and Exchange Board of India Act, 1992, in connection with the Offer, in terms of the requirements of:		
	(a) Section 26 of Part I of Chapter III of the Companies Act, 2013 (the "Act");		
	(b) the SEBI ICDR Regulations; and		
	(c) The Guidance Note on Reports in Company Prospectuses (Revised 2019) issued by the Institute of Chartered Accountants of India (ICAI) (the "Guidance Note").		
	(d) E-mail dated June 24, 2022 received from Book Running Lead Managers, which confirms that the Company should prepare financial statements in accordance with Indian Accounting		

Term	Description
	Standards (Ind AS) and that these financial statements are required for all the three years including stub period, based on email dated October 28, 2021 from Securities and Exchange Board of India ("SEBI") to Association of Investment Bankers of India ("SEBI Letter").
	The Restated Ind AS Summary Statements has been compiled from:
	(a) Audited Ind AS interim consolidated financial statements of the Group as at and for the three- month period ended June 30, 2023 prepared in accordance with Ind AS 34 as prescribed under Section 133 of the Act read with Companies (Indian Accounting Standards) Rules 2015, (as amended from time to time) and other accounting principles generally accepted in India, along with the presentation requirements of Division II of Schedule III to the Companies Act, 2013, (Ind-AS compliant Schedule III), as applicable which have been approved by the Board of Directors at their meeting held on October 13, 2023;
	(b) Audited Ind AS interim consolidated financial statements of the Group as at and for the three- month period ended June 30, 2022 prepared in accordance with Ind AS 34 as prescribed under Section 133 of the Act read with Companies (Indian Accounting Standards) Rules 2015, (as amended from time to time) and other accounting principles generally accepted in India, along with the presentation requirements of Division II of Schedule III to the Companies Act, 2013, (Ind-AS compliant Schedule III), as applicable which have been approved by the Board of Directors at their meeting held on October 13, 2023;
	(c) Audited Ind AS consolidated financial statements of the Group as at and for the year ended March 31, 2023 prepared in accordance with Indian Accounting Standards (Ind-AS) notified under the Companies (Indian Accounting Standards) Rules, 2015 (as amended from time to time) and other accounting principles generally accepted in India, along with the presentation requirements of Division II of Schedule III to the Companies Act, 2013, (Ind-AS compliant Schedule III), as applicable which was approved by the Board of Directors at their meeting held on July 25, 2023;
	(d) Audited Ind AS consolidated financial statements of the Group as at and for the year ended March 31, 2022 prepared in accordance with Indian Accounting Standards (Ind-AS) notified under the Companies (Indian Accounting Standards) Rules, 2015 (as amended from time to time) and other accounting principles generally accepted in India, along with the presentation requirements of Division II of Schedule III to the Companies Act, 2013, (Ind-AS compliant Schedule III), as applicable which was approved by the Board of Directors at their meeting held on August 31, 2022;
	(e) Audited Special Purpose Ind AS standalone financial statements of the Company as at and for the year ended March 31, 2021, which were prepared by the Company after taking into consideration the requirements of the SEBI Letter and were approved by the Board of Directors at their meeting held on December 15, 2022.
	Pursuant to the Companies (Indian Accounting Standard) Second Amendment Rules, 2015, the Group voluntarily adopted March 31, 2022 as reporting date for first time adoption of Indian Accounting Standard (Ind-AS) - notified under the Companies (Indian Accounting Standards) Rules, 2015 (as amended from time to time) and consequently April 1, 2020 as the transition date for preparation of its statutory financial statements as at and for the year ended March 31, 2022. The financial statements as at and for the year ended March 31, 2022, were the first financial statements, prepared in accordance with Ind-AS. Upto the Financial year ended March 31, 2021, the Company prepared its financial statements in accordance with accounting standards notified under the section 133 of the Companies Act 2013, read together with paragraph 7 of the Companies (Accounts) Rules, 2014 ("Indian GAAP") or "Previous GAAP") due to which the Special purpose Ind AS standalone financial statements are not the statutory financial statements under the Companies Act, 2013.
	The Special Purpose Ind AS Standalone Financial Statements as at and for the year ended March 31, 2021 have been prepared after making suitable adjustments to the accounting heads from their Indian GAAP values following accounting policies and accounting policy choices (both mandatory exceptions and optional exemptions availed as per Ind AS 101) consistent with that used at the date of transition to Ind AS (April 1, 2020) and as per the presentation, accounting policies and grouping/classifications including the revised Schedule III disclosures pursuant to the SEBI Letter.
Risk Management Committee	The risk management committee as described in "Our Management - Committees of the Board – Risk Management Committee" on page 208
Sofina	Sofina Ventures S.A.
Stakeholders' Relationship Committee	The stakeholders' relationship committee as described in "Our Management - Committees of the Board – Stakeholders' Relationship Committee" on page 207

Term	Description
November 2016 SHA	Shareholder's agreement dated November 21, 2016 entered into between and amongst the Company, Promoters, Fireside Ventures Trust, Suhail Sameer, Vijay Nehra and Shashank Shekhar, in relation to their rights as shareholders of the Class A NCCCPS
PXV VI	Peak XV Partners Investments VI (formerly known as SCI Investments VI)
Peak XV	Collectively, PXV VI, and Redwood Trust
Redwood Trust	Redwood Trust
Sequoia Capital	Sequoia Capital Global Growth Fund III – U.S. / India Annex Fund L.P.
"Senior Management Personnel" or "SMP"	Senior Management Personnel of our Company in accordance with Regulation 2(1)(bbbb) of the SEBI ICDR Regulations, as described in " <i>Our Management</i> " on page 199
"SHA", "Shareholders' Agreement" or "December 2021 SHA"	The shareholder's agreement dated December 16, 2021 as amended pursuant to the amendment agreement dated February 4, 2022 and October 13, 2023 entered into between and amongst the Company, the Promoters, Suhail Sameer, Fireside Ventures Trust, Sofina, Fireside Ventures Fund, Peak XV, Sequoia Capital, Stellaris, Kunal Bahl, Rohit Kumar Bansal, Rishabh Harsh Mariwala and Evolvence India Fund III Ltd read with the waiver letter dated March 31, 2022 executed by and amongst the Company, the Promoters, Peak XV, Sequoia Capital, Fireside Ventures Fund, Fireside Ventures Trust, Sofina, Stellaris, Evolvence India Fund III Ltd, Kunal Bahl, Rishabh Harsh Mariwala, Rohit Kumar Bansal and Suhail Sameer.
Shareholder(s)	The Shareholder(s) of our Company from time to time
"Statutory Auditors" or "Auditors"	S.R. Batliboi & Associates LLP, the statutory auditors of our Company
Stellaris	Stellaris Venture Partners India I, (a scheme of Stellaris Venture Partners India Trust) acting through its trustee Catalyst Trusteeship Limited (erstwhile Milestone Trusteeship Services Pvt Ltd) and duly represented by its investment manager Stellaris Advisors LLP
Subsidiaries	The direct subsidiaries of our Company, namely (i) BBlunt; (ii) Fusion; (iii) Just4Kids; (iv) Honasa Consumer General Trading LLC (Dubai); (v) PT. Honasa Consumer Indonesia; and the indirect Subsidiary of our Company, B:Blunt Spratt.
	For the purpose of the financial information, Subsidiaries would mean subsidiaries as at and during the relevant period/year. For further details, see " <i>History and Certain Corporate Matters – Our Subsidiaries</i> " on page 193
SHA Amendment Agreement	SHA Amendment Agreement dated December 15, 2022 to the Shareholders' Agreement
2023 SHA Amendment Agreement	SHA Amendment Agreement dated October 13, 2023 to the Shareholders' Agreement
Whole-time Director(s)	A whole-time director of our Company. For further details, see "Our Management" on page 199

### **Offer Related Terms**

Term	Description
Acknowledgement Slip	The slip or document issued by the relevant Designated Intermediary(ies) to a Bidder as proof of registration of the Bid cum Application Form
"Allot"/ "Allotment"/ "Allotted"	Unless the context otherwise requires, allotment (in case of the Fresh Issue) or transfer (in case of the Offered Shares pursuant to the Offer for Sale), of the Equity Shares pursuant to the Offer to the successful Bidders
Allotment Advice	A note or advice or intimation of Allotment sent to the successful Bidders who have been or are to be Allotted Equity Shares after the Basis of Allotment has been approved by the Designated Stock Exchange
Allottee	A successful Bidder to whom the Equity Shares are Allotted
Anchor Investor	A QIB, applying under the Anchor Investor Portion in accordance with the requirements specified in the SEBI ICDR Regulations and this Red Herring Prospectus and who has Bid for an amount of at least ₹ 100 million

Term	Description
Anchor Investor Allocation Price	The price at which Equity Shares will be allocated to the Anchor Investors in terms of this Red Herring Prospectus and the Prospectus, which will be decided by our Company, the Promoter Selling Shareholders and the Investor Selling Shareholders, in consultation with the Book Running Lead Managers
Anchor Investor Application Form	The application form used by an Anchor Investor to make a Bid in the Anchor Investor Portion in accordance with the requirements specified under the SEBI ICDR Regulations and which will be considered as an application for Allotment in terms of this Red Herring Prospectus and the Prospectus
"Anchor Investor Bid"/ "Offer Period"	One Working Day prior to the Bid/ Offer Opening Date i.e., Monday, October 30, 2023, on which Bids by Anchor Investors shall be submitted, prior to and after which the Book Running Lead Managers will not accept any Bids from Anchor Investors, and allocation to Anchor Investors shall be completed
Anchor Investor Offer Price	The final price at which the Equity Shares will be Allotted to the Anchor Investors in terms of this Red Herring Prospectus and the Prospectus, which price will be equal to or higher than the Offer Price but not higher than the Cap Price
	The Anchor Investor Offer Price will be decided by our Company, the Promoter Selling Shareholders and the Investor Selling Shareholders, in terms of this Red Herring Prospectus and the Prospectus
Anchor Investor Pay-in Date	With respect to Anchor Investor(s), the Anchor Investor Bid/ Offer Period, and in the event the Anchor Investor Allocation Price is lower than the Anchor Investor Offer Price, not later than two Working Days after the Bid/ Offer Closing Date
Anchor Investor Portion	Up to 60% of the QIB Portion which may be allocated by our Company, the Promoter Selling Shareholders and the Investor Selling Shareholders, in consultation with the Book Running Lead Managers, to the Anchor Investors on a discretionary basis in accordance with the SEBI ICDR Regulations.
	One-third of the Anchor Investor Portion shall be reserved for domestic Mutual Funds only, subject to valid Bids being received from domestic Mutual Funds at or above the Anchor Investor Allocation Price
Application Supported by Blocked Amount or ASBA	An application, whether physical or electronic, used by ASBA Bidders, to make a Bid and authorising an SCSB to block the Bid Amount in the ASBA Account and will include amounts blocked by the SCSB upon acceptance of UPI Mandate Request by the UPI Bidders using the UPI Mechanism
ASBA Account	A bank account maintained by ASBA Bidders with an SCSB and specified in the ASBA Form submitted by such ASBA Bidder in which funds will be blocked by such SCSB to the extent of the amount specified in the ASBA Form submitted by such ASBA Bidder and includes a bank account maintained by a UPI Bidder linked to a UPI ID, which will be blocked by the SCSB upon acceptance of the UPI Mandate Request in relation to a Bid by a UPI Bidder Bidding through the UPI Mechanism
"ASBA Bidders"/ "ASBA Bidder"	All Bidders except Anchor Investors
ASBA Form	An application form, whether physical or electronic, used by ASBA Bidders to submit Bids, which will be considered as the application for Allotment in terms of this Red Herring Prospectus and the Prospectus
Banker(s) to the Offer	Collectively, the Escrow Collection Bank, Refund Bank, Public Offer Account Bank and Sponsor Banks, as the case maybe
Basis of Allotment	The basis on which Equity Shares will be Allotted to successful Bidders under the Offer. For further details, see "Offer Procedure" on page 386
Bid	An indication to make an offer during the Bid/ Offer Period by an ASBA Bidder pursuant to submission of the ASBA Form, or during the Anchor Investor Bid/ Offer Period by an Anchor Investor, pursuant to submission of the Anchor Investor Application Form, to subscribe to or purchase the Equity Shares at a price within the Price Band, including all revisions and modifications thereto as permitted under the SEBI ICDR Regulations and in terms of this Red Herring Prospectus and the Bid cum Application Form. The term "Bidding" shall be construed accordingly
Bid Amount	The highest value of optional Bids indicated in the Bid cum Application Form and payable by the Bidder or blocked in the ASBA Account of the ASBA Bidders, as the case may be, upon submission of the Bid.
	However, RIBs can apply at the Cut-off Price and the Bid amount shall be Cap Price, multiplied by the number of Equity Shares Bid for by such RIBs mentioned in the Bid cum Application Form.

Term	Description
	Eligible Employees applying in the Employee Reservation Portion can apply at the Cut Off Price and the Bid Amount shall be Cap Price, multiplied by the number of Equity Shares Bid for such Eligible Employee and mentioned in the Bid cum Application Form.
	The maximum Bid Amount under the Employee Reservation Portion by an Eligible Employee shall not exceed ₹ 500,000 (net of employee discount, if any). However, the initial Allotment to an Eligible Employee in the Employee Reservation Portion shall not exceed ₹ 200,000 (net of employee discount, if any). Only in the event of under-subscription in the Employee Reservation Portion, the unsubscribed portion will be available for allocation and Allotment, proportionately to all Eligible Employees who have Bid in excess of ₹200,000 (net of employee discount, if any), subject to the maximum value of Allotment made to such Eligible Employee not exceeding ₹500,000 (net of employee discount, if any).
Bid cum Application Form	Anchor Investor Application Form or the ASBA Form, as the context requires
Bid Lot	[•] Equity Shares and in multiples of [•] Equity Shares thereafter
"Bid"/ "Offer Closing Date"	Except in relation to any Bids received from the Anchor Investors, the date after which the Designated Intermediaries will not accept any Bids, being Thursday, November 2, 2023, which shall be notified in all editions of an English national daily newspaper The Financial Express and all editions of a Hindi national daily newspaper Jansatta (Hindi also being the regional language of New Delhi, where our Registered Office is located) each with wide circulation.
	Our Company, the Promoter Selling Shareholders and the Investor Selling Shareholders, in consultation with the Book Running Lead Managers, may consider closing the Bid/ Offer Period for QIBs one Working Day prior to the Bid/ Offer Closing Date in accordance with the SEBI ICDR Regulations. In case of any revision, the revised Bid/ Offer Closing Date shall be notified on the websites of the Book Running Lead Managers and at the terminals of the Syndicate Members and communicated to the Designated Intermediaries and the Sponsor Banks, and shall also be notified in an advertisement in the same newspapers in which the Bid/ Offer Opening Date was published
"Bid"/ "Offer Opening Date"	Except in relation to any Bids received from the Anchor Investors, the date on which the Designated Intermediaries shall start accepting Bids, being Tuesday, October 31, 2023, which shall be notified in all editions of an English national daily newspaper The Financial Express and all editions of a Hindi national daily newspaper Jansatta (Hindi also being the regional language of New Delhi, where our Registered Office is located) each with wide circulation
"Bid"/ "Offer Period"	Except in relation to Anchor Investors, the period between the Bid/ Offer Opening Date and the Bid/ Offer Closing Date, inclusive of both days, during which Bidders can submit their Bids, including any revisions thereof, in accordance with the SEBI ICDR Regulations, provided that such period shall be kept open for a minimum of three Working Days.
	Our Company, the Promoter Selling Shareholders and the Investor Selling Shareholders may, in consultation with the Book Running Lead Managers, consider closing the Bid/ Offer Period for QIBs one Working Day prior to the Bid/ Offer Closing Date in accordance with the SEBI ICDR Regulations
"Bidder"/ "Applicant"	Any prospective investor who makes a Bid pursuant to the terms of this Red Herring Prospectus and the Bid cum Application Form and unless otherwise stated or implied, which includes an ASBA Bidder and an Anchor Investor
Bidding Centres	The centres at which the Designated Intermediaries shall accept the Bid cum Application Forms, being the Designated Branches for SCSBs, Specified Locations for the Syndicate, Broker Centres for Registered Brokers, Designated RTA Locations for RTAs and Designated CDP Locations for CDPs
Book Building Process	Book building process, as provided in Part A of Schedule XIII of the SEBI ICDR Regulations, in terms of which the Offer is being made
"Book Running Lead Managers"/ "BRLMs"	The book running lead managers to the Offer, namely, Kotak, Citi, JM Financial and J.P. Morgan
Broker Centres	The broker centres notified by the Stock Exchanges where ASBA Bidders can submit the ASBA Forms to a Registered Broker.
	The details of such Broker Centres, along with the names and the contact details of the Registered Brokers are available on the respective websites of the Stock Exchanges (www.bseindia.com and www.nseindia.com)
"Confirmation of Allocation Note" / "CAN"	A notice or intimation of allocation of the Equity Shares sent to Anchor Investors, who have been allocated Equity Shares, after the Anchor Investor Bid/ Offer Period

Term	Description
Cap Price	The higher end of the Price Band, subject to any revisions thereto, above which the Offer Price and Anchor Investor Offer Price will not be finalised and above which no Bids will be accepted. The Cap Price shall be at least 105% of the Floor Price
Cash Escrow and Sponsor Banks Agreement	The cash escrow and sponsor banks agreement dated October 19, 2023 entered into between and amongst our Company, the Selling Shareholders, the Book Running Lead Managers, the Registrar to the Offer, the Banker(s) to the Offer and the Syndicate Members for, <i>inter alia</i> , collection of the Bid Amounts from the Anchor Investors, transfer of funds to the Public Offer Account and where applicable, refunds of the amounts collected from the Anchor Investors, on the terms and conditions thereof, in accordance with the UPI Circulars
Citi	Citigroup Global Markets India Private Limited
Client ID	The client identification number maintained with one of the Depositories in relation to dematerialized account
"Collecting Depository Participant" / "CDP"	A depository participant as defined under the Depositories Act, 1996, registered with SEBI and who is eligible to procure Bids from relevant Bidders at the Designated CDP Locations in terms of SEBI circular number CIR/CFD/POLICYCELL/11/2015 dated November 10, 2015 as per the list available on the respective websites of the Stock Exchanges, as updated from time to time
Cut-off Price	The Offer Price finalised by our Company, the Promoter Selling Shareholders and the Investor Selling Shareholders, in consultation with the Book Running Lead Managers which shall be any price within the Price Band Only RIBs in the Retail Portion and Eligible Employees Bidding in the Employee Reservation Portion
	are entitled to Bid at the Cut-off Price. QIBs (including Anchor Investors) and Non-Institutional Bidders are not entitled to Bid at the Cut-off Price
Demographic Details	The demographic details of the Bidders including the Bidders' address, name of the Bidders' father or husband, investor status, occupation, bank account details, PAN and UPI ID, where applicable
Designated Branches	Such branches of the SCSBs which shall collect the ASBA Forms from relevant Bidders, a list of which is available on the website of SEBI at https://www.sebi.gov.in/sebiweb/other/OtherAction.do?doRecognisedFpi=yes&intmId=3 or at such other website as may be prescribed by SEBI from time to time
Designated CDP Locations	Such locations of the CDPs where relevant ASBA Bidders can submit the ASBA Forms.
	The details of such Designated CDP Locations, along with names and contact details of the CDPs eligible to accept ASBA Forms are available on the websites of the Stock Exchanges (www.bseindia.com and www.nseindia.com), as updated from time to time
Designated Date	The date on which the Escrow Collection Bank(s) transfer funds from the Escrow Account to the Public Offer Account or the Refund Account, as the case may be, and the instructions are issued to the SCSBs (in case of UPI Bidders using UPI Mechanism, instruction issued through the Sponsor Bank(s)) for the transfer of amounts blocked by the SCSBs in the ASBA Accounts to the Public Offer Account, in terms of this Red Herring Prospectus and the Prospectus, following which the Equity Shares will be Allotted in the Offer
Designated Intermediary(ies)	Collectively, the members of the Syndicate, sub-syndicate or agents, SCSBs (other than in relation to RIBs using the UPI Mechanism), Registered Brokers, CDPs and RTAs, who are authorised to collect Bid cum Application Forms from the relevant Bidders, in relation to the Offer.
	In relation to ASBA Forms submitted by RIBs and HNIs bidding with an application size of ₹500,000 (not using UPI Mechanism) by authorising an SCSB to block the Bid Amount in the ASBA Account, Designated Intermediaries shall mean SCSBs.
	In relation to ASBA Forms submitted by UPI Bidders where the Bid Amount will be blocked upon acceptance of UPI Mandate Request by such UPI Bidder using the UPI Mechanism, Designated Intermediaries shall mean Syndicate, sub-syndicate/agents, Registered Brokers, CDPs, and RTAs.
	In relation to ASBA Forms submitted by QIBs and Non-Institutional Bidders (not using the UPI Mechanism), Designated Intermediaries shall mean Syndicate, sub-syndicate/ agents, SCSBs, Registered Brokers, the CDPs and RTAs.
Designated RTA Locations	Such locations of the RTAs where relevant ASBA Bidders can submit the ASBA Forms to RTAs.
	The details of such Designated RTA Locations, along with names and contact details of the RTAs eligible to accept ASBA Forms are available on the websites of the Stock Exchanges (www.bseindia.com and www.nseindia.com)

Term	Description
Designated Stock Exchange	NSE
"Draft Red Herring Prospectus" / "DRHP"	The draft red herring prospectus dated December 28, 2022 issued in accordance with the SEBI ICDR Regulations, which did not contain complete particulars of the price at which the Equity Shares will be Allotted and the size of the Offer, including any addenda or corrigenda thereto
Eligible Employees	Permanent employees, working in India or outside India (excluding such employees who are not eligible to invest in the Offer under applicable laws), of our Company or our Subsidiaries; or a Director of our Company, whether whole-time or not, as on the date of the filing of this Red Herring Prospectus with the RoC and on date of submission of the Bid cum Application Form, but not including (i) Promoters; (ii) persons belonging to the Promoter Group; or (iii) Directors who either themselves or through their relatives or through any body corporate, directly or indirectly, hold more than 10% of the outstanding Equity Shares of our Company The maximum Bid Amount under the Employee Reservation Portion by an Eligible Employee shall not
	exceed ₹500,000 (net of employee discount, if any). However, the initial Allotment to an Eligible Employee shart not exceed ₹200,000 (net of employee discount, if any). Only in the event of under-subscription in the Employee Reservation Portion, the unsubscribed portion will be available for allocation and Allotment, proportionately to all Eligible Employees who have Bid in excess of ₹200,000 (net of employee not exceeding ₹500,000 (net of employee discount, if any).
Eligible FPI(s)	FPI(s) from such jurisdictions outside India where it is not unlawful to make an offer/ invitation under the Offer and in relation to whom the Bid cum Application Form and this Red Herring Prospectus constitutes an invitation to subscribe to the Equity Shares
Eligible NRI(s)	NRI(s) eligible to invest under Schedule 3 and Schedule 4 of the FEMA NDI Rules, from jurisdictions outside India where it is not unlawful to make an offer or invitation under the Offer and in relation to whom the Bid cum Application Form and this Red Herring Prospectus will constitute an invitation to subscribe to or purchase the Equity Shares
Employee Reservation Portion	The portion of the Offer being up to [•] Equity Shares aggregating ₹ 10 million which shall not exceed [•]% of the post-Offer Equity Share capital of our Company, available for allocation to Eligible Employees, on a proportionate basis
Escrow Account(s)	The 'no-lien' and 'non-interest bearing' account(s) to be opened with the Escrow Collection Bank and in whose favour the Bidders (excluding the ASBA Bidders) will transfer money through direct credit/NEFT/RTGS/NACH in respect of the Bid Amount when submitting a Bid
Escrow Collection Bank(s)	Bank(s), which are clearing members and registered with SEBI as a banker to an issue under the SEBI BTI Regulations and with whom the Escrow Account(s) will be opened, in this case being, ICICI Bank Limited
"First Bidder"/ "Sole Bidder"	The Bidder whose name shall be mentioned in the Bid cum Application Form or the Revision Form and in case of joint Bids, whose name also appears as the first holder of the beneficiary account held in joint names
Floor Price	The lower end of the Price Band, subject to any revision thereto, not being less than the face value of the Equity Shares, at or above which the Offer Price and the Anchor Investor Offer Price will be finalised and below which no Bids will be accepted
Fraudulent Borrower	A company or person, as the case may be, categorised as a fraudulent borrower by any bank or financial institution (as defined under the Companies Act, 2013) or consortium thereof, in accordance with the guidelines on fraudulent borrowers issued by the RBI
Fresh Issue	Fresh issue of up to [●] Equity Shares aggregating up to ₹ 3,650.00 million by our Company
Fugitive Economic Offender	An individual who is declared a fugitive economic offender under Section 12 of the Fugitive Economic Offenders Act, 2018
General Information Document or GID	The General Information Document for investing in public issues, prepared and issued in accordance with the SEBI circular (SEBI/HO/CFD/DIL1/CIR/P/2020/37) dated March 17, 2020, suitably modified and updated pursuant to, among others, the SEBI circular (SEBI/HO/CFD/DIL2/CIR/P/2020/50) dated March 30, 2020
Gross Proceeds	The gross proceeds of the Fresh Issue that will be available to our Company
Investor Selling Shareholders	Collectively, Fireside Ventures Fund, Sofina and Stellaris
JM Financial	JM Financial Limited

Term	Description
J.P. Morgan	J.P. Morgan India Private Limited
Kotak	Kotak Mahindra Capital Company Limited
Materiality Policy	The policy adopted by our Board on October 13, 2023 for identification of group companies, material outstanding litigation, and outstanding dues to material creditors, in accordance with the disclosure requirements under the SEBI ICDR Regulations
Monitoring Agency	ICRA Limited
Monitoring Agency Agreement	The agreement dated October 13, 2023 entered into between and amongst our Company and the Monitoring Agency
Mobile App(s)	The mobile applications listed on the website of SEBI at https://www.sebi.gov.in/sebiweb/other/OtherAction.do?doRecognisedFpi=yes&intmId=43 or such other website as may be updated from time to time, which may be used by RIIs to submit Bids using the UPI Mechanism.
Mutual Fund Portion	5% of the Net QIB Portion or [•] Equity Shares which shall be available for allocation to Mutual Funds only on a proportionate basis, subject to valid Bids being received at or above the Offer Price
Net Offer	The Offer, less the Employee Reservation Portion
Net Proceeds	Gross Proceeds less our Company's share of the Offer expenses. For further details, see "Objects of the Offer" on page 110
Net QIB Portion	The portion of the QIB Portion less the number of Equity Shares Allotted to the Anchor Investors
"Non-Institutional Bidders"/ "NIBs"	All Bidders that are not QIBs, RIBs or Eligible Employees and who have Bid for Equity Shares, for an amount of more than ₹ 200,000 (but not including NRIs other than Eligible NRIs)
Non-Institutional Portion	<ul> <li>The portion of the Offer being not more than 15% of the Offer comprising [●] Equity Shares which shall be available for allocation to Non-Institutional Bidders, subject to valid Bids being received at or above the Offer Price, in the following manner:</li> <li>(a) one third of the portion available to non-institutional investors shall be reserved for applicants with application size of more than ₹0.20 million and up to ₹1 million;</li> <li>(b) two third of the portion available to non-institutional investors shall be reserved for applicants with application size of more than ₹1 million:</li> <li>Provided that the unsubscribed portion in either of the sub-categories specified in clauses (a) or (b), may be allocated to applicants in the other sub-category of non-institutional investors</li> </ul>
Non-Resident	A person resident outside India, as defined under FEMA and includes NRIs, FPIs and FVCIs
"Non-Resident Indians"/ "NRI(s)"	A non-resident Indian as defined under the FEMA NDI Rules
Offer	The initial public offer of up to $[\bullet]$ Equity Shares of face value of $\gtrless 10$ each for cash at a price of $\gtrless [\bullet]$ each (including a share premium of $\gtrless [\bullet]$ per Equity Share), aggregating up to $\gtrless [\bullet]$ million, comprising the Net Offer and Employee Reservation Portion.
Offer Agreement	The offer agreement dated December 28, 2022, as amended pursuant to amendment agreement dated October 19, 2023, entered into between and amongst our Company, the Selling Shareholders, and the Book Running Lead Managers, pursuant to which certain arrangements are agreed to in relation to the Offer
Offer for Sale	Offer for Sale of up to 41,248,162 Equity Shares aggregating up to ₹ [•] million by the Selling Shareholders
Offer Price	The final price at which Equity Shares will be Allotted to ASBA Bidders in terms of this Red Herring Prospectus and the Prospectus. Equity Shares will be Allotted to Anchor Investors at the Anchor Investor Offer Price, in terms of this Red Herring Prospectus. The Offer Price will be decided by our Company, the Promoter Selling Shareholders and the Investor Selling Shareholders, in consultation with the Book Running Lead Managers on the Pricing Date in
Offer Proceeds	accordance with the Book Building Process and this Red Herring Prospectus
Otter Proceeds	The proceeds of the Fresh Issue which shall be available to our Company and the proceeds of the Offer for Sale (net of their proportion of Offer-related expenses and the relevant taxes thereon) which shall

Term	Description
	be available to the Selling Shareholders. For further details on the use of Offer Proceeds from the Fresh Issue, see " <i>Objects of the Offer</i> " on page 110
Offered Shares	Up to 41,248,162 Equity Shares aggregating up to ₹ [•] million offered by the Selling Shareholders in the Offer for Sale.
Other Selling Shareholders	Collectively, Kunal Bahl, Rishabh Harsh Mariwala, Rohit Kumar Bansal and Shilpa Shetty Kundra
Price Band	The price band of a minimum price of ₹ [•] per Equity Share (Floor Price) and the maximum price of ₹ [•] per Equity Share (Cap Price) including revisions thereof.
	The Price Band and the minimum Bid Lot for the Offer will be decided by our Company, the Promoter Selling Shareholders and the Investor Selling Shareholders in consultation with the Book Running Lead Managers and will be advertised in all editions of an English national daily newspaper The Financial Express and all editions of a Hindi national daily newspaper Jansatta (Hindi also being the regional language of New Delhi, where our Registered Office is located) each with wide circulation, at least two Working Days prior to the Bid/ Offer Opening Date and shall be available to the Stock Exchanges for the purpose of uploading on their respective websites.
Pricing Date	The date on which our Company, the Promoter Selling Shareholders and the Investor Selling Shareholders, in consultation with the Book Running Lead Managers, will finalise the Offer Price
Promoter Selling Shareholders	Varun Alagh and Ghazal Alagh
Prospectus	The prospectus to be filed with the RoC on or after the Pricing Date in accordance with Section 26 of the Companies Act and the SEBI ICDR Regulations containing, inter alia, the Offer Price that is determined at the end of the Book Building Process, the size of the Offer and certain other information including any addenda or corrigenda thereto
Public Offer Account	The 'no-lien' and 'non-interest bearing' account to be opened, in accordance with Section 40(3) of the Companies Act with the Public Offer Account Bank to receive monies from the Escrow Account and the ASBA Accounts on the Designated Date
Public Offer Account Bank(s)	Bank(s) which are a clearing member and registered with SEBI as a banker to an issue, and with whom the Public Offer Account for collection of Bid Amounts from Escrow Accounts and ASBA Accounts will be opened, in this case being ICICI Bank Limited
QIB Portion	The portion of the Offer, being not less than 75% of the Offer or [•] Equity Shares to be Allotted to QIBs on a proportionate basis, including the Anchor Investor Portion (in which allocation shall be on a discretionary basis, as determined by our Company, the Promoter Selling Shareholders and the Investor Selling Shareholders, in consultation with the Book Running Lead Managers), subject to valid Bids being received at or above the Offer Price or Anchor Investor Offer Price (for Anchor Investors)
"QIBs"/ "QIB Bidders"/ "Qualified Institutional Buyers"	Qualified institutional buyers as defined under Regulation 2(1)(ss) of the SEBI ICDR Regulations
"Red Herring Prospectus"/ "RHP"	This red herring prospectus dated October 23, 2023 issued by our Company in accordance with Section 32 of the Companies Act, and the provisions of the SEBI ICDR Regulations, which does not have complete particulars of the price at which the Equity Shares will be offered and the size of the Offer, including any addenda or corrigenda thereto.
	The Bid/ Offer Opening Date shall be at least three Working Days after the filing of this Red Herring Prospectus with the RoC and will become the Prospectus upon filing with the RoC on or after the Pricing Date
Refund Account(s)	The 'no-lien' and 'non-interest bearing' account opened with the Refund Bank, from which refunds, if any, of the whole or part, of the Bid Amount to the Anchor Investors shall be made
Refund Bank(s)	The Banker(s) to the Offer which are a clearing member and registered with SEBI as a banker to an issue, and with whom the Refund Account(s) will be opened and in this case being, ICICI Bank Limited
Registered Brokers	The stock brokers registered with the stock exchanges having nationwide terminals, other than the members of the Syndicate and eligible to procure Bids from relevant Bidders in terms of SEBI circular number CIR/CFD/14/2012 dated October 4, 2012 issued by SEBI
Registrar Agreement	The registrar agreement dated December 23, 2022 entered into between and amongst our Company, the Selling Shareholders and the Registrar to the Offer, in relation to the responsibilities and obligations of the Registrar to the Offer pertaining to the Offer
"Registrar to the Offer"/ "Registrar"	KFin Technologies Limited (formerly known as KFin Technologies Private Limited)

Term	Description
"Retail Individual Bidder(s)"/ "Retail Individual Investor(s)"/ "RII(s)"/ "RIB(s)"	Resident Indian individual Bidders, who have Bid for the Equity Shares for an amount not more than ₹ 200,000 in any of the bidding options in the Offer (including HUFs applying through their Karta) and Eligible NRIs
Retail Portion	The portion of the Offer being not more than 10% of the Offer comprising [•] Equity Shares, which shall be available for allocation to RIBs in accordance with the SEBI ICDR Regulations, subject to valid Bids being received at or above the Offer Price
Revision Form	The form used by Bidders to modify the quantity of the Equity Shares or the Bid Amount in any of their Bid cum Application Forms or any previous Revision Form(s), as applicable.
	QIB Bidders and Non-Institutional Bidders are not allowed to withdraw their Bid(s) or lower the size of their Bid(s) (in terms of quantity of Equity Shares or the Bid Amount) at any stage. Anchor Investors are not allowed to withdraw their Bids after the Anchor Investor Bidding Date. RIBs and Eligible Employees Bidding in the Employee Reservation Portion can revise their Bids during the Bid/ Offer Period and withdraw their Bids until Bid/ Offer Closing Date
"RTAs" / "Registrar and Share Transfer Agents"	The registrar and share transfer agents registered with SEBI and eligible to procure Bids from relevant Bidders at the Designated RTA Locations in terms of SEBI circular number CIR/CFD/POLICYCELL/11/2015 dated November 10, 2015 issued by SEBI and available on the websites of the Stock Exchanges at www.nseindia.com and www.bseindia.com
SCORES	SEBI Complaints Redress System
SEBI Letter	E-mail dated June 24, 2022 received from the BRLMs, which confirms that we should prepare financial statements in accordance with Indian Accounting Standards (Ind AS) and that these financial statements are required for all the three years including stub period, based on email dated October 28, 2021 from Securities and Exchange Board of India to Association of Investment Bankers of India
"Self Certified Syndicate Bank(s)" / "SCSB(s)"	The banks registered with SEBI, offering services (i) in relation to ASBA (other than through UPI Mechanism), a list of which is available on the website of SEBI at https://www.sebi.gov.in/sebiweb/other/OtherAction.do?doRecognisedFpi=yes&intmId=34 or https://www.sebi.gov.in/sebiweb/other/OtherAction.do?doRecognisedFpi=yes&intmId=35, as applicable, or such other website as updated from time to time, and (ii) in relation to ASBA (through UPI Mechanism), a list of which is available on the website of SEBI at https://sebi.gov.in/sebiweb/other/OtherAction.do?doRecognisedFpi=yes&intmId=35, as applicable, or such other website as updated from time to time, and (ii) in relation to ASBA (through UPI Mechanism), a list of which is available on the website of SEBI at https://sebi.gov.in/sebiweb/other/OtherAction.do?doRecognisedFpi=yes&intmId=40 or such other website as may be prescribed by SEBI and updated from time to time
	Applications through UPI in the Offer can be made only through the SCSBs mobile applications (apps) whose name appears on the SEBI website. A list of SCSBs and mobile applications, which, are live for applying in public issues using UPI mechanism is provided as Annexure 'A' to the SEBI circular no. SEBI/HO/CFD/DIL2/CIR/P/2019/85 dated July 26, 2019. The list is available on the website of SEBI at www.sebi.gov.in/sebiweb/other/OtherAction.do?doRecognisedFpi=yes&intmId=43 and updated from time to time and at such other websites as may be prescribed by SEBI from time to time
Selling Shareholders	Collectively, the Promoter Selling Shareholders, the Investor Selling Shareholders and Other Selling Shareholders
Share Escrow Agent	The share escrow agent to be appointed pursuant to the Share Escrow Agreement, namely, KFin Technologies Limited (formerly known as KFin Technologies Private Limited)
Share Escrow Agreement	The share escrow agreement dated October 18, 2023 entered into between and amongst our Company, the Selling Shareholders and the Share Escrow Agent in connection with the transfer of Equity Shares under the Offer for Sale by the Selling Shareholders and credit of such Equity Shares to the demat accounts of the Allottees in accordance with the Basis of Allotment
Specified Locations	The Bidding centres where the Syndicate shall accept Bid cum Application Forms from relevant Bidders, a list of which is available on the website of SEBI (www.sebi.gov.in), and updated from time to time
Sponsor Bank(s)	ICICI Bank Limited and HDFC Bank Limited being Bankers to the Offer registered with SEBI, appointed by our Company to act as conduits between the Stock Exchanges and NPCI in order to push the mandate collect requests and / or payment instructions of the UPI Bidders using the UPI Mechanism, in terms of the UPI Circulars
Syndicate Agreement	The syndicate agreement dated October 19, 2023 entered into between and amongst our Company, the Selling Shareholders, the Registrar and the members of the Syndicate in relation to collection of Bid cum Application Forms by the Syndicate
Syndicate Members	The intermediary registered with SEBI who is permitted to carry out activities as an underwriter, namely Kotak Securities Limited and JM Financial Services Limited

Term	Description
"Syndicate" / "members of the Syndicate"	Together, collectively, the Book Running Lead Managers and the Syndicate Members
Underwriters	[•]
Underwriting Agreement	The underwriting agreement to be entered into between and amongst our Company, the Selling Shareholders, and the Underwriters, on or after the Pricing Date, but prior to filing the Prospectus with the RoC
UPI	Unified payments interface which is an instant payment mechanism, developed by NPCI
UPI Bidders	Collectively, individual investors applying as (i) RIBs in the Retail Portion, (ii) Eligible Employees in Employee Reservation Portion; and (iii) Non-Institutional Bidders with an application size of up to ₹ 500,000 in the Non-Institutional Portion, and Bidding under the UPI Mechanism through ASBA Form(s) submitted with Syndicate Members, Registered Brokers, Collecting Depository Participants and Registrar and Share Transfer Agents. Pursuant to Circular no. SEBI/HO/CFD/DIL2/P/CIR/P/2022/45 dated April 5, 2022 issued by SEBI, all individual investors applying in public issues where the application amount is up to ₹ 500,000 using UPI Mechanism, shall provide their UPI ID in the bid-cum-application form submitted with: (i) a syndicate member, (ii) a stock broker registered with a recognized stock exchange (whose name is mentioned on the website of the stock exchange as eligible for such activity), (iii) a depository participant (whose name is mentioned on the website of the stock exchange as eligible for such activity), and (iv) a registrar to an issue and share transfer agent (whose name is mentioned on the website of the stock exchange as eligible for such activity)
UPI Circulars	SEBI circular no. CFD/DIL2/CIR/P/2018/22 dated February 15, 2018, SEBI circular no. SEBI/HO/CFD/DIL2/CIR/P/2018/138 dated November 1, 2018, SEBI circular no. SEBI/HO/CFD/DIL2/CIR/P/2019/50 dated April 3, 2019, SEBI circular no. SEBI/HO/CFD/DIL2/CIR/P/2019/76 dated June 28, 2019, SEBI circular no. SEBI/HO/CFD/DIL2/CIR/P/2019/76 dated June 28, 2019, SEBI circular no. SEBI/HO/CFD/DIL2/CIR/P/2019/85 dated July 26, 2019 SEBI circular no. SEBI/HO/CFD/DIL2/CIR/P/2019/133 dated November 8, 2019, SEBI Circular no. SEBI/HO/CFD/DIL2/CIR/P/2020/50 dated March 30, 2020, SEBI Circular no. SEBI/HO/CFD/DIL2/CIR/P/2021/2480/1/M dated March 16, 2021, SEBI circular no. SEBI/HO/CFD/DIL1/CIR/P/2021/47 dated March 31, 2021, SEBI circular no. SEBI/HO/CFD/DIL2/CIR/P/2021/570 dated June 2, 2021, SEBI circular no. SEBI/HO/CFD/DIL2/CIR/P/2022/51 dated April 5, 2022, SEBI circular no. SEBI/HO/CFD/DIL2/CIR/P/2022/51 dated April 20, 2022 and SEBI circular no. SEBI/HO/CFD/DIL2/CIR/P/2022/140 dated August 9, 2023, to the extent referred to and rescinded by SEBI RTA Master Circular and any subsequent circulars or notifications issued by SEBI in this regard
UPI ID	ID created on the UPI for single-window mobile payment system developed by the NPCI
UPI Mandate Request	A request (intimating the UPI Bidder by way of a notification on the UPI application and by way of a SMS for directing the UPI Bidder to such UPI mobile application) to the UPI Bidder initiated by the Sponsor Banks to authorise blocking of funds on the UPI application equivalent to Bid Amount and subsequent debit of funds in case of Allotment
UPI Mechanism	Process for applications by UPI Bidders submitted with intermediaries with UPI as mode of payment, in terms of the UPI Circulars
UPI PIN	A password to authenticate a UPI transaction
Working Day	All days on which commercial banks in Mumbai are open for business, provided however, for the purpose of announcement of the Price Band and the Bid/ Offer Period, "Working Day" shall mean all days, excluding all Saturdays, Sundays and public holidays on which commercial banks in Mumbai, India are open for business and the time period between the Bid/ Offer Closing Date and listing of the Equity Shares on the Stock Exchanges, "Working Day" shall mean all trading days of the Stock Exchanges excluding Sundays and bank holidays in India in accordance with circulars issued by SEBI

# Technical, Industry related Terms or Abbreviations

Term	Description
Beauty Advisors	Personnel which work across our general trade outlets, modern trade outlets and EBOs to deliver a personalized experience to consumers and help them in their decision-making process
BPC	Beauty and personal care

Term	Description
B2B	Business-to-business
CAGR	Compounded annual growth rate, which is the average growth rate over the specified period of time
CCE	Content and creative excellence
Celebrity	Any person including actors or actresses who gain fame and broad public recognition due to their appearance on traditional media like TV, movies, etc.
CMI	Category and marketing insights
CPG	Consumer packaged goods
Consumer Conversations	Count of responses received against the questions asked in research studies conducted by us using our User Conversational Research tool on our brand websites
Crownit	GoldVIP Technology Solutions Private Limited
Crownit Survey	Online consumer market research study commissioned by us through Crownit, conducted online, during April 2021 to June 2023 comprising 18,106 consumer responses using online data collection methodology on Crownit's panel, in the age group of 18-45 years, with a mix of males and females belonging to NCCS A/B1
DIY	Do-it-yourself
DMS	Distributor management system
DTC	Direct-to-consumer
Digital-first brands	Brands which make at least 60% of their gross merchandise value ("GMV") from online channels (Source: RedSeer Report)
Digital-first Brand	Brands which make at least 60% of their gross merchandise value ("GMV") from online channels.
Distributor	Distributor refers to an entity which purchases products from us in the offline channel of distribution and further sells these products to retail outlets.
Districts Covered	Districts of India where at least one unit has been shipped during the three months period ended June 30, 2023
EBOs	Exclusive brand outlets that retail products of the Mamaearth brand and are owned and operated by the Company, with all premises held on a leasehold basis
ERP	Enterprise resource planning
ESG	Environmental, social and governance
Existing Customers	Existing customers, for a calendar month, refers to a customer who has placed at least one order prior to such calendar month
FMCG	Fast-moving consumer goods
General Trade Channel	General trade channel includes a network of general stores, open format stores, beauty and cosmetics- focused stores, chemists and grocery outlets
Influencer	Any person including beauty, fashion or lifestyle bloggers or makeup artists who gain their following due to the content they create to influence decision of their subscribers and followers and are identified as a unique influencer by their YouTube channel or Instagram handle
Modern Trade Chains	Retail chain that buys products from us or a distributor and sells them through its stores
"Monthly Active Users" /"MAU"	Number of unique devices (laptops, mobile phones etc.) which have recorded at least one visit to a page/screen in a month.
Net Worth	Net worth is the aggregate value of the paid-up share capital, instruments entirely in the nature of equity and all reserves created out of the profits, securities premium account and debit or credit balance of profit and loss account, after deducting the aggregate value of the accumulated losses, deferred expenditure and miscellaneous expenditure not written off, but does not include reserves created out of revaluation of assets, write-back of depreciation and amalgamation

Term	Description
New SKU	SKUs launched during the calendar year ending December 31 of such financial year
Offline channel(s)	General trade, modern trade, Institutional Sales (sales made to other organizations or institutions, of B2B nature), and Export sales (sales made outside India, typically through distributors), supplemented by Exclusive Brand Outlets (EBOs) across India. General trade channel includes a network of general stores, open format stores, beauty and cosmetics-focused stores, chemists and grocery outlets."
OMS	Order management system
Online channel(s)	Third-party e-commerce marketplaces and direct-to-consumer (DTC) channel, which includes the Company's brand websites, mobile websites, and mobile applications
Product	All SKUs providing the same core value proposition or ingredient formulation across different colours or pack sizes
Retail Chain	Retail chain includes national retail chains, regional retail chains, pharmacies, and cash-and-carry stores across India
Salons	Outlets branded under "BBlunt" where trained stylists provide services such as hair cutting, hair styling, hair coloring, etc., to customers
SFA	Sales force automation
SKUs	Stock keeping units
Sub-stockist	Sub-stockist refers to an entity which purchases our products from a Super Distributor and further sells these products to retail outlets.
Super Distributor	Super Distributor refers to an entity which purchases products from us in the offline channel of distribution and further sells these products to Sub-stockists
Tier 1 cities	Cities with a population of more than 1 million people as per Census 2011
Tier 2+ cities	Cities with a population of less than 1 million people as per Census 2011
Toxin-free beauty products	Products that exclude certain harmful chemicals which can potentially be harmful for human or environmental health, which are (i) parabens, (ii) pthalates, (iii) sulfates (SLS/SLES), (iv) mineral oil, (v) formaldehydes, (vi) triclosan and (vii) benzene.
UCR	User Conversational Research, our integrated in-house research tool
UGC	User-generated content
Volume Growth	Volume growth is used for the purpose of calculating growth of volume, the number of units delivered during a given period divided by the number of units delivered in the immediately preceding period
VPN	Virtual private network
Working Capital Days of Sale	Net Working Capital divided by revenue calculated on a daily basis.

### **Conventional and General Terms or Abbreviations**

Term	Description
₹/ Rs./ Rupees/ INR	Indian Rupees
Adjusted EBITDA	Adjusted EBITDA is calculated as restated profit/ loss for the period/year plus tax expense, finance cost, depreciation and amortization expenses, change in fair valuation of preference shares, share based payment expenses (equity settled), share based payment expense (cash settled) and exceptional items (impairment loss on goodwill and other intangible assets) less other income
Adjusted EBITDA Margin	Adjusted EBITDA Margin is the percentage of Adjusted EBITDA divided by revenue from operations
AIFs	Alternative Investments Funds, as defined in, and registered under the SEBI AIF Regulations
AGM	Annual general meeting
BSE	BSE Limited

Term	Description
Category I AIF	AIFs who are registered as "Category I Alternative Investment Funds" under the SEBI AIF Regulations
Category II AIF	AIFs who are registered as "Category II Alternative Investment Funds" under the SEBI AIF Regulations
Category III AIF	AIFs who are registered as "Category III Alternative Investment Funds" under the SEBI AIF Regulations
Category I FPIs	FPIs who are registered as "Category I Foreign Portfolio Investors" under the SEBI FPI Regulations
Category II FPIs	FPIs who are registered as "Category II foreign portfolio investors" under the SEBI FPI Regulations
CDSL	Central Depository Services (India) Limited
CIN	Corporate Identity Number
Companies Act or Companies Act, 2013	Companies Act, 2013, as amended, along with the relevant rules made thereunder
Depositories	NSDL and CDSL
Depositories Act	The Depositories Act, 1996
DIN	Director Identification Number
DP or Depository Participant	A depository participant as defined under the Depositories Act
"EBITDA" or "Earnings before interest, tax, depreciation and amortisation"	EBITDA is calculated as restated profit /(loss) for the period/year plus tax expense, finance cost, depreciation, amortization expenses and exceptional items (impairment loss on goodwill and other intangible assets) less other income
EBITDA Margin	EBITDA Margin is the percentage of EBITDA divided by revenue from operations.
DP ID	Depository Participant's Identification
DPIIT	Department for Promotion of Industry and Internal Trade, Ministry of Commerce and Industry, Government of India
EGM	Extraordinary General Meeting
EPS	Earnings Per Share
FCNR	Foreign Currency Non-Resident
FDI	Foreign direct investment
Consolidated FDI Policy	Consolidated Foreign Direct Investment Policy notified by the DPIIT by way of circular bearing number DPIIT file number 5(2)/2020-FDI Policy dated October 15, 2020 effective from October 15, 2020
FEMA	The Foreign Exchange Management Act, 1999, read with rules and regulations thereunder
"FEMA Non-debt Instruments Rules" or "FEMA NDI Rules"	Foreign Exchange Management (Non-debt Instruments) Rules, 2019
FEMA Regulations	FEMA Non-debt Instruments Rules, the Foreign Exchange Management (Mode of Payment and Reporting of Non debt Instruments) Regulations, 2019 and the Foreign Exchange Management (Debt Instruments) Regulations, 2019, as applicable
Financial Year/ Fiscal/Fiscal Year/ FY	Unless stated otherwise, the period of 12 months ending March 31 of that particular year
FPI(s)	Foreign portfolio investors as defined under the SEBI FPI Regulations
FVCI(s)	Foreign venture capital investors as defined and registered under the SEBI FVCI Regulations
GDP	Gross domestic product
"GoI" or "Government" or "Central Government"	Government of India

Term	Description
GST	Goods and services tax
ICAI	The Institute of Chartered Accountants of India
ICSI	The Institute of Company Secretaries of India
HUF	Hindu Undivided Family
IFRS	International Financial Reporting Standards, as issued by the International Accounting Standards Board
Ind AS 24	Indian Accounting Standard 24- Related Party Disclosures
Ind AS 34	Indian Accounting Standard 34 – Interim Financial reporting
Ind AS 37	Indian Accounting Standard 37- Provisions, Contingent Liabilities and Contingent Assets
"Ind AS" or "Indian Accounting Standards"	Indian Accounting Standards notified under Section 133 of the Companies Act, 2013 read with Companies (Indian Accounting Standards) Rules, 2015, as amended and other relevant provisions of the Companies Act, 2013
India	Republic of India
Indian GAAP/ IGAAP	Accounting Standards notified under Section 133 of the Companies Act, 2013, read together with Rule 7 of the Companies (Accounts) Rules, 2014 and Companies (Accounting Standards) Amendment Rules, 2016
IPO	Initial public offering
IST	Indian Standard Time
IT	Information Technology
IT Act	The Income-tax Act, 1961
КҮС	Know your customer
MCA	Ministry of Corporate Affairs
MSMEs	Micro, Small, and Medium Enterprises
Mutual Funds	Mutual funds registered under the Securities and Exchange Board of India (Mutual Funds) Regulations, 1996
N.A.	Not applicable
NACH	National Automated Clearing House
"NAV" or "Net Asset Value"	Net Asset Value per share represents net worth at the end of the year/period divided by the weighted average number of shares outstanding during the period/year post-conversion of NCCCPS and the proposed issuance of equity shares against the outstanding options under ESOP schemes.
NEFT	National Electronic Funds Transfer
NPCI	National Payments Corporation of India
NRI	Person resident outside India, who is a citizen of India or a person of Indian origin, and shall have the meaning ascribed to such term in the Foreign Exchange Management (Deposit) Regulations, 2016 or an overseas citizen of India cardholder within the meaning of Section 7(A) of the Citizenship Act, 1955
NSDL	National Securities Depository Limited
NSE	National Stock Exchange of India Limited
OCB or Overseas Corporate Body	A company, partnership, society or other corporate body owned directly or indirectly to the extent of at least 60% by NRIs including overseas trusts, in which not less than 60% of beneficial interest is irrevocably held by NRIs directly or indirectly and which was in existence on October 3, 2003 and immediately before such date had taken benefits under the general permission granted to OCBs under FEMA. OCBs are not allowed to invest in the Offer
p.a.	Per annum

Term	Description
P/E	Price/earnings
P/E Ratio	Price to Earnings ratio
PAN	Permanent Account Number
РАТ	Profit after tax
"RoNW" or "Return on Net Worth"	Restated profit/(loss) attributable to equity holders of the parent divided by total equity attributable to equity holders of the parent.
RBI	The Reserve Bank of India
RBI Act	The Reserve Bank of India Act, 1934
RTGS	Real Time Gross Settlement
SCRA	Securities Contracts (Regulation) Act, 1956
SCRR	Securities Contracts (Regulation) Rules, 1957
SEBI	Securities and Exchange Board of India constituted under the SEBI Act
SEBI Act	Securities and Exchange Board of India Act, 1992
SEBI AIF Regulations	Securities and Exchange Board of India (Alternative Investment Funds) Regulations, 2012
SEBI BTI Regulations	Securities and Exchange Board of India (Bankers to an Offer) Regulations, 1994
SEBI FPI Regulations	Securities and Exchange Board of India (Foreign Portfolio Investors) Regulations, 2019
SEBI FVCI Regulations	Securities and Exchange Board of India (Foreign Venture Capital Investors) Regulations, 2000
SEBI ICDR Regulations	Securities and Exchange Board of India (Issue of Capital and Disclosure Requirements) Regulations, 2018, as amended
SEBI Listing Regulations	Securities and Exchange Board of India (Listing Obligations and Disclosure Requirements) Regulations, 2015, as amended
SEBI Merchant Bankers Regulations	Securities and Exchange Board of India (Merchant Bankers) Regulations, 1992
SEBI RTA Master Circular	SEBI master circular bearing number SEBI/HO/MIRSD/POD-1/P/CIR/2023/70 dated May 17, 2023
SEBI SBEB & SE Regulations	Securities And Exchange Board Of India (Share Based Employee Benefits and Sweat Equity) Regulations, 2021
SEBI VCF Regulations	Securities and Exchange Board of India (Venture Capital Fund) Regulations, 1996 as repealed pursuant to the SEBI AIF Regulations
SME	Small and Medium Enterprises
Stamp Act	The Indian Stamp Act, 1899
State Government	The government of a state in India
Stock Exchanges	BSE and NSE
STT	Securities transaction tax
Systemically Important NBFC	Systemically important non-banking financial company as defined under Regulation 2(1)(iii) of the SEBI ICDR Regulations
Takeover Regulations	Securities and Exchange Board of India (Substantial Acquisition of Shares and Takeovers) Regulations, 2011
TAN	Tax deduction account number
"UAE" or "U.A.E"	United Arab Emirates

Term	Description
"U.S.A.", "U.S.", "US" or "United States of America"	United States of America
U.S. GAAP	Generally Accepted Accounting Principles in the United States
U.S. SEC	Securities and Exchange Commission of the United States of America
U.S. Securities Act	United States Securities Act of 1933, as amended
USD or US\$	United States Dollars
U.S. QIBs	"qualified institutional buyers" as defined in Rule 144A under the U.S. Securities Act
Wilful Defaulter	A company or person, as the case may be, categorised as a wilful defaulter by any bank or financial institution (as defined under the Companies Act, 2013) or consortium thereof, in accordance with the guidelines on wilful defaulters issued by the RBI
VCFs	Venture Capital Funds as defined in and registered with SEBI under the SEBI VCF Regulations

#### CERTAIN CONVENTIONS, PRESENTATION OF FINANCIAL, INDUSTRY AND MARKET DATA

#### **Certain Conventions**

All references to "India" contained in this Red Herring Prospectus are to the Republic of India and its territories and possessions and all references herein to the "Government", "Indian Government", "GoI", "Central Government" or the "State Government" are to the Government of India, central or state, as applicable.

All references to the:

- (i) "U.S.", "US", "U.S.A." or "United States" are to the United States of America and its territories and possessions;
- (ii) "UAE" are to the United Arab Emirates and its territories and possessions;
- (iii) "Indonesia" are to Indonesia and its territories and possessions.

In this Red Herring Prospectus, unless otherwise specified:

- any time mentioned is in IST;
- all references to a year are to a calendar year; and
- all references to page numbers are to the page numbers of this Red Herring Prospectus.

#### **Financial Data**

Unless stated otherwise or the context otherwise requires, the financial information and financial ratios in this Red Herring Prospectus have been derived from our Restated Ind AS Summary Statements. For further information, see "*Restated Ind AS Summary Statements*" on page 220.

Our Company's financial year commences on April 1 and ends on March 31 of the next year. Accordingly, all references in this Red Herring Prospectus to a particular Financial Year, Fiscal or Fiscal Year, unless stated otherwise, are to the 12 month period commencing on April 1 of the immediately preceding calendar year and ending on March 31 of that particular calendar year.

The restated Ind AS Summary Statements comprises of:

- (a) Restated Ind AS Summary Statement of Assets and Liabilities of the Company and its subsidiaries, (the Company together with its subsidiaries hereinafter referred to as "the Group") as at June 30, 2023, June 30, 2022, March 31, 2023 and March 31, 2022, the Restated Ind AS Summary Statement of Profit and Loss (including Other Comprehensive Income/Loss), Restated Ind AS Summary Statement of Changes in Equity and the Restated Ind AS Summary Statement of Cash Flows for the period ended June 30, 2023, June 30, 2022 and year ended March 31, 2023, March 31, 2022 and the summary of material accounting policies and explanatory notes ('Restated Ind AS Consolidated Summary Statements');
- (b) Restated Standalone Ind AS Summary Statement of Assets and Liabilities as at March 31, 2021, Restated Standalone Ind AS Summary Statement of Profit and Loss (including Other Comprehensive Income/Loss), Restated Standalone Ind AS Summary Statement of Changes in Equity and the Restated Standalone Ind AS Summary Statement of Cash Flows for the year ended March 31, 2021 and the summary of material significant accounting policies and explanatory notes ('Restated Ind AS Standalone Summary Statements').

The paragraph (a) and (b) above are collectively referred to as the "Restated Ind AS Summary Statements".

These Restated Ind AS Summary Statements have been prepared by the management as required under the SEBI ICDR Regulations, in pursuance of the Securities and Exchange Board of India Act, 1992, in connection with the Offer, in terms of the requirements of (a) Section 26 of Part I of Chapter III of the Companies Act; (b) the SEBI ICDR Regulations; (c) The Guidance Note on Reports in Company Prospectuses (Revised 2019) issued by the Institute of Chartered Accountants of India (ICAI) (the "**Guidance Note**"); and (d) e-mail dated June 24, 2022 received from Book Running Lead Managers, which confirms that the Company should prepare financial statements in accordance with Indian Accounting Standards (Ind AS) and that these financial statements are required for all the three years including stub period, based on email dated October 28, 2021 from SEBI to Association of Investment Bankers of India ("SEBI Letter").

The Restated Ind AS Summary Statements has been compiled from:

(a) Audited Ind AS interim consolidated financial statements of the Group as at and for the three-month period ended June 30, 2023 prepared in accordance with Ind AS 34 as prescribed under Section 133 of the Act read with Companies (Indian Accounting Standards) Rules 2015, (as amended from time to time) and other accounting principles generally accepted in India, along with the presentation requirements of Division II of Schedule III to the Companies Act (IndAS compliant Schedule III), as applicable which have been approved by the Board of Directors at their meeting held on October 13, 2023;

- (b) Audited Ind AS interim consolidated financial statements of the Group as at and for the three-month period ended June 30, 2022 prepared in accordance with Ind AS 34 as prescribed under Section 133 of the Act read with Companies (Indian Accounting Standards) Rules 2015, (as amended from time to time) and other accounting principles generally accepted in India, along with the presentation requirements of Division II of Schedule III to the Companies Act, (Ind-AS compliant Schedule III), as applicable which have been approved by the Board of Directors at their meeting held on October 13, 2023;
- (c) Audited Ind AS consolidated financial statements of the Group as at and for the year ended March 31, 2023 prepared in accordance with Indian Accounting Standards (Ind-AS) notified under the Companies (Indian Accounting Standards) Rules, 2015 (as amended from time to time) and other accounting principles generally accepted in India, along with the presentation requirements of Division II of Schedule III to the Companies Act, (Ind-AS compliant Schedule III), as applicable which was approved by the Board of Directors at their meeting held on July 25, 2023;
- (d) Audited Ind AS consolidated financial statements of the Group as at and for the year ended March 31, 2022 prepared in accordance with Indian Accounting Standards (Ind-AS) notified under the Companies (Indian Accounting Standards) Rules, 2015 (as amended from time to time) and other accounting principles generally accepted in India, along with the presentation requirements of Division II of Schedule III to the Companies Act, (Ind-AS compliant Schedule III), as applicable which was approved by the Board of Directors at their meeting held on August 31, 2022;
- (e) Audited Special Purpose Ind AS standalone financial statements of the Company as at and for the year ended March 31, 2021, which were prepared by the Company after taking into consideration the requirements of the SEBI Letter and were approved by the Board of Directors at their meeting held on December 15, 2022.

Pursuant to the Companies (Indian Accounting Standard) Second Amendment Rules, 2015, the Group voluntarily adopted March 31, 2022 as reporting date for first time adoption of Indian Accounting Standard (Ind-AS) - notified under the Companies (Indian Accounting Standards) Rules, 2015 (as amended from time to time) and consequently April 1, 2020 as the transition date for preparation of its statutory financial statements as at and for the year ended March 31, 2022, were the first financial statements, prepared in accordance with Ind-AS. Upto the Financial year ended March 31, 2021, the Company prepared its financial statements in accordance with accounting standards notified under the section 133 of the Companies Act 2013, read together with paragraph 7 of the Companies (Accounts) Rules, 2014 ("Indian GAAP" or "Previous GAAP") due to which the Special purpose Ind AS standalone financial statements were prepared as per SEBI Letter. The Special purpose Ind AS standalone financial statements are not the statutory financial statements under the Companies Act, 2013.

The Special Purpose Ind AS Standalone Financial Statements as at and for the year ended March 31, 2021 have been prepared after making suitable adjustments to the accounting heads from their Indian GAAP values following accounting policies and accounting policy choices (both mandatory exceptions and optional exemptions availed as per Ind AS 101) consistent with that used at the date of transition to Ind AS (April 1, 2020) and as per the presentation, accounting policies and grouping/classifications including the revised Schedule III disclosures pursuant to the SEBI Letter.

Financial information for the three months period ended June 30, 2023 and June 30, 2022 may not be indicative of the financial results for the full year and are not comparable with financial information for the years ended March 31, 2023, March 31, 2022, and March 31, 2021.

There are significant differences between Ind AS, U.S. GAAP and IFRS. Our Company does not provide reconciliation of its financial information to IFRS or U.S. GAAP. Our Company has not attempted to explain those differences or quantify their impact on the financial data included in this Red Herring Prospectus and it is urged that you consult your own advisors regarding such differences and their impact on our financial data. Accordingly, the degree to which the financial information included in this Red Herring Prospectus and it is entirely dependent on the reader's level of familiarity with Indian accounting policies and practices, the Companies Act, Ind AS and the SEBI ICDR Regulations. Any reliance by persons not familiar with Indian accounting policies and practices on the financial disclosures presented in this Red Herring Prospectus should, accordingly, be limited. For risks relating to significant differences between Ind AS and other accounting principles, see "*Risk Factors – Significant differences exist between the Indian Accounting Standards (Ind AS) used to prepare our financial information and other accounting principles, such as the United States Generally Accepted Accounting Principles (U.S. GAAP) and the International Financial Reporting Standards (IFRS), which may affect investors' assessments of our Company's financial condition." on page 66.* 

Our Statutory Auditors have provided no assurance or services related to any prospective financial information in this Red Herring Prospectus.

Unless the context otherwise indicates, any percentage amounts or ratios (excluding certain operational metrics), relating to the financial information of our Company in this Red Herring Prospectus have been calculated on the basis of amounts derived from our Restated Ind AS Summary Statements.

#### **Non-GAAP Financial Measures**

Net Worth, NAV per share, gross profit, gross profit margin/ gross margin, EBITDA, EBITDA Margin, Adjusted EBITDA, Adjusted EBITDA margin, working capital days of sale, invested capital in business, cost of goods sold ("Non-GAAP Measures"), presented in this Red Herring Prospectus are supplemental measures of our performance and liquidity that are not required by, or presented in accordance with Ind AS. Further, these Non-GAAP Measures are not a measurement of our financial performance or liquidity under Ind AS and should not be considered in isolation or construed as an alternative to cash flows, profit/ (loss) for the period/years or any other measure of financial performance or as an indicator of our operating performance, liquidity, profitability or cash flows generated by operating, investing or financing activities derived in accordance with Ind AS. In addition, the Non GAAP Measures are not standardised terms, hence a direct comparison of these Non-GAAP Measures between companies may not be possible. Other companies may calculate these Non-GAAP Measures differently from us, limiting its usefulness as a comparative measure. Although such Non-GAAP Measures are not a measure of performance calculated in accordance with applicable accounting standards, our management believes that they are useful to an investor in evaluating us as they are widely used measures to evaluate an entity's operating performance.

#### **Currency and Units of Presentation**

All references to:

- "Rupees" or "₹" or "INR" or "Rs." are to Indian Rupee, the official currency of the Republic of India; and
- "USD" or "US\$" are to United States Dollar, the official currency of the United States.

Our Company has presented certain numerical information in this Red Herring Prospectus in "million" units. One million represents 1,000,000 and one billion represents 1,000,000. However, where any figures that may have been sourced from third-party industry sources are expressed in denominations other than millions, such figures appear in this Red Herring Prospectus in such denominations as provided in the respective sources.

In this Red Herring Prospectus, any discrepancies in any table between the total and the sums of the amounts listed are due to rounding off. All per share and percentage figures have been rounded off to one/ two decimal places. However, where any figures may have been sourced from third-party industry sources, such figures may be rounded off to such number of decimal places as provided in such respective sources.

#### **Exchange Rates**

This Red Herring Prospectus contains conversion of certain other currency amounts into Indian Rupees that have been presented solely to comply with the SEBI ICDR Regulations. These conversions should not be construed as a representation that these currency amounts could have been, or can be converted into Indian Rupees, at any particular rate or at all.

The following table sets forth, for the periods indicated, information with respect to the exchange rate between the Rupee and USD and Rupee:

	(Amount in ₹, unless otherwise specified)					
Currency	Exchange rate as at					
	June 30, 2023	June 30, 2022	March 31, 2023	March 31, 2022	March 31, 2021	
USD	82.04	78.94	82.22	75.81	73.50	

Source: https://www.fbil.org.in

#### **Industry and Market Data**

Unless stated otherwise, industry and market data used in this Red Herring Prospectus has been obtained or derived from the RedSeer Report, GoldVIP Technology Solutions Private Limited ("Crownit"), NielsenIQ (India) Private Limited (formerly known as Nilsen (India) Private Limited) ("NIQ") and publicly available information as well as other industry publications and sources.

RedSeer is an independent agency which has no relationship with our Company, our Promoters, any of our Directors or Key Managerial Personnel or Senior Management Personnel or the Book Running Lead Managers. The RedSeer Report has been exclusively commissioned by our Company pursuant to an engagement letter with RedSeer dated July 7, 2022, August 11, 2023 and August 29, 2023 for the purposes of confirming our understanding of the industry in which the Company operates, in connection with the Offer. The RedSeer Report will be made available on the website of our Company at https://honasa.in/investor/ from the date of this Red Herring Prospectus till the Bid/ Offer Closing Date.

Excerpts of the RedSeer Report are disclosed in this Red Herring Prospectus and there are no parts, information or data from the RedSeer Report which would be relevant for the Offer that have been left out or changed in any manner by our Company for the purposes of this Red Herring Prospectus. The data used in these sources may have been re-classified by us for the purposes of presentation. Data from these sources may also not be comparable, on account of there being no standard data gathering methodologies in the industry in which the business of our Company is conducted, and methodologies and assumptions may vary widely among different industry sources.

Accordingly, the extent to which the market and industry data used in this Red Herring Prospectus is meaningful depends on the reader's familiarity with and understanding of the methodologies used in compiling such data.

Such data involves risks, uncertainties and numerous assumptions and is subject to change based on various factors, including those discussed in "*Risk Factors – This Red Herring Prospectus contains information from third parties, including an industry report prepared by an independent third-party research agency, RedSeer Management Consulting Private Limited (RedSeer), which we have commissioned and paid for purposes of confirming our understanding of the industry exclusively in connection with the Offer.*", on page 63. Accordingly, investment decisions should not be based solely on such information.

#### **Disclaimer of RedSeer**

This Red Herring Prospectus contains data and statistics from certain reports and the RedSeer Report, which is subject to the following disclaimer:

"Redseer has taken due care and caution in preparing the Report titled "Beauty and Personal Care Market in India" based on the information obtained from sources generally believed to be reliable. The market information in this Report is arrived at by employing an integrated research methodology which includes secondary and primary research and other relevant ecosystem participants, and consultations with market participants and experts. In addition to the primary research, quantitative market information is also derived based on data from trusted portals and industry publications. Therefore, the information is subject to limitations of, among others, secondary statistics and primary research, and accordingly, the findings do not purport to be exhaustive. Its accuracy, completeness and underlying assumptions are subject to limitations like interpretations of market scenarios across sources, data availability amongst others. This Report is not a recommendation to invest / disinvest in any entity covered in the Report and no part of this Report should be construed as investment advice within the meaning of any law or regulation. Forecasts, estimates and other forward-looking statements contained in this Report are inherently uncertain and could fluctuate due to changes in factors underlying their assumptions, or events or combinations of events that cannot be reasonably foreseen. Additionally, the COVID-19 pandemic and the ongoing macroeconomic events have significantly affected economic activities. Nothing in the Report is to be construed as Redseer providing or intending to provide any services in jurisdictions where Redseer does not have the necessary permission and/or registration to carry out its business activities in this regard. No part of this Report may be published/reproduced in any form without Redseer's prior written approval."

### **Disclaimer of NIQ**

"NielsenIQ Information reflects estimates of market conditions based on samples, and is prepared primarily as a marketing research tool for consumers, service providers and others in the industry. This information should not be viewed as a basis for investments and references to NielsenIQ should not be considered as NielsenIQ's opinion as to the value of any security or the advisability of investing in the company."

#### FORWARD-LOOKING STATEMENTS

This Red Herring Prospectus contains certain "forward-looking statements". All statements in this Red Herring Prospectus that are not statements of historical fact are 'forward-looking statements'.

These forward-looking statements generally can be identified by words or phrases such as "aim", "anticipate", "believe", "expect", "estimate", "intend", "likely to", "objective", "plan", "propose", "project", "seek", "will", "will continue", "will pursue" or other words or phrases of similar import. Similarly, statements that describe our strategies, objectives, plans or goals are also forward-looking statements. All forward-looking statements are subject to risks, uncertainties, expectations and assumptions about us that could cause actual results to differ materially from those contemplated by the relevant forward-looking statement.

Actual results may differ materially from those suggested by forward-looking statements due to risks or uncertainties associated with expectations relating to and including, regulatory changes pertaining to the industry in India in which we operate and our ability to respond to them, our ability to successfully implement our strategy, our growth and expansion, technological changes, our exposure to market risks, general economic and political conditions in India which have an impact on its business activities or investments, the monetary and fiscal policies of India, inflation, deflation, unanticipated turbulence in interest rates, foreign exchange rates, equity prices or other rates or prices, the performance of the financial markets in India and globally, changes in domestic laws, regulations and taxes and changes in competition in the industry in which we operate.

Certain important factors that could cause actual results to differ materially from our expectations include, but are not limited to, the following:

- If we fail to identify and effectively respond to changing consumer preferences and spending patterns or changing beauty and personal care trends in a timely manner, the demand for our products could decrease, causing our business, results of operations, financial condition and cash flows to be adversely affected.
- Our brands and reputation are critical to the success of our business and may be adversely affected due to various reasons, which could have an adverse effect on our business, financial condition, cash flows and results of operations.
- The launch of new brands or products that prove to be unsuccessful could affect our growth plans which could adversely affect our business, financial condition, cash flows and results of operations.
- We have issued Equity Shares during the preceding one year at a price that may be below the Offer Price and grants of stock options under our ESOP 2018 and ESOP 2021 may result in a charge to our profit and loss account and, to that extent, reduce our profitability and adversely affect our financial condition.
- Our dependence on third party manufacturers for all our products subjects us to risks, which, if realized, could adversely affect our business, results of operations, cash flows and financial condition.
- We derive a significant amount of revenue from a limited number of products. Any decrease in the sales of our key products will adversely affect our business, cash flows, financial condition and results of operations.
- We have recorded losses in the past. Any losses in the future may adversely impact our business and the value of the Equity Shares.
- The substantial majority of our revenue from operations comes from the sale of products under our flagship Mamaearth brand. Any decrease in demand for our Mamaearth branded products could have an adverse effect on our business, cash flows and results of operations.

For discussion regarding factors that could cause actual results to differ from expectations, see "*Risk Factors*", "*Industry Overview*", "*Our Business*" and "*Management's Discussion and Analysis of Financial Condition and Results of Operations*" on pages 36, 135, 154, and 319, respectively. By their nature, certain market risk disclosures are only estimates and could be materially different from what actually occurs in the future. As a result, actual gains or losses could materially differ from those that have been estimated.

There can be no assurance to Bidders that the expectations reflected in these forward-looking statements will prove to be correct. Given these uncertainties, Bidders are cautioned not to place undue reliance on such forward-looking statements and not to regard such statements to be a guarantee of our future performance.

Forward-looking statements reflect our current views as of the date of this Red Herring Prospectus and are not a guarantee of future performance. These statements are based on our management's beliefs and assumptions, which in turn are based on currently available information. Although we believe the assumptions upon which these forward-looking statements are based are reasonable, any of these assumptions could prove to be inaccurate, and the forward-looking statements based on these assumptions could be incorrect. Neither our Company, our Directors, KMPs, SMPs, the Selling Shareholders, the Syndicate nor any of their respective affiliates have any obligation to update or otherwise revise any statements reflecting circumstances arising after the date hereof or to reflect the occurrence of underlying events, even if the underlying assumptions do not come to fruition.

In accordance with the requirements of SEBI, our Company shall ensure that investors are informed of material developments from the date of this Red Herring Prospectus in relation to the statements and undertakings made by the Company and each of the Selling Shareholders, severally and not jointly, in relation to themselves as a Selling Shareholder and their respective portion of the Offered Shares in this Red Herring Prospectus until the time of the grant of listing and trading permission by the Stock Exchanges for this Offer. In this regard, each of the Selling Shareholders shall, severally and not jointly, ensure that the Company and BRLMs are informed of material developments in relation to the statements and undertakings specifically confirmed or undertaken by such Selling Shareholder in relation to itself as a Selling Shareholder and their respective portion of the Offered Shares in this Red Herring Prospectus until the time of the grant of listing and trading permission by the Stock Exchanges for this Offer. Only statements and undertakings which are specifically confirmed or undertaken by each Selling Shareholder and its portion of the Offered Shares, as the case may be, in this Red Herring Prospectus shall be deemed to be statements and undertakings made by such Selling Shareholder.

#### SUMMARY OF THE OFFER DOCUMENT

The following is a general summary of the terms of the Offer and is not exhaustive, nor does it purport to contain a summary of all the disclosures in this Red Herring Prospectus or all details relevant for prospective investors. This summary should be read in conjunction with, and is qualified in its entirety by, the more detailed information appearing elsewhere in this Red Herring Prospectus, including in "Definitions and Abbreviations", "Risk Factors", "The Offer", "Capital Structure", "Objects of the Offer", "Industry Overview", "Our Business", "Our Promoters and Promoter Group", "Restated Ind AS Summary Statements", "Offer Procedure", "Outstanding Litigation and Material Developments" and "Description of Equity Shares and Terms of the Articles of Association" beginning on pages 1,36, 72, 87, 110, 135, 154, 215, 220, 386, 356, and 404, respectively.

#### Summary of the business of our Company

We are a company focused on beauty and personal care business. We have a portfolio of six BPC brands viz., Mamaearth, The Derma Co., Aqualogica, Ayuga, BBlunt and Dr. Sheth's, each with differentiated value propositions. Our products portfolio includes products in the baby care, face care, body care, hair care, color cosmetics and fragrances segments. This product portfolio is supplemented by our professional salons chain, BBlunt Salons.

#### Summary of the industry in which our Company operates (Source: RedSeer Report)

The market for BPC products in India is expected to grow from approximately US\$ 20 billion in 2022 to approximately US\$ 33 billion in 2027 at a CAGR of approximately 11%, which is among the highest within the broader retail categories and faster than other retail categories in India during this period. The BPC products market lends itself well to digital penetration and the online BPC market, which is currently sized as US\$ 3 billion, is expected to grow at 29% annually to be around US\$ 11 billion by 2027, translating to an online penetration of 34%.

#### **Our Promoters**

Varun Alagh and Ghazal Alagh are the Promoters of our Company. For further details, see "Our Promoters and Promoter Group" beginning on page 215.

#### Offer size

The following table summarizes the details of the Offer size:

Offer of Equity Shares <sup>(1)(2)</sup>	Up to [●] Equity Shares aggregating up to ₹ [●] million
of which:	
(i) Fresh Issue <sup>(1)</sup>	Up to [●] Equity Shares aggregating up to ₹3,650.00 million
(ii) Offer for Sale <sup>(2)</sup>	Up to 41,248,162 Equity Shares aggregating up to ₹ [•] million by
	the Selling Shareholders
The Offer may include:	
(i) Employee Reservation Portion <sup>(3)</sup>	Up to [●] Equity Shares aggregating up to ₹ 10 million
Net Offer	Up to [●] Equity Shares aggregating up to ₹ [●] million

<sup>(1)</sup> The Offer including the Fresh Issue of up to  $\gtrless$  3,650 million has been authorised by our Board pursuant to its resolution passed on December 15, 2022 and by our Shareholders pursuant to a special resolution passed on December 17, 2022.

(2) Each Selling Shareholder has, severally and not jointly, specifically confirmed that its respective portion of the Offered Shares are eligible to be offered for sale in the Offer in accordance with the SEBI ICDR Regulations. For details on the authorisation of each of the Selling Shareholders in relation to the Offered Shares, see "Other Regulatory and Statutory Disclosures" beginning on page 364.

(3) In the event of under-subscription in the Employee Reservation Portion (if any), the unsubscribed portion will be available for allocation and Allotment, proportionately to all Eligible Employees who have Bid in excess of ₹ 200,000 (net of employee discount, if any), subject to the maximum value of Allotment made to such Eligible Employee not exceeding ₹ 500,000 (net of employee discount, if any). The unsubscribed portion, if any, in the Employee Reservation Portion (after allocation up to ₹ 500,000, net of employee discount, if any), shall be added to the Net Offer.

The Offer and Net Offer shall constitute  $[\bullet]$ % and  $[\bullet]$ % of the post Offer paid-up equity share capital of our Company.

### **Objects of the Offer**

Our Company proposes to utilise the Net Proceeds towards funding the following objects:

Objects	Estimated Amount (in ₹ million)
Advertisement expenses towards enhancing the awareness and visibility of our brands	1,820.00
Capital expenditure to be incurred by our Company for setting up new exclusive brand outlets ("EBOs")	206.00
Investment in our Subsidiary, BBlunt for setting up new salons	260.00
General corporate purposes and unidentified inorganic acquisition	<b>[●]</b> <sup>(1)</sup>
Total#	[•]

\* To be determined upon finalisation of the Offer Price and updated in the Prospectus prior to filing with the RoC.

For further details, see "Objects of the Offer" beginning on page 110.

<sup>(1)</sup> The amount to be utilised for general corporate purposes and towards unidentified inorganic acquisition shall not, in aggregate, exceed 35% of the Net Proceeds, out of which the amounts to be utilised towards either of (i) general corporate purposes, or (ii) unidentified inorganic acquisitions will not exceed 25% of the Net Proceeds.

#### Aggregate pre-Offer Shareholding of our Promoters, members of our Promoter Group, and the Selling Shareholders

#### a) Promoters and Promoter Group

SI.	Name of the Shareholder	No. of Equity Shares as on the date	% of total pre-Offer paid up equity			
No.		of this RHP	share capital on a fully diluted basis*			
	Promoter Selling Shareholders					
1.	Varun Alagh	106,737,150	34.13			
2.	Ghazal Alagh	10,064,700	3.22			
		Promoter Group				
1.	Mukesh Alagh	50,000	0.02			
2.	Jaspal Alagh	50,000	0.02			
3.	Sunita Sahni	100,000	0.03			
4.	Varun Alagh Trust	500	Negligible			
5.	Ghazal Alagh Trust	500	Negligible			

Calculated on the basis of total Equity Shares held and such number of Equity Shares which will result upon conversion of outstanding vested options under the ESOP Schemes

#### b) Selling Shareholders

SI. No.	Name of the Shareholder	No. of Equity Shares held as on the date of this RHP	% of total pre-Offer paid up equity share capital on a fully diluted basis*				
1100	Promoter Selling Shareholders						
1.	Varun Alagh	106,737,150	34.13				
2.	Ghazal Alagh	10,064,700	3.22				
		Investor Selling Shareholders					
1.	Fireside Ventures Fund^	32,327,400	10.34				
2.	Sofina^	29,541,000	9.45				
3.	Stellaris^	29,553,900	9.45				
		Other Selling Shareholders					
1.	Rishabh Harsh Mariwala^	9,120,300	2.92				
2.	Kunal Bahl^	2,386,500	0.76				
3.	Rohit Kumar Bansal^	2,386,500	0.76				
4.	Shilpa Shetty Kundra	1,623,635	0.52				

Calculated on the basis of total Equity Shares held and such number of Equity Shares which will result upon conversion of outstanding vested options under the ESOP Schemes.

Pursuant to resolutions each dated October 3, 2023 passed by our Board and Shareholders, respectively, (i) 2,363 NCCCPS held by Fireside Ventures Fund were converted to 30,482,700 Equity Shares; (ii) 2,034 NCCCPS held by Sofina were converted to 26,238,600 Equity Shares; (iii) 2,148 NCCCPS held by Stellaris were converted to 27,709,200 Equity Shares; (iv) 707 NCCCPS held by Rishabh Harsh Mariwala were converted to 9,120,300 Equity Shares; (v) 185 NCCCPS held by Kunal Bahl were converted to 2,386,500 Equity Shares; and (vi) 185 NCCCPS held by Rohit Kumar Bansal were converted to 2,386,500 Equity Shares. For details, see "Capital Structure - Notes to the Capital Structure –Share capital history of our Company" on page 87.

#### Summary of Restated Ind AS Summary Statements

The following details are derived from the Restated Ind AS Summary Statements:

				(in ₹ million, except	as otherwise stated)
Particulars	As at and for the three months period ended June 30, 2023	As at and for the three months period ended June 30, 2022	As at and for the Financial Year ended March 31, 2023	As at and for the Financial Year ended March 31, 2022	As at and for the Financial Year ended March 31, 2021
Equity share capital	1,363.36	1,360.46	1,363.36	0.13	0.13
Net Worth	6,382.63	7,009.70	6,059.01	7,056.24	(17,651.43)
Revenue from operations	4,644.87	3,122.45	14,927.48	9,434.65	4,599.90
Restated profit/ (loss)	247.15	(115.26)	(1,509.66)	144.43	(13,322.15)
Restated earnings/ (loss) per Equity Share*					
- Basic per Equity Share with a nominal value of ₹10 (in ₹)	0.85	(0.30)	(4.66)	0.53	(98.35)
- Diluted per Equity Share with a nominal value of ₹10 each (in ₹)	0.83	(0.30)	(4.66)	0.52	(98.35)
NAV per share (in ₹)	20.29	22.31	19.27	23.42	(61.80)
Current liabilities - Financial liabilities - borrowings (A)	67.90	59.24	36.09	35.86	-
Non-current liabilities - Financial liabilities - borrowings ( <b>B</b> )	-	-	-	-	19,539.99

				(in ₹ million, except	us other wise statea)
Particulars	As at and for the   As at and for the   As at and for the		As at and for the	As at and for the	
	three months	three months	<b>Financial Year</b>	<b>Financial Year</b>	<b>Financial Year</b>
	period ended period ended		ended March 31,	ended March 31,	ended March 31,
	June 30, 2023	June 30, 2022	2023	2022	2021
	June 30, 2023	June 30, 2022	2025	2022	
Total borrowings (A+B)	67.90	,	36.09		-

\* Not annualised for the three months period ended June 30, 2023 and June 30, 2022

Notes:

The ratios have been computed as under:

 Net worth is the aggregate value of the paid-up share capital, instruments entirely in the nature of equity and all reserves created out of the profits, securities premium account and debit or credit balance of profit and loss account, after deducting the aggregate value of the accumulated losses, deferred expenditure and miscellaneous expenditure not written off, but does not include reserves created out of revaluation of assets, write-back of depreciation and amalgamation.

2. Basic EPS amounts are calculated by dividing the profit/ (loss) for the period/years attributable to equity holders of our Company by the weighted average number of Equity shares outstanding during the period/years.

3. Diluted EPS are calculated by dividing the profit/(loss) for the period/years attributable to the equity holders of our Company by weighted average number of Equity shares outstanding during the period/years plus the weighted average number of equity shares that would be issued on conversion of all the dilutive potential Equity shares into Equity shares.

4. Net Asset Value per share represents net worth at the end of the year/period divided by the weighted average number of shares outstanding during the period/year post-conversion of NCCCPS and the proposed issuance of equity shares against the outstanding options under ESOP schemes.

5. Total Borrowings includes the non-current borrowings and current borrowings of our Company.

6. Our Company has split Rs.100 face value equity share to ₹10 each and ₹90 each on April 28, 2022. Our Company has issued bonus shares to the shareholders at same conversion ratio of 12,899: 1, considering they rank pari passu to the ₹10 face value equity shares. The Equity shares of ₹90 each are non-voting shares and our Company has subsequently bought back the same on September 22, 2022.

For further details, see "Other Financial Information" on page 310.

#### Qualifications of the Statutory Auditors which have not been given effect to in the Restated Ind AS Summary Statements

There are no qualifications of Statutory Auditors which has not been given effect to in the Restated Ind AS Summary Statements.

#### **Summary of Outstanding Litigation**

A summary of outstanding litigation proceedings involving our Company, Directors, Promoters, and Subsidiaries as on the date of this Red Herring Prospectus, is provided below:

Name of Entity	Criminal proceedings	Tax proceedings	Statutory or regulatory proceedings	Disciplinary actions by the SEBI or Stock Exchanges against our Promoters	Material civil litigations	Aggregate amount involved (₹ in million)*
Company						
By the Company	2	Nil	Nil	Nil	3	20.00
Against the Company	Nil	2	**Nil	Nil	2	1,007.38^
Directors #						
By the Directors	Nil	Nil	Nil	Nil	Nil	Nil
Against the Directors	Nil	Nil	**Nil	Nil	Nil	Nil
Promoters						
By the Promoters	Nil	Nil	Nil	Nil	Nil	Nil
Against the Promoters	Nil	Nil	**Nil	Nil	1	1,001.25^
Subsidiaries						
By the Subsidiary(ies)	2	Nil	Nil	Nil	1	Nil
Against the Subsidiary(ies)	Nil	2	Nil	Nil	Nil	1,010.08^

*t* Other than the Directors who are Promoters of our Company

To the extent quantifiable.

\*\* Excluding 38 notices received by our Company, Directors, and/or Promoters from relevant authorities of the central and different state legal metrology departments. For details of such notices, see "Outstanding Litigation and Material Developments - Litigation Involving Our Company", "Outstanding Litigation and Material Developments - Litigation Involving Our Promoters", and "Outstanding Litigation and Material Developments - Litigation Involving Our Directors" on pages 356, 358 and 359, respectively.

^ For the civil matter involving our Company, our Promoters, our subsidiary, Honasa Consumer General Trading LLC and R S M General Trading for which the claim amount is AED 45 million, the amount involved has been disclosed assuming exchange rate of ₹22.25. For details, see "Outstanding Litigation and Material Developments - Litigation Involving Our Company", "Outstanding Litigation and Material Developments - Litigation Involving Our Promoters", and "Outstanding Litigation and Material Developments - Litigation and Material Disclosed as and Material Developments - Litigation and Material Developments - Litigation Involving Our Promoters", and "Outstanding Litigation and Material Developments - Litigation Involving Our Directors", and "Outstanding Litigation and Material Developments - Litigation Involving Our Subsidiaries" on pages 356, 358, 359 and 359, respectively.

As on the date of this Red Herring Prospectus, there are no Group Companies of the Company.

For further details of the outstanding litigation proceedings involving our Company, Directors, Promoters, and Subsidiaries, see "Outstanding Litigation and Material Developments" beginning on page 356.

#### **Risk Factors**

Specific attention of the investors is invited to the section "Risk Factors" beginning on page 36.

#### Summary of contingent liabilities

The details of our contingent liabilities as per Ind AS 37 derived from our Restated Ind AS Summary Statements are set forth in the table below:

	(₹ in million)
Nature of Contingent Liability	As at June 30, 2023
Claims against the group not acknowledged as debts	-
Bank guarantee	201.99
Disputed statutory demands pending before the appellate authorities	8.83
Notes:	

(1) We have certain disputes, lawsuits and claims, which arise in from time to time in the ordinary course of business. We believe these matters are not expected to have material impact on the Restated Ind AS Summary Statements.

- (2) RSM General Trading LLC ('RSM'), an overseas distributor of our Company has filed a case against our Company during Financial Year 2023 on the ground that the Distributorship Agreement between RSM and our Company has been terminated illegally by our Company without complying with provisions of the Distributorship Agreement and RSM has claimed damages to the tune of AED 45,000,000 (equivalent to Rs 1,001.25 million) citing various reasons such as loss of future business opportunities, moral damage, recovery towards damaged inventory etc. The matter is in the court of UAE for hearing. The management, based on litigating counsel's legal confirmation, is of the view that there are no merits in the aforesaid case and is hopeful of a favourable decision. Accordingly, no provision has been made in this regard against the claim as at March 31, 2023 and June 30, 2023
- (3) Includes Bank Guarantees issued in favour of Hewlett Packard Financial Services (India) Pvt Ltd against laptops taken on lease amounting to ₹48.79 million as at June 30, 2023 (June 30, 2022: ₹31.20 million; March 31, 2023: ₹48.79 million; March 31, 2022: ₹31.20 million and March 31, 2021: ₹14.27 million), performance guarantees issued in favour of The Deputy General Manager Canteen Stores Department amounting to ₹153.20 million as at June 30, 2023 (June 30, 2022: ₹63.40 million; March 31, 2023: ₹153.20 million; March 31, 2022: ₹33.40 million; March 31, 2022: ₹153.20 million; March 31, 2022: ₹153.20 million; March 31, 2022: ₹153.20 million; March 31, 2022: ₹33.40 million and March 31, 2021: Nil), performance guarantees issued in favour of TLG India Pvt. Ltd. Nil as at June 30, 2023 (June 30, 2022: ₹175 million; March 31, 2023: Nil million; March 31, 2022: ₹214.80 million and March 31, 2021: Nil).

(4) Represents demands raised by Income tax and service tax authorities pending before appellate authorities

#### **Summary of Related Party Transactions**

A summary of related party transactions as per the requirements under Ind AS 24 – Related Party Disclosures read with SEBI ICDR Regulations entered into by our Company with related parties as at and for the Financial Years ended March 31, 2023, March 31, 2022 and March 31, 2021 and for the three months period ended June 30, 2023 and June 30, 2022 derived from our Restated Ind AS Summary Statements are as follows:

								(in ₹ million)
S. No.	Name of the related party	Nature of relationship	Nature of transactions	Transaction for the three- months period ended		Transaction for the year ended		
				June 30, 2023	June 30, 2022	March 31, 2023	March 31, 2022	March 31, 2021
1.	Varun Alagh	Director and Chief Executive Officer	Reimbursement of expenses	0.21	-	0.78	0.06	0.15
2.	Ghazal Alagh	Director	Reimbursement of expenses	0.05	-	0.17	-	0.13
3.	Varun Alagh	Director and Chief Executive Officer	Remuneration paid*	4.99	3.74	14.98	11.31	6.39
4.	Ghazal Alagh	Director	Remuneration paid*	3.59	2.49	9.98	7.43	3.94
5.	Ramanpreet Sohi	Chief Financial Officer (w.e.f. July 26, 2022)		4.13	-	10.94	-	-
6.	Dhanraj Dagar	Company Secretary (w.e.f. May 11, 2022)	Remuneration paid*	0.70	0.35	2.09	-	-
7.	Vivek Gambhir	Independent Director (w.e.f. March 24, 2021)	Sitting fees	0.55	0.55	2.20	-	-
8.	Namita Gupta	Independent Director (w.e.f. June 8, 2022)	Sitting fees	0.55	0.22	2.20	-	-
9.	Subramaniam Somasundaram	Independent Director (w.e.f. February 11, 2022)	Sitting fees	0.75	0.75	3.00	-	-
10.	Ramanpreet Sohi	Chief Financial Officer (w.e.f. July 26, 2022)		0.14	0.33	1.02	-	-
11.	Dhanraj Dagar	Company Secretary (w.e.f. May 11, 2022)	Share based payment expenses	0.14	0.09	0.62	-	-
12.	Ghazal Alagh	Director Kay Managarial Parson	Sale of products (net)	-	-	-	-	0.01

The remuneration to the Key Managerial Personnel does not include provision made for gratuity and leave benefits as they are determined on an actuarial basis for the group as a whole.

The details of the transactions eliminated on consolidation during the three month periods ended June 30, 2023 and June 30, 2022 and the financial years ended March 31, 2023 and March 31, 2022, are set out below:

					(in ₹ million)
	Consolidated				
Related party name	Nature of transactions with Subsidiaries	Three months period ended June 30, 2023	Three months period ended June 30, 2022	Year ended March 31, 2023	Year ended March 31, 2022
(i) Our Company					
Just4Kids Services Private Limited	Advertisement expense	-	10.31	37.09	-
Bhabani Blunt Hairdressing Private Limited	Legal and professional charges	3.84	2.17	8.69	-
Fusion Cosmeceutics Private Limited	Expense incurred on behalf of related party	2.23	2.23	8.91	-
Honasa Consumer General Trading L.L.C	Expense incurred on behalf of related party	-	-	1.29	-
Fusion Cosmeceutics Private Limited	Interest income on loan	1.76	-	2.00	-
Honasa Consumer General Trading L.L.C	Interest income on loan	0.54	-	0.22	-
(ii) Just4Kids Services Private Limited					
Our company	Advertisement income	-	10.31	37.09	-
(iii) Bhabani Blunt Hairdressing Private Limited					
Our company	Other Income	3.84	2.17	8.69	-
B:Blunt Spratt Hairdressing Private Limited	Other Income	3.61	-	11.67	-
(iv) Fusion Cosmeceutics Private Limited					
Our company	Expense incurred by holding company	2.23	2.23	8.91	-
Our company	Interest expense on loan	1.76	-	2.00	-
(v) Honasa Consumer General Trading L.L.C					
Our company	Expense incurred by holding company	-	-	1.29	-
Our company	Interest expense on loan	0.54	-	0.22	-
(vi) B:Blunt Spratt Hairdressing Private Limited					
Bhabani Blunt Hairdressing Private Limited	Expense incurred by holding company	3.61	-	11.67	-

The standalone and consolidated numbers are not comparable. For further details of the related party transactions, see "*Other Financial Information - Related Party Transactions*" on page 313.

#### Issuances of Equity Shares made in the last one year for consideration other than cash (excluding bonus issuance)

Our Company has not issued any Equity Shares for consideration other than cash in the one year preceding the date of this Red Herring Prospectus.

#### **Financing Arrangements**

There have been no financing arrangements whereby the Promoters, members of the Promoter Group, our Directors, and their relatives have financed the purchase by any other person of securities of our Company (other than in the normal course of the business of the relevant financing entity) during a period of six months immediately preceding the date of filing of the Draft Red Herring Prospectus and this Red Herring Prospectus.

# Details of price at which Equity Shares were acquired in the last three years preceding the date of this Red Herring Prospectus

Except as disclosed below, our Promoters, members of the Promoter Group, the Selling Shareholders, and Shareholder(s) with nominee director rights or other rights have not acquired any Equity Shares in the last three years preceding the date of this Red Herring Prospectus:

a) Cost of acquisition of equity shares of the Company in the last three years:

Name of the acquirer / shareholder	Name of the transfero r, as applicabl e	Date of acquisition of equity shares	Acquisiti on price per equity share <sup>&amp;</sup> (in ₹)	Acquisiti on price per equity share adjusted for bonus issuance, buy back, subdivisi on of equity shares (in ₹)	Number of equity shares acquired as adjusted for bonus issuance, buy back, sub- division of equity shares	Number of equity shares acquired	Mode of acquisition
	- [		Selling Shar		106000	10000	
Varun Alagh	-	May 11, 2022	Nil**	Nil**	106,829,5 18	18	Allotment of bonus shares
Ghazal Alagh	-	May 11, 2022	Nil**	Nil**	10,164,41 2	10,164,41 2	Allotment of bonus shares
			moter Grou	<u> </u>	1		
Mukesh Alagh	Varun Alagh	September 22, 2022	Nil**	Nil**	50,000	50,000	Transfer by way of gift
Jaspal Alagh	Varun Alagh	September 22, 2022	Nil**	Nil**	50,000	50,000	Transfer by way of gift
Sunita Sahni	Ghazal Alagh	September 22, 2022	Nil**	Nil**	100,000	100,000	Transfer by way of gift
Varun Alagh Trust	Varun Alagh	October 3, 2023	Nil**	Nil**	500	500	Transfer by way of gift
Ghazal Alagh Trust	Ghazal Alagh	October 3, 2023	Nil**	Nil**	500	500	Transfer by way of gift
			g Sharehold				
Stellaris	-	May 11, 2022	Nil**	Nil**	1,844,557	1,844,557	Allotment of bonus shares
Fireside Ventures Fund	-	May 11, 2022	Nil**	Nil**	1,844,557	1,844,557	Allotment of bonus shares
Sofina	Ghazal Alagh	March 4, 2021	1,088,755	84.40	2,734,800	212	Transfer
Sofina	Mihir Kumar Choudhar y	March 4, 2021	1,088,755	84.40	38,700	3	Transfer
Sofina	Kunwarje et Singh Grover	March 4, 2021	1,088,755	84.40	64,500	5	Transfer
Sofina	Abhishek Gupta	March 19, 2021	1,088,755	84.40	103,200	8	Transfer
Sofina	Siddharth Sharma	March 19, 2021	1,088,755	84.40	25,800	2	Transfer
Sofina	Varun Alagh	March 8, 2022	3,385,049	262.41	335,400	26	Transfer
Sofina	-	May 11, 2022	Nil**	Nil**	3,302,144	3,302,144	Allotment of bonus shares
Shilpa Shetty Kundra	-	May 11, 2022	Nil**	Nil**	1,393,092	1,393,092	Allotment of Bonus Shares
Shilpa Shetty Kundra	-	September 13, 2022	262.40	262.40	230,435	230,435	Preferential allotment
Fireside Ventures Fund	-	October 3, 2023	NA	Nil^	30,482,70 0		Conversion of NCCCPS
Stellaris	-	October 3, 2023	NA	Nil^	27,709,20 0		Conversion of NCCCPS
Sofina	-	October 3, 2023	NA	Nil^	26,238,60	26,238,60	Conversion of NCCCPS

Name of the acquirer / shareholder	Name of the transfero r, as applicabl e	Date of acquisition of equity shares	Acquisiti on price per equity share <sup>&amp;</sup> (in ₹)	Acquisiti on price per equity share adjusted for bonus issuance, buy back, subdivisi on of equity shares (in ₹)	Number of equity shares acquired as adjusted for bonus issuance, buy back, sub- division of equity shares	Number of equity shares acquired	Mode of acquisition
Rishabh Harsh Mariwala	-	October 3, 2023	NA	Nil^	9,120,300	9,120,300	Conversion of NCCCPS
Kunal Bahl	-	October 3, 2023	NA	Nil^	2,386,500	2,386,500	Conversion of NCCCPS
Rohit Kumar Bansal	-	October 3, 2023	NA	Nil^	2,386,500	2,386,500	Conversion of NCCCPS
		ther Shareholders				101	
Sequoia Capital	Varun Alagh	January 27, 2022	3,385,049	262.41	2,463,900	191	Transfer
Sequoia Capital	Mihir Kumar Choudhar y	February 11, 2022	3,385,049	262.41	12,900	1	Transfer
Sequoia Capital	Abhishek Gupta	February 11, 2022	3,385,049	262.41	38,700	3	Transfer
Sequoia Capital	Kunwarje et Singh Grover	February 11, 2022	3,385,049	262.41	25,800	2	Transfer
Sequoia Capital	Ashutosh Kr. Mamgain	February 11, 2022	3,385,049	262.41	25,800	2	Transfer
Sequoia Capital	Vidushi Goyal	February 11, 2022	3,385,049	262.41	12,900	1	Transfer
Sequoia Capital	Abhishek Raj Pandey	February 11, 2022	3,385,049	262.41	51,600	4	Transfer
Sequoia Capital	Jayant Chauhan	February 11, 2022	3,385,049	262.41	38,700	3	Transfer
Sequoia Capital	Raman Preet Sohi	February 11, 2022	3,385,049	262.41	51,600	4	Transfer
Sequoia Capital	Sambit Dash	February 11, 2022	3,385,049	262.41	38,700	3	Transfer
Sequoia Capital	Ashish Mishra	February 11, 2022	3,385,049	262.41	38,700	3	Transfer
Sequoia Capital	Pooja Agrawal	February 11, 2022	3,385,049	262.41	25,800	2	Transfer
Sequoia Capital	Vipul Maheshw ari	February 11, 2022	3,385,049	262.41	12,900	1	Transfer
Sequoia Capital	Akshit Johri	February 11, 2022	3,385,049	262.41	12,900	1	Transfer
Sequoia Capital	-	May 11, 2022	Nil**	Nil**	2,850,679	2,850,679	Allotment of bonus shares
PXV VI	-	May 11, 2022	Nil**	Nil**	5,159,600	5,159,600	Allotment of bonus shares

Name of the acquirer / shareholder	Name of the transfero r, as applicabl e	Date of acquisition of equity shares	Acquisiti on price per equity share <sup>&amp;</sup> (in ₹)	Acquisiti on price per equity share adjusted for bonus issuance, buy back, subdivisi on of equity shares (in ₹)	sub- division of equity shares	Number of equity shares acquired	Mode of acquisition
PXV VI	-	October 3, 2023	NA	Nil^	55,444,20 0	55,444,20 0	Conversion of NCCCPS
Sequoia Capital	-	October 3, 2023	NA	Nil^	11,248,80 0		Conversion of NCCCPS

\* As certified by B.B. & Associates, Chartered Accountants, pursuant to their certificate dated October 23, 2023.

\*\* The acquisition price is Nil since the allotment/ transfer was pursuant to bonus issuance or gift, as applicable.

<sup>&</sup> Rounded off to the nearest whole number

^ The price per Equity Share upon conversion derived by (total number of NCCCPS held) x (cost price per NCCCPS) divided by (total number of Equity Shares derived upon conversion of the NCCCPS), is ₹7.23 for Fireside Ventures Fund, ₹113.27 for Sofina, ₹7.73 for Stellaris, ₹6.05 for Rishabh Harsh Mariwala, ₹3.21 for Kunal Bahl and ₹3.21 for Rohit Kumar Bansal.

#### b) Cost of acquisition of NCCCPS of the Company in the last three years:

Name of the acquirer / shareholder	Name of the transferor, as applicable	Date of acquisition of NCCCPS	Acquisition price per NCCCPS&^	Number of NCCCPS	Mode of acquisition
	applicable	neeers	(in ₹)	acquired	
		Selling Shareholde	ers		•
Sofina	Fireside Ventures Trust	March 19, 2021	1,088,755	64	Transfer of Series A NCCCPS
Sofina	Fireside Ventures Investment Fund -I	March 19, 2021	1,088,755	804	Transfer of Series B NCCCPS
Sofina	Kunal Bahl	March 19, 2021	1,088,755	129	Transfer of Series B NCCCPS
Sofina	Rohit Kumar Bansal	March 19, 2021	1,088,755	129	Transfer of Series B NCCCPS
Sofina	Stellaris Venture Partners India I	March 19, 2021	1,088,755	188	Transfer of Series C NCCCPS
Sofina	Rishabh Harsh Mariwala	March 19, 2021	1,088,755	64	Transfer of Series C NCCCPS
Sofina	-	July 22, 2021	2,243,696	656	Allotment of Series E NCCCPS
	Other Share	holders with nomine	e director rig	hts	
Sequoia Capital	-	December 31, 2021	3,385,049	839	Allotment of Series F NCCCPS
Sequoia Capital	Fireside Ventures Trust	February 11, 2022	3,385,049	33	Transfer of Series A NCCCPS
PXV VI	-	July 26, 2021	2,243,696	82	Allotment of Series E NCCCPS

\* As certified by B.B. & Associates, Chartered Accountants, pursuant to their certificate dated October 23, 2023.

& Rounded off to the nearest whole number

Pursuant to resolutions each dated October 3, 2023 passed by our Board and Shareholders, (i) 2,363 NCCCPS held by Fireside Ventures Fund were converted to 30,482,700 Equity Shares; (ii) 2,034 NCCCPS held by Sofina were converted to 26,238,600 Equity Shares; (iii) 2,148 NCCCPS held by Stellaris were converted to 27,709,200 Equity Shares; (iv) 707 NCCCPS held by Rishabh Harsh Mariwala were converted to 9,120,300 Equity Shares; (v) 185 NCCCPS held by Kunal Bahl were converted to 2,386,500 Equity Shares; and (vi) 185 NCCCPS held by Rohit Kumar Bansal were converted to 2,386,500 Equity Shares.

### Weighted average price at which Equity Shares were acquired by our Promoters and the Selling Shareholders in the one year, eighteen months and three years preceding the date of this Red Herring Prospectus

The weighted average price at which Equity Shares were acquired by our Promoters and the Selling Shareholders in the one year preceding the date of this Red Herring Prospectus is as follows:

Name	No. of Equity Shares acquired in last	Weighted average price of Equity					
	one year	Shares acquired in the last one year					
Pro	Promoter Selling Shareholders						
Varun Alagh	-	-					

No. of Equity Shares acquired in last one year	Weighted average price of Equity Shares acquired in the last one year
-	-
Selling Shareholders	
27,709,200	7.73
30,482,700	7.23
26,238,600	113.27
9,120,300	6.05
2,386,500	3.21
2,386,500	3.21
-	-
	one year           Selling Shareholders           27,709,200           30,482,700           26,238,600           9,120,300           2,386,500

As certified by B.B. & Associates, Chartered Accountants, by way of their certificate dated October 23, 2023.

The weighted average price at which Equity Shares were acquired by our Promoters and the Selling Shareholders in the 18 months preceding the date of this Red Herring Prospectus is as follows:

Name	No. of Equity Shares acquired in last 18 months	Weighted average price of Equity Shares acquired in the last 18 months				
Pr						
Varun Alagh	106,829,518	Nil*				
Ghazal Alagh	10,164,412	Nil*				
	Selling Shareholders					
Stellaris	29,553,757	7.25				
Fireside Ventures Fund	32,327,257	6.81				
Sofina	29,540,744	100.61				
Rishabh Harsh Mariwala	9,120,300	6.05				
Kunal Bahl	2,386,500	3.21				
Rohit Kumar Bansal	2,386,500	3.21				
Shilpa Shetty Kundra	1,623,527	37.24				

^ As certified by B.B. & Associates, Chartered Accountants, by way of their certificate dated October 23, 2023.

\* Represents cost of Bonus shares which are issued at nil consideration.

The weighted average price at which Equity Shares were acquired by our Promoters and the Selling Shareholders in the three years preceding the date of this Red Herring Prospectus is as follows:

Name	No. of Equity Shares acquired in Last 3	Weighted average price of Equity Shares acquired in the last 3 years			
	years Promoter Selling Shareholders	Shares acquired in the last 5 years			
Varun Alagh	106,829,518	Nil*			
Ghazal Alagh	10,164,412	Nil*			
Selling Shareholders					
Stellaris	29,553,757	7.25			
Fireside Ventures Fund	32,327,257	6.81			
Sofina	29,541,000	112.07			
Rishabh Harsh Mariwala	9,120,300	6.05			
Kunal Bahl	2,386,500	3.21			
Rohit Kumar Bansal	2,386,500	3.21			
Shilpa Shetty Kundra	1,623,527	37.24			

^ As certified by B.B. & Associates, Chartered Accountants, by way of their certificate dated October 23, 2023.

\* Represents cost of Bonus shares which are issued at nil consideration.

#### Weighted average cost of acquisition of all shares transacted in the last three years, 18 months and one year

Period	Weighted Average Cost of Acquisition (in ₹)	Cap Price is 'X' times the Weighted Average Cost of Acquisition	Highest Acquisition Price (in ₹)
Last 1 year	50.92	[•]*	262.41#**
Last 18 months	28.44	[●]*	262.41#**
Last 3 years	33.42	[●]*	262.41#**

^ As certified by B.B. & Associates, Chartered Accountants, by way of their certificate dated October 23, 2023.

\* To be updated upon finalization of the Price Band.

\*\* Lowest Acquisition price of Equity Shares acquired is ₹ Nil as the shares have been acquired pursuant to bonus and gifts

# Highest price is adjusted to give impact of Bonus issue.

Note:- Excludes details in relation to Equity Shares acquired by shareholders pursuant to exercise of employee stock options held by them under the ESOP Schemes of the Company

#### Average cost of acquisition for our Promoters and the Selling Shareholders

The average cost of acquisition per Equity Share acquired by our Promoters and the Selling Shareholders, as on the date of this Red Herring Prospectus is:

Name	No. of Equity Shares acquired since inception	Weighted average price of Equity Shares acquired since inception		
Pi				
Varun Alagh	106,838,518	Negligible**		
Ghazal Alagh	10,165,412	Negligible**		
	Selling Shareholders			
Stellaris	29,553,900	7.82		
Fireside Ventures Fund	32,327,400	7.33		
Sofina	29,541,000	112.07		
Rishabh Harsh Mariwala	9,120,300	6.05		
Kunal Bahl	2,386,500	3.21		
Rohit Kumar Bansal	2,386,500	3.21		
Shilpa Shetty Kundra	1,623,817	41.86		

As certified by B.B. & Associates, Chartered Accountants, by way of their certificate dated October 23, 2023.

\*\* Negligible as below 0.01

#### Split or Consolidation of equity shares in the last one year

Our Company has not undertaken a split or consolidation of the equity shares in the one year preceding the date of this Red Herring Prospectus.

#### Exemption from complying with any provisions of SEBI ICDR Regulations, if any, granted by SEBI

Our Company has not made any application under Regulation 300(2) of the SEBI ICDR Regulations for seeking exemption from strict compliance with any provisions of securities laws, as on the date of this Red Herring Prospectus.

#### SECTION II: RISK FACTORS

An investment in Equity Shares involves a high degree of risk. Prospective investors should carefully consider all the information in this Red Herring Prospectus, including the risks and uncertainties described below before making an investment in the Equity Shares.

We have described the risks and uncertainties that we believe are material, but these risks and uncertainties may not be the only risks relevant to us, the Equity Shares, or the industry in which we currently operate or propose to operate. Unless specified or quantified in the relevant risk factor below, we are not in a position to quantify the financial or other implication of any of the risks mentioned in this section. If any or a combination of the following risks actually occur, or if any of the risks that are currently not known or deemed to be not relevant or material now actually occur or become material in the future, our business, cash flows, prospects, financial condition and results of operations could suffer, the trading price of the Equity Shares could decline, and you may lose all or part of your investment.

To obtain a more detailed understanding of our business and operations, see this section in conjunction with the sections titled "Industry Overview", "Our Business" and "Management's Discussion and Analysis of Financial Condition and Results of Operations" beginning on pages 135, 154 and 319, respectively, as well as other financial and statistical information contained in this Red Herring Prospectus. Unless otherwise indicated or unless the context requires otherwise, our financial information used in this section are derived from our Restated Ind AS Summary Statements. In making an investment decision, prospective investors must rely on their own examination of our business and the terms of the Issue, including the merits and risks involved. Prospective investors should consult their tax, financial and legal advisors about the particular consequences to them of an investment in our Equity Shares.

This Red Herring Prospectus also contains forward-looking statements that involve risks, assumptions, estimates and uncertainties. Our actual results could differ materially from those anticipated in these forward-looking statements as a result of certain factors, including but not limited to the considerations described below. For details, see "Forward-Looking Statements" beginning on page 24.

Unless otherwise indicated, the industry-related information contained in this section is derived from the industry report titled "Report on Beauty and Personal Care Market in India" dated October 7, 2023 prepared by RedSeer Management Consulting Private Limited ("**RedSeer**" and such report, the "**RedSeer Report**"). We have commissioned and paid for the RedSeer Report for the purposes of confirming our understanding of the industry exclusively in connection with the Offer. We officially engaged RedSeer in connection with the preparation of the RedSeer Report pursuant to the engagement letters dated July 7, 2022, August 11, 2023 and August 29, 2023. A copy of the RedSeer Report shall be available on the website of our Company from the date of this Red Herring Prospectus until the Bid/Offer Closing Date. The data included in this section includes excerpts from the RedSeer Report and may have been re-ordered by us for the purposes of presentation.

Unless otherwise indicated or the context otherwise requires, in this section, references to "we", "us" and "our" are to Honasa Consumer Limited together with its subsidiaries on a consolidated basis.

#### **INTERNAL RISK FACTORS**

1. Failure to identify and effectively respond to changing consumer preferences and spending patterns or changing beauty and personal care trends in a timely manner, may adversely affect the demand for our products, causing our business, results of operations, financial condition and cash flows.

The beauty and personal care ("**BPC**") products market is characterized by frequent changes, particularly in consumer preferences, new products and product variations. The popularity and demand of BPC products may vary over time due to changing consumer preferences, including those relating to sustainability and 'clean' beauty factors such as recycling plastic, methods of production, ingredients and testing and support for cruelty-free and eco-friendly products. Consumer preferences in the BPC market are difficult to predict and changes in those preferences or the introduction of new products by our competitors could put our products at a competitive disadvantage. Our continued success depends on our ability to anticipate, gauge and react in a timely and cost-effective manner to changes in consumer preferences for our products, as well as to where and how consumers shop for those products.

We continually work to enhance the recognition of our brands and products and refine our approach as to how, when and where we market and sell our products using data and technology. While we aim to introduce new brands and products from time to time, we recognize that consumer preferences cannot be predicted with certainty and can change rapidly, and that there is no certainty that these will be commercially viable or effective or accepted by our consumers. For further details, see "— *The launch of new brands or products that prove to be unsuccessful could affect our growth plans which could adversely affect our business, financial condition, cash flows and results of operations.*" on page 37. If we are unable to foresee or respond effectively to the changes in market conditions, new and changing trends or desired consumer preferences, accurately anticipate and forecast demand for products, then there may be a decline in the demand and sales for our products, thereby reducing our market share and preventing us from acquiring new customers and retaining existing customers, which could have an adverse effect on our business, results of operations, financial condition and cash flows.

## 2. Our brands and reputation are critical to the success of our business and may be adversely affected due to various reasons, which could have an adverse effect on our business, financial condition, cash flows and results of operations.

Our brands and reputation are among our most important assets, as they attract consumers to our products over those of our competitors. The recognition and reputation of our flagship brand, Mamaearth, and our other brands such as The Derma Co., Aqualogica, Ayuga, BBlunt and Dr. Sheth's, amongst our consumers, distributors and our workforce has contributed to the growth and success of our business.

Our brand reputation may be adversely affected in many ways. For example, any failure by our contract manufacturers to comply with their contractual obligations, including maintenance of requisite licenses and approvals (including product related approvals which are required to be obtained and maintained by the contract manufacturers and not by us), our quality control and assurance standards; retail of counterfeit products in the market; and unsatisfactory customer service could adversely impact our brand reputation and subject us to additional risks and scrutiny. In addition, any damage in reputation of our contract manufacturers, distributors or suppliers may in turn damage our reputation, as they may unilaterally brand and claim themselves to be distributors authorized by us in their advertising material. Further, any public perception that our consumer data is breached and illegally shared as a result of cybercrime could damage our reputation.

Other factors that could affect our brand image include adverse media coverage. Adverse publicity regarding, among others, our brand ambassadors, social media partners and unsuccessful product introductions may also erode our brand image. Further, social media influencers and celebrities who we may or may not be directly associated with can shape public perception about us and our brands/products, or they themselves may face adverse impacts to their personal reputation and public standing for any number of reasons, all of which could hurt our brands and reputation. For instance, certain influencers have publicized their negative reviews of our products in the past. Further, an employee's personal posts, unapproved posts or posts that are not in line with our policy may be perceived as an official statement, which may adversely impact our reputation. If we are unable to maintain our reputation, enhance our brand recognition or increase positive awareness of our mobile application, websites and products, it may be difficult to maintain and grow our consumer base, and our business, financial condition, cash flows and results of operations may be adversely affected.

In addition, owing to allegations of product defects or lack of consumer interest in certain products, we may be required from time to time to recall products entirely or from specific markets, which may have an adverse effect on our reputation, business, financial condition, cash flows and results of operations and may also lead to a loss of confidence of consumers in our products. For further details, see "— *Product liability claims and product recalls could harm our reputation, business, financial condition, cash flows and results of operations.*" on page 45.

## 3. The launch of new brands or products that prove to be unsuccessful could affect our growth plans which could adversely affect our business, financial condition, cash flows and results of operations.

New brand and product introductions from time to time is a key element of our growth strategy. Details relating to our new SKUs introduced (across all our brands) and new products launched (across all our brands) during the Financial Years 2021, 2022 and 2023, and the three months period ended June 30, 2022 and June 30, 2023, is set forth in the table below:

		months period	ended March	For the year ended March 31, 2022	
New SKUs (across all our brands) introduced in the BPC market in India	109	137	301	159	126
Contribution of new SKUs (across all our brands) introduced in the BPC market in India to our revenue from operations (₹ in millions)	399.46	337.53	2,793.68	1,989.61	1,391.94
Contribution of new SKUs (across all our brands) to absolute increase in revenue from operations during the period, as compared to the preceding corresponding period (%)	25.46%	N/A	56.58%	42.17%	N/A
New products (across all our brands) launched in the BPC market in India	89	121	252	122	91

In recent years, we have expanded our brand and product categories, by introducing new brands such as The Derma Co., Aqualogica and Ayuga and by acquiring brands such as BBlunt and Dr. Sheth's. New brands and product categories require us to understand and make informed judgments as to consumer demands, trends and preferences. Various elements of new brand and product initiatives entail significant costs and risks, as well as the possibility of unexpected consequences, including:

- acceptance of our new brand/product initiatives by our consumers may not be as high as we anticipate;
- sale of new products or brands may not sustain initial levels of high sales volumes;
- our marketing strategies for new brands/products may be less effective than planned and may fail to effectively reach the targeted consumer base or result in the expected level of sales;
- we may incur costs exceeding our expectations;
- we may experience a decrease in sales of our existing products as a result of the introduction of related new products;
- we may need to introduce trade promotions and increase marketing expenditure to obtain traction with consumers and improve brand awareness; and
- any delays or other difficulties impacting our ability, or the ability of our third party manufacturers and suppliers, to manufacture, distribute and ship products in a timely manner in connection with launching the new product initiatives.

We expend considerable time and financial resources in the development and launch of new brands and products. Each of the above risks could delay or impede our ability to achieve our growth objectives, which could adversely affect our business, financial condition, cash flows and results of operations. While there has not been a significant impact of the launch of new products on the sales of our existing product in the past, we cannot assure you that our launch of new products in the future will not have an impact on the sales of our existing products. Further, while there has been no material difficulty in manufacturing, distribution, and marketing of new products launched in the past, we cannot assure you that we will not face any difficulty in manufacturing, distribution and marketing of new products in the future

4. Our Company has issued Equity Shares during the preceding one year at a price that may be below the Offer Price, and has granted and will continue to grant stock options under our ESOP 2018 and ESOP 2021, which may result in a charge to our profit and loss account and, to that extent, reduce our profitability and adversely affect our financial condition. Further, pursuant to the last preferential allotment on September 13, 2022, our Company issued Equity Shares at an issue price of ₹262.40 per Equity Share.

Our Company has, in the preceding one year prior to the date of this Red Herring Prospectus, issued Equity Shares pursuant to exercise of vested stock options under the ESOP Schemes, as applicable, as well as pursuant to conversion of outstanding NCCCPS of our Company. Additionally, our Company, pursuant to the last preferential allotment on September 13, 2022 issued Equity Shares at an issue price of ₹262.40 per Equity Share. The price at which such Equity Shares were issued is not indicative of the Offer Price, or the price at which the Equity Shares will be traded going forward. Additionally, our Offer Price may be higher than the acquisition price of our Shareholders. Further, WACA of Equity Shares that were issued by our Company (primary transactions) during the 18 months preceding the date of this Red Herring Prospectus, where such issuance is equal to or more than 5% of the fully diluted paid-up share capital of the Company is ₹37.70 per Equity Share, and WACA of Equity Shares that were acquired or sold by way of secondary transactions where Promoters, members of the Promoter Group, Selling Shareholders or Shareholder(s) having the right to nominate Director(s) on our Board, are a party to the transaction, not older than three years prior to the date of this Red Herring Prospectus is ₹227.30 per Equity Share. The weighted average cost of acquisition of all shares transacted in the last three years, 18 months and one year is ₹33.42 per Equity Share, ₹ 28.44 per Equity Share and ₹50.92 per Equity Share, respectively.

Further, our Company may, in the future, continue to issue Equity Shares, including pursuant to exercise of vested stock options or through grant of stock options under our ESOP 2018 and ESOP 2021, at prices that may be lower than the Offer Price, subject to compliance with applicable law. Grant of stock options result in a charge to our statement or profit and loss and reduce, to that extent, our reported profits in future periods. Any issuances of Equity Shares by our Company, including through exercise of vested stock options or grant of stock options under ESOP 2018 and ESOP 2021, may dilute your shareholding in our Company, thereby adversely affecting the trading price of the Equity Shares and our ability to raise capital through any issuance of new securities. For further details, see "Capital Structure — Notes to the Capital Structure — Share capital history of our Company" and "Capital Structure — Employee Stock Options Schemes of our Company" on page 87 and 101, respectively.

5. We do not manufacture any of our products and rely entirely on third-party manufacturers for the manufacturing of all our products. In the Financial Years 2021, 2022 and 2023, and the three months period ended June 30, 2022 and June 30, 2023, the top three manufacturers for each year/period contributed to 81.95%, 70.97%, 51.73%, 61.02% and 46.01% of the total value of our purchase of traded goods, respectively. Our dependence on third-party manufacturers for the manufacturers for the manufactures subjects us to risks, which, if realized, could adversely affect our business, results of operations, cash flows and financial condition.

We outsource the manufacturing of all our products to third-party manufacturers, primarily under non-exclusive contract manufacturing arrangements, and do not own any manufacturing facilities. During the three months period ended June 30,

2023, we sourced our products from 37 contract manufacturers. Of such manufacturers, the average value of purchase of traded goods from our top three manufacturers for each year/period were ₹439.19 million, ₹720.40 million, ₹832.96 million, ₹244.79 million and ₹232.75 million, respectively, and the top three manufacturers for each year/period collectively contributed to 81.95%, 70.97%, 51.73%, 61.02% and 46.01% of the total value of our purchase of traded goods for Financial Years 2021, 2022 and 2023, and the three months period ended June 30, 2022 and June 30, 2023, respectively.

The details of our top three manufacturers for the Financial Years 2021, 2022 and 2023, and the three months period ended June 30, 2022 and June 30, 2023 are set forth below:

Contract Manufacturer*	Location	Tenure agreements	ofExpiry of agreements	Contribution to total value of purchase of traded goods (%)
Party I	New Delhi	5 Years	November 24 2025	Financial Year 2021: 34.99%
Party II	Himachal Pradesh	5 Years	October 28. 2025	Financial Year 2021: 16.42% Financial Year 2022: 16.10% Financial Year 2023: 12.29% Three months period ended June 30, 2022: 15.78% Three months period ended June 30, 2023: 11.39%
Party III	New Delhi	5 Years	March 31 2025	Financial Year 2021: 30.54% Financial Year 2022: 32.84% Financial Year 2023: 13.79% Three months period ended June 30, 2022: 17.64% Three months period ended June 30, 2023: 18.62%
Party IV	New Delhi	5 Years	January 24 2026	Financial Year 2022: 22.04% Financial Year 2023: 25.65% Three months period ended June 30, 2022: 27.60% Three months period ended June 30, 2023: 16.00%

\*The names of the contract manufacturers cannot be disclosed due to confidentiality reasons.

The details of our cost of goods sold as a percentage of our revenue from operations for the Financial Years 2021, 2022 and 2023, and the three months period ended June 30, 2022 and June 30, 2023 are set forth below:

Particulars	ended June 30,	Three months ended June 30, 2022			Financial Year 2021
Revenue from Operations (A) (₹ million)	4,644.87	3,122.45	14,927.48	9,434.65	4,599.90
Purchases of traded goods (I) (₹ million)	1,618.94	1,225.22	5,024.23	3,047.68	1,607.77
Increase in inventories of traded goods (II) (₹ million)	(273.26)	(368.66)	(556.90)	(213.29)	(280.71)
Cost of goods sold ( $\gtrless$ million) (B = I + II)	1,345.68	856.56	4,467.33	2,834.39	1,327.06
Cost of goods sold as a percentage of our revenue from operations (B/A) (%)	28.97%	27.43%	29.93%	30.04%	28.85%

Our reliance on third-party manufacturers subjects us to various risks, including:

• dependence on relationships with third party manufacturers, particularly for continuity of supply of products to us;

- changes in cost of acquisition of our products from such manufacturers which would directly affect our profit margins and selling prices of our products;
- potential liability for incidents, including injuries to our contract manufacturers' employees, at manufacturing sites that we do not control;
- despite quality control exercised by our executives stationed at respective contract manufacturer facilities, there is dependence on quality control systems and processes of such manufacturers. In the past, we have rejected products manufactured by certain third party manufacturers as those products did not meet our quality standards;
- reliance on agreements with such manufacturers and the periodic expiry (typically five years) of such agreements. We may be unable to replace our existing contract manufacturers at short notice, or at all, and may face delays in production and added costs as a result of the time required for new contract manufacturers to undertake manufacturing in accordance with our standard processes and quality control standards;
- dependence on third party manufacturing facilities, which are subject to customary operational risks, such as the breakdown or failure of equipment, power supply or processes, performance below expected levels of output or efficiency, unavailability of consumables and spare parts, labor disputes, natural or man-made disasters, accidents, planned or unplanned shutdowns, and compliance with relevant government regulations;
- protection of our trade secrets and intellectual property rights;
- failure to comply with various product-related regulations and laws in India and globally, including those related to the product registration, product ingredients, health and safety, imports, customs clearance, manufacturing standards, labelling declaration standards, environmental and waste management including plastic generation and management, public disclosure, product testing and storage;
- compliance with the evolving regulatory and policy environment in which we operate;
- adverse changes in the financial or business condition of our contract manufacturers; and
- misappropriation of our intellectual property and delays in delivery and shipment;

We have in the past experienced certain instances of disruption of supplies from our third-party manufacturers. Between July 2020 and September 2020, we faced a disruption of supply of shampoo and conditioner products from our third-party manufacturers because of certain supply chain disruptions caused by the COVID-19 pandemic, along with a sudden increase in demand for our shampoo and conditioner products. Further, from May 2022 to July 2022, we also faced a disruption of supply of face wash and sunscreen products from our third-party manufacturers because of a supply constraint of oval tubes, a necessary component to manufacture our face wash and sunscreen products. While these past instances of disruption of supplies from our third-party manufacturers were not material and are not currently subsisting, we cannot assure you that we will not face any material disruption of supplies from our third-party manufacturers in the future, which could adversely affect our business, results of operations, cash flows and financial condition.

Further, we have in the past faced instances of third parties misusing our intellectual properties. For example, our Company filed two petitions dated May 19, 2022, and November 9, 2021, for cancellation of the registered mark "Mamaveda" obtained by Prashant Manchanda and "Mamaearth" obtained by Malika Sadani before the High Court of Delhi and the High Court of Bombay respectively. For details relating to other instances of third parties misusing our intellectual properties, see "*Outstanding Litigation and Material Developments – Litigation involving our Company*" on page 356.

Further, we have in the past rejected manufactured products from our third-party manufacturers due to certain quality issues. These quality issues include issues relating to, among others, finished goods packaging, coding, and leakage. While these quality issues were all rectified by our third-party manufacturers within a short period of time, we cannot assure you that any such quality issues in the future will be rectified within a short period of time, or at all, which could adversely affect our business, results of operations, cash flows and financial condition.

Our dependence on third party manufacturers could adversely affect our business, results of operations, cash flows and financial condition, as a result of occurrence of factors mentioned above or violation of terms of engagement by such manufacturers.

Our contract manufacturers do not manufacture products exclusively for us and accordingly, some of them may choose to manufacture products for other parties, including our competitors, at any time, which may lead to conflicts of interest that exacerbate the risks mentioned above. In addition, they may manufacture products identical to ours by making use of the

formulations supplied by us, and we may not be able to prevent the same, in the absence of adequate intellectual property protections, which in turn may adversely affect our business, results of operations, financial condition and cash flows.

# 6. We derive a significant amount of revenue from a limited number of products. In Financial Years 2021, 2022 and 2023, and the three months period ended June 30, 2022 and June 30, 2023 we derived 30.38%, 30.17%, 27.38%, 29.20% and 29.10% of our revenue from operations, respectively, from the sales of our top 10 products. Any decrease in the sales of our key products will adversely affect our business, cash flows, financial condition and results of operations.

As of the date of this Red Herring Prospectus, we have a portfolio of six brands in the BPC segment. In Financial Years 2021, 2022, and 2023, and the three months period ended June 30, 2022 and June 30, 2023, we derived ₹1,397.26 million, ₹2,846.38 million, ₹4,086.87 million, ₹911.90 million and ₹1,351.75 million, or 30.38%, 30.17%, 27.38%, 29.20% and 29.10% of our revenue from operations, respectively, from the sales of our top 10 products. For the three months period ended June 30, 2023, these top 10 products were under our Mamaearth brand, The Derma Co., Dr Sheth's and Aqualogica brands in the face care and hair care categories. Further, we derived ₹663.24 million, ₹1,204.69 million, ₹1,725.58 million, ₹382.22 million and ₹455.35 million, or 14.42%, 12.77%, 11.56%, 12.24% and 9.80%, of our revenue from operations for Financial Years 2021, 2022 and 2023, and the three months period ended June 30, 2022 and June 30, 2023, respectively, from the sales of our top two products, which were under our Mamaearth brand. While our dependence on sales of our top 10 products has been declining with increasing contributions from our other products, any decrease in the sales of our top 10 products, whether due to increase in sale of products or market share of competitors with similar products or any other reason, will adversely affect our business, results of operations, financial condition and cash flows.

## 7. We have recorded losses in the past. Any losses in the future may adversely impact our business and the value of the Equity Shares.

We have recorded losses in the past for Financial Years 2021 and 2023, and the three months period ended June 30, 2022, wherein our restated loss was ₹13,322.15 million, ₹1,509.66 million, and ₹115.26 million, respectively.

Our restated profit/(loss) for Financial Year 2021 was significantly impacted by the change in fair valuation of NCCCPS being borrowings in nature. The NCCCPS holders of the Company, in terms of the shareholders agreement, had exit rights including requiring the Company to buy back shares held by them. Accordingly, on transition to Ind AS, since the redemption feature is conditional upon an event not under the control of the issuer, and may require entity to deliver cash, which issuer cannot avoid, NCCCPS are classified as liability at fair value of ₹19,539.99 million as at March 31, 2021 and the change in fair value of liability of ₹13,612.43 million has been recognized as an expense in the Restated Ind AS Summary Statement of Profit and Loss for the year ended March 31, 2021. The significant increase in fair value of the NCCCPS during the Financial Year 2021 is attributable to the increase in fair value per share of our business as on March 31, 2021, as calculated by independent registered merchant banker and valuer, primarily due to (i) an increase in scale of our business operations, (ii) the establishment of our omnichannel distribution network across online and offline channels, and (iii) an increase in profitability of our business. Further, subsequently on April 1, 2021, the Company and the NCCCPS holders have agreed to waive the buy-back rights granted to the NCCCPS holders under the shareholders agreement. Hence, the NCCCPS was no longer classified as a debt instrument with effect from April 1, 2021 and instead was classified as instruments entirely in the nature of equity. Thus, the fair value of NCCCPS liability amounting to ₹19,539.99 million has been classified from borrowings to instruments entirely in the nature of equity to the extent of ₹17,929.34 million and ₹1,610.65 million representing securities premium on the NCCCPS has been reclassified to other equity. For details relating to reasons for the increase in fair value of the NCCCPS during the Financial Years 2021 and the impact of the accounting treatment of the NCCCPS, see Note 1 to the table under "Management's Discussion and Analysis of Financial Condition and Results of Operations – Results of Operations".

Further, our restated profit/(loss) for Financial Year 2023 was significantly impacted by the impairment loss on goodwill and other intangible assets of ₹1,546.97 million in Financial Year 2023. This was primarily due to the management decision to scale down the majority of the business verticals of Momspresso, a content platform operating under our Subsidiary, Just4Kids Services Private Limited, and acquired by us in December 2021. This resulted in an impairment loss on goodwill of ₹1,360.63 million, impairment loss on software of ₹19.14 million and impairment loss on trademarks of ₹167.20 million, in Financial Year 2023. For details, see "Management's Discussion and Analysis of Financial Condition and Results of Operations – Our Results of Operations – Financial Year 2023 compared to Financial Year 2022" on page 345

Our ability to operate profitably depends upon a number of factors, some of which are beyond our control. For further information, see "*Management's Discussion and Analysis of Financial Condition and Results of Operations*" on page 343. Any losses in the future may adversely affect our business and the value of our Equity Shares.

## 8. The Auditor's report on internal financial controls issued on our standalone financial statements for the Financial Year 2020 contains a disclaimer of opinion relating to the Auditors' inability to obtain appropriate audit evidence to provide a basis for opinion on adequate internal financial controls.

The Guidance Note on Audit of Internal Financial Controls Over Financial Reporting ("**Guidance Note on IFC**") issued by the Institute of Chartered Accountants of India ("**ICAI**") contains certain requirements relating to internal financial controls over financial reporting. Our Company was initially exempt from compliance with the Guidance Note on IFC, as our Company was then a private limited company with less than ₹500 million in annual turnover. There were delays of 38 days and 68 days in the filing of our annual returns for the Financial Year 2018 under sections 92 and 137 of the Companies Act, 2013, respectively. As such, our exemption from the Guidance Note on IFC ceased, and our Company was subject to the requirements of the Guidance Note on IFC. As such, our Company required additional resources and needed to implement frameworks to comply with the documentation requirements of the Guidance Note on IFC. Accordingly, the Auditor's Report on internal financial controls issued on our standalone financial statements for the Financial Year 2020 contained a disclaimer of opinion that:

According to the information and explanations we gave to the Auditor, we have certain internal financial controls over financial reporting. However, such internal financial controls over financial reporting with reference to our financial statements were not established, considering the essential components of internal control stated in the Guidance Note on IFC. As a result, the Auditor was unable to obtain sufficient appropriate audit evidence to provide a basis for the Auditor's opinion on whether we had adequate internal financial controls over financial reporting with reference to our financial statements and whether such internal financial controls were operating effectively. Accordingly, the Auditor did not express an opinion on internal financial controls over financial reporting with reference to our financial statements.

Subsequently, our Company filed for compounding of the matter of delays in filing annual returns and approached the Regional Director (Northern Region, Delhi) of the Ministry of Corporate Affairs of India, and the matter was compounded in September 2020 upon payment of the requisite compounding fees aggregating to ₹0.32 million on behalf of our Company and our Promoters. We cannot assure you that we will be able to exercise adequate internal controls over financial reporting, including in line with requirements of the ICAI, or in a manner that will not lead to a modification in the report.

## 9. The substantial majority of our revenue from operations comes from the sale of products under our flagship Mamaearth brand. Any decrease in demand for our Mamaearth branded products could have an adverse effect on our business, cash flows and results of operations.

For the Financial Years 2021, 2022 and 2023, and the three months period ended June 30, 2022 and June 30, 2023, our revenue from operations from our Mamaearth brand amounted to ₹4,418.83 million, ₹8,670.58 million, ₹11,680.18 million, ₹2,567.79 million and ₹3,036.34 million, respectively, representing 96.06%, 93.04%, 81.94%, 87.09% and 67.06% and of our total revenue from operations (excluding revenue from sale of services), respectively. For the Financial Years 2021, 2022 and 2023, and the three months period ended June 30, 2022 and June 30, 2023, our revenue from operations from our other five brands in the BPC segment amounted to ₹181.07 million, ₹648.16 million, ₹2,574.93 million, ₹382.06 million and ₹1,491.60 million, respectively, representing 3.94%, 6.96%, 18.06% and 12.91% and 32.94% of our total revenue from operations (excluding revenue from sale of services), respectively. As our other five brands in the BPC segment are currently less established than our Mamaearth branded products could have an adverse effect on our business, cash flows and results of operations. Further, while our revenue from operations from our other five brands in the BPC segment have increased during the past years/period, we cannot assure you that this trend will continue in the future. If we are unable to further establish and grow our other five brands in the BPC segment, we may become increasingly reliant on our Mamaearth brand and our business, cash flows and results of operations, cash flows and results of operations. Further, while our revenue from operations from our other five brands in the BPC segment have increased during the past years/period, we cannot assure you that this trend will continue in the future. If we are unable to further establish and grow our other five brands in the BPC segment, we may become increasingly reliant on our Mamaearth brand and our business, cash flows and results of operations may become even more susceptible to fluctuations in demand for our Mamaearth branded products.

# 10. We have in the past incurred significant advertisement expenses which has contributed to the growth in our revenue from operations in the past. For the Financial Years 2021, 2022 and 2023, and the three months period ended June 30, 2022 and June 30, 2023, our advertisement expense as a percentage of revenue from operations was 38.68%, 41.49%, 35.52%, 41.33% and 34.99%, respectively. If we reduce our advertisement expenses in the future, there is no assurance that we will be able to maintain similar growth in revenue from operations in the future as compared to previous years/periods.

We have in the past incurred significant advertisement expenses. For the Financial Years 2021, 2022 and 2023, and the three months period ended June 30, 2022 and June 30, 2023, our advertisement expense amounted to ₹1,779.38 million, ₹3,914.74 million, ₹5,302.78 million, ₹1,290.49 million and ₹1,625.12 million, respectively, and our advertisement expense as a percentage of revenue from operations was 38.68%, 41.49%, 35.52%, 41.33% and 34.99%, respectively. Our advertisement expense amounted to ₹1,779.38 million, ₹3,914.74 million, ₹5,302.78 million our increase in advertisement expense for Financial Year 2022 as compared to Financial Year 2021, 2022 and 2023, respectively, and our increase in advertisement expense for Financial Year 2022 as compared to Financial Year 2021 was 120.01% and increase in advertisement expense for Financial Year 2023 as compared to Financial Year 2022 was 35.46%. Our revenue from operations amounted to ₹4,599.90 million, ₹9,434.65 million and ₹14,927.48 million for the Financial Year 2021, 2022 and 2023, respectively, and our increase in revenue from operations for Financial Year 2021, 2022 million and ₹14,927.48 million for the Financial Year 2021, 2022 million for the Financial Year 2023, respectively, and our increase in revenue from operations for Financial Year 2021, 2022 million and ₹14,927.48 million for the Financial Year 2021, 2022 million for Financial Year 2023, respectively, and our increase in revenue from operations for Financial Year 2023, respectively, and our increase in revenue from operations for Financial Year 2023, respectively, and 2023, respectively, 2024 million, ₹14,927,48 million for Financial Year 2024, 2025,

2022 as compared to Financial year 2021 was 105.11% and increase in revenue from operations for Financial year 2023 as compared to Financial year 2022 was 58.22%.

While our revenue from operations have increased from ₹4,599.90 million for Financial Year 2021 to ₹9,434.65 million, ₹14,927.48 million in Financial Years 2022 and 2023, respectively, we may not be able to maintain similar growth in revenue from operations in the future if we reduce our advertisement expenses in the future, as our advertisement related promotion activities have been instrumental to promote and improve the visibility of our brands

## 11. Our historical performance is not indicative of our future growth or financial results and we may not be able to sustain our historical growth rates.

Our business has experienced significant growth in prior periods. Our revenue from operations has increased from  $\xi$ 4,599.90 million for Financial Year 2021 to  $\xi$ 9,434.65 million,  $\xi$ 14,927.48 million,  $\xi$ 3,122.45 million and  $\xi$ 4,644.87 million in Financial Years 2022 and 2023, the three months periods ended June 30, 2022 and June 30, 2023, respectively. We cannot assure you that we will be able to sustain the levels of revenue growth that we have had in the past. As a relatively new player in the BPC market, we have a limited operating history and there is no assurance that we will be able to maintain our past rate of growth and succeed in realizing our growth strategy. Further, a number of our strategic initiatives are in initial stages. While we may experience initial success with such initiatives, there is no assurance that these will succeed in the long term.

### 12. Reliance on celebrities and social media influencers as part of our marketing strategy may adversely affect our business and demand for our services.

Our marketing strategies include engaging influencers, entering into celebrity endorsement agreements and maintaining a presence on social media platforms on whom we rely upon for our marketing and endorsement. For the Financial Years 2021, 2022 and 2023, and the three months period ended June 30, 2022 and June 30, 2023, the promotional costs incurred on a standalone basis in connection with our engagement of celebrities and social media influencers were ₹227.49 million, ₹399.36 million, ₹671.40 million, ₹156.17 million and ₹193.81 million, respectively, representing 4.95%, 4.29%, 4.81%, 5.33% and 4.55% of our revenue from operations on a standalone basis, respectively, for the same periods. For further details, see "*Our Business* — *Description of our Business* — *Marketing and Advertising*" on page 174.

The risks of engaging with influencers and celebrities include:

- any deterioration in our relationship with our celebrities and influencer network or damage to the reputation of such influencers or celebrities; our relationships with influencers may not always include contractual commitments to continue to be supportive of our brands or products, and there can be no assurance that they will continue to do so; for example, changes in beauty and fashion trends, consumer sentiment or public perceptions of brands could adversely impact our relationships with influencers;
- any negative publicity created by current influencers or celebrities, or influencers or celebrities whom we formerly engaged or who is no longer supportive of our brands;
- if we were held responsible for the content of posts by influencers or their actions, and such posts were found to be illegal or inappropriate, we could be fined or forced to alter our practices, even when we may not always prescribe what our influencers post or act or promote;
- influencers may use their platforms to communicate directly with our consumers without our knowledge in a manner that reflects poorly on our brands and may be attributed to us; and
- any drop in celebrities' or influencers' satisfaction to endorse our products, brand, our platform, or consumer experience.

As social media platforms continue to rapidly evolve and new platforms continue to develop, we must continue to maintain a strong presence on these platforms and stay relevant on new or emerging trends on popular social media platforms. From time to time, our Promoters are tagged on social media posts raising complaints about our brands and products. Our target consumers often believe readily available information and any negative commentary could drive large-scale social media campaigns and posts against us, our products or brands, whether motivated or otherwise, and result in consumer boycotts, without further investigation and without regard to accuracy of facts. It is not possible for us to prevent or moderate such behavior, and the precautions we take to detect or restrict this activity may not be effective in all cases. The harm may be immediate and may be long-lasting, without affording us an opportunity for redress or correction. Impersonated or fake ecommerce platforms or websites, and fake social media pages and accounts, fake consumer service calls impersonating themselves as associated with our brand or business or selling our brand of products may lead to fraud and dissatisfied consumers.

Furthermore, as laws, regulations, policies governing digital platforms and public opinion rapidly evolve to govern the use of these platforms, the failure by us, our employees, our network of influencers or any third parties acting at our direction

to abide by applicable laws, regulations, policies and guidelines (such as certain guidelines prescribed under the Advertising Standards Council of India ("ASCI") Code of Self-Regulation (the "ASCI Guidelines")) in the use of these platforms or in the process of content creation for us or otherwise could subject us to regulatory investigations, liability, fines or other penalties and have an adverse effect on our business, financial condition, cash flows and results of operations. In addition, an increase in the use of social media for product promotion and marketing may cause an increase in the burden on us to monitor compliance of such materials and content. Also, it increases the risk that such materials could contain product restricted by local regulations, or otherwise, or marketing claims in violation of applicable regulations.

Also, the costs to enter into relationships with influencers and celebrities or engage in sponsorship initiatives may also increase over time, which may also negatively impact our margins, cash flows and results of operations. Also if we are unable to cost-effectively use social media platforms as marketing tools or if the platforms we use change their policies or algorithms, we may not be able to fully optimize such platforms, and our ability to maintain and acquire consumers and our financial condition might get impacted.

13. We rely on our relationships with certain marketplaces and web traffic drivers for sales through our online channel. Any failure by us to maintain such relationships may adversely affect our business, results of operations, financial condition and cash flows. For the Financial Years 2021, 2022 and 2023, and the three months period ended June 30, 2022 and June 30, 2023, our revenue from online channels constituted 81.37%, 69.91%, 59.36%, 62.86% and 64.01% of our revenue from operations (including sale of services) for the same year/period, respectively.

As part of our online sales channels, we sell products through both our direct-to-consumer channel, which includes our brand websites, mobile websites and mobile applications, and our third party e-commerce marketplaces. For Financial Years 2021, 2022, and 2023 and the three months period ended June 30, 2022 and June 30, 2023, our revenue from online channels across all our brands amounted to ₹3,742.93 million, ₹6,595.34 million, ₹8,861.04 million, ₹1,962.65 million and ₹2,973.18 million, respectively, representing 81.37%, 69.91%, 59.36%, 62.86% and 64.01% of our revenue from operations (including sale of services), respectively. The table below sets forth a breakdown of our revenue from online channels for the periods indicated in terms of revenues derived from our direct-to-consumer channel and from third party e-commerce marketplaces:

	period ended June 30,		period end		For the year endedFor the yearMarch 31, 2023March 31, 20		·			
	2023 (₹ in	(%)	2022 (₹ in	(%)	(₹ in	(%)	(₹ in	(%)	(₹ in	(%)
	millions)		millions)		millions)		millions)		millions)	
Direct-to-consumer										
channel*	1,060.02	35.65%	917.05	46.73%	3,733.43	42.13%	2,981.69	45.21	1,582.53	42.28
Third party e- commerce										
marketplaces	1,913.15	64.35%	1,045.60	53.27%	5,127.61	57.87%	3,613.65	54.79	2,160.40	57.72
Total / Revenue										
from online channels	2,973.18	100%	1,962.65	100%	8,861.04	100.00	6,595.34	100.00	3,742.93	100.00

\*Includes our brand websites, mobile websites and mobile applications

The table below sets forth our overall sales commission and fulfilment costs as a percentage of our revenue generated from our online sales on major platforms:

Methods of payment	Three months period ended June 30, 2023				Financial Year 2021
Overall sales commission* and fulfilment costs^ as a percentage of our revenue generated from online sales on major platforms (%)		27.42%	34.00%	28.61%	27.08%

\*Sales commission refers to the sales commission as agreed with the individual platforms.

^Fulfillment cost refers to the cost charged by the marketplace such as logistics, product packaging, product picking and warehousing.

We have longstanding relationships with several e-commerce marketplaces for the sale of our products and have an established presence across leading e-commerce marketplaces. We operate an inventory-based selling model for all sales made on the online and offline sales platforms of one of our e-commerce marketplaces. We cannot assure you that we will be able to secure any promotions from these e-commerce marketplaces, and our inability to do so may affect our brand visibility and sales.

Further, purchase orders made by online marketplaces may generally also be amended or cancelled at any time prior to finalization. Online marketplaces could also change their business practices or seek to modify their contractual terms, such as payment terms or increase their focus on selling private label products that compete with our products. Further, such entities may also increase the cost of their services, due to inflationary pressures or other reasons, which may adversely impact our expenses and profitability.

#### 14. We have experienced negative cash flows from operating, investing and financing activities in the past.

We have in the past, and may in the future, experience negative cash flows from operating, investing and financing activities. The following table sets forth our net cash inflow/(outflow) from operating, investing and financing activities for the periods/years indicated:

					(₹ in millions)
	For the three	For the three	For the year	For the year	For the year
	months period	months period	ended March	ended March	ended March
	ended June 30,	ended June 30,	31, 2023	31, 2022	31, 2021
	2023	2022			
Net cash flows generated from / (used in)	486.62	78.79	(515.54)	445.88	297.26
operating activities					
Net cash flows generated from / (used in)	(427.10)	(101.81)	428.63	(4,997.57)	(206.06)
investing activities					
Net cash flows generated from / (used in)	(63.80)	(59.84)	(140.56)	4,807.97	(12.77)
financing activities					

We had a net cash flow used in operating activities of  $\overline{(515.54)}$  million in Financial Year 2023. While we had a restated loss before tax of  $\overline{1,410.40}$  million for the Financial Year 2023, we had an operating cash flow before working capital changes of  $\overline{(557.21)}$  million, primarily due to the impairment loss on goodwill and other intangible assets of  $\overline{(1,546.97)}$  million and share based payments expenses (equity settled) of  $\overline{(273.91)}$  million, which was partially offset by gain on sale of investments of  $\overline{(77.41)}$  million. Any negative cash outflows from operating activities over extended periods, or significant cash outflows in the short term from investing and financing activities, could have an adverse impact on our cash flow requirements, business operations and growth plans. As a result, our cash flows, business, future financial performance and results of operations could be adversely affected. For further details, see "Management's Discussion and Analysis of Financial Condition and Results of Operations — Cash Flows" on page 351.

15. We face intense competition which may lead to a reduction in our market share, cause us to increase our expenditure on marketing and promotion as well as cause us to offer discounts, which may result in an adverse effect on our business and a decline in our profitability. According to RedSeer, our market share was 1.5% of the total BPC market for calendar year 2022. For Financial Years 2021, 2022 and 2023, and the three month periods ended June 30, 2022 and June 30, 2023, our advertisement expenses constituted 38.68%, 41.49%, 35.52%, 41.33% and 34.99% of our revenue from operations, respectively.

We face intense competition from a number of competitors, some of which are larger and have substantially greater resources than us, including the ability to spend more on advertising and marketing and offer substantial discounts. We also face competition from new entrants that may have more flexibility in responding to changing business and economic conditions than us. As the BPC products space has a fairly low barrier to entry, these new entrants could potentially heighten the competitive landscape, which may lead to intensified competition on pricing. Furthermore, our competitors may innovate faster and more efficiently, and new technologies may increase competitive pressures by enabling competitors to offer more efficient or lower-cost products. If we are unable to change our offerings in ways that reflect the changing demands of offline and online buyers and marketplaces or compete effectively with and adapt to such changes, our business, results of operations and cash flows could be adversely affected.

Some of our competitors including major established players with strong brands and extensive market presence in the BPC products space, possess significant competitive advantages. This includes longer operating histories, more experience in implementing their business plan and strategy, better brand recognition, popular offline locations, greater negotiating leverage, and established supply relationships. In addition, the markets in which we compete have attracted significant investments from a wide range of funding sources, and our competitors could be better capitalized, which could allow them to increase the incentives, discounts and promotions they offer.

Competition in our industry is based on brand recognition, quality, innovation, perceived value and pricing of products, distribution reach, promotional activities, advertising and other activities. It is difficult for us to predict the timing and scale of our competitors' actions in these areas. We expect competition to continue to be intense as our competitors expand their operations and introduce new products. Failure by us to compete effectively may have an adverse effect on our business and profitability.

## 16. We may be subject to unfair competitive or trade practices, which may reduce our sales and harm our brands, adversely affecting our business, financial condition, cash flows and results of operations.

We face pressures from various forms of unfair trade practices, such as the sale of counterfeit, cloned, lookalike and passoff products. Counterfeit and cloned products are products manufactured and sold illegally as our products, whereas lookalike products are manufactured and packaged to resemble our products. For example, businesses could imitate our brand name, packaging material or attempt to create look-alike products. In the past, we have experienced incidents of passing-off and the sale of counterfeit products. For example, we have filed a commercial suit dated May 24, 2022 against Manchanda Herbal Products Private Limited, Prashant Manchanda, and Triple Play Technologies Private Limited before the High Court of Delhi seeking permanent injunction and damages, against infringement of trademark, passing off and unfair competition, and also contended that the defendants were engaging in passing off their products as ours by using deceptively similar name, packaging and overall impression. For further details, see "Outstanding Litigation and Material Developments — Litigation by our Company — Material Civil Litigation" and "— We may not be able to adequately protect our intellectual property, which may result in the inability to prevent our competitors from developing, using or commercializing products that are functionally equivalent or similar to our products." on pages 357 on 51, respectively. The sale of counterfeit, cloned and pass-off products may result in heighted public reputation risk for us along with possibility of legal and regulatory claims. This is exacerbated by the fact that such products are often cheaper than genuine products. Such products may also be harmful to consumers or less effective than genuine products, which could have an adverse effect on our brands and reputation. The proliferation of unauthorized copies of our products, and the time lost in pursuing claims and complaints about such spurious products could have an adverse effect on our business, financial condition, cash flows and results of operations.

## 17. Our business depends on our ability to maintain and scale our technology. Any interruptions or delays in service on our websites or mobile applications or any undetected errors or design faults could result in limited capacity, reduced demand, processing delays, and loss of consumers, suppliers or sellers.

A key element of our growth strategies is to continue to acquire new consumers through brand awareness and enhanced consumer engagement, and generate a high volume of traffic on the digital platforms we offer. Our reputation and ability to attract, retain and serve our consumers depend upon the reliable performance of our websites, mobile websites and mobile applications and the underlying network infrastructure. While we have experienced interruptions in these systems in the past, such as server failures that disrupted the performance of our websites, mobile websites and mobile applications, including during periods when we had our promotional sales, these interruptions (including system failures) did not have a material impact on our business operations. We may experience interruptions in the future, which may adversely affect our business, financial condition, cash flows and results of operations. Further, while we typically make major architectural changes on a quarterly basis, and performance related changes once a month, we cannot assure you that this is sufficient to address the continuously increasing traffic on our platforms.

As our consumer base and the amount of information shared on our websites and mobile application continue to grow, we will need an increasing amount of network capacity and computing power. We have spent and expect to continue to spend substantial amounts on our technology infrastructure to handle the traffic on mobile application and websites. The operation of these systems is complex and could result in operational failures. If the volume of traffic of our consumers exceeds the capacity of our technology infrastructure or if our consumer base or the amount of traffic on our websites, mobile websites and mobile applications grows more quickly than anticipated, we may be required to incur additional costs to enhance our underlying technology infrastructure.

The volume of traffic and activity on our mobile application and websites spikes on certain days, such as during our sales periods, and any such interruption would be particularly problematic if it were to occur at a time of high volume. If sustained or repeated, these performance issues could reduce the attractiveness of our products and platform. In addition, the costs and complexities involved in expanding and upgrading our systems may prevent us from doing so in a timely manner and may prevent us from adequately meeting the demand placed on our systems. Any interruption or inadequacy that causes performance issues or interruptions in the availability of our mobile application and websites could reduce consumer satisfaction and result in a reduction in the number of consumers purchasing our products and services, adversely affecting our business and financial position.

## 18. Our Subsidiaries which we have acquired in the past, including Just4Kids, BBlunt, B:Blunt Spratt and Fusion, have incurred losses for certain historical periods. There is no assurance that these entities will be profitable in the future.

In calendar years 2021 and 2022, we completed the acquisitions of majority stakes in our Subsidiaries, Just4Kids, BBlunt and BBlunt Spratt, as well as 100% of the shareholding of Fusion. On June 23, 2022, we incorporated Honasa Consumer General Trading L.L.C., a limited liability company in the United Arab Emirates, and subscribed to the share capital and invested an amount of ₹2.34 million during Financial Year 2023. The table below sets forth the revenue from operations and profit after tax of our Subsidiaries (derived from the audited financial statements of the respective Subsidiaries), for the periods indicated below (gross of elimination with Honasa Consumer Limited):

(₹ in million)

	Three months p 2023	eriod ended June 30,	Financial Year 2023	
	Revenue from operations	Profit/(loss) after tax	Revenue from operations	Profit/(loss) after tax
Just4Kids	39.09	(54.66)	404.43	(210.09)
BBlunt*	45.58	13.30	195.81	(8.73)
B:Blunt Spratt	42.91	10.35	145.30	19.83
Fusion	250.91	9.18	270.54	(153.06)
Honasa Consumer General Trading L.L.C.	5.01	(4.20)	-	(8.66)
Total / Overall contribution of our Subsidiaries to our consolidated statement of profit and loss	000100	(26.03)	1,016.08	(360.71)

\*This does not include performance for BBlunt's products business, which is included in the standalone financials of Honasa Consumer Limited

While we continue to focus on improving the financial performance of these Subsidiaries, we cannot assure you that these Subsidiaries and/or other Subsidiaries which we may strategically acquire in the future will not be unprofitable and loss making, which could have an adverse effect on our business, results of operations, cash flows and financial condition. Our management recently decided to scale down the majority of the business verticals of Momspresso, a content platform operating under our Subsidiary, Just4Kids Services Private Limited. For details relating to the scaling down of Momspresso, see "- We have recorded losses in the past. Any losses in the future may adversely impact our business and the value of the Equity Shares" and "Management's Discussion and Analysis of Financial Condition and Results of Operations – Our Results of Operations - Financial Year 2023 compared to Financial Year 2022" on pages 41 and 345, respectively. For details of risks relating to acquisitions of businesses, see "- We may not be able to successfully identify and conclude acquisitions, or manage the integration of or harness synergies from acquired businesses, or the performance of such acquired businesses may be below our expectations, any of which may adversely affect our business, results of operations, cash flows and financial condition" on page 47.

# 19. We may not be able to successfully identify and conclude acquisitions, or manage the integration of or harness synergies from acquired businesses, or the performance of such acquired businesses may be below our expectations, any of which may adversely affect our business, results of operations, cash flows and financial condition.

We have carried out strategic acquisitions in the past, as a means of inorganic growth. For instance, in calendar year 2021 and 2022, we completed the acquisitions of majority stakes in our Subsidiary, Just4Kids Services Private Limited, as well as 100% of the shareholding of Bhabani Blunt Hairdressing Private Limited (BBlunt) and Fusion Cosmeceutics Private Limited, which owns Momspresso and the BBlunt and Dr. Sheth's brands in India, respectively. We may continue to evaluate select acquisition opportunities, particularly to supplement our market position, product offerings, functional capabilities and channels. Following our recent acquisition of BBlunt in calendar year 2022, we intend to continue expanding our salon footprint. The number of salons across different regions of India for the periods indicated is set forth below:

Regions of India		As at March 31, 2023 Number of salons
North	0	0
South	4	4
East	3	3
West	3	3
Total	10	10

For further details, see "Our Business — Our Strategies — Incubate or acquire new engines of growth" on page 165. We may not be able to identify or conclude acquisitions in a timely manner. These transactions involve challenges and risks, including but not limited to:

- potential difficulties in identifying suitable acquisition targets and competition from other potential acquirers;
- exposure to unanticipated liabilities of acquired businesses, including, but not limited to, taxation, litigation, intellectual property rights or compliance under applicable laws and regulations;
- obtaining requisite governmental, statutory and other regulatory approvals in connection with any potential acquisition(s);
- not realizing the benefits, expected return on investment or synergies from such transactions; and
- diverting management's attention, particularly in circumstances of an unsuccessful venture.

While we conduct financial and legal due diligence on target entities before making investments, we cannot assure you that we will be able to identify all material risks and liabilities associated with the relevant target entity. For instance, Momspresso was acquired by us in December 2021 and operated as a content platform under our Subsidiary, Just4Kids Services Private Limited. However, our performance and profitability was deteriorating with the business significantly underperforming and business synergies envisaged from the investment could not be realized despite best efforts of the management, which led to our management's decision to scale down the majority of the business verticals of Momspresso. This resulted in an impairment loss on goodwill of ₹1,360.63 million, impairment loss on software of ₹19.14 million and impairment loss on trademarks of ₹167.20 million, in Financial Year 2023. For details, see "Management's Discussion and Analysis of Financial Condition and Results of Operations – Our Results of Operations – Financial Year 2023 compared to Financial Year 2022" on page 345.

We may in the future also experience similar difficulty in integrating operations and harmonizing cultures leading to a nonrealization of anticipated synergies or efficiencies from such acquisitions. The integration of newly acquired companies into our existing businesses will require dedication of management and financial resources that may divert management attention or require us to assume liabilities. The integration of these businesses involves other risks, including difficulties in integrating the financial, technological and management standards, processes, procedures and controls of our newly acquired companies with our existing operations; difficulties in managing varying geographies and product categories; challenges in managing the increased scope and complexity of our operations; adverse effects on existing business relationships with suppliers and consumers; entering distribution channels, categories or markets in which we have limited or no prior experience; and increased administrative and operational costs.

The expected performance of such acquired businesses and anticipated benefits of these acquisitions may not be achieved within the anticipated timeframe, or at all. Any of these factors, including the failure to achieve the anticipated benefits of these acquisitions, could have an adverse effect on our business, results of operations, cash flows and financial condition.

# 20. Our Promoters will continue to retain significant shareholding in us after this Offer, which will allow them to exercise significant influence over us and any substantial change in our Promoters' shareholding may have an impact on the trading price of our Equity Shares which could have an adverse effect on our business, financial condition, results of operations and cash flows.

Following the completion of the Offer, our Promoters will continue to hold a significant percentage of our Equity Share capital. Our Promoters will, therefore, be able to control the outcome of matters submitted to our Board or Shareholders for approval. After the Issue, our Promoters will continue to exercise significant control or influence over our business and major policy decisions. The trading price of our Equity Shares could be adversely affected if potential new investors are disinclined to invest in us because they perceive disadvantages to a large shareholding being concentrated in our Promoter.

As at the date of this Red Herring Prospectus, our Promoters together hold 116,801,850 Equity Shares, or 37.35 % of our issued, subscribed and paid-up Equity Share capital on a fully diluted basis. Upon completion of the Offer, our Promoter will hold  $[\bullet]$ % (subject to finalisation of the Basis of Allotment) of our Equity Share capital. For details of our Equity Shares held by our Promoters, see "*Capital Structure* — *Notes to the Capital Structure* — *History of the equity share capital held by our Promoters*" on page 97. Following our listing, the Promoter also seeks to retain his right to nominate Directors on the Board, subject to the receipt of the requisite regulatory authorization and corporate authorizations (including special resolution to be passed by the shareholders in a general meeting post-listing of the Equity Shares pursuant to the Offer). For further details in relation to the current and proposed nominee rights of our Promoter, see "*History and Certain Corporate Matters* – *Shareholders' agreements and other agreements*" and "*Description of Equity Shares and Terms of Articles of Association*" on page 196 and 404, respectively.

Accordingly, our Promoters will continue to exercise significant influence over our business policies and affairs and all matters requiring shareholders' approval, including the composition of our Board of Directors, the adoption of amendments to our certificate of incorporation, the approval of mergers, strategic acquisitions or joint ventures or the sales of substantially all of our assets, and the policies for dividends, lending, investments and capital expenditures. This

concentration of ownership also may delay, defer or even prevent a change in control of our Company and may make some transactions more difficult or impossible without the support of these shareholders. The interests of the Promoters as our controlling shareholders could conflict with our interests or the interests of our other shareholders.

## 21. Product liability claims and product recalls could harm our reputation, business, financial condition, cash flows and results of operations.

We face risks of exposure to product liability or recall claims if our products fail to meet the required quality standards, or are alleged to result in side effects or harm to consumers. For instance, in 2020, we had to recall a certain quantity of products provided to a corporate consumer, due to quality issues. Apart from this instance in 2020, there are no other instances of product liability claims and recalls for the Financial Years 2021, 2022 and 2023, and the three months period ended June 30, 2023. We face the risk of legal proceedings and product liability claims being brought against us by various entities including consumers, distributors and government agencies for various reasons including for defective products sold or services rendered. Further, we may also face product liability claims due to the fault of our contract manufacturers as well. While our agreements with our contract manufacturers require them to maintain product liability insurance, we cannot assure you that the same will be maintained at all times by them, or that the insurance cover will be sufficient to cover the liability incurred. We cannot assure you that we will not experience any product recalls or material product liability losses in the future or that we will not incur significant costs to defend any such claims. We do not maintain product liability and product recall insurance cover. A product recall or a product liability claim may adversely affect our reputation and brand image, which may adversely affect our reputation, business, financial condition, cash flows and results of operations.

### 22. If we are unable to identify consumer demand accurately and maintain an optimal level of inventory, our business, results of operations, cash flows and financial condition may be adversely affected.

The success of our business depends upon our ability to anticipate and forecast consumer demand and trends. Any error in our forecast could result in either surplus stock, which we may be unable to sell in a timely manner, or at all, or understocking, which will affect our ability to meet consumer demand. We plan our inventory and commence our design process prior to launch and estimate our sales based on the forecasted demand. We have inventory manufactured and stored at our warehouse ahead of an upcoming season. An optimal level of inventory is important to our business as it allows us to respond to consumer demand effectively and to maintain a full range of products at our stores and for sale through our other retail channels. Ensuring availability of our products requires prompt turnaround time and a high level of coordination amongst manufacturers, warehouse management and physical stores and staff. While we aim to avoid under-stocking and over-stocking through our technology-enabled distribution model, our estimates and forecasts may not always be accurate. If we fail to accurately forecast consumer demand, we may experience excess inventory levels or a shortage of products available for sale. Any unsold inventory may have to be sold at a discount or discarded, potentially leading to losses. We cannot assure you that we will be able to sell surplus stock in a timely manner, or at all, which in turn may adversely affect our business, results of operations, cash flows and financial condition.

# 23. The Price Band, Offer Price, market capitalization to total turnover and price to earnings ratio based on the Offer Price of our Company, may not be indicative of the market price of our Company on listing or thereafter. Additionally, we are unable to ascertain the P/E ratio for Fiscal 2023, while the average P/E ratio of competitor entities is 53.63.

For the Financial Year 2023, our revenue from operations was  $\gtrless 14,927.48$  million and restated profit/(loss) for the year attributable to equity holders of the parent was  $\gtrless (1,428.09)$  million, respectively, and our market capitalization to revenue from operations (for the Financial Year 2023) multiple is  $[\bullet]$  times at the upper end of the Price Band. Further we are unable to ascertain the P/E ratio since our EPS for the year ended March 31, 2023 is negative, while the average P/E ratio of our competitor entities (which are listed companies in India that are of larger size with longer operating histories and varied business models and offerings, that operate in the fast-moving consumer goods space, including the BPC segment) is 53.63. The Offer Price of the Equity Shares is proposed to be determined on the basis of assessment of market demand for the Equity Shares offered through a book-building process and certain quantitative and qualitative factors as set out in the section titled "*Basis for Offer Price*" on page 122. The Price Band, Offer Price and derived multiples and ratios may not be indicative of our market price on listing or thereafter.

Prior to the Offer, there has been no public market for our Equity Shares, and an active trading market on the Stock Exchanges may not develop or be sustained after the Offer. Listing and quotation does not guarantee that a market for the Equity Shares will develop, or if developed, the liquidity of such market for the Equity Shares. Any valuation exercise undertaken for the purposes of the Offer by us, the Investor Selling Shareholders and the Promoter Selling Shareholders, in consultation with the Book Running Lead Managers, is not based on a benchmark with our industry peers. The relevant financial parameters based on which the Price Band would be determined, shall be disclosed in the advertisement that would be issued for publication of the Price Band. The market price of the Equity Shares may be subject to significant fluctuations in response to, among other factors, variations in our operating results, market conditions specific to the industry we operate in, developments relating to India, announcements by us or our competitors of significant acquisitions, strategic alliances, our competitors launching new products or superior products, COVID-19 related or similar situations, announcements by third parties or governmental entities of significant claims or proceedings against us, volatility in the securities markets in India and other jurisdictions, variations in the growth rate of financial indicators, variations in revenue

or earnings estimates by research publications, and changes in economic, legal and other regulatory factors.

# 24. Our inability to effectively manage or expand our offline sales network may have an adverse effect on our business, results of operations, cash flows and financial condition. For Financial Years 2021, 2022 and 2023, and the three months period ended June 30, 2022 and June 30, 2023, our revenue from offline channels as a percentage of our revenue from operations were 18.63%, 28.87%, 36.14%, 31.90% and 33.47%, respectively.

Our offline channel consists of our general trade channels and modern trade retail channels, and is supplemented by our 85 EBOs across India as of June 30, 2023. Our general trade channel includes a network of retail chains, open format stores, beauty and cosmetics-focused stores and chemists, where we sell our products on a business-to-business (B2B) basis. We access this channel through our network of distributors, super distributors and sub-stockists. The number of our distributors and super distributors (collectively) across different regions of India for the periods indicated is set forth below:

Regions of India	As at June 30, 2023	As at June 30, 2022	As at March 31, 2023	As at March 31, 2022	As at March 31, 2021
North <sup>(1)</sup>	25	49	55	48	42
South <sup>(2)</sup>	36	40	41	34	31
East <sup>(3)</sup>	17	11	31	14	22
West <sup>(4)</sup>	52	66	93	82	43
Total	130	166	220	178	138

Notes:

(1) Covers Punjab, Uttar Pradesh, Himachal Pradesh, Haryana, Delhi, Jammu and Kashmir, Ladakh and Uttarakhand.

(2) Covers Andhra Pradesh, Telangana, Karnataka, Tamil Nadu, Kerala, Lakshadweep, Puducherry and Andaman and Nicobar Islands.

(3) Covers Bihar, Assam, Jharkhand, Odisha, Chhattisgarh, West Bengal, Meghalaya, Manipur, Mizoram, Nagaland, Tripura, Arunachal Pradesh and Sikkim.

(4) Covers Rajasthan, Madhya Pradesh, Maharashtra, Gujarat, The Dadra and Nagar Haveli and Daman and Diu, and Goa.

In certain geographies, as our business has scaled-up, we have consolidated our distribution network, based upon our assessment of the distribution capabilities of distributors/ super-distributors in such geographies. This has resulted in a reduction in the number of distributors and super distributors (collectively) across the regions from 220 as at March 31, 2023 to 130 as at June 30, 2023.

Moreover, our modern trade channel includes a network of 31 retail chains, as of June 30, 2023, with whom we have contractual arrangements for the sale of our products. These retail chains include national retail chains, regional retail chains, pharmacies, and cash-and-carry stores across India. For Financial Years 2021, 2022, and 2023, and the three months period ended June 30, 2022 and June 30, 2023, our revenue from offline channels across all our brands was \$856.97 million, \$2,723.38 million, \$5,394.08 million, \$996.20 million and \$1,554.76 million, respectively, representing 18.63%, 28.87%, 36.14%, 31.90% and 33.47% of our revenue from operations for the same periods, respectively. The number of our EBOs (launched in calendar year 2021) across different regions of India for the periods indicated is set forth below:

Regions of India	As at June 30, 2023 Number of EBOs	As at March 31, 2023 Number of EBOs
North	38	33
South	19	19
East	11	9
West	17	16
Total	85	77

Our ability to expand and grow our offline sales depends on the reach and effective management of our retail network of general trade stores and modern trade stores. We compete with other BPC companies in relation to selling our products on such general trade channels and modern trade retail channels. We also face the risk of attrition of our network of distributors and super distributors, especially if our reputation with our distributors, super distributors and retailers is tarnished. If we are unable to manage or expand our offline sales network, change our offerings in ways that reflect the changing demands of our general trade channel partners and modern trade channel partners or compete effectively with and adapt to such changes, our business would be adversely affected.

## 25. Our funding requirements and the proposed deployment of Net Proceeds have not been appraised by any bank or financial institution or any other independent agency. Our management will have broad discretion over the use of the Net Proceeds.

We intend to utilize the Net Proceeds of the Offer as set forth in "Objects of the Offer" beginning on page 110. The funding requirements disclosed as a part of the objects of the Offer are based on internal management estimates in view of past expenditures, and have not been appraised by any bank or financial institution. These are based on current conditions and are subject to change in light of changes in external circumstances, costs, other financial conditions or business strategies. Our management, in accordance with the policies established by our Board of Directors from time to time, will have flexibility in deploying the Net Proceeds of the Offer. Based on the competitive nature of our industry, we may have to revise our business plan and/or management estimates from time to time and consequently our funding requirements may also change. Our management estimates may differ from the value that would have been determined by third party appraisals, which may require us to reschedule or reallocate our expenditure, subject to applicable laws, and may have an adverse impact on our business, financial condition, results of operations and cash flows.

Various risks and uncertainties, including those set forth in this section as well as in "Objects of the Offer" beginning on page 110, may limit or delay our efforts to use the Net Proceeds to achieve profitable growth in our business. For example, the modes we shall utilize to undertake expenditures and investments towards our advertising and marketing strategies are not specific or identified at this stage. Further, the outcome of this expenditure and investment is not ascertainable or quantifiable at this stage and may be disproportionate to the revenue generated or consumer conversion rates. Similarly, we are also yet to identify the exact locations or enter into agreements for lease of properties for the EBOs or salons which we intend to utilize the Net Proceeds towards the setting up of. While we have included estimated capital expenditure for the EBOs and salons of estimated average sizes on the basis of sample quotations, we have not yet placed any orders for purchase of fit-outs and other installations. As a consequence of any increased costs, our actual deployment of funds may be higher than our management estimates. We may also face delays or incur additional costs due to failure to receive regulatory approvals, technical difficulties, human resource, technological or other resource constraints, or for other unforeseen reasons, events or circumstances. We may also use funds for future businesses which may have risks significantly different from what we currently face or may expect. Further, we may not be able to attract personnel with sufficient skills or sufficiently train our personnel to manage our expansion plans. Accordingly, use of the Net Proceeds for other purposes identified by our management may not result in actual growth of our business, increased profitability or an increase in the value of our business and your investment.

# 26. We are dependent on several third party service providers to sell or distribute our products to consumer, and on third party technology providers for certain aspects of our operations. Any disruptions or inefficiencies in these operations may adversely affect our business, financial condition, cash flows and results of operations.

We depend on our distribution network and supply chain for the sale and distribution of our products to our consumers. We have developed a network of distributors, super distributors and sub-stockists in various parts of India. As part of this network, these parties procure our products from us for distribution to retailers. Further, as part of our modern trade channel, we also have a network of retail chains with whom we have contractual agreements for the sale of our products. In addition, as part of our online sales channel, we rely on third-party courier and logistics companies for the delivery of our products. We need to keep optimum inventory at our warehouses, including outsourced third-party warehouses, and maintain high levels of coordination with our courier and logistics providers to ensure availability of our products in the markets. Such service providers may not be able to provide satisfactory services to us or our consumers, which could also be due to events that are beyond our or their control, such as inclement weather, transportation disruptions or poor quality of infrastructure. Further, some of the agreements with such third-party providers may not be adequately registered or stamped or duly executed. As we work with a network of distributors in the market, we do not face any material concentration risk in relation to any of our top distributors within our distributor network. Further, while we do store our inventory at third-party warehouses, we also operate our own warehouses and thus, we do not face any material concentration risk in relation to any of our top warehousing operators within our warehousing network. In addition, we also engage an aggregator for our logistics operations which further utilises a number of logistics service providers for its operations, and hence we do not face any material concentration risk in relation to us operating through such aggregator.

Any disruptions, delays or inefficiencies by our distributors, super distributors, sub-stockists, courier and logistics providers could adversely affect our operations and may lead to disruption of supply chain, loss of cash and goods resulting in higher costs or lost sales. We may also suffer reputational damage, and our business, financial condition, cash flows and results of operations may be adversely affected. Most of these parties do not provide their service exclusively to us and may be providing the same or similar service to other parties, including our competitors. Further, most of our distributors and super

distributors are not contractually bound to provide us with a specific volume of business and can terminate our relationship with or without cause, with little advance notice and without compensation.

We have in the past experienced certain disruptions and delays from our third party service providers. For instance, during the Financial Year 2023, due to an integration issue on our logistics provider's end, the delivery timelines to our customers were briefly delayed. The impact of this disruption and delay was mitigated as we promptly reallocated the supplies to our other logistics providers. Further, during the Financial Year 2023, due to certain operational issues on our courier provider's end, the turnaround time for our deliveries were affected. The impact of this disruption and delay was mitigated as we promptly reallocated the supplies to our other courier providers. While these two instances of disruptions and delays were not material, we cannot assure you that we will not face any material delays and/or disruptions in the future, and that we will continue to be successful in continuing to receive uninterrupted, high quality service from our distribution network or supply chain service providers for our products. In addition, we rely on the Google Play Store and the Apple App Store to offer and promote our app. Their terms and conditions may change to our detriment, and we may violate, or be alleged to have violated, the terms and conditions of their platforms. We also rely on email service providers, bandwidth providers, internet service providers, and mobile networks to deliver emails and "push" communications to consumers and to allow consumers to access our mobile applications and websites. If the systems of these third parties are disrupted, we could lose consumer data and miss order fulfilment deadlines, which could result in decreased sales, increased overhead costs and product shortages. In addition, the technology infrastructure of our third party providers may be vulnerable to damage or interruption as a result of, among others, software or hardware malfunctions, system implementations or upgrades, computer viruses, third party security breaches and other similar events. The occurrence of such events may adversely affect our business, financial condition, cash flows and results of operations.

## 27. We may not be able to adequately protect our intellectual property. As we do not hold any patents over our product formulae and have not made any applications in this respect, we may therefore not be able to prevent our competitors from developing, using or commercializing products that are functionally equivalent or similar to our products.

We depend on our brands and their brand equity. We have trademarks registered in India for our brand names such as Mamaearth, Aqualogica, Ayuga, BBlunt and Dr. Sheth's. Further, we have applications pending for the registration of the "Mamaearth" trademark in nine countries, where it has been refused in one country. Additionally, we have also made three trademark applications for the new logo of our Company which are currently pending in India. For details relating to intellectual property rights related pendencies and oppositions before the Registrar of Trademarks, see "*Our Business* — *Description of our Business* — *Intellectual Property*" on page 180. For details relating to intellectual property rights litigation filed by us against third parties, see "*Outstanding Litigation and Material Developments*" on page 356. We rely on our trademarks, domain names and other intellectual property to protect our intellectual property, which is critical to our business. As on the date of this Red Herring Prospectus, we have applied for the trademark registration of The Derma Co. logo under various classes, including 3, 5, 35 and 44, which have been objected and opposed. As of June 30, 2023, we have received four notices of opposition dated June 29, 2017, for the registration of the trademark 'B BLUNT TOTAL CONTROL', dated August 29, 2020 and June 1, 2022, respectively, for the registration of the trademark The Derma Co, and dated April 18, 2023 for the registration of the trademark of the 'Colour Seal technology', which we are currently in the process of countering. We cannot assure you that we will be able to successfully obtain this trademark registration.

We do not hold any patents over our product formulae and have not made any applications in this respect. We may therefore not be able to prevent our competitors from developing, using or commercializing products that are functionally equivalent or similar to our products. This may have an adverse impact on the sales of some of our products.

The protection of our intellectual property rights may require the expenditure of financial, managerial and operational resources. We rely on a combination of laws and regulations, confidentiality of information and contractual restrictions to protect our intellectual property. Despite our efforts to protect and enforce our proprietary rights, unauthorized parties have used, and may in the future use, our trademarks or similar trademarks, copy aspects of our website images, features, compilation and functionality or obtain and use information that we consider as proprietary, such as trade secrets. For instance, we have filed petitions seeking cancellations of, injunctions against and damages arising from the use of trademarks of other companies which are identical or deceptively similar to our registered "Mamaearth" trademark, which are pending as of the date of this Red Herring Prospectus.

We do not have comprehensive registered protection for all of our brands in all jurisdictions in which we operate or plan to operate. We cannot assure you that our pending trademark applications will proceed to registration, and even registered trademarks could be challenged by a third party including by way of revocation or invalidity actions. In addition, there could be potential trade name or trademark ownership or infringement claims brought by owners of other rights, including registered trademarks, in our marks or marks similar to ours. For instance, in April 2022, we received a notice for infringement of intellectual property including trademark and packaging by Uprising Science Private Limited. Subsequently, we filed a detailed reply countering the allegations of infringement. Any such claims, brand dilution or consumer confusion related to our brands could damage our reputation and brand identity and substantially harm our business, financial condition, cash flows and results of operations.

Additionally, the process of obtaining intellectual property protection is expensive and time-consuming, and the amount of compensation for damages can be limited. Even if issued, patents or trademarks may not adequately protect our

intellectual property, as the legal standards relating to the validity, enforceability and scope of protection of patent, trademark and other intellectual property rights are applied on a case-by-case basis and it is generally difficult to predict the results of any litigation relating to such matters. Any litigation, whether or not it is resolved in our favor, could result in significant expense to us and divert the efforts of our technical and management personnel, which may adversely affect our business, financial condition, cash flows and results of operations.

## 28. We are yet to identify the exact locations or properties for the setting up EBOs or salons pursuant to which we intend to utilize the amount from Net Proceeds.

As on the date of this Red Herring Prospectus, we are yet to identify the exact locations or enter into agreements for lease of suitable properties for setting up the EBOs or salons pursuant to which we intend to utilize the amount from Net Proceeds. While we may open EBOs in, inter alia, the following Indian cities namely, Mumbai, Bangalore, Hyderabad, Ahmedabad, Chennai, Kolkata, Pune, Jaipur, Lucknow, Ludhiana, Amritsar, Coimbatore, Calicut, Cochin and Delhi/ National Capital Region, these locations are not exhaustive and may undergo changes. These locations will be decided by our Company after conducting a detailed analysis of the demographics, foot falls, lease rentals and other business and market considerations. For further details, please see "*Objects of the Offer*" on page 110 of this Red Herring Prospectus.

# 29. The success of our business depends substantially on our management team and operational workforce. Our inability to retain them could adversely affect our businesses. Further, we appoint contract labor for carrying out certain of our operations and we may be held responsible for paying the wages of such workers if the independent contractors through whom such workers are hired default on their obligations.

Our senior management and key management personnel are difficult to replace. Our success and growth depends upon consistent and continued performance of our employees with direction and leadership from senior management. From time to time, there may be changes in our executive management team or other key employees to enhance the skills of our teams or as a result of attrition. We cannot assure you that we will continue to retain any or all of the key members of our management. We do not maintain key personnel insurance in respect of the risk of the loss of any of our Promoters, senior managers or other key managerial personnel.

In addition, our success in large part depends upon the continued service of our Whole-time Director and Chief Innovation Officer, Ghazal Alagh, and Chairman, Whole-time Director and Chief Executive Officer, Varun Alagh. They have deep industry knowledge and, along with other key individuals in our business, play a strategic role in developing and building relations with our key stakeholders, including investors, board members, suppliers and other strategic business relationships on a regular basis. They have played, and are expected to continue to play, a significant role in building and maintaining strong relationships with critical stakeholders into the future. If they were to step down from their leadership positions in our Company, our reputation could deteriorate and our business could be adversely affected. During the Financial Years 2021, 2022 and 2023, and the three months period ended June 30, 2023, we did not face any senior management attrition.

Our success also depends on our ability to recruit, develop and retain qualified and skilled personnel, for all our lines of business. We compete in the market to attract and retain skilled personnel, in areas such as engineering, product and design, technology, sales, digital marketing and brand management, omni-channel retailing and consumer service, supply chain and operations, as well as enabling corporate functions.

As of June 30, 2023, we had 993 full-time employees, and during Financial Years 2021, 2022, and 2023, and the three months period ended June 30, 2022 and June 30, 2023, we had an overall employee attrition rate (annualized<sup>1</sup>) of 36.93%, 29.29%, 47.01%, 45.86% and 81.71%, respectively. Our employee attrition rate was higher for the three months period ended June 30, 2023 due to our management's decision to scale down the majority of the business verticals of Momspresso. For details relating to the scaling down of Momspresso, see "- *We have recorded losses in the past. Any losses in the future may adversely impact our business and the value of the Equity Shares" and "Management's Discussion and Analysis of Financial Condition and Results of Operations — Our Results of Operations - Financial Year 2023 compared to Financial Year 2022*" on pages 41 and 345, respectively. For details relating to our employees, see "*Our Business – Description of our Business – Employees*" on page 179. As of June 30, 2023, our contractual workforce comprised 1,269 beauty advisors and 498 sales representatives.

If we fail to identify, recruit and integrate strategic personnel, our business could be adversely affected. Any loss of members of our senior management team or key personnel could significantly delay or prevent the achievement of our business objectives, affect our succession planning and could harm our business and consumer relationships. We may need to invest significant amounts of cash and equity to attract and retain new employees, and we may never realize returns on these investments. If we are not able to retain and motivate our current personnel or effectively integrate and retain employees, our ability to achieve our strategic objectives, and our business could be adversely affected.

Further, we appoint independent contractors who in turn engage on-site contract manpower for performance of certain of our operations, including at our offline channels. During the month of June 2023, we engaged 1,767 personnel on a contractual basis. Although we do not engage such labor directly, we may be held responsible to pay their social benefits

<sup>&</sup>lt;sup>1</sup> For the three months period ended June 30, 2022 and 2023, the overall employee attrition rate is not annualized as the full year period has not lapsed.

or shortfall in wages and provide certain amenities and facilities, if the independent contractors fail to do so, by a regulatory body or court, which may adversely affect our cash flows and results of operations. See "*Our Business – Description of our Business – Employees*" on page 179.

## *30.* Our technology infrastructure and the technology infrastructure of our third-party providers are susceptible to security breaches and cyberattacks

Our business generates, stores and processes a large quantity of personal, transactional, demographic and behavioral information and data. We may experience disruptions, failures or breaches of our technology platforms, due to the large volume of data handled. We also face risks inherent in protecting the security of such data, such as protecting the data in and hosted on our system, including against attacks on our system by outside parties or fraudulent behavior by our employees; addressing concerns related to privacy and sharing, safety, security and other factors; and complying with applicable laws, rules and regulations relating to the collection, use, disclosure, transfer or security of personal information, including any requests from regulatory and government authorities relating to such data. In addition, our data is also stored, transmitted and backed up on servers not owned by us, and therefore, we cannot guarantee that there may not be unauthorized access to such data, and we may be exposed to liability in relation to such breaches. Data that is critical to our business is stored in-house with access restrictions, and other data that is used for operationally servicing customers, dashboarding and reporting is shared with reputable third party providers. Any failure, or perceived failure, by us to comply with our posted privacy policies or with any regulatory requirements or privacy and data protection-related laws, rules and regulations could result in proceedings or actions against us by governmental entities or others, which could have an adverse effect on our results of operations, cash flows and business.

Further, although we employ resources to develop security measures against breaches, such measures may not detect or prevent all attempts to compromise our systems, including distributed denial-of-service attacks, viruses, malicious software, break-ins, ransomware attacks, phishing attacks, social engineering, fraudulent emails and related payments scams, security breaches or other attacks and similar disruptions that may jeopardize the security of information stored in and transmitted by our systems or that we otherwise maintain. Breaches of our cybersecurity measures could result in unauthorized access to our systems, misappropriation of information or data, unforeseen disclosure or transfer of data, deletion or modification of consumer information, or a denial of service or other interruption to our business operations. As some of our data are not end-to-end encrypted, this may pose a greater risk of cybersecurity breach. As techniques used to obtain unauthorized access to or sabotage systems change frequently and may not be known until launched against us or our third-party service providers, we may be unable to anticipate, or implement adequate measures to protect against, these attacks.

We may not have the resources or technical sophistication to anticipate or prevent rapidly evolving types of cyberattacks and cyber frauds. Cyberattacks and cyber frauds may target us, the participants on our websites, or the communication infrastructure on which we depend. We have in the past been, and may in the future be, exposed to vulnerabilities in our systems and to cyberattacks and cyber frauds. For example, in December 2021, we received complaints from several consumers alleging that fraudulent promotional offers were made to them by unknown persons claiming to be our representatives, who had access to their consumer data. We have filed a first information report registered at the Cyber Crime Police Station in Gurgaon on January 13, 2022, which is currently pending. We have also filed a complaint dated May 18, 2022, with the Indian Computer Emergency Response Team (CERT-In), Ministry of Electronics and Information Technology, Government of India, in relation to this matter and another occurrence of attempted cyber fraud. For further details, see the section entitled "Outstanding Litigation and Material Developments — Litigation by our Company — Criminal Litigation" on page 357.

# 31. The locations of our EBOs may become unattractive, and suitable new locations may not be available for a reasonable price. In addition, as the underlying properties for our EBOs are held by us on a leasehold basis, we are exposed to all of the risks associated with leasing real estate and any adverse developments could affect our business, results of operations, cash flows and financial condition.

Our EBOs exclusively retail products of our Mamaearth brand and are owned and operated by us, with all premises held on a leasehold basis. As of June 30, 2023, we operate 85 EBOs in India.

The success of our EBOs depends in part on location. We cannot assure you that current locations of our EBOs will continue to be attractive or profitable as demographic patterns change, or as leases are renewed/ extended on terms less favorable to us. Neighbourhood or economic conditions where EBOs are located could decline in the future, thus resulting in reduced sales in those locations. Alternatively, neighbourhoods could continue to improve and escalate real estate prices, which may not be proportionate to the sales we are able to carry out. In the event that real estate prices increase or if we are unable to renew lease agreements for our existing stores on terms favorable to us, such store locations may not be profitable for our business, and we may be compelled to reassess the feasibility of such stores.

In addition, lease agreements are required to be duly registered and adequately stamped under Indian law and if any of our lease agreements are not duly registered and adequately stamped, we may face challenges in enforcing them and they may be inadmissible as evidence in a court in India subject to penalties along with the requisite stamp duty prescribed under applicable Indian law being paid.

#### 32. We are subject to payment-related risks, including risks associated with cash on delivery and payment processing risks.

We accept payments using a variety of methods, including credit and debit cards, digital wallets, UPI, money transfers, and cash on delivery. Cash on delivery is a preferred method of payment for online purchases in India. For Financial Years 2021, 2022 and 2023, and the three months period ended June 30, 2022 and June 30, 2023, our revenue from online purchases in our direct-to-consumer channels on cash on delivery basis amounted to ₹663.74 million, ₹1,218.47 million, ₹1,297.05 million, ₹334.42 million and ₹331.81 million, respectively, representing 41.94%, 40.87%, 35.99%, 36.93% and 33.68% of our revenue from direct-to-consumer channels, respectively. We are subject to the risk of fraudulent activity associated with cash on delivery, such as payment of purchases with counterfeit currency. In addition, if a consumer does not pay the amount due, the purchase will be returned to us, which does not contribute to our revenue. For Financial Years 2021, 2022 and 2023, and the three months period ended June 30, 2022 and June 30, 2023, our loss of revenue from products returned to origin<sup>2</sup> in our direct-to-consumer channels on cash on delivery basis amounted to ₹155.19 million, ₹218.67 million, ₹276.11 million, ₹60.31 million and ₹70.74 million, respectively, representing 9.81%, 7.33%, 7.66%, 6.66% and 7.18% of our revenue from direct-to-consumer channels, respectively. We also absorb the costs of return shipping fees. Increases in the returns of our products may increase our operating costs. For certain payment methods, including credit and debit cards, we pay bank interchange and other fees, although we may receive cashback on certain transactions. In June 2023, for our Mamaearth brand alone, we had over 21,000 instances of products returned to origin in our direct-to-consumer channels, and as a result, we incurred total freight costs (excluding goods and services tax) of ₹1.61 million, which amounted to average freight costs (excluding goods and services tax) of ₹76.17 for every instance of product returned by customers in our direct-to-consumer channels. These fees may increase over time, which would increase our operating costs. We use various third parties and payment gateways to provide payment processing services, including the processing of credit and debit cards. The suspension or termination of such payment gateways may disrupt our sales and business operations.

We are required to comply with payment card network operating rules, which are set and interpreted by the payment card networks for the third-party payment processors. The payment card networks could adopt new operating rules or interpret or re-interpret existing rules, as revised by regulatory bodies such as the Reserve Bank of India ("**RBI**") from time to time, in ways that might prohibit us from providing certain services to some consumers, be costly to implement, or difficult to follow. While we have not faced any past instances of fines, indemnities or higher transaction fees arising from RBI rules related to payment card networks, our failure to comply with such rules in the future may render us liable for fines, indemnities or higher transaction fees, or result in us losing our ability to accept credit and debit card payments or other types of online payments. Occurrences of such events could adversely affect our business, financial condition, cash flows and results of operations.

## *33.* There is outstanding litigation pending against us and our Subsidiaries which, if determined adversely, could affect our business, results of operations, cash flows and financial condition.

In the ordinary course of business, we, our Promoter, our Directors, and our Subsidiaries are involved in certain legal proceedings, at different levels of adjudication before various courts, tribunals and statutory, regulatory and other judicial authorities in India and abroad, and, which if decided against us, could adversely affect our reputation, business, results of operations, cash flows and financial condition. For instance, R S M General Trading LLC, one of our former distributors has filed a suit against our Company before the Dubai court, alleging breach of the distribution agreement entered into with them, and seeking damages amounting to AED 45 million, along with interest. We cannot assure you that the currently outstanding legal proceedings will be decided favourably or that no further liability will arise from these claims in the future. The amounts claimed in these proceedings have been disclosed to the extent ascertainable and include amounts claimed jointly and severally.

For details, see "*Outstanding Litigation and Material Developments*" on page 356. Brief details of material outstanding litigation that have been initiated by and against us, our Promoter, our Directors and Subsidiaries is set forth below:

Name of Entity	Criminal proceedings	proceedings	Statutory or regulatory proceedings	Disciplinary actions by the SEBI or Stock Exchanges against our Promoters	litigations	Aggregate amount involved (₹ in million)*	
Company							
By the Company	2	Nil	Nil	Nil	3	20.00	
Against the Company	Nil	2	**Nil	Nil	2	1,007.38^	
Directors #	Directors #						

<sup>&</sup>lt;sup>2</sup> Products returned to origin refer to products returned to us due to technical reasons such as incorrect address, unavailability of consumer and consumer not accepting delivery.

Name of Entity	Criminal proceedings	Tax proceedings	Statutory or regulatory proceedings	Disciplinary actions by the SEBI or Stock Exchanges against our Promoters		Aggregate amount involved (₹ in million)*
By the Directors	Nil	Nil	Nil	Nil	Nil	Nil
Against the Directors	Nil	Nil	**Nil	Nil	Nil	Nil
Promoters		1	1			
By the Promoters	Nil	Nil	Nil	Nil	Nil	Nil
Against the Promoters	Nil	Nil	**Nil	Nil	1	1,001.25^
Subsidiaries		1	1			
By the Subsidiary(ies)	2	Nil	Nil	Nil	1	Nil
Against the Subsidiary(ies)	Nil	2	Nil	Nil	Nil	1,010.08^

t Other than the Directors who are Promoters of our Company

\* To the extent quantifiable.

\*\* Excluding 38 notices received by our Company, Directors, and/or Promoters from relevant authorities of the central and different state legal metrology departments. For details of such notices, see "Outstanding Litigation and Material Developments - Litigation Involving Our Company", "Outstanding Litigation and Material Developments - Litigation Involving Our Promoters", and "Outstanding Litigation and Material Developments - Litigation Involving Our Directors" on pages 356, 358 and 359, respectively.

For the civil matter involving our Company, our Promoters, our subsidiary, Honasa Consumer General Trading LLC and R S M General Trading for which the claim amount is AED 45 million, the amount involved has been disclosed assuming exchange rate of ₹22.25. For details, see "Outstanding Litigation and Material Developments - Litigation Involving Our Company", "Outstanding Litigation and Material Developments -Litigation Involving Our Promoters", and "Outstanding Litigation and Material Developments - Litigation Involving Our Directors", "Outstanding Litigation and Material Developments - Litigation Involving Our Promoters", and "Outstanding Litigation and Material Developments -Litigation and Material Developments - Litigation Involving Our Promoters", and "Outstanding Litigation and Material Developments - Litigation Involving Our Subsidiaries" on pages 356, 358, 359 and 359, respectively.

If any new developments arise, such as a change in Indian law or rulings against us by appellate courts or tribunals, we may need to make provisions in our financial statements that could increase our expenses and current liabilities. An adverse decision in any of these proceedings may have an adverse effect on our business, results of operations, cash flows and financial condition.

# 34. The audit report on our Special Purpose Ind AS Standalone Financial Statements as at and for the Financial Year 2021 contains an emphasis of matter paragraph and the annexure to auditor's report on the Indian GAAP financial statements as at and for the Financial Year 2021 included certain qualifications on matters pertaining to Companies (Auditor's Report) Order, 2016.

The auditors report on our Special Purpose Ind AS standalone financial statements as at and for the Financial Year 2021 contains an emphasis of matter paragraph:

#### Emphasis of matter – Basis of preparation and restriction of use

The Auditor draws attention to a note to the Special Purpose Ind AS standalone financial statements, which describes the basis of preparation of such financial statements, which states that such financial statements have been prepared to comply with an e-mail dated June 24, 2022 received from the BRLMs confirming that we should prepare these financial statements in accordance with Ind AS and that these are required based on an email dated October 28, 2021 from SEBI to the Association of Investment Bankers of India. We cannot assure you that our audit reports for any future fiscal periods will not contain qualifications, emphasis of matters or other observations which affect our results of operations in such future periods. For further details, see "*Restated Ind AS Summary Statements*" beginning on page 220.

Pursuant to the Companies (Indian Accounting Standard) Second Amendment Rules, 2015, the Group voluntarily adopted March 31, 2022 as reporting date for first time adoption of Indian Accounting Standard (Ind-AS) - notified under the Companies (Indian Accounting Standards) Rules, 2015 (as amended from time to time) and consequently April 1, 2020 as the transition date for preparation of its statutory financial statements as at and for the year ended March 31, 2022. The financial statements as at and for the year ended March 31, 2022, were the first financial statements, prepared in accordance with Ind-AS. Up to the financial year ended March 31, 2021, the Company prepared its financial statements in accordance with accounting standards notified under the section 133 of the Companies Act 2013, read together with paragraph 7 of the Companies (Accounts) Rules, 2014 ("Indian GAAP") due to which the Special Purpose Ind AS standalone financial statements were prepared as per E-mail dated June 24, 2022 received from Book Running Lead Managers, which stated that the Company should prepare financial statements in accordance with Indian Accounting Standards (Ind AS) and that these financial statements are required for all the three years including stub period, based on email dated October 28, 2021 from Securities and Exchange Board of India ("SEBI") to Association of Investment Bankers of India ("SEBI Letter").

Hence, the auditors included an emphasis of matter paragraph on basis of preparation of the Special Purpose Ind AS standalone financial statements which states that the Special Purpose Ind AS standalone financial statements have been prepared to comply with SEBI Letter and are not general purpose financial statements and not the statutory financial statements under the Companies Act, 2013. Accordingly, the Special Purpose Ind AS standalone financial statements may not be suitable for any other purpose and this report should not be used, referred to or distributed for any other purpose.

The annexure to auditors' report on our Indian GAAP financial statements for the year ended March 31, 2021 issued under the Companies (Auditor's Report) Order, 2016 issued by the Central Government of India in terms of sub section (11) of section 143 of the Companies Act included a qualification which did not require any adjustments. The qualification stated that "undisputed statutory dues including provident fund, employees' state insurance, income-tax, duty of customs, goods and services tax, cess and other material statutory dues have generally been regularly deposited with the appropriate authorities though there have been slight delays in remittance of withholding taxes in few cases". For further details, see "Restated Ind AS Summary Statements" beginning on page 220.

#### 35. In this Red Herring Prospectus, we have compared consolidated financial information as of and for the year ended March 31, 2022 and March 31, 2023 with our standalone financial information as of and for the year ended March 31, 2021, and consolidated financial information for the three months period ended June 30, 2022 and June 30, 2023. These periods are not comparable to each other.

Prior to December 24, 2021, we did not have any subsidiaries. On December 24, 2021, we acquired a 74.32% shareholding in Just4Kids, which was pursuant to a share purchase and share subscription agreement entered into on December 22, 2021. Our shareholding in Just4Kids as of March 31, 2022 was 74.32%. On March 16, 2022, we acquired a 100.00% shareholding in BBlunt. Our shareholding in BBlunt as of March 31, 2022 was 70.00%. As a result, our audited, consolidated statement of profit and loss for the year ended March 31, 2022 consolidates the operations of Just4Kids for the period December 24, 2021 to March 31, 2022 and the operations of BBlunt for the period March 16, 2022 to March 31, 2022. In addition, our audited, consolidated balance sheet as of March 31, 2022 consolidates the assets and liabilities of Just4Kids and BBlunt as of March 31, 2023, our shareholding in Just4Kids and BBlunt, was 77.19% and 100.00%, respectively. Thus, our audited, consolidated statement of profit and loss for the year ended March 31, 2023, our shareholding in Just4Kids and BBlunt, was 77.19% and 100.00%, respectively. Thus, our audited, consolidated statement of profit and loss for the year ended March 31, 2023 consolidates the operations of Just4Kids and BBlunt, for the Financial Year 2023, and our audited, consolidated balance sheet as of March 31, 2023 consolidates the assets and liabilities of Just4Kids and BBlunt, so f March 31, 2023.

Further, on April 6, 2022, we acquired a 65.49% shareholding in Fusion Cosmeceutics Private Limited. Our shareholding in Fusion Cosmeceutics Private Limited was 100.00% as of March 31, 2023. On June 23, 2022, we incorporated and held a 100.00% shareholding in Honasa Consumer General Trading L.L.C. Our shareholding in Honasa Consumer General Trading L.L.C. was 100.00% as of March 31, 2023. As a result, our audited, consolidated statement of profit and loss for the year ended March 31, 2023 consolidates the operations of Fusion Cosmeceutics Private Limited for the period April 7, 2022 to March 31, 2023 and the operations of Honasa Consumer General Trading L.L.C. for the period June 23, 2022 to March 31, 2023.

Consolidated and unconsolidated financial statements and information are not comparable. As a result, our audited, consolidated financial statements for the year ended March 31, 2022 and March 31, 2023 are not comparable with prior period standalone financial statements and consolidated financial statements for the three months period ended June 30, 2022 and June 30, 2023. Further, our consolidated financial statements for the three months period ended June 30, 2022 and June 30, 2023 are not indicative of full year financial results.

## 36. We rely on our information technology systems in managing our supply chain, logistics and other integral parts of our business. Any failure in our information technology systems could adversely affect our financial condition, cash flows and results of operations.

Our information technology systems are of paramount importance to our business. We have built our proprietary technological platforms that are integrated across our brands with the flexibility to customize based on the requirements of each brand. For further details, see "*Our Business — Description of Our Business — Technology*" on page 174. We also rely on certain third parties for some of our technological infrastructure. While we have not experienced any material failure in our information technology systems], any failure in our information technology systems or those of our service providers could result in business interruption, adversely impacting our reputation and weakening of our competitive position and could have an adverse effect on our financial condition, cash flows and results of operations.

The software underlying our application and website may contain undetected errors or vulnerabilities, some of which may only be discovered after the code has been released. Our software and the third-party software that we incorporate into our platform may also be subject to errors or vulnerabilities. Any errors or vulnerabilities discovered in our code or from thirdparty software after release could result in negative publicity, a loss of users or loss of revenue, and access or other performance issues. Such vulnerabilities could also be exploited in a malicious manner and may result in exposure of data of users on our platform, or otherwise result in a security breach or other security incident. We may need to expend significant financial and development resources to analyze, correct, eliminate, or work around errors or defects or to address and eliminate vulnerabilities. Any failure to timely and effectively resolve any such errors, defects, or vulnerabilities could adversely affect our business, reputation, brand, financial condition, cash flows and results of operations. We have limited control over the operational security or data security of any of these third-party providers. Our third-party providers, including our cloud computing providers and our payment processing partners, may be subject to intrusions, computer viruses, denial-of-service attacks, sabotage, acts of vandalism, acts of terrorism, and other misconduct. They are vulnerable to damage or interruption from power loss, telecommunications failures, fires, floods, earthquakes, hurricanes, tornadoes, and similar events, and they may be subject to financial, legal, regulatory, and labor issues, each of which may impose additional costs or requirements on us.

### 37. Our warehousing operations are being conducted on premises that have been taken on lease. Any difficulty in seeking renewal or extension of such lease terms may cause disruption in our operations.

As of June 30, 2023, our integrated supply chain comprised of 13 warehouses spread across seven districts in India. Of these 13 warehouses, three warehouses are directly managed by us while management of the remaining 10 are outsourced to third-party partners. Our warehousing premises on which we operate are taken on lease or leave and license agreements with various third parties. We also enter into third party warehousing agreements. We may enter into such transactions with third parties in the future too. We may not be able to successfully extend or renew such leases upon expiration of the current term on commercially reasonable terms or at all, and may therefore be forced to relocate our affected operations. This could disrupt our operations and result in relocation expenses, which could adversely affect our business, financial condition, cash flows and results of operations. In addition, we may not be able to locate desirable alternative sites for our operations as our business continues to grow or our leases near their expiry, and failure in relocating our affected operations could adversely affect our business and operations. Further, there are risks associated with disputes relating to the property that may also lead to business disruptions. See also, "*Our Business – Description of our Business – Our Capabilities – Supply Chain and Logistics*" on page 172.

Any adverse impact on the title, ownership rights, development rights of the owners from whose premises we operate or breach of the contractual terms of such leave and license agreements, or any inability to renew the said leases or leave and license agreements on terms acceptable to us, may adversely affect our business, financial condition, cash flows and results of operation.

## 38. Environmental, health, employee and safety laws and regulations may expose us to liability and result in an increase of our costs and a decrease in our profits.

Environmental laws in India have been increasing in stringency and it is possible that they will become significantly more stringent in the future. Operating facilities, such as those of our contract manufacturers that manufacture hair care, skincare and beauty care products, entail an inherent risk of environmental damage, and our contract manufacturers may incur liabilities in the future arising from the discharge of pollutants into the environment or their waste disposal or hazardous material handling practices. If any of the manufacturing facilities are shut down, our contract manufacturers may continue to incur costs in complying with environmental regulations, appealing any decision to close those facilities, increasing production levels at operational facilities and paying labor and other costs, while not generating any revenues or products from such facilities. As a result, our overall operation expenses may increase and our profits may decrease.

Our operations, such as our warehousing and manufacturing activities pursuant to arrangements entered into with our workers, contract manufacturers and third party service providers, are subject to extensive laws and government regulations, including in relation to safety, health and environmental protection. We, as well as such contract manufacturers and service providers, are also subject to the laws and regulations governing relationships with employees in areas such as minimum wages, maximum working hours, overtime, working conditions, hiring and termination of employees, contract labour, work permits, maintenance of regulatory and statutory records and making periodic payments. See "*Key Regulations and Policies in India*" on page 182. We and such service providers may fail to comply with such regulations, which could lead to enforced shutdowns and other sanctions imposed by the relevant authorities. We and such contract manufacturers, service providers may become involved or liable in litigation or other proceedings, incur increased costs or penalties, have our approvals and permits revoked or suffer a disruption in our operations, any of which could adversely affect our business, financial condition, cash flows and regulations in the past, we cannot assure you that we will continue to be compliant with all the relevant environmental, health, employee and safety laws and regulations in the past, we cannot assure you that we will continue to be compliant with all the relevant environmental, health, employee and safety laws and regulations in the future, which could adversely affect our business, financial condition, cash flows and regulations in the past, so cannot assure you that we will continue to be compliant with all the relevant environmental, health, employee and safety laws and regulations in the future, which could adversely affect our business, financial condition, cash flows and results of operations.

# 39. Our business depends upon the user behavior, growth of online commerce industry in India and continued acceptance of digital platforms. If the online commerce industry in India and in particular the online market for beauty and fashion products does not further develop and grow, our business, results of operations, financial condition, cash flows and prospects could be adversely affected.

Factors applicable to our industry that might prevent potential consumers from purchasing products from direct to consumer platforms (such as our websites or mobile applications) or e-commerce platforms though which we sell our products include:

- concerns about delayed shipments or the inconvenience and cost of returning or exchanging items purchased online;
- concerns about the security of online transactions and the privacy of personal information; and
- usability, functionality and features of online platforms.

Although we derive a significant proportion of our sales through offline channels, our revenues depend substantially on the receptiveness of Indian consumers to the internet as a way to conduct commerce, purchase goods and services, and carry out financial transactions. If the online commerce industry in India and in particular the online market for beauty and fashion products does not further develop and grow, our business, results of operations, financial condition, cash flows and prospects could be adversely affected. For our online revenue base to grow, consumers, sellers and suppliers must continue to adopt new and alternative ways of conducting commerce, purchase goods and services and exchanging information, such as through the internet and mobile devices, and we must hence effectively respond to changing consumer behavior on such digital platforms. Furthermore, we are exposed to the inherent risks affiliated with the online commerce industry. This includes logistics risks that require us to ensure the timely and reliable delivery of products. Additionally, heightened discounting practices across the market, while fostering demand, may erode our profit margins. With a large array of alternative product selections available on online platforms, we are also exposed to the risk of customer attrition and may be required to formulate strategies aligned with shifting consumer preferences.

As the development of e-commerce is dynamic and subject to risk of rapid disruption driven by technology innovations, we must continuously innovate to overcome the fact that potential consumers are presented with an increasingly large number of options to choose from. Such potential growth is dependent on the overall internet penetration in India which despite recent growth, is still relatively low as compared to certain developed countries. We cannot assure you that a more technologically-sophisticated and reliable fixed telecommunications network or internet infrastructure will develop that would further facilitate growth of online e-commerce in India. Should the telecommunications operators not sustain or invest in expanding and upgrading the telecommunications infrastructure in India, it may impact the of e-commerce sector adversely. In addition, the growth of the e-commerce sector may be affected by changes in and the evolving nature of government regulation.

## 40. Our culture and values have been critical to our success and if we cannot maintain this culture and our values as we grow, our business and reputation could be adversely affected.

We believe that our culture and values have been critical to our success. We may face a number of challenges that may affect our ability to sustain our corporate culture and values, including a potential failure to attract and retain employees who embrace and further our culture and values, any expansion into additional markets and competitive pressures that may divert us from our priorities, vision and integration of new personnel.

While we aim to build a fair, admired, compliant and performing culture with regular education and training to employees, including zero tolerance of any violations around our code of conduct (including on the prevention of sexual harassment), there could be violations which could affect our reputation and impact our cultural fabric. Any unethical or illegal employee actions and behaviour may harm our reputation and possibly expose us to sanctions or penalties. Employee misconduct, fraud or error could harm us by impairing our ability to attract and retain consumers and we may be subject to significant legal liability and reputational harm. If we are not able to maintain our culture and values as we continue to grow, our business, financial condition, cash flows and results of operations could be adversely affected.

#### 41. We may not be successful in implementing our business strategies.

The success of our business will depend greatly on our ability to effectively implement our growth strategies. For further details on our strategies, see "*Our Business — Our Strategies*" on page 165. There can be no assurance that we will be able to successfully execute our strategies, which may adversely affect our business, financial condition, cash flows and results of operations.

We expect our strategies to place significant demands on our management and other resources and require us to continue developing and improving our operational, financial and other internal controls. Our inability to manage our business and strategies could have an adverse effect on our business, financial condition, cash flows and profitability.

## 42. We have contingent liabilities and our financial condition could be adversely affected if these contingent liabilities materialize.

As at June 30, 2023, our contingent liabilities are set forth in the table below, as per Ind AS 37:

Nature of Contingent Liebility	As at June 30, 2023
Nature of Contingent Liability	(₹ in millions)
Claims against the Group not acknowledged as debts	-
Bank guarantee	201.99
Disputed statutory demands pending before the Appellate Authorities	8.83

Notes:

- (1) We have certain disputes, lawsuits and claims, which arise in from time to time in the ordinary course of business. We believe these matters are not expected to have a material impact on the Restated Ind AS Summary Statements.
- (2) RSM General Trading LLC ('RSM'), an overseas distributor of the Company has filed a case against the Company during the Financial Year 2023 on the ground that the Distributorship Agreement between RSM and the Company has been terminated illegally by the Company without complying with provisions of the Distributorship Agreement and RSM has claimed damages to the tune of AED 45,000,000 (equivalent to ₹1,001.25 million) citing various reasons such as loss of future business opportunities, moral damage, recovery towards damaged inventory etc. The matter is in the court of UAE for hearing. The management, based on litigating counsel's legal confirmation, is of the view that there are no merits in the aforesaid case and is hopeful of a favourable decision. Accordingly, no provision has been made in this regard against the claim as at March 31, 2023 and June 30, 2023.
- (3) Includes Bank Guarantees issued in favour of Hewlett Packard Financial Services (India) Pvt Ltd against laptops taken on lease amounting to ₹48.79 million as at June 30, 2023 (June 30, 2022: ₹31.20 million; March 31, 2023: ₹48.79 million; March 31, 2022: ₹31.20 million and March 31, 2021: ₹14.27 million), performance guarantees issued in favour of The Deputy General Manager Canteen Stores Department amounting to ₹153.20 million as at June 30, 2023 (June 30, 2022: ₹63.40 million; March 31, 2023: ₹153.20 million; March 31, 2022: ₹33.40 million and March 31, 2021: Nil), performance guarantees issued in favour of TLG India Pvt. Ltd. Nil as at June 30, 2023 (June 30, 2022: ₹175 million; March 31, 2023: Nil; March 31, 2022: ₹214.80 million and March 31, 2021: Nil)
- (4) Represents demands raised by income tax and service tax authorities pending before appellate authorities.

We cannot assure you that we will not incur similar or increased levels of contingent liabilities in the future. If any of these contingent liabilities materialize, our financial condition, cash flows and results of operation may be adversely affected.

#### 43. We may require additional financing in the form of debt or equity to meet our business requirements.

Although our Company has no outstanding loan amounts, except bank guarantees and overdraft facility as of the date of this Red Herring Prospectus, in order to meet our business requirements (including to undertake growth), we may require loans from banks and financial institutions or the sale or issue of equity or debt securities in private or public offerings. In the event that we incur debt in the future, our interest payment obligations will increase, and we may be subject to additional conditions from lenders, who could place restrictions on how we operate our business and result in reduced cash flows. If we decide to issue equity, the ownership interest of our existing shareholders will be diluted. We cannot provide any assurance that we will be able to raise adequate financing on acceptable terms, in a timely manner or at all. Our failure to obtain sufficient financing could result in a lack of cash flow to meet our operating requirements and, therefore, have an adverse effect on our business, results of operations, cash flows and financial condition. Additionally, our Company has also provided a security free intercorporate loan to our Subsidiary, Fusion of ₹50 million.

## 44. We may not be sufficiently protected or insured for certain losses that we may incur or claims that we may face against us.

Our insurance may not be adequate to cover our claims or may not be available to the extent we expect. We maintain insurance coverage under various insurance policies such as burglary policy, corporate cover policy, combined general liability insurance, standard fire and special perils policy, group active health policy, cyber security policy, marine open export declaration policy, marine open import declaration policy and directors, and officers' policy.

In such event, our insurance policies do not cover all risks and are subject to exclusions and deductibles and so, may not protect us from liability for damages. These may lead to financial liability and other adverse consequences. As of June 30 2023, our property, plant and equipment, and inventories were ₹131.77 million and ₹1,413.57 million, constituting 1.26% and 13.49% of our total assets, respectively, and the insurance coverage on such property, plant and equipment, and inventories were ₹131.77 million, respectively, or 100.00% and 100.00% of our property, plant and equipment, and equipment, and inventories, respectively. For details, see "*Our Business — Description of Our Business — Insurance*" on page 180.

## 45. We require certain approvals and licenses in the ordinary course of business, and the failure to obtain or retain them in a timely manner or at all may adversely affect our operations.

We require certain approvals, licenses, registrations and permissions for operating our business. While we have obtained a significant number of approvals, licenses, registrations and permits from the relevant authorities, we are in the process of applying for certain licenses and registrations which are required to be obtained, such as, professional tax registrations for certain states, registrations under the state shops and establishments act or municipal corporation acts for shops and establishments registration and trade licenses, respectively, in respect of certain EBOs and warehouses. In addition, some of our approvals, licenses, registrations or permissions may have expired, for which we may have either made or are in the process of making an application for obtaining the approval or its renewal. The date of expiry/ date of renewal of the material approvals required to be obtained by our Company is provided below:

S. No.	Name of the approval	Date of expiry
1.	Trade license for our warehouse in Bangalore	March 31, 2024
2.	Trade license for our warehouse in Bharthal	March 31, 2024
3.	FSSAI state license for our warehouse in Bharthal	September 7, 2024
4.	FSSAI state license for our warehouse in Pataudi	January 1, 2025
5.	FSSAI central license	February 8, 2025

In addition, our Company would in due course be required to apply for renewal of certain material approvals (including the registration of establishment under the respective state shops and establishment acts, trade licenses including provisional trade licenses, under the respective municipal corporation acts for our EBOs, as applicable) which are subject to periodic renewals, as and when such material approvals expire. For further details, please see "*Government and Other Approvals*" on page 362 of the DRHP. If we fail to obtain, renew, maintain or retain any of the required permits, approvals or licenses, including those set out above, in a timely manner or at all, we could be subject to penalties by the relevant regulatory authorities, including withdrawal of the relevant approval and may cease to be permitted to operate our business or the concerned business operation, which may disrupt our operations and delay or prevent our expansion plans. While our Company has not been subjected to such an instance of withdrawal of the approval as on the date of this Red Herring Prospectus, such occurrences could adversely affect our business, financial condition, results of operations and cash flows.

Further, we have made and are in the process of making applications to relevant authorities for updating the name of our Company in current registrations and approvals, pursuant to the conversion of our Company into a public company. Also, we are in the process of making applications to relevant authorities updating the address of Corporate Office of our Company in current registrations and approvals, pursuant to change in the Corporate Office of our Company. Furthermore, our government approvals and licenses are subject to numerous conditions, some of which are onerous and require us to make substantial expenditure. If we fail to comply or a regulator claims we have not complied with these conditions, our business, prospects, financial condition, cash flows and results of operations may be adversely affected. For further details, see "Government and Other Approvals" on page 362. Additionally, unfavorable changes in or interpretations of existing laws, or the promulgation of new laws, governing our business and operations, including in the telecom and e-commerce sectors in India, in the future could require us to obtain additional licenses, registrations and permissions. We cannot assure you that we will be able to obtain such additional licenses, registrations or permissions in the future, and our inability to do so could adversely affect our business, financial condition, results of operations and cash flows.

## 46. Our online marketing listings or reviews may constitute internet advertisement, which subjects us to laws, rules and regulations applicable to advertising.

We advertise our products on online and offline mediums, such as social media, print and television. Indian and international advertising laws, rules and regulations require advertisers, advertising operators and advertising distributors to ensure that the content of the advertisements they prepare or distribute is fair and accurate, is not false or misleading and is in compliance with applicable law. Violation of these laws, rules or regulations may result in, amongst other things, penalties and/or fines for issuing misleading advertisements, including fines, confiscation of advertising costs, orders to cease dissemination of the advertisements and orders to issue a corrective advertisement to neutralize the effect of advertising industry in India, we receive from time to time recommendations from the ASCI in relation to some of our advertising content to the ASCI Guidelines relating to marketing and advertising campaigns, which include guidelines targeted at ensuring truthful and honest representations, fairness in complaints to the ASCI in respect of our advertisements. Complying with these requirements or recommendations may reduce the attractiveness of our platform, and any penalties or fines for any failure to comply may increase our costs. Such occurrences could adversely affect our business, financial condition, cash flows and results of operations.

In addition, for advertising content related to specific types of products and services, advertisers, advertising operators and advertising distributors must confirm that the advertisers have obtained the requisite government approvals, including the advertiser's operating qualifications, proof of quality inspection of the advertised products and services, and, with respect to certain industries, government approval of the content of the advertisement and filing with the local authorities. In certain cases, applicable guidelines (such as the Guidelines for Influencer Advertising on Digital Media, 2021 ("**Digital Media Guidelines**") and ASCI guidelines) require that content created by influencers should carry a disclosure label identifying their posts as advertisements. Additionally, pursuant to the Digital Media Guidelines, the influencer must have labels on the advertisements inter alia 'ad', 'sponsored collaboration', 'partnership'. Such responsibility of disclosure in terms of the

Digital Media Guidelines is on our Company and also the influencer. While we have not been in contravention of the applicable media guidelines in the past, including the Digital Media Guidelines, we cannot assure you that we will not be in contravention of such media guidelines in the future. Pursuant to the internet laws in India, we are required to take steps to moderate the content displayed on our apps and websites, such as reviews and images posted by consumers or influencers. These requirements entail considerable resources and time, and could significantly affect the operation of our business, while at the same time also exposing us to increased liability under the relevant laws, rules and regulations. The costs associated with complying with these applicable laws, rules and regulations, including any penalties or fines, could adversely affect our business, financial condition, cash flows and results of operations.

## 47. We track certain operational and key business metrics with internal systems and tools. Certain of our operational metrics are subject to inherent challenges in measurement which may adversely affect our business and reputation.

We track certain operational and key business metrics with internal systems and tools and which may differ from estimates or similar metrics published by third parties due to differences in sources, methodologies, or the assumptions on which we rely. Our methodologies for tracking these metrics may change over time, which could result in unexpected changes to our metrics, including the metrics we publicly disclose. If the internal systems and tools we use to track these metrics undercount or over count performance or contain algorithmic or other technical errors, the data we report may not be accurate.

Further, these (and other non-GAAP metrics presented in this Red Herring Prospectus, such as Net Worth, NAV per Equity Share, Gross Profit, Gross Profit Margin/ Gross Margin, EBITDA, EBITDA margin, Adjusted EBITDA, Adjusted EBITDA Margin, working capital days of sale, invested capital in business, and cost of goods sold) are supplemental measure of our performance and liquidity that is not required by, or presented in accordance with, Ind AS, Indian GAAP, IFRS or US GAAP. Further, these metrics are not a measurement of our financial performance or liquidity under Ind AS, Indian GAAP, IFRS or US GAAP and should not be considered in isolation or construed as an alternative to cash flows, profit/(loss) for the period/year or any other measure of financial performance or as an indicator of our operating performance, liquidity, profitability or cash flows generated by operating, investing or financing activities derived in accordance with Ind AS, Indian GAAP, IFRS or US GAAP. Although these non-GAAP metrics are not a measure of performance calculated in accordance with applicable accounting standards, our management believes that they are useful to an investor in evaluating us, as these metrics are widely used measured to evaluate an entity's operating performance. In addition, these are not standardised terms, hence a direct comparison of these measures between companies may not be possible. Other companies may calculate these measures differently from us, limiting its usefulness as a comparative measure. If our operating metrics are not accurate representations of our business, if investors do not perceive our operating metrics to be accurate, or if we discover material inaccuracies with respect to these figures, we expect that our business, reputation, financial condition, results of operations and cash flows would be adversely affected. For further details, see "Our Business" and "Management's Discussion and Analysis of Financial Condition and Results of Operations" on pages 154 and 390, respectively.

#### 48. We do not own our Registered and Corporate Offices.

As of June 30, 2023, all of our offices, including our Registered and Corporate Offices situated at Unit No. 404, 4th Floor, City Center, Plot No. 5, Sector – 12, Dwarka – South West Delhi, New Delhi – 110 075, India and at 10<sup>th</sup> & 11<sup>th</sup> Floor, Capital Cyberscape, Ullahwas, Sector 59, Gurugram 122 102, Haryana, India, respectively and other key properties to our business are located on leased premises. For further details, see "*Our Business – Description of Our Business – Properties*" on page 181.

We cannot assure you that we will be able to renew our leases in the future, on commercially acceptable terms or at all. We also cannot assure you that, if required to vacate our current premises, we would be able to obtain alternative arrangements for the premises, on commercially acceptable terms or at all. Relocation of our business operations may disrupt our operations and entail substantial costs, which could have an adverse effect on our business, prospects, results of operations and financial condition. Further, the lease deeds for our properties may not be adequately registered or stamped and consequently, may not be accepted as evidence in a court of law and we may be required to pay penalties for inadequate stamp duty or registration.

## 49. Our Promoters, Directors and Key Management Personnel may have interests other than reimbursement of expenses incurred and receipt of remuneration or benefits from our Company. A Nominee Director is interested in an entity which invests in businesses similar to ours.

Certain of our Promoters, Directors and Key Management Personnel are interested in us, in addition to regular remuneration or benefits and reimbursement of expenses, to the extent of their shareholding, direct and indirect, and our stock options and benefits arising therefrom. Our Promoters are also interested in us to the extent of their shareholding in us and any benefits arising therefrom. Our Promoters do not have any material interest in other entities (including our Subsidiaries) which are in businesses similar to ours (including certain of our Subsidiaries). However, one of our shareholders which is a private equity investor and has a Nominee Director on our Board, is engaged in the business of investing in other entities and may have financial interests in such other entities which are in businesses similar to ours. We, however believe, that this is unlikely to result in a conflict of interest with us because such shareholder's interests in our Company is purely financial in nature.

# 50. This Red Herring Prospectus contains information from third parties, including an industry report prepared by an independent third-party research agency, RedSeer Management Consulting Private Limited (RedSeer), which we have commissioned and paid for purposes of confirming our understanding of the industry exclusively in connection with the Offer.

The industry and market information contained in this Red Herring Prospectus includes information derived from an industry report prepared by RedSeer Management Consulting Private Limited (the "**RedSeer Report**") titled "*Report on Beauty and Personal Care Market in India*" and dated October 7, 2023. The RedSeer Report has been commissioned and paid for by us for the purposes of confirming our understanding of the industry exclusively in connection with the Offer. We officially engaged RedSeer in connection with the preparation of the RedSeer Report pursuant to the engagement letters dated July 7, 2022, August 11, 2023 and August 29, 2023. The RedSeer Report uses certain methodologies for market sizing and forecasting, and may include numbers relating to our Company that differ from those we record internally. Given the scope and extent of the RedSeer Report, disclosures herein are limited to certain excerpts and the RedSeer Report has not been reproduced in its entirety in this Red Herring Prospectus. Accordingly, investors should read the industry-related disclosure in this Red Herring Prospectus in this context. Neither our Company, the Selling Shareholders nor the BRLMs are related to RedSeer. Further, we have also commissioned third-party research agencies, Crownit and NielsenIQ, to conduct consumer market research studies. For details, see "*Our Business*" on page 154.

Industry sources and publications are also prepared based on information as of specific dates. Industry sources and publications may also base their information on estimates, projections, forecasts and assumptions that may prove to be incorrect. Due to possibly flawed or ineffective collection methods or discrepancies between published information and market practice and other problems, the statistics herein may be inaccurate or may not be comparable to statistics produced for other economies and should not be unduly relied upon. Further, we cannot assure you that they are stated or compiled on the same basis or with the same degree of accuracy as may be the case elsewhere. Statements from third parties that involve estimates are subject to change, and actual amounts may differ materially from those included in this Red Herring Prospectus. Accordingly, investors should not place undue reliance on, or base their investment decision solely on this information.

## 51. We have entered into, and will continue to enter into related party transactions. We cannot assure you that such transactions, individuals or in the aggregate, will not have an adverse effect on our business, financial condition, cash flows and results of operations.

We have entered into various related party transactions, which arithmetically aggregated to an absolute total amount (postelimination) of ₹47.98 million, representing 0.32% of our total revenue from operations during the Financial Year 2023, and to ₹15.80 million, representing 0.34% of our total revenue from operations during the three months period ended June 30, 2023. For further details of the related party transactions, see "*Other Financial Information* — *Related Party Transactions*" on page 313.

While we believe that all our related party transactions have been conducted on an arm's length basis, we cannot assure you that we could not have achieved more favourable terms had such transactions been entered into with unrelated parties. It is possible that we may enter into related party transactions in the future. We cannot assure you that such future transactions, individually or in the aggregate, will not have an adverse effect on our business, financial condition, cash flows and results of operations or that we could not have achieved more favourable terms if such future transactions had not been entered into with related parties. We cannot assure you that our Directors and officers will be able to address such conflicts of interests or others in the future.

#### EXTERNAL RISK FACTORS

#### **Risks Related to India**

### 52. A substantial portion of our business and operations are located in India and as such, we are subject to regulatory, economic, social and political uncertainties in India, many of which are beyond our control.

The Indian economy and capital markets are influenced by economic, political and market conditions in India and globally. We are incorporated in India, and almost all of our business and all of our personnel are located in India. Consequently, our business, cash flows and results of operations will be affected by a number of macroeconomic and demographic factors in India which are beyond our control. In particular, our total income and profitability are strongly correlated to consumer discretionary spending in India, which is influenced by general economic conditions, salaries and employment levels and consumer confidence. Recessionary economic cycles, a protracted economic slowdown, a worsening economy, increased

unemployment, increased energy prices, rising interest rates or other industry-wide cost pressures could also affect consumer behavior and spending for BPC products and lead to a decline in our total income and profitability.

While our results may not necessarily track India's economic growth figures, the Indian economy's performance affects the environment in which we operate. These factors could have an adverse effect on our business, financial condition, cash flows and results of operations.

Any slowdown or perceived slowdown in the Indian economy, or in specific sectors of the Indian economy, could adversely affect our business, results of operations, cash flows and financial condition and the price of the Equity Shares.

## 53. Changing laws, rules and regulations and legal uncertainties, including any adverse application of corporate and tax laws, may adversely affect our business, cash flows, prospects and results of operations.

The regulatory and policy environment in which we operate is evolving and subject to change. Such changes, including the instances mentioned below, may adversely affect our business, cash flows, results of operations and prospects, to the extent that we are unable to suitably respond to and comply with any such changes in applicable law and policy.

For instance, GoI has notified the Finance Act, 2021 ("Finance Act"), which introduced various amendments to the taxation laws in India. Under the Finance Act, in the absence of a specific provision under an agreement, the liability to pay stamp duty in case of sale of securities through stock exchanges will be on the buyer, while in other cases of transfer for consideration through a depository, the onus will be on the transferor. The stamp duty for transfer of securities other than debentures, on a delivery basis is specified at 0.015% and on a non-delivery basis is specified at 0.003% of the consideration amount. Furthermore, the Government of India has announced the Union Budget for Fiscal 2024, pursuant to which the Finance Bill, 2023, introduced various amendments to taxation laws in India. The Finance Bill received assent from the President of India on March 31, 2023, and has been enacted as the Finance Act, 2023. Unfavorable changes in or interpretations of existing, or the promulgation of new, laws, rules and regulations including foreign investment and stamp duty laws governing our business and operations could result in us being deemed to be in contravention of such laws and may require us to apply for additional approvals.

In India, the Supreme Court, in a judgment delivered on 24 August 2017, has held that the right to privacy is a fundamental right. Following this judgment, the Government of India is considering the enactment of the Personal Data Protection Bill, 2022 on personal data protection for implementing organizational and technical measures in processing personal data and lays down norms for cross-border transfer of personal data and to ensure the accountability of entities processing personal data. The enactment of the aforesaid bill may introduce stricter data protection norms for a company such as us and may impact our processes.

Further, the GoI introduced new laws relating to social security, occupational safety, industrial relations and wages namely, the Code on Social Security, 2020 ("**Social Security Code**"), the Occupational Safety, Health and Working Conditions Code, 2020, the Industrial Relations Code, 2020 and the Code on Wages, 2019, which consolidate, subsume and replace numerous existing central labor legislations, were to take effect from April 1, 2021 (collectively, the "**Labour Codes**"). The GoI has deferred the effective date of implementation of the respective Labour Codes, and they shall come into force from such dates as may be notified. Different dates may also be appointed for the coming into force of different provisions of the Labour Codes. While the rules for implementation under these codes have not been finalized, as an immediate consequence, the coming into force of these codes could increase the financial burden on our Company, which may adversely impact our profitability. For instance, under the Social Security Code, a new concept of deemed remuneration has been introduced, such that where an employee receives more than half (or such other percentage as may be notified by the Central Government) of their total remuneration in the form of allowances and other amounts that are not included within the definition of wages under the Social Security Code, the excess amount received shall be deemed as remuneration and accordingly be added to wages for the purposes of the Social Security Code and the compulsory contribution to be made towards the employees' provident fund.

Unfavourable changes in or interpretations of existing, or the promulgation of new, laws, rules and regulations including foreign investment and stamp duty laws governing our business and operations could result in us being deemed to be in contravention of such laws and may require us to apply for additional approvals. We may incur increased costs and other burdens relating to compliance with new requirements, which may also require significant management time and other resources, and any failure to comply may adversely affect our business, cash flows, results of operations and prospects. Uncertainty in the application, interpretation or implementation of any amendment to, or change in, governing law, regulation or policy, including by reason of an absence, or a limited body, of administrative or judicial precedent may be time consuming as well as costly for us to resolve and may impact the viability of our current business or restrict our ability to grow our businesses in the future.

#### 54. A downgrade in ratings of India, may affect the trading price of the Equity Shares.

India's sovereign debt rating could be downgraded due to several factors, including changes in tax or fiscal policy or a decline in India's foreign exchange reserves, all which are outside the control of our Company. Our borrowing costs and our access to the debt capital markets depend significantly on the sovereign credit ratings of India. Any adverse revisions

to India's credit ratings for domestic and overseas debt by international rating agencies may adversely impact our ability to raise additional external financing, and the interest rates and other commercial terms at which such additional financing is available. This could have an adverse effect on our business and future financial performance, our ability to obtain financing for capital expenditures and the trading price of the Equity Shares.

#### 55. Our ability to raise foreign debt may be constrained by Indian law.

As an Indian company, we are subject to exchange controls that regulate borrowing in foreign currencies. Such regulatory restrictions limit our financing sources and could constrain our ability to obtain financings on competitive terms and refinance existing indebtedness. In addition, we cannot assure you that any required regulatory approvals for borrowing in foreign currencies will be granted to us without onerous conditions, or at all. Limitations on raising foreign debt may have an adverse effect on our business growth, financial condition, cash flows and results of operations.

## 56. Under Indian law, foreign investors are subject to investment restrictions that limit our ability to attract foreign investors, which may adversely affect the trading price of the Equity Shares.

Foreign investment in Indian securities is subject to regulation by Indian regulatory authorities. Under foreign exchange regulations which are currently in force in India, transfer of shares between non-residents and residents is freely permitted (subject to compliance with sectoral norms and certain other restrictions) provided they comply with the pricing guidelines and reporting requirements specified under applicable law. Further, unless specifically restricted, foreign investment is freely permitted in all sectors of the Indian economy up to any extent and without any prior approvals, but the foreign investor is required to follow certain prescribed procedures for making such investment. We sell our products on a retail and on a business-to-business basis under the manufacturing model (on a contract manufacturing basis), wholesale trading model and single brand retail. Under the Consolidated FDI Policy, 100% foreign direct investment is permitted in a company engaged in manufacturing, wholesale trading as well as single brand product retail, under the automatic route, subject to certain conditions specified thereunder. In the event of foreign direct investment beyond 51%, an investee entity is also required to comply with certain local sourcing norms as specified in the FEMA Rules and the Consolidated FDI Policy. Further, we may be constrained to limit the distribution channels to wholesale basis only for certain products if manufactured overseas in the future. Our inability to comply with any such conditions may restrict our ability to raise capital in the future or in the ability of foreign investors to purchase Equity Shares.

Further, in accordance with Rule 6(a) of the FEMA Rules and the Foreign Exchange Management (Non-debt Instruments) Amendment Rules, 2020, any investment, subscription, purchase or sale of equity instruments by entities of a country which shares a land border with India or where the beneficial owner of an investment into India is situated in or is a citizen of any such country, will require prior approval of the Government of India. These investment restrictions shall also apply to subscribers of offshore derivative instruments. We cannot assure investors that any required approval from the RBI or any other governmental agency can be obtained on any particular terms and conditions or at all. For further information, see "*Restrictions on Foreign Ownership of Indian Securities*" on page 403. Our ability to raise any foreign capital under the FDI route is therefore constrained by Indian law, which may adversely affect our business, cash flows, financial condition, results of operations and prospects.

#### 57. Financial instability in other countries may cause increased volatility in Indian financial markets.

The Indian market and the Indian economy are influenced by economic and market conditions in other countries, including conditions in the United States, Europe and certain emerging economies in Asia. Financial turmoil in Asia, Russia and elsewhere in the world in recent years has adversely affected the Indian economy. Any worldwide financial instability may cause increased volatility in the Indian financial markets and, directly or indirectly, adversely affect the Indian economy and financial sector and us.

Furthermore, economic developments globally can have a significant impact on India. In particular, the global economy has been negatively impacted by the conflict between Russia and Ukraine. Governments in the United States, United Kingdom, and European Union have imposed sanctions on certain products, industry sectors, and parties in Russia. The conflict could negatively impact regional and global financial markets and economic conditions, and result in global economic uncertainty and increased costs of various commodities, raw materials, energy and transportation. In addition, recent increases in inflation and interest rates globally, including in India, could adversely affect the Indian economy.

In addition, China is one of India's major trading partners and there are rising concerns of a possible slowdown in the Chinese economy as well as a strained relationship with India, which could have an adverse impact on the trade relations between the two countries. The sovereign rating downgrades for Brazil and Russia (and the imposition of sanctions on Russia) have also added to the growth risks for these markets. These factors may also result in a slowdown in India's export growth. Any significant financial disruption could have an adverse effect on our business, financial condition, cash flows and results of operation.

## 58. If inflation rises in India, increased costs may result in a decline in profits and result of operations may be adversely affected.

Inflation rates in India have been volatile in recent years, and such volatility may continue. Increasing inflation in India could cause a rise in the costs of third party suppliers and contract manufacturers, rents, wages, raw materials and other expenses. In recent years, India has experienced consistently high inflation, especially and increasingly so in recent months, which has increased the price of, among other things, our rent, raw materials and wages. Further, while the Government of India has previously initiated economic measures to combat high inflation rates, it is unclear whether these measures will remain in effect, and there can be no assurance that Indian inflation levels will not worsen and rise in the future. If we are unable to increase our revenues sufficiently to offset our increased costs due to inflation, it could have an adverse effect on our business, prospects, financial condition, results of operations and cash flows.

# 59. Significant differences exist between the Indian Accounting Standards (Ind AS) used to prepare our financial information and other accounting principles, such as the United States Generally Accepted Accounting Principles (U.S. GAAP) and the International Financial Reporting Standards (IFRS), which may affect investors' assessments of our Company's financial condition.

Our Restated Ind AS Summary Statements included in this Red Herring Prospectus have been compiled from:

- (a) Audited Ind AS consolidated financial statements of the Group as at and for the year ended March 31, 2023 and March 31, 2022 prepared in accordance with Indian Accounting Standards (Ind-AS) notified under the Companies (Indian Accounting Standards) Rules, 2015 (as amended from time to time) and other accounting principles generally accepted in India, along with the presentation requirements of Division II of Schedule III to the Companies Act, 2013, (Ind-AS compliant Schedule III), as applicable which was approved by the Board of Directors at their meeting held on July 25, 2023 and August 31, 2022, respectively;
- (b) Audited Ind AS interim consolidated financial statements of the Group as at and for the three-month period ended June 30, 2023 and June 30, 2022 prepared in accordance with Ind AS 34 as prescribed under Section 133 of the Act read with Companies (Indian Accounting Standards) Rules 2015, (as amended from time to time) and other accounting principles generally accepted in India, along with the presentation requirements of Division II of Schedule III to the Companies Act, 2013, (Ind-AS compliant Schedule III), which have been approved by the Board of Directors at their meeting held on October 13, 2023;
- (c) Audited Special Purpose Ind AS standalone financial statements of the Company as at and for the year ended March 31, 2021, which were prepared by the Company after taking into the consideration the requirements of the SEBI Letter and prepared after making suitable adjustments to the accounting heads from their Indian GAAP values following accounting policies and accounting policy choices (both mandatory exceptions and optional exemptions availed as per Ind AS 101) consistent with that used at the date of transition to Ind AS (April 1, 2020) and as per the presentation, accounting policies and grouping/classifications, including the revised Schedule III disclosures, pursuant to the SEBI Letter, and were approved by the Board of Directors at their meeting held on December 15, 2022 (the "Special Purpose Ind AS Standalone Financial Statements").

Ind AS differs from accounting principles with which prospective investors may be familiar, such as Indian GAAP, IFRS and U.S. GAAP. Accordingly, the degree to which the Restated Consolidated Financial Information and financial information included in this Red Herring Prospectus, will provide meaningful information is entirely dependent on the reader's level of familiarity with Indian accounting practices. Persons not familiar with Indian accounting practices, Ind AS, the Companies Act and the SEBI ICDR Regulations should limit their reliance on the financial disclosures presented in this Red Herring Prospectus.

#### 60. Our business and activities may be regulated by the Competition Act, 2002 and proceedings may be enforced against us.

The Competition Act, 2002, as amended (the "**Competition Act**") was enacted for the purpose of preventing practices that have or are likely to have an adverse effect on competition in India and has mandated the Competition Commission of India (the "**CCI**") to separate such practices. Under the Competition Act, any arrangement, understanding or action, whether formal or informal, which causes or is likely to cause an appreciable adverse effect on competition is void and attracts substantial penalties.

Further, any agreement among competitors which directly or indirectly involves determination of purchase or sale prices, limits or controls production, or shares the market by way of geographical area or number of consumers in the relevant market is presumed to have an appreciable adverse effect on competition in the relevant market in India and shall be void. Further, the Competition Act prohibits abuse of dominant position by any enterprise.

The combination regulation (merger control) provisions under the Competition Act require that the acquisition of shares, voting rights, assets or control or mergers or amalgamations which exceed any of the prescribed asset and turnover based thresholds shall be mandatorily notified to and pre-approved by the CCI. Further, the CCI has extraterritorial powers and

can investigate any agreements, abusive conduct or combination occurring outside of India if such agreement, conduct or combination has an appreciable adverse effect in India. Any breach of the provisions of the Competition Act by our Company may attract substantial monetary penalties.

The applicability or impact of the provisions of the Competition Act on the agreements entered into by us cannot be predicted with certainty at this stage. However, if we pursue an acquisition driven growth strategy, we may be affected, directly or indirectly, by the application or interpretation of any provision of the Competition Act, any enforcement proceedings initiated by the CCI, any adverse publicity that may be generated due to scrutiny or prosecution by the CCI, or any prohibition or substantial penalties levied under the Competition Act, which would adversely affect our business, results of operations, cash flows and prospects. We are not currently party to any outstanding proceedings initiated by the CCI in relation to non-compliance with the Competition Act. Any enforcement proceedings initiated by the CCI in future, or any adverse publicity that may be generated due to scrutiny or prosecution by the CCI may affect our business, financial condition and results of operations.

#### **Risks Related to the Offer**

## 61. We cannot assure payment of dividends on the Equity Shares in the future and our ability to pay dividends in the future will depend upon future earnings, financial condition, cash flows, working capital requirements, capital expenditures and restrictive covenants of our financing arrangements.

We have a formal dividend policy as on the date of this Red Herring Prospectus. Further, we have not declared dividends on the Equity Shares during the current Financial Year and the last three Financial Years. Our ability to pay dividends in the future will depend upon our future results of operations, financial condition, cash flows, sufficient profitability, working capital requirements and capital expenditure requirements and other factors considered relevant by our directors and shareholders. Our ability to pay dividends may also be restricted under certain financing arrangements that we may enter into. We cannot assure you that we will be able to pay dividends on the Equity Shares at any point in the future. For details, see "*Dividend Policy*" on page 219.

The declaration and payment of dividends will be recommended by the Board of Directors and approved by the Shareholders, at their discretion, subject to the provisions of the Articles of Association and applicable law, including the Companies Act. We may retain all future earnings, if any, for use in the operations and expansion of the business. As a result, we may not declare dividends in the foreseeable future. Any future determination as to the declaration and payment of dividends will be at the discretion of our Board and will depend on factors that our Board deems relevant, including among others, our future earnings, financial condition, cash requirements, business prospects and any other financing arrangements. We cannot assure you that we will be able to pay dividends in the future. Accordingly, realization of a gain on the Shareholders' investments will depend on the appreciation of the price of our Equity Shares. We cannot assure you that our Equity Shares will appreciate in value.

## 62. Our Equity Shares have never been publicly traded, and after the Offer, the Equity Shares may experience price and volume fluctuations, and an active trading market for the Equity Shares may not develop. Further, the Offer Price may not be indicative of the market price of the Equity Shares after the Offer.

Prior to the Offer, there has been no public market for the Equity Shares, and an active trading market on the Stock Exchanges may not develop or be sustained after the Offer. Listing and quotation does not guarantee that a market for the Equity Shares will develop, or if developed, the liquidity of such market for the Equity Shares.

The determination of the Price Band is based on various factors and assumptions, and will be determined by us, the Promoter Selling Shareholders and the Investor Selling Shareholders in consultation with the BRLMs. The Offer Price of the Equity Shares is proposed to be determined by us, the Promoter Selling Shareholders and the Investor Selling Shareholders in consultation with the BRLMs, through a book-building process. The Offer Price will be based on numerous factors, including factors as described under "*Basis for Offer Price*" beginning on page 122, and may not be indicative of the market price of the Equity Shares at the time of commencement of trading of the Equity Shares or at any time thereafter. Further, the current market prices of some securities listed pursuant to certain previous issues managed by the BRLMs are below their respective issue prices. For further details, see "*Other Regulatory and Statutory Disclosures — Price information of past issues handled by the Book Running Lead Managers (during the current Financial Year and two Financial Years preceding the current Financial Year)*" on page 370. The market price of our Equity Shares may be subject to significant fluctuations, and may decline below the Offer Price, in response to, among other factors:

- quarterly variations in our results of operations;
- results of operations that vary from the expectations of research analysts and investors;
- results of operations that vary from those of our competitors;
- changes in expectations as to our future financial performance, including financial estimates by research analysts and investors;

- conditions in financial markets, including those outside India;
- a change in research analysts' recommendations;
- announcements by us or our competitors of new products, significant acquisitions, strategic alliances or joint operations;
- claims or proceedings by third parties or governmental entities of significant claims or proceedings against us;
- new laws and governmental regulations or changes in laws and governmental regulations applicable to our industry;
- developments relating to our peer companies;
- additions or departures of Key Management Personnel; and
- general economic and stock market conditions

In addition, the stock market often experiences price and volume fluctuations that are unrelated or disproportionate to the operating performance of a particular company. There has been significant volatility in the Indian stock markets in the recent past, and the market price of the Equity Shares may be subject to significant fluctuations in response to, among other factors, variations in our operating results, market conditions specific to the industry we operate in, developments relating to India, volatility in securities markets in jurisdictions other than India, variations in the growth rate of financial indicators, variations in revenue or earnings estimates by research publications, and changes in economic, legal and other regulatory factors. These broad market fluctuations and industry factors may materially reduce the market price of the Equity Shares, regardless of our performance. Consequently, the price of our Equity Shares may be volatile, and you may be unable to resell your Equity Shares at or above the Offer Price, or at all. A decrease in the market price of our Equity Shares could cause investors to lose some or all of their investment.

# 63. Investors may be subject to Indian taxes arising out of income arising on the sale of and dividend on the Equity Shares.

Under current Indian tax laws, unless specifically exempted, capital gains arising from the sale of equity shares held as investments in an Indian company are generally taxable in India. Any capital gain realized on the sale of listed equity shares on a Stock Exchange held for more than 12 months immediately preceding the date of transfer will be subject to long term capital gains in India at the specified rates depending on certain factors, such as whether the sale is undertaken on or off the Stock Exchanges, the quantum of gains and any available treaty relief. Accordingly, you may be subject to payment of long term capital gains tax in India, in addition to payment of Securities Transaction Tax ("STT"), on the sale of any Equity Shares held for more than 12 months immediately preceding the date of transfer. STT will be levied on and collected by a domestic stock exchange on which the Equity Shares are sold.

Further, any capital gains realized on the sale of listed equity shares held for a period of 12 months or less immediately preceding the date of transfer will be subject to short term capital gains tax in India. Further, withholding tax may be applicable on sale of shares by Non-Resident / FII under section 115E and 115AD.

No dividend distribution tax is required to be paid in respect of dividends declared, distributed or paid by a domestic company after March 31, 2020 and, accordingly, such dividends would not be exempt in the hands of the Shareholders both for residents as well as non-residents. Our Company may or may not grant the benefit of a tax treaty (where applicable) to a non-resident Shareholder for the purposes of deducting tax at source pursuant to any corporate action, including dividends.

Similarly, any business income realized from the transfer of Equity Shares held as trading assets is taxable at the applicable tax rates subject to any treaty relief, if applicable, to a non-resident seller. Additionally, in terms of the Finance Act, 2018, which has been notified on March 29, 2018 with effect from April 1, 2018, the tax payable by an assessee on the capital gains arising from transfer of long term capital asset (introduced as section 112A of the Income Tax Act, 1961) shall be calculated on such long-term capital gains at the rate of 10.00%, where the long-term capital gains exceed ₹100,000, subject to certain exceptions in case of a resident individuals and HUF.

The Government of India announced the union budget for Fiscal 2024, following which the Finance Bill, 2023 ("Finance Bill") has introduced various amendments. Subsequently, the Finance Bill received the assent from the President of India

on March 31, 2023, and became the Finance Act, 2023 ("**Finance Act**"). There is no certainty on the impact of Finance Act on tax laws or other regulations, which may adversely affect the Company's business, financial condition, results of operations or on the industry in which we operate. Investors are advised to consult their own tax advisors and to carefully consider the potential tax consequences of owning Equity Shares.

# 64. Pursuant to listing of the Equity Shares, we may be subject to pre-emptive surveillance measures like Additional Surveillance Measure ("ASM") and Graded Surveillance Measures ("GSM") by the Stock Exchanges in order to enhance market integrity and safeguard the interest of investors.

SEBI and the Stock Exchanges have introduced various pre-emptive surveillance measures in order to enhance market integrity and safeguard the interests of investors, including ASM and GSM. ASM and GSM are imposed on securities of companies based on various objective criteria such as significant variations in price and volume, concentration of certain client accounts as a percentage of combined trading volume, average delivery, securities which witness abnormal price rise not commensurate with financial health and fundamentals such as earnings, book value, fixed assets, net worth, price / earnings multiple, market capitalization etc.

Upon listing, the trading of our Equity Shares would be subject to differing market conditions as well as other factors which may result in high volatility in price, low trading volumes, and a large concentration of client accounts as a percentage of combined trading volume of our Equity Shares. The occurrence of any of the abovementioned factors or other circumstances may trigger any of the parameters prescribed by SEBI and the Stock Exchanges for placing our securities under the GSM and/or ASM framework or any other surveillance measures, which could result in significant restrictions on trading of our Equity Shares being imposed by SEBI and the Stock Exchanges. These restrictions may include requiring higher margin requirements, requirement of settlement on a trade for trade basis without netting off, limiting trading frequency, reduction of applicable price band, requirement of settlement on gross basis or freezing of price on upper side of trading, as well as mentioning of our Equity Shares on the surveillance dashboards of the Stock Exchanges. The imposition of these restrictions and curbs on trading may have an adverse effect on market price, trading and liquidity of our Equity Shares and on the reputation and conditions of our Company.

# 65. QIBs and Non-Institutional Investors are not permitted to withdraw or lower their Bids (in terms of quantity of Equity Shares or the Bid Amount) at any stage after submitting a Bid, and Retail Individual Investors and Eligible Employees Bidding in the Employee Reservation Portion are not permitted to withdraw their Bids after Bid/Offer Closing Date.

Pursuant to the SEBI ICDR Regulations, QIBs and Non-Institutional Investors are required to pay the Bid Amount on submission of the Bid and are not permitted to withdraw or lower their Bids (in terms of quantity of Equity Shares or the Bid Amount) at any stage after submitting a Bid. Retail Individual Investors and Eligible Employees Bidding in the Employee Reservation Portion can revise their Bids during the Bid/Offer Period and withdraw their Bids until the Bid/Offer Closing Date. While we are required to complete all necessary formalities for listing and commencement of trading of the Equity Shares on all Stock Exchanges where such Equity Shares are proposed to be listed including Allotment pursuant to the Offer within six Working Days from the Bid/Offer Closing Date, events affecting the Bidders' decision to invest in the Equity Shares, including material adverse changes in international or national monetary policy, financial, political or economic conditions, our business, results of operation or financial condition may arise between the date of submission of the Bid and Allotment. We may complete the Allotment of the Equity Shares even if such events occur, and such events may limit the Bidders' ability to sell the Equity Shares allotted pursuant to the Offer or cause the trading price of the Equity Shares to decline upon listing. QIBs and Non-Institutional Bidders will therefore not be able to withdraw or lower their bids following adverse developments in international or national monetary policy, financial, political or economic conditions, our business, results of operations, cash flows or otherwise, between the dates of submission of their Bids and Allotment.

# 66. The Offer Price of the Equity Shares may not be indicative of the market price of the Equity Shares after the Offer.

The Offer Price of the Equity Shares is proposed to be determined by us, the Promoter Selling Shareholders and the Investor Selling Shareholders in consultation with the Book Running Lead Managers, through a book-building process. This price is based on numerous factors, as described under "*Basis for Offer Price*" beginning on page 122, and may not be indicative of prices that will prevail in the open market following the Offer. The market price of our Equity Shares could be subject to significant fluctuations after the Offer, and may decline below the Offer Price. In addition, the stock market often experiences price and volume fluctuations that are unrelated or disproportionate to the operating performance of a particular company. These broad market fluctuations and industry factors may materially reduce the market price of the Equity Shares, regardless of our Company's performance. As a result of these factors, we cannot assure you that investors will be able to resell their Equity Shares at or above the Offer Price.

# 67. Investors may have difficulty enforcing foreign judgments against us or our management.

The Company is a limited liability company incorporated under the laws of India. The majority of our directors and executive officers are residents of India. A substantial portion of our assets and the assets of our Directors and executive officers resident in India are located in India. As a result, it may be difficult for investors to effect service

of process upon us or such persons outside India or to enforce judgments obtained against us or such parties outside India.

Recognition and enforcement of foreign judgments is provided for under Section 13 of the Code of Civil Procedure, 1908 ("**CPC**"), on a statutory basis. Section 13 of the CPC provides that foreign judgments shall be conclusive regarding any matter directly adjudicated upon, except: (i) where the judgment has not been pronounced by a court of competent jurisdiction; (ii) where the judgment has not been given on the merits of the case; (iii) where it appears on the face of the proceedings that the judgment is founded on an incorrect view of international law or a refusal to recognize the law of India in cases to which such law is applicable; (iv) where the proceedings in which the judgment was obtained were opposed to natural justice; (v) where the judgment has been obtained by fraud; and (vi) where the judgment sustains a claim founded on a breach of any law then in force in India. Under the CPC, a court in India shall, upon the production of any document purporting to be a certified copy of a foreign judgment, presume that the judgment was pronounced by a court of competent jurisdiction, unless the contrary appears on record. However, under the CPC, such presumption may be displaced by proving that the court did not have jurisdiction.

India is not a party to any international treaty in relation to the recognition or enforcement of foreign judgments. Section 44A of the CPC provides that where a foreign judgment has been rendered by a superior court, within the meaning of that Section, in any country or territory outside of India which the GoI has by notification declared to be in a reciprocating territory, it may be enforced in India by proceedings in execution as if the judgment had been rendered by the relevant court in India. However, Section 44A of the CPC is applicable only to monetary decrees not being of the same nature as amounts payable in respect of taxes, other charges of a like nature or of a fine or other penalties. Some jurisdictions including the United Kingdom, United Arab Emirates, Singapore and Hong Kong have been declared by the GoI to be reciprocating countries for the purposes of Section 44A of the CPC.

The United States and India do not currently have a treaty providing for reciprocal recognition and enforcement of judgments, other than arbitration awards, in civil and commercial matters. Therefore, a final judgment for the payment of money rendered by any federal or state court in the United States on civil liability, whether or not predicated solely upon the federal securities laws of the United States, would not be enforceable in India.

However, the party in whose favor such final judgment is rendered may bring a new suit in a competent court in India based on a final judgment that has been obtained in the United States. The suit must be brought in India within three years from the date of the judgment in the same manner as any other suit filed to enforce a civil liability in India.

Further, there may be considerable delays in the disposal of suits by Indian courts. It is unlikely that a court in India would award damages on the same basis as a foreign court if an action were brought in India. Furthermore, it is unlikely that an Indian court would enforce a foreign judgment if that court were of the view that the amount of damages awarded was excessive or inconsistent with public policy or Indian law. It is uncertain as to whether an Indian court would enforce foreign judgments that would contravene or violate Indian law. However, a party seeking to enforce a foreign judgment in India is required to obtain approval from the RBI under the FEMA to execute such a judgment or to repatriate any amount recovered.

# 68. Holders of Equity Shares could be restricted in their ability to exercise pre-emptive rights under Indian law and could thereby suffer future dilution of their ownership position.

Under the Companies Act, a company having share capital and incorporated in India must offer holders of its Equity Shares pre-emptive rights to subscribe and pay for a proportionate number of Equity Shares to maintain their existing ownership percentages prior to the issuance of any new equity shares, unless the pre-emptive rights have been waived by the adoption of a special resolution by holders of three-fourths of the Equity Shares who have voted on such resolution.

However, if the laws of the jurisdiction that you are in does not permit the exercise of such pre-emptive rights without us filing an offering document or registration statement with the applicable authority in such jurisdiction, you will be unable to exercise such pre-emptive rights unless we make such a filing. We may elect not to file a registration statement in relation to pre-emptive rights otherwise available by Indian law to you. To the extent that you are unable to exercise pre-emptive rights granted in respect of the Equity Shares, you may suffer future dilution of your ownership position and your proportional interests in us would be reduced.

# 69. Fluctuations in the exchange rate between the Indian Rupee and foreign currencies may have an adverse effect on the value of our Equity Shares, independent of our operating results.

On listing, our Equity Shares will be quoted in Indian Rupees on the NSE and BSE. Any dividends in respect of our Equity Shares will also be paid in Indian Rupees and subsequently converted into the relevant foreign currency for repatriation, if required. Any adverse movement in currency exchange rates during the time that it takes to undertake such conversion may reduce the net dividend to foreign investors. In addition, any adverse movement in currency exchange rates during a delay

in repatriating outside India the proceeds from a sale of Equity Shares, for example, because of a delay in regulatory approvals that may be required for the sale of Equity Shares may reduce the proceeds received by Equity Shareholders. The exchange rate between the Indian Rupee and the U.S. dollar has fluctuated in recent years and may continue to fluctuate substantially in the future, which may have an adverse effect on the returns on our Equity Shares, independent of our operating results.

# 70. Any future issuance of Equity Shares or convertible securities or other equity linked securities by us may dilute your shareholding and sales of the Equity Shares by our major shareholders may adversely affect the trading price of the Equity Shares.

We may be required to finance our growth through future equity offerings. Any future issuance of our Equity Shares, convertible securities or securities linked to our Equity Shares by us, including through exercise of employee stock options may dilute your shareholding in us. Any future equity issuances by us, including a primary offering, may lead to the dilution of investors' shareholdings in us. Any disposal of Equity Shares by our major shareholders or the perception that such issuance or sales may occur, including to comply with the minimum public shareholding norms applicable to listed companies in India may adversely affect the trading price of the Equity Shares, which may lead to other adverse consequences including difficulty in raising capital through offering of the Equity Shares or incurring additional debt. We cannot assure you that we will not issue further Equity Shares or that the shareholders will not dispose of, pledge or encumber the Equity Shares in the future. Any future issuances could also dilute the value of your investment in the Equity Shares. In addition, any perception by investors that such issuances or sales might occur may also affect the market price of the Equity Shares.

# 71. A third party could be prevented from acquiring control of our Company because of anti-takeover provisions under Indian law.

There are provisions in Indian law that may delay, deter or prevent a future takeover or change in control of the Company, even if a change in control would result in the purchase of your Equity Shares at a premium to the market price or would otherwise be beneficial to you. Such provisions may discourage or prevent certain types of transactions involving actual or threatened change in control of our Company. Under the Takeover Regulations, an acquirer has been defined as any person who, directly or indirectly, acquires or agrees to acquire shares or voting rights or control over a company, whether individually or acting in concert with others. Although these provisions have been formulated to ensure that interests of shareholders are protected, these provisions may also discourage a third party from attempting to take control of our Company. Consequently, even if a potential takeover of our Company would result in the purchase of the Equity Shares at a premium to their market price or would otherwise be beneficial to its stakeholders, it is possible that such a takeover would not be attempted or consummated because of the SEBI Takeover Regulations.

# 72. Rights of shareholders of companies under Indian law may be more limited than under the laws of other jurisdictions.

Our Articles of Association, composition of our Board, Indian laws governing our corporate affairs, the validity of corporate procedures, directors' fiduciary duties, responsibilities and liabilities, and shareholders' rights may differ from those that would apply to a company in another jurisdiction. Shareholders' rights under Indian law may not be as extensive and widespread as shareholders' rights under the laws of other countries or jurisdictions. Investors may face challenges in asserting their rights as shareholder in an Indian company than as shareholders of an entity in another jurisdiction.

# SECTION III: INTRODUCTION

## THE OFFER

The following table summarizes the Offer details:

Offer of	f Equity Shares of ₹ 10 each <sup>(1)(2)</sup>	Up to [•] Equity Shares aggregating up to ₹[•] million
of which		
i.	Fresh Issue <sup>(1)</sup>	Up to [●] Equity Shares, aggregating to ₹3,650.00 million
ii.	Offer for Sale by the Selling Shareholders <sup>(2)</sup>	Up to 41,248,162 Equity Shares, aggregating to ₹[•] million
of which		
i.	Employee Reservation Portion <sup>(3)</sup>	Up to [●] Equity Shares, aggregating up to ₹10 million
Net Off	er	Up to [●] Equity Shares, aggregating up to ₹[●] million
The Off	er comprises of:	
A)	QIB Portion <sup>(4)(5)</sup>	Not less than [•] Equity Shares
	of which:	
	Anchor Investor Portion <sup>(4)</sup>	Up to [•] Equity Shares
	Net QIB Portion (assuming Anchor Investor Portion is fully subscribed)	Up to [•] Equity Shares
	of which:	
	Available for allocation to Mutual Funds only (5% of the Net QIB Portion) <sup>(5)</sup>	[•] Equity Shares
	Balance of the Net QIB Portion for all QIBs including Mutual Funds	[•] Equity Shares
B)	Non-Institutional Portion <sup>(4)</sup>	Not more than [•] Equity Shares
	<i>Of which</i>	
	One-third available for allocation to Bidders with an application size of more than $₹200,000$ and up to $₹1,000,000$	[•] Equity Shares
	Two-third available for allocation to Bidders with an application size of more than $₹1,000,000$	[•] Equity Shares
C)	Retail Portion <sup>(4)</sup>	Not more than [•] Equity Shares
	fer and post-Offer Equity Shares	
	Shares outstanding prior to the Offer as on the date of this Red Prospectus	310,479,227 Equity Shares
	Shares outstanding after the Offer	[•] Equity Shares
	Net Proceeds by our Company	See " <i>Objects of the Offer</i> " on page 110 for details regarding the use of proceeds from the Fresh Issue. Our Company will not receive any proceeds from the Offer for Sale.

<sup>1)</sup> The Offer including the Fresh Issue of up to ₹ 3,650 million has been authorized by a resolution of our Board of Directors passed at their meeting held on December 15, 2022 and October 13, 2023, and a special resolution passed by our Shareholders at their meeting held on December 17, 2022. Further, our Board has taken on record the approval for the Offer for Sale by the Selling Shareholders pursuant to its resolution dated December 15, 2022 and October 13, 2023.

<sup>&</sup>lt;sup>(2)</sup> Each Selling Shareholder has, severally and not jointly, specifically confirmed that its respective portion of the Offered Shares are eligible to be offered for sale in the Offer in accordance with the SEBI ICDR Regulations. The details of such authorisations are provided below:

	0	~	for sale in the Offer in accordance with the SEBI ICDR Regulations. The details of such authorisations are provided below:							
Name of the Selling Shareholder	Aggregate amount of Offer	Maximum number of	Date of board	Date of consent letter						
for Sale E		Equity Shares offered in the	resolution/							
	(₹ million)	Offer for Sale	authorization							
Promoter Selling Shareholders										
Varun Alagh	<i>Up to</i> [•]	3,186,300	-	December 28, 2022						
Ghazal Alagh	<i>Up to</i> [•]	100,000	-	December 28, 2022						
	Investor	r Selling Shareholders								
Fireside Ventures Fund	<i>Up to</i> [•]	7,972,478	December 5, 2022	October 10, 2023						
Sofina	<i>Up to</i> [•]	9,566,974	December 10, 2022	October 10, 2023						
Stellaris	Up to $[\bullet]$	10,942,522	November 30, 2022	October 9, 2023						
	Other	Selling Shareholders								
Kunal Bahl	<i>Up to</i> [•]	1,193,250	-	October 9, 2023						
Rishabh Harsh Mariwala	<i>Up to</i> [●]	5,700,188	-	October 9, 2023						
Rohit Kumar Bansal	<i>Up to</i> [●]	1,193,250	-	October 9, 2023						
Shilpa Shetty Kundra	Up to $[\bullet]$	1,393,200	-	October 7, 2023						

(3)

<sup>&</sup>lt;sup>3)</sup> The Employee Reservation Portion shall not exceed [●]% of our post-Offer paid-up Equity Share capital. Any unsubscribed portion remaining in the Employee Reservation Portion shall be added to the Net Offer. For further details, see "Offer Structure" on page 383. Unless the Employee Reservation Portion is under-subscribed, the value of allocation to an Eligible Employee Bidding in the Employee Reservation Portion shall not exceed ₹200,000 (net of employee discount, if any). In the event of under-subscription in the Employee Reservation Portion (if any), the unsubscribed portion will be available for allocation and Allotment, proportionately to all Eligible Employees who have Bid in excess of ₹200,000 (net of employee discount, if any). Subject to the maximum value of Allotment made to such Eligible Employee not exceeding ₹500,000 (net of employee discount, if any). The unsubscribed portion (after such allocation up to ₹500,000, net of employee discount, if any), shall be added to the Net Offer.

<sup>(4)</sup> Subject to valid bids being received at or above the Offer Price, under subscription, if any, in any category, except in the QIB Portion, would be allowed to be met with spill-over from any other category or combination of categories of Bidders at the discretion of our Company, the Promoter Selling Shareholders and the Investor Selling Shareholders, in consultation with the Book Running Lead Managers, and the Designated Stock Exchange, subject to applicable laws.

<sup>(5)</sup> Our Company, the Promoter Selling Shareholders and the Investor Selling Shareholders, in consultation with the BRLMs, may allocate up to 60% of the QIB Portion to Anchor Investors on a discretionary basis in accordance with the SEBI ICDR Regulations, of which one-third shall be reserved for domestic Mutual Funds, subject to valid Bids being received from domestic Mutual Funds at or above the Anchor Investor Allocation Price, in accordance with the SEBI ICDR Regulations. In the event of under-subscription or non-allocation in the Anchor Investor Portion, the balance Equity Shares shall be

added to the Net QIB Portion. Further, an Eligible Employee Bidding in the Employee Reservation Portion can also Bid under the Net Offer and such Bids will not be treated as multiple Bids. Any undersubscription in the Employee Reservation Portion shall be added to the Net Offer. Further, 5% of the Net QIB Portion shall be available for allocation on a proportionate basis to Mutual Funds only and the remainder of the Net QIB Portion shall be available for allocation on a proportionate basis to all QIBs (other than Anchor Investors) including Mutual Funds, subject to valid Bids being received at or above the Offer Price. For further details, see "Offer Procedure" on page 386.

Allocation to Bidders in all categories, except the Retail Portion, Non-Institutional Portion and the Anchor Investor Portion, if any, shall be made on a proportionate basis, subject to valid Bids being received at or above the Offer Price, as applicable. Allocation to Retail Individual Bidders shall not be less than the minimum Bid Lot, subject to availability of Equity Shares in the Retail Portion, and the remaining available Equity Shares, if any, shall be allocated on a proportionate basis. One-third of the Non-Institutional Portion shall be reserved for applicants with application size of more than  $\gtrless 200,000$  and up to  $\gtrless 1,000,000$ , two-thirds of the Non-Institutional Portion shall be reserved for Bidders with an application size of more than  $\gtrless 1,000,000$  and the unsubscribed portion in either of the above subcategories may be allocated to Bidders in the other sub-category of Non-Institutional Bidders. The allocation of Equity Shares to each Non-Institutional Bidders shall not be less than the minimum application size, subject to the availability of Equity Shares in the Non-Institutional Portion, and the remaining Equity Shares, if any, shall be allocated on a proportionate basis in accordance with the SEBI ICDR Regulations. Allocation to Anchor Investors shall be on a discretionary basis in accordance with the SEBI ICDR Regulations. For further details, see "*Offer Structure*", "*Terms of the Offer*" and "*Offer Procedure*" on pages 383, 377 and 386, respectively.

For further details of the terms of the Offer, see "Terms of the Offer" on page 377.

# SUMMARY OF RESTATED IND AS SUMMARY STATEMENTS

The following tables provide summary of financial information of the Group as at and for the three months period ended June 30, 2023 and June 30, 2022 and as at and for the year ended March 31, 2023 and 2022 and our Company as at for the years ended March 31, 2021 derived from the Restated Ind AS Summary Statements.

The below financial information for the year ended March 31, 2021 is on standalone basis as the Company did not have any Subsidiaries, joint venture or associates.

The summary of financial information presented below should be read in conjunction with "Restated Ind AS Summary Statements" and "Management's Discussion and Analysis of Financial Condition and Results of Operations" beginning on pages 220 and 319, respectively.

(The remainder of this page is intentionally left blank)

Particulars			As at		(in ₹ million)
r ar ticulars	June 30, 2023	June 30, 2022	As at March 31, 2023	March 31, 2022	March 31, 2021
Assets					
Non-current assets					
Property, plant and equipment	131.77	53.96	134.25	43.71	11.26
Capital work in progress	-	0.90	-	-	-
Goodwill	527.75	1888.38	527.75	1,732.90	-
Other Intangible assets	1,031.87	1,275.29	1,036.72	1,107.28	-
Right-of-use assets	579.52	670.39	825.91	532.14	199.60
Intangible assets under development	-	-	-	18.83	-
Financial assets	1.014.06	1 207 (9	700.00	94616	(0.(1
i. Other financial assets	1,014.06 37.66	1,207.68 48.18	790.00 40.87	846.16 48.61	<u>60.61</u> 1.52
Income tax assets (net) Deferred tax assets (net)	5.18	40.10	40.87	46.01	1.32
Other non-current assets	1.20	3.18	4.27	-	-
Total non-current assets	3,329.01	5,147.96	3,359.77	4,329.63	272.99
Current assets	5,527.01	5,147.90	5,557.11	4,527.05	212,99
Inventories	1,413.57	1,017.58	1,139.27	658.52	413.47
Financial assets	1,113.37	1,017.50	1,137.27	000.02	110.17
i. Investments	2,817.74	2,881.53	2,600.38	3,385.09	1,644.26
ii. Trade receivables	1,385.58	708.80	1,277.04	727.86	338.43
iii. Cash and cash equivalents	110.08	244.51	82.55	337.45	97.59
iv. Bank balances other than cash and cash	659.62	639.20	598.02	539.40	109.95
equivalents					
v. Other financial assets	275.81	54.29	264.85	46.32	4.48
Other current assets	488.86	352.89	342.27	325.85	145.22
Total current assets	7,151.26	5,898.80	6,304.38	6,020.49	2,753.40
Total assets	10,480.27	11,046.76	9,664.15	10,350.12	3,026.39
Equity and liabilities					
Equity					
Equity share capital	1,363.36	1,360.46	1,363.36	0.13	0.13
Instruments entirely in the nature of equity	17,929.36	17,929.36	17,929.36	17,929.36	-
Other equity	(12,910.09)	(12,280.12)	(13,233.71)	(10,873.25)	(17,651.56)
Equity attributable to equity holders of the parent	6,382.63	7,009.70	6,059.01	7,056.24	(17,651.43)
Non-Controlling Interest	-	116.33	-	-	-
Total equity	6,382.63	7,126.03	6,059.01	7,056.24	(17,651.43)
Non-current liabilities					
Financial liabilities					
i. Borrowings	-	-	-	-	19,539.99
ii. Lease liabilities	470.22	623.36	739.38	497.96	185.88
iii. Other financial liabilities	-	607.71	-	598.81	-
Provisions	59.47	43.89	60.61	35.54	9.55
Deferred tax liabilities (net) Total non-current liabilities	26.87	56.55	14.10	85.60	14.20
Current liabilities	556.56	1,331.51	814.09	1,217.91	19,749.62
Financial liabilities					
i. Borrowings	67.90	59.24	36.09	35.86	
ii. Lease liabilities	141.31	83.53	146.43	62.47	17.43
iii. Trade payables	141.51	05.55	140.45	02.47	17.45
(a) Total outstanding due of micro enterprises and small enterprises	110.83	106.34	86.59	34.99	121.27
(b) Total outstanding due of creditors other than micro enterprises and small enterprises	2,579.25	2,077.38	1,880.13	1,668.53	682.15
iv. Other financial liabilities	282.96	131.43	373.33	129.53	45.13
Provisions	50.29	28.47	40.34	23.89	9.46
Other current liabilities	253.50	101.34	188.76	120.70	52.76
Income tax liability (net)	55.04	1.49	39.38	-	_
Total current liabilities	3,541.08	2,589.22	2,791.05	2,075.97	928.20
Total liabilities	4,097.64	3,920.73	3,605.14	3,293.88	20,677.82
Total equity and liabilities	10,480.27	11,046.76	9,664.15	10,350.12	3,026.39

# SUMMARY STATEMENT OF ASSETS AND LIABILITIES

			(in ₹ million, except as otherwise stated)			
Particulars	For the three r end		For the year ended			
	June 30, 2023	June 30, 2022	March 31, 2023	March 31, 2022	March 31, 2021	
Income						
Revenue from operations	4,644.87	3,122.45	14,927.48	9,434.65	4,599.90	
Other income	126.10	43.13	225.20	208.80	121.11	
Total income (I)	4,770.97	3,165.58	15,152.68	9,643.45	4,721.01	
Expenses						
Purchases of traded goods	1,618.94	1,225.22	5,024.23	3,047.68	1,607.77	
Increase in inventories of traded goods	(273.26)	(368.66)	(556.90)	(213.29)	(280.71)	
Employee benefits expenses	445.06	387.48	1,648.80	788.46	277.59	
Depreciation and amortization expenses	64.92	48.15	249.64	68.95	17.12	
Finance costs	14.75	10.94	66.63	30.05	9.75	
Other expenses	2,561.03	2,002.76	8,583.71	5,697.21	2,723.15	
Change in fair valuation of preference shares	-	-	-	-	13,612.43	
Total expenses (II)	4,431.44	3,305.89	15,016.11	9,419.06	17,967.10	
Restated Profit/(loss) before exceptional items and taxes (III=I-II)	339.53	(140.31)	136.57	224.39	(13,246.09)	
Exceptional items (IV)						
Impairment loss on goodwill and other intangible assets	-	-	(1,546.97)	-	-	
Restated Profit/(loss) before tax (V=III+IV)	339.53	(140.31)	(1,410.40)	224.39	(13,246.09)	
Tax expenses						
Current tax	83.67	4.06	171.78	64.11	61.89	
Deferred tax charge/(credit)	8.71	(29.11)	(72.52)	15.85	14.17	
Total tax expenses (VI)	92.38	(25.05)	99.26	79.96	76.06	
Restated Profit/(loss) (VII=V-VI)	247.15	(115.26)	(1,509.66)	144.43	(13,322.15)	
Attributable to:						
Equity holders of the parent	259.62	(92.96)	(1,428.09)	157.15	(13,322.15)	
Non-controlling interests	(12.47)	(22.30)	(81.57)	(12.72)	-	
Restated earnings/(loss) per equity share*						
Basic, computed on the basis of Restated Profit/(loss) attributable to equity holders of						
the parent						
Equity shares, Nominal value of ₹10 each	0.85	(0.30)	(4.66)	0.53	(98.35)	
Diluted, computed on the basis of Restated Profit/(loss) attributable to equity holders of						
the parent						
Equity shares, Nominal value of ₹10 each	0.83	(0.30)	(4.66)	0.52	(98.35)	
Not annualised for June 30, 2023 and June 30, 2022	0.05	(0.50)	(00.7)	0.52	(70.55)	

# SUMMARY STATEMENT OF PROFIT AND LOSS

\* Not annualised for June 30, 2023 and June 30, 2022.

# SUMMARY STATEMENT OF CASH FLOWS

					(in ₹ million)
Particulars	Three months			or the year ended	
	June 30, 2023	June 30, 2022	March 31,	March 31, 2022	March 31, 2021
Operating activities			2023	2022	2021
Restated Profit/(loss) before tax [1]	339.53	(140.31)	(1,410.40)	224.39	(13,246.09)
Non-cash adjustments to reconcile Profit/(loss)	007.00	(140.01)	(1,410.40)	224.57	(13,240.07)
before tax to net cash flows [2]:					
Depreciation of property, plant and equipment	11.09	3.37	25.72	7.56	2.97
Amortisation of intangible assets	4.85	19.31	71.54	10.52	0.01
Depreciation of right-of-use-assets	48.98	25.47	152.38	50.87	14.14
Expected credit loss allowance (allowance for bad	20.60	10.74	48.09	5.34	2.98
and doubtful debts)					
Provision for slow moving inventory	13.96	19.78	79.33	8.91	3.95
Provision for doubtful advances	-	8.00	-	-	-
Loss on disposal of property, plant and equipment	11.00	-	-	0.40	0.12
(net)					
Share based payments expenses (equity settled)	56.79	60.65	273.91	167.75	41.54
Share based payments expenses (cash settled)	-	7.59	7.59	20.15	-
Impairment loss on goodwill and other intangible	-	-	1,546.97	-	-
assets	(40.00)	20.71	(17.10)	(00.04)	(7/ / 4)
Fair value (gain)/loss on investments	(48.08)	28.71	(17.12)	(88.84)	(76.64)
Change in fair valuation of preference shares Gain on sale of investments	- (1.70)	- (1( 10)	-	-	13,612.43
Foreign exchange fluctuation gain (net)	(1.70)	(16.18) 1.54	(77.41)	(43.46)	(22.21)
Gain on lease modification	(24.14)	1.54	-	-	-
Interest income	(24.14)	(23.42)	(110.02)	(66.59)	(19.38)
Finance costs	14.75	10.94	66.63	30.05	9.75
Operating cash flow before working capital	415.78	16.19	<b>657.21</b>	<u> </u>	323.57
changes [1+2]=[3]	413.70	10.19	037.21	527.05	525.57
Movement in working capital [4]:					
(Increase)/Decrease in trade receivables	(130.58)	12.83	(592.85)	(331.17)	(235.35)
Increase in other financial assets	(27.48)	(27.80)	(264.44)	(10.05)	(10.45)
Increase in trade payables	723.35	463.69	246.43	874.39	584.41
(Decrease)/Increase in financial liabilities	(63.45)	30.92	22.71	4.69	34.41
Increase in provisions	4.30	10.22	42.94	27.20	13.31
Increase in inventories	(288.26)	(370.14)	(549.90)	(212.70)	(280.71)
Increase/(decrease) in other liabilities	64.75	(28.04)	61.95	9.43	37.86
Increase in other current assets	(146.99)	(27.00)	(14.94)	(148.33)	(106.94)
Cash flow generated from/(used in) operating	551.42	80.87	(390.89)	540.51	360.11
activities [3+4] =[5]					
Income tax paid [6]	(64.80)	(2.08)	(124.65)	(94.63)	(62.85)
Net cash flow generated from/(used in)	486.62	78.79	(515.54)	445.88	297.26
operating activities – A [5-6]					
Investing activities					
Purchase of property, plant and equipment	(24.42)	(14.79)	(117.79)	(14.08)	(10.20)
(including capital work in progress, capital					
advances and payable for capital goods)				(12.20)	
Purchase of other Intangible Assets	-	-	-	(12.20)	-
Payment of initial direct costs on leases	-	-	(8.13)	-	-
Proceeds from sale of property, plant and	16.62	-	-	-	-
equipment and intangible assets (Investment in)/Redemption of bank deposits	(262.10)	(431.40)	49.94	(1,195.95)	81.77
Purchase of current investment	(374.61)	(170.25)	(1,545.72)	(6,104.47)	(749.87)
Redemption of current investment	207.03	661.27	2,424.95	4,496.65	447.73
Interest received	10.38	13.06	89.11	28.07	24.51
Acquisition of subsidiaries, net of cash acquired	10.30	(139.17)	(139.17)	(1,633.06)	24.31
Acquisition of subsidiaries, net of cash acquired	-		(137.17)	(562.53)	-
Settlement of consideration payable	-	(20.53)	(20.53)	(302.33)	-
Settlement of NCI Liability		(20.55)	(4.63)		-
Acquisition of NCI			(300.00)	_	-
Net cash flow generated from/(used in)	(427.10)	(101.81)	428.63	(4,997.57)	(206.06)
investing activities – B	(	(		(-,,)	()
Financing activities					
Repayment of current borrowings	-	(18.90)	(24.70)	-	-
Proceeds from issuance of NCCCPS	-	-	-	4,863.87	-
Proceeds from issuance of equity shares, net of	-	(12.74)	49.01	1.39	0.90
share issue expenses		. /			
Principal repayment of lease liabilities	(49.05)	(17.26)	(98.23)	(27.24)	(3.92)

					(in ₹ million)
Particulars	Three months	period ended	Fo	1	
	June 30, 2023	June 30, 2022	March 31,	March 31,	March 31,
			2023	2022	2021
Interest on lease liabilities	(12.23)	(9.27)	(55.65)	(25.75)	(8.05)
Finance cost paid	(2.52)	(1.67)	(10.99)	(4.30)	(1.70)
Net cash flows (used in)/ generated from	(63.80)	(59.84)	(140.56)	4,807.97	(12.77)
financing activities – C					
Net (decrease)/increase in cash and cash	(4.28)	(82.86)	(227.47)	256.28	78.43
equivalents [A+B+C]					
Cash and cash equivalents at the beginning of the	46.46	303.88	303.88	97.59	19.16
period/year					
Less: Bank overdraft on date of acquisition during	-	(29.95)	(29.95)	(49.99)	-
the period/year					
Cash and cash equivalents at the end of the	42.18	191.07	46.46	303.88	97.59
period/year					
Components of cash and cash equivalents					
Balance with banks					
- on current accounts	109.12	243.39	80.22	336.43	97.24
- Cash in hand	0.96	1.12	2.33	1.02	0.35
Less: Bank overdraft	(67.90)	(53.44)	(36.09)	(33.57)	-
Total cash and cash equivalents	42.18	191.07	46.46	303.88	97.59

# **GENERAL INFORMATION**

Our Company was incorporated as 'Honasa Consumer Private Limited' at New Delhi as a private limited company under the Companies Act, 2013, pursuant to a certificate of incorporation dated September 16, 2016, issued by the RoC. Subsequently, our Company was converted to a public limited company and the name of our Company changed to 'Honasa Consumer Limited' pursuant to a fresh certificate of incorporation dated November 11, 2022 issued by the RoC. For further details, see "*History and Certain Corporate Matters*" on page 188.

#### **Corporate Identity Number and Registration number**

Corporate Identity Number: U74999DL2016PLC306016

**Company Registration Number: 306016** 

#### **Registered Office**

# Honasa Consumer Limited

Unit No. 404, 4<sup>th</sup> Floor, City Centre, Plot No 05, Sector – 12, Dwarka- South West Delhi New Delhi – 110 075 India

For further details of past changes in the registered office address of our Company, see "*History and Certain Corporate Matters* – *Changes in our Registered Office*" on page 188.

# **Corporate Office**

# Honasa Consumer Limited

10<sup>th</sup> & 11<sup>th</sup> Floor Capital Cyberscape Ullahwas, Sector 59 Gurugram 122 102 Haryana, India

#### **Registrar of Companies**

Our Company is registered with the Registrar of Companies, National Capital Territory of Delhi and Haryana, situated at:

4<sup>th</sup> Floor, IFCI Tower 61 Nehru Place New Delhi - 110 019 Delhi, India

#### **Filing of this Red Herring Prospectus**

A copy of the Draft Red Herring Prospectus has been filed electronically through the SEBI intermediary portal at https://siportal.sebi.gov.in as specified in Regulation 25(8) of the SEBI ICDR Regulations and the SEBI circular no. SEBI/HO/CFD/DIL1/CIR/P/2018/011 dated January 19, 2018.

It has also been filed with the Securities and Exchange Board of India at:

# Securities and Exchange Board of India

Corporation Finance Department Division of Issues and Listing SEBI Bhavan, Plot No. C4 A, 'G' Block Bandra Kurla Complex Bandra (E) Mumbai 400 051 Maharashtra, India

A copy of this Red Herring Prospectus, along with the material contracts and documents required to be filed under section 32 of the Companies Act has been filed with the RoC and a copy of the Prospectus required to be filed under section 26 of the Companies Act, will be filed with the RoC and through the electronic portal.

### **Board of Directors**

Name	Designation	DIN	Address
Varun Alagh	Chairman, Whole-time Director	07597289	H. No. 2904, Sector 46, Gurgaon 122 003, Haryana, India
	and Chief Executive Officer		
Ghazal Alagh	Whole-time Director and Chief	07608292	H. No. 2904, Sector 46, Gurgaon 122 003, Haryana, India
	Innovation Officer		
Ishaan Mittal*	Non-executive Director	07948671	D 502, Pearl Gateway Tower, Sector 44, Noida, Gautam Budh Nagar,
			Noida 201 301, Uttar Pradesh, India
Vivek Gambhir	Independent Director	06527810	D-84, Malcha Marg, Chanakyapuri, New Delhi 110021, Delhi, India
Subramaniam	Independent Director	01494407	No-46, Chaithanya Smaran, Whitefield Hoskote Main Road,
Somasundaram	_		Kadugodi Post, Bangalore 560067, Karnataka, India
Namita Gupta	Independent Director	07337772	E-71, Phase 5, DLF Belaire, Golf Course Road, Sikanderpur Ghosi
_			(68), DLF Qe, Farukhnagar, Gurgaon, Haryana, 122002, India

Details regarding our Board as on the date of this Red Herring Prospectus are set forth below:

Nominee of Peak XV and Sequoia Capital

For further details of our Board, see "Our Management" on page 199.

## **Company Secretary and Compliance officer of our Company**

#### Dhanraj Dagar

10<sup>th</sup> & 11<sup>th</sup> Floor Capital Cyberscape Ullahwas, Sector 59 Gurugram 122 102 Haryana, India **Tel**: +91 124 4071960 **E-mail**: compliance@mamaearth.in

## **Statutory Auditor of our Company**

#### S.R. Batliboi & Associates LLP

12th Floor, UB City, Canberra Block, No.24 Vittal Mallya Road Bengaluru, Karnataka- 560001 Tel: +91 80 6648 9000 E-mail: srba@srb.in Peer review number: 013325 Firm registration number: 101049W/E300004

There has been no change in the auditors of our Company during the three years preceding the date of this Red Herring Prospectus.

#### **Book Running Lead Managers**

#### Kotak Mahindra Capital Company Limited

1st Floor, 27 BKC, Plot No. C - 27 G Block, Bandra Kurla Complex Bandra (East), Mumbai 400 051 Maharashtra, India Tel: +91 22 4336 0000 E-mail: honasa.ipo@kotak.com Website: https://investmentbank.kotak.com/ Investor grievance ID: kmccredressal@kotak.com Contact person: Ganesh Rane SEBI registration number: INM000008704

# Citigroup Global Markets India Private Limited

1202, 12th Floor, First International Financial Centre G-Block, C54 &55 Bandra Kurla Complex Bandra (East), Mumbai 400 098 Maharashtra, India **Tel:** +91 22 6175 9999 **E-mail:** honasaipo@citi.com **Website:** www.online.citibank.co.in/rhtm/citigroupglobalscreen1.htm

#### **JM Financial Limited**

7th Floor, Cnergy Appasaheb Marathe Marg Prabhadevi Mumbai 400 025 Maharashtra, India Tel: +91 22 6630 3030 E-mail: honasa.ipo@jmfl.com Website: www.jmfl.com Investor grievance ID: grievance.ibd@jmfl.com Contact person: Prachee Dhuri SEBI registration number: INM000010361

# J.P. Morgan India Private Limited

J.P. Morgan Tower, Off CST Road, Kalina Santacruz East, Mumbai 400 098 Maharashtra, India Tel: +91 22 6157 3000 E-mail: HONASA\_IPO@jpmorgan.com Website: www.jpmipl.com Investor grievance ID: investorsmb.jpmipl@jpmorgan.com Investor grievance ID: investors.cgmib@citi.com Contact person: Vedika Chitnis SEBI registration number: INM000010718

## **Cyril Amarchand Mangaldas**

3<sup>rd</sup> Floor, Prestige Falcon Towers 19, Brunton Road Bengaluru 560 025 Karnataka, India **Tel**: +91 80 6792 2000

Level 1 & 2, Max Towers C-001/A, Sector 16 B Noida 201 301 Uttar Pradesh, India **Tel**: +91 120 669 9000

#### **Registrar to the Offer**

#### **KFin Technologies Limited**

Selenium Tower B, Plot No. 31 and 32 Financial District Nanakramguda, Serilingampally Hyderabad, Rangareddi 500 032 Telangana, India Tel: +91 40 6716 2222 E-mail: hcl.ipo@kfintech.com Website: www.kfintech.com Investor grievance e-mail: einward.ris@kfintech.com Contact person: M. Murali Krishna SEBI registration number.: INR000000221

# **Bankers to the Offer**

#### Escrow Collection Bank(s), Refund Bank(s) and Public Offer Bank(s)

# **ICICI Bank Limited**

Capital Market Division 5<sup>th</sup> Floor, HT Parekh Marg Churchgate, Mumbai – 400020 Maharashtra, India Tel: 022-68052182 E-mail: sagar.welekar@icicibank.com, ipocmg@icicibank.com Website: www.iciciank.com Contact person: Sagar Welekar SEBI registration no: INBI00000004

#### **Sponsor Banks**

ICICI Bank Limited Capital Market Division 5<sup>th</sup> Floor, HT Parekh Marg Churchgate, Mumbai – 400020 Maharashtra, India Tel: 022-68052182 E-mail: sagar.welekar@icicibank.com, ipocmg@icicibank.com Website: www.iciciank.com Contact person: Sagar Welekar SEBI registration no: INBI00000004

# **HDFC Bank Limited**

FIG-OPS Department – Lodha I Think Techno Campus O-3 Level, Next to Kanjurmarg Railway Station, Kanjumarg (East), Mumbai Maharashtra, India Tel: 022-30752927/28/2914 E-mail: siddharth.jadhav@hdfcbank.com,eric.bacha@hdfcbank.com,vikas.rahate@hdfcbank.com,tushar.gavnkar@hdfcbank.com Website: www.hdfcbank.com Contact person: Siddharth Jadhav, Eric Bacha, Vikas Rahate, Tushar Gavankar SEBI registration no: INBI00000063 Bankers to our Company

#### **HDFC Bank Limited**

HDFC Bank Ltd, Shop No 27, 28 & 42 Star Tower NH-8, Sector -30, Gurgaon 122 001 Haryana, India **Tel:** +91 9899472650 **E-mail:** amar.bhardwaj@hdfcbank.com **Contact Person:** Amar Bharadwaj **Website:** www.hdfcbank.com

# Kotak Mahindra Bank Ltd

5<sup>th</sup> Floor, IBIS Commercial Block, New Delhi 110 037 Tel: +91 9873931341 **E-mail:** Shobhit.garg@kotak.com **Contact Person:** Shobhit Garg **Website:** www.kotak.com

#### Syndicate Members

# **Kotak Securities Limited**

4th Floor, 12 BKC, G Block Bandra Kurla Complex Bandra (East), Mumbai 400 051 Maharashtra, India Tel: +022 6218 5410 E-mail: umesh.gupta@kotak.com Website: www.kotak.com Contact Person: Umesh Gupta SEBI Registration No.: INZ000200137

#### JM Financial Services Limited

Ground Floor, 2,3 & 4, Kamanwala Chambers Sir P.M. Road, Fort Mumbai 400 001 Maharashtra, India Tel: +022 6136 3400 E-mail: tn.kumar@jmfl.com/sona.verghese@jmfl.com Website: www.jmfinancialservices.in Contact Person: T N Kumar/ Sona Verghese SEBI Registration No.: INZ000195834

# **Designated Intermediaries**

# Self-Certified Syndicate Banks

SEBI of **SCSBs** notified for the ASBA available The list by process is at http://www.sebi.gov.in/sebiweb/other/OtherAction.do?doRecognised=yes, or at such other website as may be prescribed by SEBI from time to time. A list of the Designated SCSB Branches with which an ASBA Bidder (other than a RIB using the UPI Mechanism), not bidding through Syndicate/Sub Syndicate or through a Registered Broker, RTA or CDP may submit the Bid cum Application Forms. is available at https://www.sebi.gov.in/sebiweb/other/OtherAction.do?doRecognisedFpi=yes&intmId=34, or at such other websites as may be prescribed by SEBI from time to time.

# SCSBs and mobile applications enabled for UPI Mechanism

In accordance with SEBI RTA Master Circular and SEBI Circular No. SEBI/HO/CFD/DIL2/CIR/P/2022/45 dated April 5, 2022, UPI Bidders may apply through the SCSBs and mobile applications whose names appears on the website of the SEBI (https://www.sebi.gov.in/sebiweb/other/OtherAction.do?doRecognisedFpi=yes&intmId=40) and (https://www.sebi.gov.in/sebiweb/other/OtherAction.do?doRecognisedFpi=yes&intmId=43) respectively, as updated from time to time. A list of SCSBs and mobile applications, which are live for applying in public issues using UPI mechanism is

available on https://www.sebi.gov.in/sebiweb/other/OtherAction.do?doRecognisedFpi=yes&intmId=35 and https://www.sebi.gov.in/sebiweb/other/OtherAction.do?doRecognisedFpi=yes&intmId=43, respectively. A list of SCSBs and mobile applications, which are live for applying in public issues using UPI mechanism is provided as 'Annexure A' for the SEBI circular number SEBI/HO/CFD/DIL2/CIR/P/2019/85 dated July 26, 2019.

# Syndicate SCSB Branches

In relation to Bids (other than Bids by Anchor Investors) submitted to a member of the Syndicate, the list of branches of the SCSBs at the Specified Locations named by the respective SCSBs to receive deposits of Bid cum Application Forms from the members of the Syndicate is available the website of the SEBI on (https://www.sebi.gov.in/sebiweb/other/OtherAction.do?doRecognisedFpi=yes&intmId=35) and updated from time to time or any such other website as may be prescribed by SEBI from time to time. For more information on such branches collecting Bid cum Application Forms from the Syndicate at Specified Locations, see the website of the SEBI at https://www.sebi.gov.in/sebiweb/other/OtherAction.do?doRecognisedFpi=yes&intmId=35 as updated from time to time or any such other website as may be prescribed by SEBI from time to time.

# **Registered Brokers**

Bidders can submit ASBA Forms in the Offer using the stockbroker network of the stock exchange, i.e. through the Registered Brokers at the Broker Centres. The list of the Registered Brokers, including details such as postal address, telephone number and e-mail address, is provided on the websites of the respective Stock Exchanges at https://www.bseindia.com/ and https://www.nseindia.com, as updated from time to time.

# **Registrar and Share Transfer Agents**

The list of the RTAs eligible to accept ASBA Forms at the Designated RTA Locations, including details such as address, telephone number and e-mail address, is provided on the websites of the respective Stock Exchanges at https://www.bseindia.com/Static/PublicIssues/RtaDp.aspx and https://www.bseindia.com/Static/PublicIssues/RtaDp.aspx and https://www.bseindia.com/Static/PublicIssues/RtaDp.aspx and https://www.bseindia.com/Static/PublicIssues/RtaDp.aspx https://www.bseindia.com/Static/PublicIssues/RtaDp.aspx and https://www.bseindia.com/Static/PublicIssues/RtaDp.aspx https://www.bseindia.com/StaticIssues/RtaDp.aspx https://www.bseindia.com/StaticIssues/RtaDp.aspx https://www.bseindia.com/Static

http://www.nseindia.com/products/content/equities/ipos/asba\_procedures.htm, respectively, as updated from time to time.

# **Collecting Depository Participants**

The list of the CDPs eligible to accept ASBA Forms at the Designated CDP Locations, including details such as name and contact details, provided the websites the respective is on of Stock Exchanges at https://www.bseindia.com/Static/PublicIssues/RtaDp.aspx and

http://www.nseindia.com/products/content/equities/ipos/asba\_procedures.htm, respectively, as updated from time to time.

# Experts to the Offer

Except as disclosed below, our Company has not obtained any expert opinions:

Our Company has received written consent dated October 23, 2023 from S.R. Batliboi & Associates LLP, Chartered Accountants, to include their name as required under section 26(1) of the Companies Act, 2013 read with SEBI ICDR Regulations in this Red Herring Prospectus, and as an "expert" as defined under section 2(38) of the Companies Act, 2013 to the extent and in their capacity as our Statutory Auditor and in respect of their (i) examination report, dated October 13, 2023 on our Restated Ind AS Summary Statements; and (ii) their report dated October 13, 2023 on the Statement of Special Tax Benefits in this Red Herring Prospectus and such consent has not been withdrawn as on the date of this Red Herring Prospectus. However, the term "expert" shall not be construed to mean an "expert" as defined under the U.S. Securities Act.

Our Company has received written consent dated October 13, 2023 from B.B. & Associates, Chartered Accountants, holding a valid peer review certificate from ICAI, to include their name as an "expert" as defined under Section 2(38) of Companies Act, 2013 in respect of the certificates issued by them in their capacity as an independent chartered accountant to our Company.

Such consents have not been withdrawn as on the date of this Red Herring Prospectus. It is clarified, the term "expert" shall not be construed to mean an "expert" as defined under the U.S. Securities Act.

# Inter-se allocation of responsibilities among the Book Running Lead Managers to the Offer

The following table sets forth the inter-se allocation of responsibilities for various activities in relation to the Offer among the Book Running Lead Managers:

S. No.	Activity	Responsibility	Coordinator
	Due diligence of the Company including its operations/management/business plans/legal etc. Drafting and design of the Draft Red Herring Prospectus, this Red Herring Desenative Desenative shelded reconstruction of an light for the DRAM and		Kotak
	Prospectus, Prospectus, abridged prospectus and application form. The BRLMs shall ensure compliance with stipulated requirements and completion of prescribed		

S. No.	Activity	Responsibility	Coordinator	
	formalities with the Stock Exchanges, RoC and SEBI including finalisation of Prospectus and RoC filing.			
2.	Positioning strategy, drafting of business section and industry section of the Draft Red Herring Prospectus, this Red Herring Prospectus and Prospectus	BRLMs	J.P. Morgan, Kotak	
3.	Capital structuring with the relative components and formalities such as type of instruments, size of issue, allocation between primary and secondary, etc.	BRLMs	Kotak	
4.	Drafting and approval of all statutory advertisements	BRLMs	Kotak	
5.	Drafting and approval of all publicity material other than statutory advertisement as mentioned above including corporate advertising, brochure, etc. and filing of media compliance report	BRLMs	Citi	
6.	Appointment of intermediaries - Registrar to the Offer, advertising agency, Banker(s) to the Offer, Sponsor Bank, printer and other intermediaries, including coordination of all agreements to be entered into with such intermediaries	BRLMs	Citi	
7.	Preparation of road show presentation and frequently asked questions	BRLMs	J.P. Morgan	
8.	<ul> <li>International institutional marketing of the Offer, which will cover, <i>inter alia</i>:</li> <li>marketing strategy;</li> <li>Finalizing the list and division of investors for one-to-one meetings; and</li> </ul>	BRLMs	Citi	
	• Finalizing road show and investor meeting schedule			
9.	Domestic institutional marketing of the Offer, which will cover, inter alia:	BRLMs	Kotak	
	• marketing strategy;			
	• Finalizing the list and division of investors for one-to-one meetings; and			
	• Finalizing road show and investor meeting schedule			
10.	Retail and Non-Institutional marketing of the Offer, which will cover, <i>inter alia</i> ,	BRLMs	JM Financial	
	• Finalising media, marketing and public relations strategy including list of frequently asked questions at road shows;			
	• Finalising centres for holding conferences for brokers, etc.;			
	• Follow-up on distribution of publicity and Offer material including application form, the Prospectus and deciding on the quantum of the Offer material; and			
	Finalising collection centres			
11.	Coordination with Stock Exchanges for book building software, bidding terminals, mock trading, payment of 1% security deposit, anchor coordination, anchor CAN and intimation of anchor allocation	BRLMs	JM Financial	
12.	Managing the book and finalization of pricing in consultation with the Company and Selling Shareholder	BRLMs	J.P. Morgan	
13.	Post bidding activities including management of escrow accounts, coordinate non- institutional allocation, coordination with Registrar, SCSBs, Sponsor Banks and other Bankers to the Offer, intimation of allocation and dispatch of refund to Bidders, etc. Other post-Offer activities, which shall involve essential follow-up with Bankers to the Offer and SCSBs to get quick estimates of collection and advising Company about the closure of the Offer, based on correct figures, finalisation of the basis of allotment or weeding out of multiple applications, listing of instruments, dispatch of certificates or demat credit and refunds, payment of STT on behalf of the Selling Shareholders and coordination with various agencies connected with the post-Offer activity such as Registrar to the Offer, Bankers to the Offer, Sponsor Bank, SCSBs including responsibility for underwriting arrangements, as applicable.Coordinating with Stock Exchanges and SEBI for submission of all post-Offer reports including the final post- Offer report to SEBI, release of 1% security deposit post closure of the Offer	BRLMs	JM Financial	

# **IPO Grading**

No credit rating agency registered with SEBI has been appointed for grading the Offer.

# **Monitoring Agency**

Our Company has appointed ICRA Limited as the Monitoring Agency in accordance with Regulation 41 of the SEBI ICDR Regulations.

# **Appraising Entity**

None of the objects for which the Net Proceeds are proposed to be utilised have been appraised by any agency.

# **Credit Rating**

As this is an Offer of Equity Shares, there is no credit rating required for the Offer.

# **Debenture Trustees**

As this is an Offer of Equity Shares, the appointment of debenture trustees is not required.

# **Green Shoe Option**

No green shoe option is contemplated under the Offer.

# **Illustration of the Book Building Process**

Book building in the context of the Offer refers to the process of collection of Bids on the basis of this Red Herring Prospectus and the Bid Cum Application Forms (and the Revision Forms) within the Price Band and the minimum Bid Lot, which will be decided by our Company, the Promoter Selling Shareholders and the Investor Selling Shareholders in consultation with the Book Running Lead Managers, and advertised in all editions of Financial Express, an English national daily newspaper, all editions of Jansatta, a Hindi national daily newspaper (Hindi being the regional language of New Delhi, where our Registered Office is located) at least two Working Days prior to the Bid/ Offer Opening Date and shall be made available to the Stock Exchanges for the purpose of uploading on their respective websites. The Offer Price shall be determined by our Company, the Promoter Selling Shareholders in consultation with the Book Running Lead Managers, after the Bid/ Offer Closing Date. For further details, see "*Offer Procedure*" on page 386.

All Bidders (other than Anchor Investors) shall participate in this Offer mandatorily through the ASBA process by providing the details of their respective bank accounts in which the corresponding Bid Amount will be blocked by the SCSBs. In addition to this, the UPI Bidders shall participate through the ASBA process by either (a) providing the details of their respective ASBA Account in which the corresponding Bid Amount will be blocked by the SCSBs; or (b) through the UPI Mechanism. Anchor Investors are not permitted to participate in the Offer through the ASBA process.

In terms of the SEBI ICDR Regulations, QIBs and Non-Institutional Bidders are not permitted to withdraw their Bid(s) or lower the size of their Bid(s) (in terms of the number of Equity Shares or the Bid Amount) at any stage. Anchor Investors are not allowed to withdraw their Bids after the Anchor Investor Bidding Date. RIBs can revise their Bids during the Bid/ Offer Period and withdraw their Bids until Bid/ Offer Closing Date Except for Allocation to RIBs, Non-Institutional Bidders and the Anchor Investors, allocation in the Offer will be on a proportionate basis. Further, allocation to Anchor Investors will be on a discretionary basis and allocation to the Non-Institutional Investors will be in a manner as may be introduced under applicable laws.

Each Bidder will be deemed to have acknowledged the above restrictions and the terms of the Offer, by submitting their Bid in the Offer.

# The process of Book Building under the SEBI ICDR Regulations and the Bidding Process are subject to change from time to time and the investors are advised to make their own judgment about investment through this process prior to submitting a Bid in the Offer.

The Bidders should note that the Offer is also subject to obtaining (i) the final approval of the RoC after the Prospectus is filed with the RoC; and (ii) final listing and trading approvals of the Stock Exchanges, which our Company shall apply for after Allotment as per the prescribed timelines.

For further details, see "Terms of the Offer", "Offer Structure" and "Offer Procedure" on pages 377, 383 and 386, respectively.

For details in relation to filing of this Red Herring Prospectus, see "-Filing of this Red Herring Prospectus" on page 79.

# **Underwriting Agreement**

After the determination of the Offer Price and allocation of Equity Shares, but prior to the filing of the Prospectus with the RoC, our Company and the Selling Shareholders intend to enter into an Underwriting Agreement with the Underwriters for the Equity Shares proposed to be offered through the Offer. Pursuant to the terms of the Underwriting Agreement, the obligations of each of the Underwriters will be several and will be subject to certain conditions specified therein.

(The Underwriting Agreement has not been executed as on the date of this Red Herring Prospectus. Specific details below have been intentionally left blank and will be filled in before, and this portion will be applicable upon the execution of the Underwriting Agreement and filing of the Prospectus with the RoC, as applicable).

The Underwriting Agreement is dated  $[\bullet]$ . The Underwriters have indicated their intention to underwrite the following number of Equity Shares:

Name, address, telephone number and e-mail	Indicative number of Equity Shares	Amount underwritten
address of the Underwriters	to be underwritten	(in ₹ million)
[•]	[•]	[•]

The aforementioned underwriting commitments are indicative and will be finalised after the Offer Price is determined and allocation of Equity Shares in accordance with provisions of Regulation 40(2) of the SEBI ICDR Regulations.

In the opinion of our Board of Directors (based on representations made to our Company by the Underwriters), the resources of the aforementioned Underwriters are sufficient to enable them to discharge their respective underwriting obligations in full. The aforementioned Underwriters are registered with SEBI under Section 12(1) of the SEBI Act or registered as brokers with the Stock Exchanges. Our Board of Directors/ IPO Committee, at its meeting held on [ $\bullet$ ], approved the acceptance and entering into the Underwriting Agreement mentioned above on behalf of our Company.

Allocation among the Underwriters may not necessarily be in proportion to their underwriting commitment set forth in the table above.

Notwithstanding the above table, the Underwriters shall be severally responsible for ensuring payment with respect to the Equity Shares allocated to investors respectively procured by them in accordance with the Underwriting Agreement. In the event of any default in payment, the respective Underwriter, in addition to other obligations defined in the Underwriting Agreement, will also be required to procure purchasers for or purchase the Equity Shares to the extent of the defaulted amount in accordance with the Underwriting Agreement.

# **CAPITAL STRUCTURE**

Details of the share capital of our Company, as at the date of this Red Herring Prospectus, are as set forth below:

	Particulars	Aggregate value at	n ₹, except share data, Aggregate value at				
	i ut ticului ș	face value	Offer Price*				
Α	AUTHORISED SHARE CAPITAL <sup>(1)</sup>						
	Equity shares comprising:						
	340,000,000 Equity Shares of face value of ₹ 10 each	3,400,000,000	-				
	290 equity shares of face value of ₹ 90 each	26,100					
	580 equity shares of face value of ₹ 100 each	58,000					
	Preference shares comprising:						
	5,839 Class A NCCCPS of face value of ₹ 10 each	58,390					
	1,885 Class B NCCCPS of face value of ₹ 10 each	18,850					
	4,845 Class C NCCCPS of face value of ₹ 10 each	48,450					
	4,161 Class D NCCCPS of face value of ₹ 10 each	41,610					
	5,000 Class E NCCCPS of face value of ₹ 10 each	50,000					
	5,000 Class F NCCCPS of face value of ₹ 10 each	50,000					
	Total	3,400,351,400					
B	ISSUED, SUBSCRIBED AND PAID-UP SHARE CAPITAL BEFORE THE OFFER						
	310,479,227 Equity Shares of face value of ₹ 10 each <sup>(5)</sup>	3,104,792,270	-				
	Total	3,104,792,270					
С	PRESENT OFFER						
	Offer of up to [●] Equity Shares of face value of ₹10 each aggregating up to ₹ [●]	[•]	[•]				
	million <sup>(2)</sup>						
	of which						
	Fresh Issue of up to [●] Equity Shares aggregating up to ₹ 3,650.00 million <sup>(2)</sup>	[•]	[•]				
	Offer for Sale of up to 41,248,162 Equity Shares aggregating up to ₹[•] million <sup>(3)</sup>	[•]	[•]				
	Which includes						
	Employee Reservation Portion of up to [•] Equity Shares <sup>(4)</sup>						
D	ISSUED, SUBSCRIBED AND PAID-UP SHARE CAPITAL AFTER THE OFFER	۲. Contraction of the second					
	[●] Equity Shares of face value of ₹ 10 each	[•]	[●]				
E	SECURITIES PREMIUM ACCOUNT						
	Before the Offer		3,710.02 million				
	After the Offer		[•]				

\* To be updated upon finalisation of the Offer Price, and subject to the Basis of Allotment.

(1) For details of changes in the authorised share capital of our Company since incorporation, see "History and Certain Corporate Matters – Amendments to our Memorandum of Association" on page 188.

(2) The Offer including the Fresh Issue of up to ₹3,650 million has been authorised by our Board pursuant to the resolution passed at their meeting dated December 15, 2022 and October 13, 2023 and by our Shareholders pursuant to the special resolution passed at their extraordinary general meeting dated December 17, 2022.

(3) The Selling Shareholders have severally and not jointly confirmed and approved their respective participation in the Offer for Sale and their respective eligibility to participate in the Offer for Sale in accordance with the SEBI ICDR Regulations. For further details, see "The Offer" and "Other Regulatory and Statutory Disclosures" on pages 72 and 364 respectively.

(4) Eligible Employees bidding in the Employee Reservation Portion must ensure that the maximum Bid Amount does not exceed ₹500,000 (net of employee discount, if any). However, the initial Allotment to an Eligible Employee in the Employee Reservation Portion shall not exceed ₹200,000 (net of employee discount, if any). Only in the event of an under-subscription in the Employee Reservation Portion post the initial Allotment, such unsubscribed portion may be Allotted on a proportionate basis to Eligible Employees Bidding in the Employee Reservation Portion, for a value in excess of ₹200,000 (net of employee discount, if any), subject to the total Allotment to an Eligible Employee not exceeding ₹500,000.

(5) For details in relation to the bonus issuance of Equity Shares on May 11, 2022, see, "-Notes to the Capital Structure – Share capital history of our Company – (a) Equity share capital" on page 88.

# Notes to the Capital Structure

# 1. Share capital history of our Company

(rest of this page has been intentionally left blank)

# (a) **Equity share capital**

The history of the equity share capital of our Company is set forth below:

Equity Shares having a face value of  $\gtrless 10$  each

Date of allotment of Equity Shares	Nature of allotment	Nature of consideration	Number of Equity Shares	Cumulative number of Equity Shares	Face value per Equity Share (in ₹)	Issue price per Equity Share (in ₹)	Name of allottees/ shareholders
September 16, 2016	Allotment pursuant to initial subscription to the Memorandum of Association	Cash	10,000	10,000	10	10	Allotment of 9,000 Equity Shares to Varun Alagh and 1,000 Equity Shares to Ghazal Alagh (as initial subscribers to the Memorandum of Association)
September 1, 2018	Private placement/ preferential allotment	Cash	200	10,200	10	54,522	Allotment of 100 Equity Shares each to Stellaris and Fireside Ventures Fund
March 6, 2020	Allotment pursuant to ESOP 2018	Cash	7	10,207	10	54,512	Allotment of seven Equity Shares to Nikunj Dujari
February 4, 2021	Allotment pursuant to ESOP 2018	Cash	3	10,210	10	25,889	Allotment of three Equity Shares to Mihir Kumar Choudhary
February 4, 2021	Allotment pursuant to ESOP 2018	Cash	15	10,225	10	54,512	Allotment of eight Equity Shares to Abhishek Gupta, five Equity Shares to Kunwarjeet Singh Grover and two Equity Shares to Siddharth Sharma
January 6, 2022	Allotment pursuant to ESOP 2018	Cash	1	10,226	10	25,888.79	Allotment of one Equity Share to Mihir Kumar Choudhary
January 6, 2022	Allotment pursuant to ESOP 2018	Cash	8	10,234	10	54,512	Allotment of three Equity Shares to Abhishek Gupta, two Equity Shares each to Kunwarjeet Singh Grover and Ashutosh Kr. Mamgain and one Equity Share to Vidushi Goyal
January 6, 2022	Allotment pursuant to ESOP 2018	Cash	22	10,256	10	263,565.86	Allotment of four Equity Shares each to Abhishek Raj Pandey and Raman Preet Sohi, three Equity Shares each to Jayant Chauhan, Sambit Dash and Ashish Mishra, two Equity Shares to Pooja Agrawal and one Equity Share each to Vipul Maheshwari, Akshit Johri and Durgesh Agarwal
Pursuant to a Sharehol	der's resolution dated April 28, 202	22, 290 equity sha	res of face valu	e of ₹ 100 were	sub divided to	290 equity shar	es of face value of ₹90 and 290 equity shares of face value of ₹10.
May 11, 2022	Bonus issue in the ratio of 1:12,899	NA	136,032,854	136,043,400	10	NA	Allotment of 106,829,518 Equity Shares to Varun Alagh, 10,164,412 Equity Shares to Ghazal Alagh, 12,899 Equity Share to Durgesh Agarwal, 1,844,557 Equity Shares each to Fireside Ventures Fund and Stellaris, 5,159,600 Equity Shares to PXV VI, 90,293 Equity Shares to Dilipkumar Karodimal Khandelwal,

Date of allotment of Equity Shares	Nature of allotment	Nature of consideration	Number of Equity Shares	Cumulative number of Equity Shares	Face value per Equity Share (in ₹)	Issue price per Equity Share (in ₹)	Name of allottees/ shareholders
							3,302,144 Equity Shares to Sofina, 348,273 Equity Shares to Vishal Agrawal*, 2,850,679 Equity Shares to Sequoia Capital, 1,393,092 Equity Shares to Shilpa Shetty Kundra*, 1,315,698 Equity Shares to Evolvence India Fund III Ltd* and 877,132 Equity Shares to Evolvence India Coinvest PCC, invested through its Cell E*
September 13, 2022	Preferential allotment	Cash	230,435	136,273,835	10	262.40	Allotment to Shilpa Shetty Kundra
September 22, 2022	Allotment pursuant to ESOP 2018	Cash	29,025	136,302,860	10	20.43	Allotment to Nitin Malhotra
November 24, 2022	Allotment pursuant to ESOP 2018	Cash	33,476	136,336,336	10	20.43	Allotment of 12,900 Equity Shares to Divyapreet Singh and 20,576 Equity Shares to Saurabh Jyot Singh
October 3, 2023	Conversion of outstanding NCCCPS of our Company	NA	170,447,700	306,784,036	10		Allotment of 55,444,200 Equity Shares to PXV VI, 30,482,700 Equity Shares to Fireside Ventures Fund, 27,709,200 Equity Shares to Stellaris, 26,238,600 Equity Shares to Sofina Ventures, 11,248,800 Equity Shares to Sequoia Capital, 9,120,300 Equity Shares to Rishabh Harsh Mariwala, 2,386,500 Equity Shares to Kunal Bahl, 2,386,500 Equity Shares to Rohit Kumar Bansal, 2,115,600 Equity Shares to Evolvence India Fund II Ltd, 1,393,200 Equity Shares to Kanwaljit Singh, 1,496,400 to Suhail Sameer and 425,700 Equity Shares to Redwood Trust
October 10, 2023	Allotment pursuant to ESOP Schemes	Cash	2,637,545	310,479,227	10		Allotment of 22,575 Equity Shares to Shivang Jain, 33,863 Equity Shares to Divya Gupta, 19,350 Equity Shares to Lily Jalan, 38,700 Equity Shares to Neel Kant, 28,219 Equity Shares to Nidhi Mehta, 1,787 Equity Shares to Abhinav Srivastava, 4,031 Equity Shares to Jatinder Gujral, 12,900 Equity Shares to Rewa Ravneet Singh, 12,094 Equity Shares to Suchi Garg, 6,450 Equity Shares to Mayank Sanwal, 9,527 Equity Shares to Snigdha Anand, 58,050 Equity Shares to Amit Kumar Yadav, 38,700 Equity Shares to Dhruv Mehta, 32,250 Equity Shares to Mohit Shankar Srivastava, 20,963 Equity Shares to Aanchal Bhatia, 24,188 Equity Shares to Ankur Chaudhary, 21,769 Equity Shares to Ritesh Kumar Jha, 20,963 Equity Shares to Smriti Khatri, 20,963 Equity Shares to Saurabh Bisht, 11,288 Equity Shares to Tushar Ghosh, 21,769 Equity Shares to Jayant Chauhan, 367,650 Equity Shares to Zairus Master, 346,688 Equity Shares to Raman Preet Sohi, 127,000 Equity Shares to Avinash Dhagat,

Date of allotment of Equity Shares	Nature of allotment	Nature of consideration	Number of Equity Shares	Cumulative number of Equity Shares	Face value per Equity Share (in ₹)	Issue price per Equity Share (in ₹)	Name of allottees/ shareholders
							45,000 Equity Shares to Pooja Agarwal, 93,525 Equity Shares to Vipul Maheshwari and 72,563 Equity Shares to Karan Veen Singh Bajwa.
			1,055,550		10		Allotment of 206,400 Equity Shares to Mihir Kumar Choudhary, 30,000 Equity Shares to Vidushi Goyal, 522, 450 Equity Shares to Abhishek Gupta, 206,400 Equity Shares to Ashutosh Kumar Mamgain and 90,300 Equity Shares to Siddharth Sharma.
			2,096		10	253.41	Allotment of 2,096 Equity Shares to Aanchal Bhatia

\* Pursuant to the split of 290 equity shares of face value of ₹100 into 290 equity shares of face value of ₹90 and 290 equity shares of face value of ₹10. Shilpa Shetty Kundra, Vishal Agrawal, Evolvence India Fund III Ltd and Evolvence India Coinvest PCC, invested through its Cell E, also held Equity Shares having face value of ₹10 as on the date of this bonus issuance and hence were allotted such Equity Shares pursuant to the bonus issuance on May 11, 2022. For further details in relation to the equity shares having face value of ₹100 and ₹90, see, "-Notes to the Capital Structure – Share capital history of our Company – (a) Equity share capital – Equity shares having a face value of ₹10 and ₹90 each" on page 90.

^ The consideration was paid by the respective Shareholders at the time of allotment of such NCCCPS.

*Equity shares having a face value of ₹100 and ₹90 each* 

Date of allotment/ buy back of equity shares	Nature of allotment/ details of buy back	Nature of consideration	Number of equity shares allotted/ bought back	Face value per equity share (in ₹)	Issue price/ buy back price per equity share (in ₹)	Name of allottees/ shareholder/ persons from whom equity shares were bought back						
May 16, 2018	Private placement	Cash	290	100	25,888.59	Allotment of 290 equity shares to Shilpa Shetty Kundra <sup>(1)</sup>						
Accordingly, pursuant	Pursuant to a Shareholder's resolution dated April 28, 2022, 290 equity shares of face value of ₹100 were sub divided to 290 equity shares of face value of ₹10. Accordingly, pursuant to such split, Shilpa Shetty Kundra, Evolvence India Fund III Ltd, Evolvence India Coinvest PCC, invested through its Cell E and Vishal Agrawal hold 108, 102, 68 and 12 equity shares having a face value of ₹90 each, respectively.											
September 13, 2022	Buy back	-	(290)	90	90	Buy-back of 12 equity shares from Vishal Agarwal, buy back of 102 equity shares from Evolvence India Fund III Ltd, buy back of 68 equity shares from Evolvence India Coinvest PCC, invested through its Cell E and buy back of 108 equity shares from Shilpa Shetty Kundra						

(1) On September 11, 2021, 12 equity shares having face value of ₹100 each were transferred from Shilpa Shetty Kundra to Vishal Agrawal. Further, on December 7, 2021, 102 and 68 equity shares having face value of ₹100 each were transferred from Shilpa Shetty Kundra to Evolvence India Fund III Ltd and Evolvence India Coinvest PCC, invested through its Cell E, respectively

As on the date of this RHP, there are no issued, subscribed and paid up equity shares having face value ₹90 and ₹100.

#### (b) **Preference share capital**

The history of the preference share capital of our Company is set forth in the table below:

Date of allotment of Preference Shares	Nature of allotment	Nature of consideration	Number of Preference Shares	Face value per Preference Share (in ₹)	Issue price per Preference Share (in ₹)	Name of allottees/ shareholders
Class A NCCCPS						
December 5, 2016	Rights issue	Cash	581	10	12,953	Allotment of 233 Class A NCCCPS to Kanwaljit Singh, managing trustee on behalf of Fireside Ventures Trust, 116 Class A NCCCPS each to Suhail Sameer, Vijay Nehra and Shashank Shekhar
October 3, 2023	Conversion of Class A NCCCPS into Equity Shares	NA	(581)	10	NA^	209 Class A NCCCPS held by PXV VI were converted to 2,696,100 Equity Shares, 116 Class A NCCCPS held by Suhail Sameer were converted to 1,496,400 Equity Shares, 108 Class A NCCCPS held by Kanwaljit Singh were converted to 1,393,200 Equity Shares, 64 Class A NCCCPS held by Sofina were converted to 825,600 Equity Shares, 33 Class A NCCCPS held by Sequoia Capital were converted to 425,700 Equity Shares, 21 Class A NCCCPS held by Fireside Ventures Fund were converted to 270,900 Equity Shares, 21 Class A NCCCPS held by Stellaris were converted to 270,900 Equity Shares, 21 Class A NCCCPS held by Stellaris were converted to 270,900 Equity Shares and 9 Class A NCCCPS held by Redwood Trust were converted to 116,100 Equity Shares
Class B NCCCPS	<u> </u>					
August 29, 2017	Rights issue	Cash	1,885	10	25,888.59	Allotment of 1,347 Class B NCCCPS to Fireside Ventures Fund and 269 Class B NCCCPS each to Kunal Bahl and Rohit Kumar Bansal
October 3, 2023	Conversion of Class B NCCCPS into Equity Shares	NA	(1,885)	10	NA^	199 Class B NCCCPS held by Fireside Ventures Fund were converted to 2,567,100Equity Shares, 85 Class B NCCCPS held by Rohit Kumar Bansal were converted to 1,096,500 Equity Shares, 85 Class B NCCCPS held by Kunal Bahl were converted to 1,096,500 Equity Shares, 1,062 Class B NCCCPS held by Sofina were converted to 13,699,800 Equity Shares and 454 Class B NCCCPS held by PXV VI were converted to 5,856,600 Equity Shares
Class C NCCCPS						
September 1, 2018	Private placement/ preferential allotment	Cash	4,845	10	54,522	Allotment of 2,131 Class C NCCCPS to Stellaris, 1,780 Class C NCCCPS to Fireside Ventures Fund, 734 Class C NCCCPS to Rishabh Harsh Mariwala and 100 Class C NCCCPS each to Kunal Bahl and Rohit Kumar Bansal
October 3, 2023	Conversion of Class C NCCCPS into Equity Shares	NA	(4,845)	10	NA^	1,780 Class C NCCCPS held by Fireside Ventures Fund were converted to 22,962,000 Equity Shares, 100 Class C NCCCPS held by Rohit Kumar Bansal were converted to 1,290,000Equity Shares, 100 Class C NCCCPS held by Kunal Bahl were converted

Date of allotment of Preference Shares	Nature of allotment	Nature of consideration	Number of Preference Shares	Face value per Preference Share (in ₹)	Issue price per Preference Share (in ₹)	Name of allottees/ shareholders
						to 1,290,000 Equity Shares, 642 Class C NCCCPS held by Rishabh Harsh Mariwala were converted to 8,281,800 Equity Shares, 252 Class C NCCCPS held by Sofina were converted to 3,250,800 Equity Shares. 1,764 Class C NCCCPS held by Stellaris were converted to 22,755,600 Equity Shares and 207 Class C NCCCPS held by PXV VI were converted to 2,670,300 Equity Shares
Class D NCCCPS						
January 3, 2020	Preferential allotment	Cash	4,161	10	310,089.89	Allotment of 363 Class D NCCCPS each to Fireside Ventures Fund and Stellaris, 3,346 Class D NCCCPS to PXV VI, 65 Class D NCCCPS to Rishabh Harsh Mariwala and 24 Class D NCCCPS to Redwood Trust
October 3, 2023	Conversion of Class D NCCCPS into Equity Shares	NA	(4,161)	10	NA^	363 Class D NCCCPS held by Fireside Ventures Fund were converted to 4,682,700 Equity Shares, 65 Class D NCCCPS held by Rishabh Harsh Mariwala were converted to 838,500 Equity Shares, 363 Class D NCCCPS held by Stellaris were converted to 4,682,700 Equity Shares, 3,346 Class D NCCCPS held by PXV VI were converted to 43,163,400 Equity Shares and 24 Class D NCCCPS held by Redwood Trust were converted to 309,600 Equity Shares
Class E NCCCPS						
July 22, 2021	Preferential allotment	Cash	656	10	2,243,696	Allotment of 656 Class E NCCCPS to Sofina
July 26, 2021	Preferential allotment	Cash	246	10	2,243,696	Allotment of 164 Class E NCCCPS to Evolvence India Fund III Ltd and 82 Class E NCCCPS to PXV VI
October 3, 2023	Conversion of Class E NCCCPS into Equity Shares	NA	(902)	10	NA^	656 Class E NCCCPS held by Sofina were converted to 8,462,400 Equity Shares, 164 Class E NCCCPS held by Evolvence India Fund III were converted to 2,115,600 Equity Shares and 82 Class E NCCCPS held by PXV VI were converted to 1,057,800 Equity Shares
Class F NCCCPS	· · · · · ·					
December 31, 2021	Preferential allotment	Cash	839	10	3,385,049	Allotment of 839 Class F NCCCPS to Sequoia Capital

Date of allotment of Preference Shares	Nature of allotment	Nature of consideration	Number of Preference Shares	Face value per Preference Share (in ₹)	Issue price per Preference Share (in ₹)	Name of allottees/ shareholders
October 3, 2023	Conversion of Class F NCCCPS into Equity Shares		(839)	10		839 Class F NCCCPS held by Sequoia Capital were converted to 10,823,100 Equity Shares

^ The consideration was paid by the respective Shareholders at the time of allotment of such NCCCPS.

# 2. Shares issued for consideration other than cash or out of revaluation reserves (excluding bonus issuance)

Our Company has not issued any Equity Shares, for consideration other than cash or out of the revaluation reserves, as on the date of this Red Herring Prospectus.

# 3. Shares issued under Sections 391 to 394 of the Companies Act, 1956 or Sections 230 to 234 of the Companies Act, 2013

Our Company has not allotted any equity shares and Preference Shares pursuant to any scheme approved under Sections 391 to 394 of the Companies Act, 1956 or Sections 230 to 234 of the Companies Act, 2013.

# 4. Securities or Equity Shares issued at a price lower than the Offer Price in the preceding one year

The Offer Price is  $[\bullet]$ . For further details in relation to the issuances in preceding one year, see "-*Notes to the Capital Structure – Share capital history of our Company – (a) Equity share capital*" on page 88.

# 5. Shareholding pattern of our Company

The table below presents the shareholding pattern of our Company as on the date of filing of this Red Herring Prospectus:

Catego ry (I)	Category of sharehold er (II)	Number of sharehold ers (III)	Number of fully paid-up equity shares held (IV)	er of partly paid-	of shares underlyi ng Deposito ry	Total number of shares held (VII) =(IV)+(V)+ (VI)	Shareholdi ng as a % of total number of shares (calculated	class of securities (IX)			of shares Underlyin g Outstandi ng	Shareholdi ng, as a % assuming full conversion of convertible	Locke shar <u>(XI</u>	ed in res <u>I)</u>	Numb Sha pledg other encum (XI	res ed or wise bered II)	Number of equity shares held in dematerializ ed form <u>(XIV)</u>	
				held (V)	Receipts (VI)		as per SCRR, 1957) (VIII) As a % of (A+B+C2)	Class e.g.: Equity Shares	Class e.g.: Other s	Total	as a % of	e securities	securities ( as a percentage	er (a)		er (a)	As a % of total Share s held (b)	
(A)	Promoter s and Promoter Group	7	117,002,850	-	-	117,002,850	37.41	117,002,850	-	117,002,850	37.41	-	37.41		-		-	117,002,850
(B) I	Public Non Promoter - Non Public	- 71	193,476,377	-	-	193,476,377	62.59	193,476,377	-	193,476,377	62.59	-	62.59		-		-	193,476,377
(C1)	Shares underlyin g depositor y receipts	-		-	-	-	-	-	-	-	-	-	-		-		-	-
(C2)	Shares held by employee trusts Total	78	310,479,227	-	-	310,479,227		310,479,227	-	310,479,227	100	-	100		-		-	310,479,227

# 6. Details of equity shareholding of the major shareholders of our Company:

a) Set forth below is a list of shareholders holding 1% or more of the issued and paid-up equity share capital of our Company, as on the date of this Red Herring Prospectus:

S. No.	Name of the Shareholder	Number of Equity Shares	Percentage of the pre-Offer equity share capital on a fully diluted basis (%)*
1.	Varun Alagh	106,737,150	34.13
2.	PXV VI^	60,604,200	19.38
3.	Fireside Ventures Fund^	32,327,400	10.34
4.	Stellaris^	29,553,900	9.45
5.	Sofina^	29,541,000	9.45
6.	Sequoia Capital^	14,099,700	4.51
7.	Ghazal Alagh	10,064,700	3.22
8.	Rishabh Harsh Mariwala^	9,120,300	2.92
9.	Evolvence India Fund III Ltd^	3,431,400	1.10

Calculated on the basis of total Equity Shares held and such number of Equity Shares which will result upon conversion of vested options under the ESOP Schemes.

Pursuant to resolutions each dated October 3, 2023 passed by our Board and Shareholders, (i) 164 NCCCPS held by Evolvence India Fund III Ltd were converted to 2,115,600 Equity Shares; (ii) 2,363 NCCCPS held by Fireside Ventures Fund were converted to 30,482,700 Equity Shares; (iii) 2,034 NCCCPS held by Sofina were converted to 26,238,600 Equity Shares; (iv) 2,148 NCCCPS held by Stellaris were converted to 27,709,200 Equity Shares; and (v) 707 NCCCPS held by Rishabh Harsh Mariwala were converted to 9,120,300 Equity Shares. For details, see "Notes to the Capital Structure –Share capital history of our Company" on page 87.

b) Set forth below is a list of shareholders holding 1% or more of the issued and paid-up equity share capital of our Company, as of 10 days prior to the date of this Red Herring Prospectus:

S. No.	Name of the Shareholder	Number of Equity Shares	Percentage of the pre-Offer equity share capital on a fully diluted basis (%)*
1.	Varun Alagh	106,737,150	34.54
2.	PXV VI^	60,604,200	19.61
3.	Fireside Ventures Fund^	32,327,400	10.46
4.	Stellaris^	29,553,900	9.56
5.	Sofina^	29,541,000	9.56
6.	Sequoia Capital^	14,099,700	4.56
7.	Ghazal Alagh	10,064,700	3.26
8.	Rishabh Harsh Mariwala^	9,120,300	2.95
9.	Evolvence India Fund III Ltd^	3,431,400	1.11

<sup>4</sup> Calculated on the basis of total Equity Shares held and such number of Equity Shares which will result upon conversion of vested options under the ESOP Schemes.

Pursuant to resolutions each dated October 3, 2023 passed by our Board and Shareholders, (i) 164 NCCCPS held by Evolvence India Fund III Ltd were converted to 2,115,600 Equity Shares; (ii) 2,363 NCCCPS held by Fireside Ventures Fund were converted to 30,482,700 Equity Shares; (iii) 2,034 NCCCPS held by Sofina were converted to 26,238,600 Equity Shares; (iv) 2,148 NCCCPS held by Stellaris were converted to 27,709,200 Equity Shares; and (v) 707 NCCCPS held by Rishabh Harsh Mariwala were converted to 9,120,300 Equity Shares. For details, see "Notes to the Capital Structure –Share capital history of our Company" on page 87.

Set forth below is a list of shareholders holding 1% or more of the issued and paid-up equity share capital of our Company, as of one year prior to the date of this Red Herring Prospectus:

S. No.	Name of the Shareholder	Number of Equity Shares	Number of NCCCPS <sup>^</sup>	Percentage of the pre-Offer equity share capital on a fully diluted basis (%)*
1.	Varun Alagh	106,737,650	-	34.35
2.	PXV VI^	5,160,000	4,298	19.51
3.	Fireside Ventures Fund^	1,844,700	2,363	10.40
4.	Stellaris^	1,844,700	2,148	9.51
5.	Sofina^	3,302,400	2,034	9.51
6.	Sequoia Capital^	2,850,900	872	4.54
7.	Ghazal Alagh	10,065,200	-	3.24
8.	Rishabh Harsh Mariwala^	-	707	2.94
9.	Evolvence India Fund III Ltd^	1,315,800	164	1.10

\* Calculated on the basis of total Equity Shares held and such number of Equity Shares which will result upon conversion of outstanding NCCCPS and vested options under the ESOP Schemes.

As of one year prior to the date of this Red Herring Prospectus, (i) PXV VI held 4,298 NCCCPS which were converted to 55,444,200 Equity Shares; (ii) Fireside Ventures Fund held 2,363 NCCCPS which were converted to 30,482,700 Equity Shares; (iii) Stellaris held 2,148 NCCCPS which were converted to 27,709,200 Equity Shares; (iv) Sofina held 2,034 NCCCPS which were converted to 26,238,600 Equity Shares; (v) 872 NCCCPS held by Sequoia Capital were converted to 11,248,800 Equity Shares; (vi) Rishabh Harsh Mariwala held 707 NCCCPS which were converted to 9,120,300 Equity Shares; and (vii) Evolvence India Fund III Ltd held 164 NCCCPS which were converted to 2,115,600 Equity Shares pursuant to resolution dated October 3, 2023 passed by our Board

c)

and Shareholders respectively. For details, see "Notes to the Capital Structure –Share capital history of our Company" on page 87

# d) Set forth below is a list of shareholders holding 1% or more of the issued and paid-up equity share capital of our Company, as of two years prior to the date of this Red Herring Prospectus:

S. No.	Name of the Shareholder	Number of Equity Shares	Number of NCCCPS <sup>^</sup>	Percentage of the pre-Offer equity share capital on a fully diluted basis (%)* <sup>^</sup>
1.	Varun Alagh	8,499	-	36.85
2.	PXV VI	400	4,298	20.37
3.	Fireside Ventures Fund	143	2,363	10.87
4.	Stellaris	143	2,148	9.93
5.	Sofina	230	2,034	9.82
6.	Ghazal Alagh	788	-	3.42
7.	Rishabh Harsh Mariwala	-	707	3.07
8.	Shilpa Shetty Kundra	290	-	1.26

\* Calculated on the basis of total Equity Shares held and such number of Equity Shares which will result upon conversion of outstanding NCCCPS and vested options under the ESOP Schemes.

As of two years prior to the date of this Red Herring Prospectus, (i) PXV VI held 4,298 NCCCPS which were converted to 55,444,200 Equity Shares; (ii) Fireside Ventures Fund held 2,363, NCCCPS which were converted to 30,482,700 Equity Shares; (iii) Stellaris held 2,148 NNCPS which were converted to 27,709,200 Equity Shares (iv) Sofina held 2,034 NCCCPS which were converted to 26,238,600 Equity Shares; and (v) Rishabh Harsh Mariwala held 707 NCCCPS which were converted to 9,120,300 Equity Shares pursuant to resolution dated October 3, 2023 passed by our Board and Shareholders respectively. For details, see "Notes to the Capital Structure –Share capital history of our Company" on page 87.

# 7. History of the equity share capital held by our Promoters

As on the date of this Red Herring Prospectus, our Promoters, i.e. Varun Alagh and Ghazal Alagh in aggregate hold 116,801,850 Equity Shares, representing 37.35% of the issued, subscribed and paid-up equity share capital of our Company, calculated on a fully diluted basis. The details regarding our Promoters' shareholding are set forth below.

# a) Build-up of Promoters' equity shareholding in our Company

The build-up of the equity shareholding of our Promoters since incorporation of our Company is set forth below.

Date of allotment/ transfer	Nature of transaction	Number of equity shares allotted/ transferred	Nature of considera tion	Face value per equity share (₹)	Issue price/ transfer price per equity share (₹)	Percentage of the pre- Offer capital (%)^	Percenta ge of fully diluted post- Offer capital (%)
Varun Alagh							
September 16, 2016	Allotment pursuant to initial subscription to the Memorandum of Association	9,000	Cash	10	10	Negligible	[•]
	Transfer to PXV VI	(400)	Cash	10	263,576.41	Negligible	
January 3, 2020	Transfer to Stellaris	(43)	Cash	10	263,576.41	Negligible	
January 3, 2020	Transfer to Fireside Ventures Fund	(43)	Cash	10	263,576.41	Negligible	[•]
September 7, 2021	Transfer to Vishal Agrawal	(15)	Cash	10	2,019,326.40	Negligible	[•]
January 27, 2022	Transfer to Sequoia Capital	(191)	Cash	10	3,385,049	Negligible	[•]
March 8, 2022	Transfer to Sofina	(26)	Cash	10	3,385,049	Negligible	[•]
May 11, 2022	Bonus issue in the ratio of 1:12,899	106,829,518	NA	10	NA	34.17	[•]
September 22, 2022	Transfer to Mukesh Alagh	(50,000)	NA	10	Gift	(0.02)	[•]
September 22, 2022	Transfer to Jaspal Alagh	(50,000)	NA	10	Gift	(0.02)	[•]
December 15, 2022 <sup>&amp;</sup>	Transfer of 10 Equity Shares each to Pratistha Das, Rahul Bhandari, Bhishm Sharma, Rahul Agrawal, Sanchi Aggarwal, Subham Singha Roy, Anjela Arun Massey, Aditya Sharma,	(150)	NA	10	Gift	Negligible	[•]

Date of allotment/ transfer	Nature of transaction	Number of equity shares allotted/ transferred	Nature of considera tion		Issue price/ transfer price per equity share (₹)	Percentage of the pre- Offer capital (%)^	Percenta ge of fully diluted post- Offer capital (%)
	Abishek Bhat, Pragya Prasun, Apoorva Goel, Aditya Mishra, Bhavesh Ambalal Jain, Subham Kumar Panigrahi and Monika Yadav						
October 3, 2023	Varun Alagh Trust	(500)	NA	10	Gift	Negligible	[•]
Sub-Total (A)		106,737,150				34.13	[•]
Ghazal Alagh							
September 16, 2016	Allotment pursuant to initial subscription to the Memorandum of Association	1,000	Cash	10	10	Negligible	[•]
March 4, 2021	Transfer to Sofina	(212)	Cash	10	1,088,755	Negligible	[•]
May 11, 2022	Bonus issue in the ratio of 1:12,899	10,164,412	NA	10	NA	3.25	[•]
September 22, 2022	Transfer to Sunita Sahni	(100,000)	NA	10	Gift	(0.03)	[•]
October 3, 2023	Ghazal Alagh Trust	(500)	NA	10	Gift	Negligible	[•]
Sub-Total (B)		10,064,700				3.22	
Total (A+B)	Total (A+B)				hanoa mhich mill	37.35	

Calculated on the basis of total Equity Shares held and such number of Equity Shares which will result upon conversion of outstanding vested options under the ESOP Schemes

& Transfer noted by the Board pursuant to a resolution dated December 15, 2022.

All the Equity Shares held by our Promoters were fully paid-up on the respective dates of allotment of such Equity Shares. As on the date of this Red Herring Prospectus, none of the Equity Shares held by our Promoters are pledged.

# b) Shareholding of our Promoters and Promoter Group

The details of shareholding of our Promoters and members of the Promoter Group as on the date of this Red Herring Prospectus are set forth below:

S. No.	Name of the shareholder	Pre-Offer number of Equity Shares	Percentage of the pre-Offer equity share capital (on a fully diluted basis) (%)	Number of ESOPs outstanding	Post-Offer number of Equity Shares	Percentage of the post-Offer equity share capital (%)
Promo	ters					
1.	Varun Alagh	106,737,150	34.13	Nil	[•]	[•]
2.	Ghazal Alagh	10,064,700	3.22	Nil	[•]	[•]
Total (	(A)	116,801,850	37.35	Nil	[•]	[•]
Promo	ter Group					
1.	Mukesh Alagh	50,000	0.02	Nil	[•]	[•]
2.	Jaspal Alagh	50,000	0.02	Nil	[•]	[•]
3.	Sunita Sahni	100,000	0.03	Nil	[•]	[•]
4.	Varun Alagh Trust	500	Negligible	Nil	[•]	[•]
5.	Ghazal Alagh Trust	500	Negligible	Nil	[•]	[•]
Total(B)		201,000	0.06	Nil	[•]	[•]
Total (A+B)		117,002,850	37.41	Nil	[•]	[•]

# 8. Details of Promoters' Contribution and Lock-in

a) In accordance with Regulation 14 and Regulation 16(1) of the SEBI ICDR Regulations, an aggregate of 20% of the fully diluted post-Offer equity share capital of our Company held by our Promoters, shall be locked in for a period of 18 months, or such other period as prescribed under the SEBI ICDR Regulations, as minimum promoters' contribution from the date of Allotment ("**Promoters' Contribution**"), and our Promoters' shareholding in excess of 20% of the fully diluted post-Offer equity share capital shall be locked in for a period of six months from the date of Allotment.

b) The details of the Equity Shares to be locked-in for a period of 18 months, or such other period as prescribed under the SEBI ICDR Regulations from the date of Allotment as Promoters' Contribution are set forth in the table below:

Name of Promoter	Number of Equity Shares locked-in	Date of allotment/ transfer of Equity Shares	Nature of transactio n	Face value per Equity Share (₹)	Issue/ acquisition price per Equity Share (₹)	Percentag e of pre- Offer paid-up equity share capital	Percentag e of post- Offer paid-up Equity Share capital*	Date up to which the Equity Shares are subject to lock in
[•]	[•]	[•]	[•]	[•]	[•]	[•]	[•]	[•]
[•]	[•]	[•]	[•]	[•]	[•]	[•]	[•]	[•]
Total	[•]	[•]	[•]	[•]	[•]	[•]	[•]	[•]

Subject to finalisation of the Basis of Allotment.

Our Promoters have given their consent to include such number of Equity Shares held by them as disclosed above, constituting 20% of the fully diluted post-Offer equity share capital of our Company as Promoters' Contribution. Our Promoters have agreed not to sell, transfer, charge, pledge or otherwise encumber in any manner the Promoters' Contribution from the date of filing this Red Herring Prospectus, until the expiry of the lock-in period specified above, or for such other time as required under SEBI ICDR Regulations, except as may be permitted, in accordance with the SEBI ICDR Regulations.

c) Our Company undertakes that the Equity Shares that are being locked-in are not ineligible for computation of Promoters' contribution in terms of Regulation 15 of the SEBI ICDR Regulations. For details of the build-up of the share capital held by our Promoters, see "- *History of the equity share capital held by our Promoters*" on page 97.

In this connection, we confirm that the Equity Shares considered as Promoters' Contribution:

- have not been acquired during the immediately preceding three years from the date of this Red Herring Prospectus for consideration other than cash and any revaluation of assets or capitalisation of intangible assets was not involved in such transactions;
- did not result from a bonus issue during the immediately preceding three years from the date of this Red Herring Prospectus, by utilisation of revaluation reserves or unrealised profits of our Company, or from bonus issue against Equity Shares which are otherwise ineligible for Promoters' Contribution;
- (iii) are not acquired or subscribed to during the immediately preceding year from the date of this Red Herring Prospectus at a price lower than the price at which the Equity Shares are being offered to the public in the Offer; and
- (iv) are not subject to any pledge or any other encumbrance.

Further, our Company has not been formed by conversion of a partnership firm or a limited liability partnership firm into a company and hence, no Equity Shares have been issued in the one year immediately preceding the date of this Red Herring Prospectus pursuant to conversion from a partnership firm or limited liability partnership.

# 9. Details of Equity Shares locked-in for six months:

In addition to the 20% of the fully diluted post-Offer shareholding of our Company held by our Promoters locked in for 18 months, the entire pre-Offer equity share capital of our Company will be locked-in for a period of six months from the date of Allotment except for (i) any Equity Shares held by the employees (whether currently employees or not) of our Company which have been or will be allotted to them under the ESOP Schemes; and (ii) the Equity Shares held by Shareholders who are VCFs, Category I AIFs, Category II AIFs or FVCIs, provided that such Equity Shares will be locked-in for a period of at least six months from the date of purchase by such VCFs or Category I AIFs or Category II AIFs or FVCI Shareholders respectively, subject to the provisions of Regulation 8A(c) of the SEBI ICDR Regulations. In accordance with Regulation 8A(c) of the SEBI ICDR Regulations, for Shareholders holding (individually or with persons acting in concert) more than 20% of pre-Offer shareholding of our Company on a fully diluted basis, the provisions of lock-in as specified under Regulation 17 of the SEBI ICDR Regulations is not applicable. Stellaris and Fireside Ventures Fund, being Category I AIFs each holding less than 20% of the pre – Offer share capital of the Company, are exempt from the lock – in period of six months from the date of purchase as envisaged under Regulation 17 of the SEBI ICDR Regulation 17 of the SEBI ICDR Regulations from the set of purchase as envisaged under Regulation 17 of the SEBI ICDR Regulations is not applicable.

# 10. Lock-in of the Equity Shares to be Allotted, if any, to the Anchor Investors

50% of the Equity Shares allotted to Anchor Investors under the Anchor Investor Portion shall be locked-in for a period of 90 days from the date of Allotment and the remaining Equity Shares allotted to Anchor Investors under the Anchor Investor Portion shall be locked-in for a period of 30 days from the date of Allotment.

# 11. Other requirements

As required under Regulation 20 of the SEBI ICDR Regulations, our Company shall ensure that the details of the Equity Shares locked-in are recorded by the relevant Depository.

Pursuant to Regulation 21(a) of the SEBI ICDR Regulations, the Equity Shares held by our Promoters, which are locked-in for a period of 18 months from the date of Allotment may be pledged as collateral security for loans granted by scheduled commercial banks, public financial institutions, NBFC-SI or housing finance companies, provided that such loans have been granted by such bank or institution for the purpose of financing one or more of the objects of the Offer and pledge of the Equity Shares is a term of sanction of such loans, which is not applicable in the context of this Offer.

Pursuant to Regulation 21(b) of the SEBI ICDR Regulations, the Equity Shares held by our Promoters which are locked-in for a period of six months from the date of Allotment may be pledged as collateral security for loans granted by scheduled commercial banks, public financial institutions, NBFC-SI or housing finance companies, provided that pledge of the Equity Shares is one of the terms of sanction of such loans.

In terms of Regulation 22 of the SEBI ICDR Regulations, Equity Shares held by our Promoters which are locked-in, may be transferred to the other Promoter or any member of our Promoter Group or a new promoter, subject to continuation of lock-in applicable with the transferee for the remaining period (and such transferees shall not be eligible to transfer until the expiry of the lock-in period) and compliance with provisions of the Takeover Regulations.

Further, in terms of Regulation 22 of the SEBI ICDR Regulations, Equity Shares held by persons (other than our Promoters) prior to the Offer and locked-in for a period of six months, may be transferred to any other person holding Equity Shares which are locked-in along with the Equity Shares proposed to be transferred, subject to the continuation of the lock-in with the transferee for the remaining period (and such transferees shall not be eligible to transfer until the expiry of the lock-in period) and compliance with the provisions of the Takeover Regulations.

- 12. Except for the allotment of Equity Shares upon exercise of options vested pursuant to the ESOP Schemes, the Fresh Issue, our Company presently does not intend or propose to alter its capital structure for a period of six months from the Bid/ Offer Opening Date, by way of split or consolidation of the denomination of Equity Shares or further issue of Equity Shares (including issue of securities convertible into or exchangeable, directly or indirectly for Equity Shares) whether on a preferential basis or by way of issue of bonus shares or on a rights basis or by way of further public issue of Equity Shares or otherwise.
- 13. Except for any issue of Equity Shares pursuant to Fresh Issue, exercise of options vested under the ESOP Schemes, there will be no further issue of Equity Shares whether by way of issue of bonus shares, preferential allotment, rights issue or in any other manner during the period commencing from the date of filing of this Red Herring Prospectus with SEBI until the Equity Shares have been listed on the Stock Exchanges.
- 14. As on the date of filing of this Red Herring Prospectus, the total number of Shareholders of our Company is 78.
- **15.** As on the date of this Red Herring Prospectus, all Equity Shares held by our Promoters are held in dematerialized form.
- 16. Except as disclosed under "*Notes to the Capital Structure Share Capital History of our Company Equity share capital*" and "*-History of the equity share capital held by our Promoters*" on pages 88 and 97, none of our Promoters, member of our Promoter Group or any of the Directors or their relatives, as applicable, have purchased or sold any securities of our Company during the period of six months immediately preceding the date of this Red Herring Prospectus.
- 17. There have been no financing arrangements whereby our Promoters, members of our Promoter Group, our Directors and their relatives, have financed the purchase by any other person of securities of our Company, other than the normal course of business, during a period of six months immediately preceding the date of filing of the Draft Red Herring Prospectus and this Red Herring Prospectus.
- **18.** Our Company, any of our Directors and the BRLMs have not entered into any buy back arrangements for purchase of Equity Shares from any person.
- **19.** The Equity Shares issued and transferred pursuant to the Offer shall be fully paid-up at the time of Allotment and there are no partly paid-up Equity Shares as on the date of this Red Herring Prospectus.

- **20.** The members of the Promoter Group (except the Promoters) shall not participate in the Offer nor receive any proceeds from the Offer.
- 21. No person connected with the Offer shall offer or make payment of any incentive, whether direct or indirect, in any manner, whether in cash or kind or otherwise, to any Bidder for making a Bid, except for fees or commission for services rendered in relation to the Offer.
- 22. As on the date of this Red Herring Prospectus, the BRLMs and their respective associates (as defined in the SEBI Merchant Bankers Regulations) do not hold any Equity Shares of our Company. The BRLMs and their affiliates may engage in the transactions with and perform services for our Company in the ordinary course of business or may in the future engage in commercial banking and investment banking transactions with our Company for which they may in the future receive customary compensation.
- 23. Except as disclosed in this section, there are no outstanding warrants, options or rights to convert debentures, loans or other instruments into, or which would entitle any person any option to receive Equity Shares as on the date of this Red Herring Prospectus.

# 24. Employee Stock Options Scheme of our Company

As on the date of this Red Herring Prospectus, the ESOP Schemes have a common pool pursuant to which the maximum number of Equity Shares that can be issued under the ESOP Schemes is 12,115,099.

# a. ESOP 2018

Our Company adopted the ESOP 2018 pursuant to the resolution passed by our Board on August 2, 2018 and the resolution passed by the Shareholders on August 13, 2018. The ESOP 2018 was further amended pursuant to the resolutions passed by the Board and Shareholders dated December 15, 2022 and December 17, 2022, respectively. The ESOP 2018 is in compliance with the SEBI SBEB & SE Regulations.

The details of the ESOP 2018, as certified by B.B. & Associates, Chartered Accountants dated October 23, 2023, through their certificate, are as follows:

Particulars	Details					
	Financial Year/Period	Total number of options granted	Resultant number of Equity Shares			
	Financial Year ended March 31, 2021	168	2,167,200^			
Options granted	Financial Year ended March 31, 2022	198	2,554,200^			
options granted	Financial Year ended March 31, 2023	1,060,424	1,060,424			
	For the three months period ended June 30, 2023	323,112	323,112			
	For the period commencing from July 1, 2023 until the date of this Red Herring Prospectus	201,262	201,262			
No. of employees to whom	Employees of the Company: 179					
options were granted*	Employees of the Subsidiaries: 4					
Options outstanding as on date of the RHP <sup>#</sup>						
Exercise price of options (in ₹)^	₹ 10.00 - ₹ 262.41					
Vesting Period (from date of grant)	4 Years (25% of the options granted shall vest at the end of 12 months from the date of issue of options, thereafter, balance 75% of the options granted shall vest in equal					
grant	instalments at the end of each quarter for next 3 years i.e., 6.25% quarterly vesting)					
Options vested (excluding	Financial Year/Period	Total number of options vested and not exercised	Resultant number of Equity Shares			
options that have been	Financial Year ended March 31, 2021	102	1,315,800^			
exercised)	Financial Year ended March 31, 2022	204	2,631,600^			
	Financial Year ended March 31, 2023	4,761,713	4,761,713			
	For the three months period ended June 30, 2023	5,195,435	5,195,435			

Particulars	Details					
	For the period commencing from July 1, 2023 until the date of this Red Herring Prospectus	2,051,980	2,051,980			
	Financial Year/Period	Total number of options exercised	Resultant number of Equity Shares			
	Financial Year ended March 31, 2021	18	232,200^			
	Financial Year ended March 31, 2022	31	399,900^			
Options exercised	Financial Year ended March 31, 2023	62,501	62,501			
	For the three-month period ended June 30, 2023	-	-			
	For the period commencing from July 1, 2023 until the date of this Red Herring Prospectus	3,695,191	36,95,191			
	Financial Year/Period	Total number of options	Resultant number of Equity Shares^			
Total no. of Equity Shares that would arise as a result of	Financial Year ended March 31 2021	429	5,534,100^			
full exercise of options	Financial Year ended March 31 2022	589	7,598,100^			
granted (net of forfeited/lapsed/cancelled	Financial Year ended March 31 2023	8,115,465	8,115,465			
options)	For the three-month period ended June 30, 2023	8,288,003	8,288,003			
	For the period commencing from July 1, 2023 until the date of this Red Herring Prospectus	4,669,494	4,669,494			
	Financial Year/Period	Total number of options	Resultant number of Equity Shares			
	Financial Year ended March 31, 2021	-	-			
	Financial Year ended March 31, 2022	7	90,300^			
Options forfeited/lapsed/cancelled	Financial Year ended March 31, 2023	480,558	480,558			
	For the three-month period ended June 30, 2023	150,574	150,574			
	For the period commencing from July 1, 2022 until the date of this Red Herring Prospectus	124,580 124,				
Variation in terms of options	Not Ap	plicable				
	Financial Year/Period	In ₹ million				
	Financial Year ended March 31, 2021	31, 2021				
	Financial Year ended March 31, 2022	6.				
Money realised by exercise of	Financial Year ended March 31, 2023	1				
options	For the three-month period ended June 30, 2023					
	For the period commencing from July 1, 2023 until the date of this Red Herring Prospectus	6				
	Financial Year/Period	Total number of options in force	Resultant number of Equity Shares			
Total no. of options in force	As on March 31 2021	429	5,534,100^			
	As on March 31 2022 589		7,598,100^			
	As on March 31 2023	8,115,465	8,115,465			

Particulars	Details					
	As on June 30, 2023		8,288,003	8,288,003		
	As on date of this Prospectus	Red Herring	4,669,494	4,669,494		
Employee wise details of options granted to						
(i) Key management personnel/ Senior Management Personnel	Names of the KMP/SMP to whom options were granted	Number of options granted^	Number of options outstanding as of the date of the RHP	Resultant number of Equity Shares out of outstanding options^		
	Ramanpreet Sohi	490,200	91,912	91,912		
	Jayant Chauhan	645,000	201,562	201,562		
	Zairus Master	735,300	367,650	367,650		
	Anuja Mishra	232,200	232,200	232,200		
	Dhanraj Dagar	4,955	4,955	4,955		
(ii) Any other employee who received a grant in any one year of options amounting to 5% or more of the options granted during the year	Names of the employee to whom options were granted	Number of options granted^	Number of options outstanding as of the date of this Red Herring Prospectus	Resultant number of Equity Shares out of outstanding options^		
	Ashish Mishra	193,500	118,519	118,519		
	Ramanpreet Sohi	490,200	91,912	91,912		
Financial Year ended March 31 2021	Pooja Agrawal	193,500	122,700	122,700		
	Vipul Maheshwari	141,900	35,475	35,475		
	Jayant Chauhan	645,000	201,562	201,562		
	Avinash Dhagat	322,500	195,500	195,500		
	Zairus Master	735,300	367,650	367,650		
Financial Year ended March 31 2022	Karan Veer Singh Bajwa	129,000	232,200	232,200		
	Ashish Mishra	129,000	56,437	56,437		
	Anuja Mishra	232,200	72,563	72,563		
Financial Year ended March	Ankur Chaudhary	77,400	53,212	53,212		
31 2023	Ojaswa Sharma	133,588	1,33,588	133,588		
	Tarun Aggarwal	129,000	1,29,000	129,000		
	Pratik Mukherjee	133,381	33,345	33,345		
	Vipul Maheshwari	193,500	1,93,500	193,500		
For the three-month period	Nikhil Jain	25,800	25,800	25,800		
ended June 30, 2023	Pratiksha Agarwal	25,800	25,800	25,800		
	Ankit Saini	25,800	25,800	25,800		
For the period commencing	Nishchay Bahl	95,271	95,271	95,271		
from July 1, 2023 until the date of this Red Herring	Ankush Sharma	13,338	13,338	13,338		
Prospectus	Tanay Agrawal	7,622	7,622	7,622		

Particulars				De	tails			
(iii) Identified employees who are granted options, during any one year equal to or exceeding 1% of the issued capital (excluding outstanding warrants and conversions) of our Company at the time of grant	Names of th employee to w options wer granted	vhom ere granted^		Number of options outstanding as of the date of this Red Herring Prospectus		options outstanding as of the date of this Red Herring Prospectus		nt number of Shares out of ding options^
	Financial Year/	Destad		N	Jil		DEDC	
			anah 21	2021			DEPS	(08.25)
Fully diluted EPS on a pre-	Financial Year e							(98.35)
Offer basis on exercise of options calculated in	Financial Year e Financial Year e							
accordance with the applicable accounting standard 'Earning	Financial Year e		- )					(4.66)
Per Share'	30, 2023							0.83
	For the period co 1, 2023 until the Herring Prospec	date of				Not	determinal	ble at this stage
Difference between employee compensation cost calculated using the intrinsic value of stock options and the employee compensation cost that shall have been recognised if our Company had used fair value of options and impact of this difference on profits and EPS of our Company for the last three fiscals	Not Applicable. As per the valuation report, the fair value has been computed as Black Scholes Model of valuation.					mputed as per		
Description of the pricing formula and the method and significant assumptions used during the year to estimate the fair values of options, including weighted-average information, namely, risk-free interest rate, expected life, expected volatility, expected dividends and the price of the underlying share in market at the time of grant of the option	Financial Year ended March 31 2021	Year Mar	ncial ended ch 31 22	nded h 31		For the month p ended Ju 202	period ine 30,	For the period commencing from July 1, 2023 until the date of this Red Herring Prospectus
Dividend yield (%)	0.00%		0.00%	0.0	0%		0.00%	Not determinable at this stage
Expected volatility (%)	45.00%	4	5.00%	45.0	0%		45.00%	Not determinable at this stage
Risk-free interest rate (%)	6.23% - 5.69%		.21% - 6.72%	7.06 7.5	5%- 0%	6.97%	6 - 7.22%	Not determinable at this stage
Weighted average share price	241,595	1,92	24,762	297	7.71		337.21	Not determinable at this stage
Exercise price	25,889-54,512		5,889- 63,565	2-262	2.41		2-262.41	Not determinable at this stage
Expected life of stock options	7.00		7.00	7	7.00		7.00	Not determinable at this stage
Impact on profits and EPS of the last three years if our Company had followed the accounting policies specified in Regulation 15 of the SEBI SBEB & SE Regulations in respect of options granted in	Not Applicable							

Particulars	Details
the last three years and the six months period ended June 30, 2023	
Intention of the Key Managerial Personnel, Senior Management Personnel and whole time Directors who are holders of Equity Shares allotted on exercise of options granted to sell their Equity Shares within three months after the date of listing of Equity Shares pursuant to the Offer.	All the Key Managerial Personnel and Senior Management Personnel may sell upto 100% of Equity Shares allotted on the exercise of their options post-listing of the Equity Shares of our Company.
Intention to sell Equity Shares arising out of ESOP 2018 within three months after the listing of Equity Shares, by Directors, key managerial personnel, senior management personnel and employees having Equity Shares arising out of an employee stock option scheme, amounting to more than 1% of the issued capital (excluding outstanding warrants and conversions) <sup>#</sup> Excluding options forfeited/cancelle	As on the date of this certificate, no key managerial personnel or senior management personnel or employee having Equity Shares arising out of the ESOP Scheme 2018, amounting to more than 1% of the issued capital has expressed their intention to sell their Equity Shares allotted to them on exercise of options granted under an employee stock option scheme within three months after the date of listing of Equity Shares in the Offer. Hence not applicable.

\*Represents number of employees of the Company to whom options were granted during the period April 1, 2020 till the date of certificate. ^ Pursuant to the issuance and allotment of bonus shares on May 11, 2022, appropriate adjustments were made to the outstanding options granted to the employees of the Company under and in terms of the ESOP Scheme 2018, and such that the exercise price for all outstanding options as on relevant record date (vested and unvested options, including lapsed and forfeited options available for reissue) was proportionately adjusted and the number of options which are available for grant and those already granted but not exercised as on relevant record date were appropriately adjusted. Accordingly, number of options and shares are updated in the table to factor in impact of the aforesaid bonus issuance in the proportion of 1:12899 i.e., 12,899 equity shares of  $\notin$  10 each for every one equity share of  $\notin$  10 each

#### b. ESOP 2021

Our Company, pursuant to the resolution passed by our Board on December 15, 2022 and the resolution passed by the Shareholders on December 17, 2022, amended and converted the erstwhile Honasa Consumer Stock Appreciation Rights Plan – 2021 into an employee stock option plan renamed as the 'Employee Stock Option Plan 2021' ("December 2022 Amendment").

Our Company has followed the prescribed procedure under the Companies Act, 2013, including under Rule 12 of the Companies (Share Capital and Debenture) Rules, 2014, applicable for the December 2022 Amendment. A resolution dated December 15, 2022 was passed by the Board and a special resolution dated December 17, 2022 was passed by the Shareholders of the Company approving the rechristening of the SAR Scheme to the ESOP 2021. The resolutions noted that this amendment was not detrimental to the interest of the eligible employees/ grantees and was being undertaken in terms of the SEBI SBEB & SE Regulations and other applicable laws. In this respect, adequate disclosures were made in the notice to the Shareholders and the explanatory statement to the notice as required. Our Company has also filed the relevant statutory form with the RoC on December 20, 2022 in relation to the December 2022 Amendment in accordance with the requirements under the Companies Act, 2013.

The details of the ESOP 2021, as certified by B.B. & Associates, Chartered Accountant dated October 23, 2023, through their certificate, are as follows:

Particulars	Details					
	Financial Year/Period	Total number of options granted^	Resultant number of Equity Shares			
Options granted	Financial Year ended March 31, 2022	6,02,043	3,16,259*			
	Financial Year ended March 31, 2023	-	-			

Particulars		Details			
	For the three-month period ended June 30, 2023	-	-		
	For the period commencing from July 1, 2023 until the date of this Red Herring Prospectus	-	-		
No. of employees to whom options were granted	Employees of the Company: 369				
Options outstanding as on date of the RHP <sup>#</sup>			226,794		
Vesting Period (from date of grant)	2 Years (40% of the options g date of grant of option and bal the date of grant of option.				
Exercise price of options		₹ 10.00			
	Financial Year/Period	Total number of options granted^	Resultant number of Equity Shares		
	Financial Year ended March 31, 2022	-	-		
Options vested (excluding options	Financial Year ended March 31, 2023	98,924	98,924*		
that have been exercised)	For the three-month period ended June 30, 2023	108,526	108,526*		
	For the period commencing from July 1, 2023 until the date of this Red Herring Prospectus	204,963	204,963*		
	Financial Year/Period	Total number of options exercised^	Resultant number of Equity Shares		
	Financial Year ended March 31, 2022	-	-		
Options exercised	Financial Year ended March 31, 2023	-	-		
1	For the three-month period ended June 30, 2023	-	-		
	For the period commencing from July 1, 2023 until the date of this Red Herring Prospectus	-	-		
	Financial Year/Period	Total number of options^	Resultant number of Equity Shares		
	Financial Year ended March 31, 2022	602,043	316,259*		
Total no. of Equity Shares that would arise as a result of full exercise of options granted (net of	Financial Year ended March 31, 2023	247,311	247,311*		
lapsed/forfeited/cancelled options)	For the three-month period ended June 30, 2023	237,962	237,962*		
	For the period commencing from July 1, 2023 until the date of this Red Herring Prospectus	226,794	226,794*		
	Financial Year/Period	Total number of options exercised	Resultant number of Equity Shares^		
Options forfeited/lapsed/cancelled	Financial Year ended March 31, 2022	-	-		
	Financial Year ended March 31, 2023	117,019	66,774		

Particulars		Details			
	For the three-month period ended June 30, 2023	9,349	9,349		
	For the period commencing from July 1, 2023 until the date of this Red Herring Prospectus	11,181	11,181		
Variation in terms of options		Not Applicable			
	Financial Year/Period	In	₹ million		
	Financial Year ended March 31, 2022		-		
Money realized by exercise of	Financial Year ended March 31, 2023		-		
options	For the three-month period ended June 30, 2023		-		
	For the period commencing from July 1, 2023 until the date of this Red Herring Prospectus		-		
	Financial Year/Period	Total number of options exercised	Resultant number of Equity Shares^		
	As on March 31, 2022	602,043	316,259*		
Total no. of options in force	Financial Year ended March 31, 2023	247,311	247,311*		
Total no. of options in force	For the three-month period ended June 30, 2023	237,962	237,962*		
	For the period commencing from July 1, 2023 until the date of this Red Herring Prospectus	226,794	226,794		
Employee wise details of options granted to					
(i) Key management personnel / Senior Management Personnel		Nil			
(ii) Any other employee who received a grant in any one year of options amounting to 5% or more of the options granted during the Financial year		Nil			
(iii) Identified employees who are granted options, during any one year equal to or exceeding 1% of the issued capital (excluding outstanding warrants and conversions) of our Company at the time of grant		Nil			
	Financial Year/Period		DEPS		
	Financial Year ended March 31, 2022		0.52		
Fully diluted EPS on a pre-Offer basis on exercise of options	Financial Year ended March 31, 2023		(4.66)		
calculated in accordance with the applicable accounting standard	For the three-month period ended June 30, 2023		0.83		
'Earning Per Share	For the period commencing from July 1, 2023 until the date of this Red Herring Prospectus	023       pommencing       3 until the   Not determinable at this star			

Particulars	Details					
Difference between employee compensation cost calculated using the intrinsic value of stock options and the employee compensation cost that shall have been recognised if our Company had used fair value of options and impact of this difference on profits and EPS of our Company for the last three fiscals	Not Appli	cable				
Description of the pricing formula and the method and significant assumptions used during the year to estimate the fair values of options, including weighted- average information, namely, risk- free interest rate, expected life, expected volatility, expected dividends and the price of the underlying share in market at the time of grant of the option	Financi al Year ended March 31 2022	Financial Year ended March 31 2023	For the three- month period ended June 30, 2023	For the period commencing from July 1, 2023 until the date of this Red Herring Prospectus		
Dividend yield (%)	0.00%	0.00%	0.00%	Not determinable at this stage		
Expected volatility (%)	45.00%	45.00%	45.00%	Not determinable at this stage		
Risk-free interest rate (%)	4.37% - 4.98%	6.80%	6.80%	Not determinable at this stage Not determinable at this stage		
Weighted average share price	165.12 337.21 337.21			Not determinable at this stage		
Exercise price	0.00%	0.00%	0.00%	Not determinable at this stage		
Expected life of stock options	1.15	1.15	1.15	Not determinable at this stage		
Impact on profits and EPS of the last three years if our Company had followed the accounting policies specified in Regulation 15 of the SEBI SBEB & SE Regulations in respect of options granted in the last three years			Applicable			
Intention of the Key Managerial Personnel, Senior Management Personnel, and whole time Directors who are holders of Equity Shares allotted on exercise of options granted to sell their Equity Shares within three months after the date of listing of Equity Shares pursuant to the Offer. Intention to sell Equity Shares arising out of ESOP 2021 within	As on the date of this certificate, no key managerial personnel or senior					
three months after the listing of Equity Shares, by Directors, Key Managerial Personnel, senior management personnel and employees having Equity Shares arising out of an employee stock option scheme, amounting to more than 1% of the issued capital (excluding outstanding warrants and conversions) Excluding options forfeited/cancelled/lapso	management personnel or employee having Equity Shares arising out of the ESOP Scheme 2021, amounting to more than 1% of the issued capital has expressed their intention to sell their Equity Shares allotted to them on exercise of options granted under an employee stock option scheme within three months after the date of listing of Equity Shares in the Offer. Hence not applicable.					

<sup>4</sup> Excluding options forfeited/cancelled/lapsed <sup>^</sup> Pursuant to the issuance and allotment of bonus shares on May 11, 2022, appropriate adjustments were made to the outstanding options granted to the employees of the Company under and in terms of the erstwhile ESAR 2021, which was subsequently amended and renamed as "Employee Stock Option Plan 2021", vide board resolution dated December 15, 2022 and shareholders resolution dated December 17, 2022. Pursuant to the amendment, each SAR instrument has been amended and converted into 12,900 stock options having a conversion ratio of 0.5253 shares per option upon exercise. Other than this modification, all other terms of the instrument granted under ESAR 2021

(now amended to be referred as ESOP Scheme 2021), including date of grant, vesting schedule, exercise price, remain the same. Accordingly, number of options and shares are updated in the table to factor in impact of the aforesaid bonus issuance in the proportion of 1:12899 i.e., 12,899 equity shares of  $\gtrless$  10 each for every one equity share of  $\gtrless$  10 each.

\* The options granted under the erstwhile ESAR 2021 were cash or equity settled up to May 11, 2022. The erstwhile ESAR 2021 was amended by the board vide resolution dated May 11, 2022 and made equity settled w.e.f. May 11, 2022. The resultant number of equity shares of 0.5253 shares per option as approved by board and shareholders vide resolution dated December 15, 2022 and December 17, 2022 respectively.

# **OBJECTS OF THE OFFER**

The Offer comprises the Fresh Issue and an Offer for Sale.

# **Offer for Sale**

Each Selling Shareholder shall be entitled to its respective portion of the proceeds of the Offer for Sale, net of their proportion of Offer-related expenses and the relevant taxes thereon. Our Company will not receive any proceeds from the Offer for Sale and the proceeds received from the Offer for Sale will not form part of the Net Proceeds. For further details, see "- *Offer expenses*" on page 119.

# **Fresh Issue**

The details of the proceeds of the Fresh Issue are set forth below:

	(in ₹ million)
Particulars	Estimated amount
Gross Proceeds of the Fresh Issue	3,650.00
(Less) Expenses in relation to the Fresh Issue	[•]
Net Proceeds*	[•]

To be determined upon finalisation of the Offer Price and updated in the Prospectus prior to filing with the RoC.

### **Requirement of funds and utilization of Net Proceeds**

To grow our business, we intend to continue to invest in marketing, which will lead to higher brand recall and acquisition of new customers for existing brands as well as any new brands that we may launch in the future. We follow a consumer centric and data-led contextualized approach to marketing, and continuous two-way engagement with our consumers is an integral part of our business model. For further details, please see "*Our Business – Competitive Strengths – Data-driven Contextualized Marketing*" on page 162 of this Red Herring Prospectus.

We propose to utilise the Net Proceeds towards funding the following objects:

- 1. Advertisement expenses towards enhancing the awareness and visibility of our brands;
- 2. Capital expenditure to be incurred by our Company for setting up new EBOs;
- 3. Investment in our Subsidiary, Bhabani Blunt Hairdressing Private Limited ("BBlunt") for setting up new salons; and
- 4. General corporate purposes and unidentified inorganic acquisition.

(collectively, the "Objects").

The Net Proceeds are proposed to be utilised in the following manner:

	(in ₹ million)
Particulars	Amount*
Advertisement expenses towards enhancing the awareness and visibility of our brands	1,820.00
Capital expenditure to be incurred by our Company for setting up new EBOs	206.00
Investment in our Subsidiary, BBlunt for setting up new salons	260.00
General corporate purposes and unidentified inorganic acquisition	[●]#
Total*	[•]

\* To be determined upon finalisation of the Offer Price and updated in the Prospectus prior to filing with the RoC.

The amount to be utilised for general corporate purposes and towards unidentified inorganic acquisition shall not, in aggregate, exceed 35% of the Net Proceeds, out of which the amounts to be utilised towards either of (i) general corporate purposes, or (ii) unidentified inorganic acquisitions will not exceed 25% of the Net Proceeds.

In addition, our Company expects to receive the benefits of listing of the Equity Shares on the Stock Exchanges, including enhancement of our Company's brand name and creation of a public market for our Equity Shares in India.

The main objects clause of the Memorandum of Association enables our Company and our Subsidiary, BBlunt to: (i) to undertake its existing business activities; and (ii) undertake the activities proposed to be funded from the Net Proceeds, for operating EBOs of the Company and salons of BBlunt, respectively.

Pursuant to the resolution passed by the Board dated December 15, 2022 and October 13, 2023, our Company has approved the utilisation of a portion of the Net Proceeds for (i) Advertisement expenses towards enhancing the awareness and visibility of our brands; (ii) Capital expenditure to be incurred by our Company for setting up new EBOs; (iii) Investment in our Subsidiary, BBlunt for setting up new salons.

# Proposed schedule of implementation and deployment of Net Proceeds

We propose to deploy the Net Proceeds towards the Objects in accordance with the estimated schedule of implementation and deployment of funds set forth in the table below:

					(in ₹ million)
Particulars	Amount proposed to be	Est	imated utilisati	on of Net Proce	eds
	financed from Net	Financial	Financial	Financial	Financial
	Proceeds	Year 2024	Year 2025	Year 2026	Year 2027
Advertisement expenses towards enhancing	1,820.00 <sup>(1)</sup>	190	620	670	340
the awareness and visibility of our brands					
Capital expenditure to be incurred by our	206	-	65	69	72
Company for setting up new EBOs					
Investment in our Subsidiary, BBlunt for	260	-	87	91	82
setting up new salons					
General corporate purposes and	[•] <sup>(2)(3)</sup>	[•] <sup>(2)(3)</sup>	[•] <sup>(2)(3)</sup>	[•] <sup>(2)(3)</sup>	[•] <sup>(2)(3)</sup>
unidentified inorganic acquisitions					
Total	[•]	[•]	[•]	[•]	[•]

(1) Amount spent in excess of ₹1,820.00 million shall be utilised from the internal accruals of our Company

(2) The amount to be utilised for general corporate purposes and towards unidentified inorganic acquisition shall not, in aggregate, exceed 35% of the Net Proceeds, out of which the amounts to be utilised towards either of (i) general corporate purposes, or (ii) unidentified inorganic acquisitions will not exceed 25% of the Net Proceeds

(3) To be finalized upon determination of the Offer Price and updated in the Prospectus prior to filing with the RoC

The deployment of funds indicated above is based on management estimates, current circumstances of our business and prevailing market conditions, all of which are subject to change. The deployment of funds described herein has not been appraised by any bank or financial institution or any other independent agency. We may have to revise our funding requirements and deployment from time to time on account of various factors, such as financial and market conditions, competition, business and strategy and interest/ exchange rate fluctuations and other external factors, which may not be within the control of our management. In the event that estimated utilization out of the Net Proceeds in a Fiscal Year is not completely met, the same shall be utilized in the next Fiscal Year. This may entail rescheduling the proposed utilisation of the Net Proceeds and changing the allocation of funds from its planned allocation at the discretion of our management, subject to compliance with applicable law. For details, see "*Risk Factors - Our funding requirements and the proposed deployment of Net Proceeds have not been appraised by any bank or financial institution or any other independent agency. Our management will have broad discretion over the use of the Net Proceed"* on page 51.

### **Details of the Objects**

#### 1. Advertisement expenses towards enhancing the awareness and visibility of our brands

Since launching Mamaearth in 2016, we have added five new brands to our portfolio, namely The Derma Co., Aqualogica, Ayuga, BBlunt and Dr. Sheth's, and have built a 'House of Brands' architecture. As of June 30, 2023, our portfolio of brands with differentiated value propositions includes products in the baby care, face care, body care, hair care, color cosmetics and fragrances segments. For further details, see "*Our Business*" on page 154.

Over the years, as our business has grown and our advertisement strategy to widen our customer base has evolved to focus on deploying a holistic marketing strategy across digital and traditional platforms and actively leverage our differentiated content, community, and commerce flywheels to improve our reach and drive effective engagement to acquire new consumers. With the aim of customer acquisition and retention, we have historically expended significantly towards marketing and promotions to enhance the visibility of all our brands. Our advertisement expenses were  $\overline{1,779.38}$  million,  $\overline{3,914.74}$  million,  $\overline{5,302.78}$  million,  $\overline{1,625.12}$  million and  $\overline{1,290.49}$  million during Financial Years 2021, 2022 and 2023 and the three-month period ended June 30, 2023 and June 30, 2022, respectively, and constituted 38.68%, 41.49%, 35.52%, 34.99% and 41.33% of our revenue from operations for such periods/ years, respectively, on a consolidated basis.

The breakup of the advertisement expenses incurred by our Company for the year ended March 31, 2021, March 31, 2022, March 31, 2023 and three-months period ended June 30, 2023 and June 30, 2022 on a standalone basis are as follows:

					(in ₹ million)
Particulars*	Fiscal 2021	Fiscal 2022	Fiscal 2023	Three month period ended June 30, 2023	Three month period ended June 30, 2022
Influencer spends	217.32	366.97	659.68	187.51	149.19
Celebrity spends	10.17	32.39	11.72	6.30	6.98
Traditional media (including television, production costs)	90.23	801.05	745.79	183.48	238.08
Platform (E-commerce) spends	388.89	721.16	1,049.92	444.99	241.08
Digital advertising (including social media, search engines)	755.53	1,400.64	1,521.79	344.63	458.59
Offline spend (including beauty advisor cost, visibility spends)	118.85	425.75	813.65	239.69	128.45

Particulars*	Fiscal 2021	Fiscal 2022	Fiscal 2023	Three month period ended June 30, 2023	Three month period ended June 30, 2022
Agency Fees	148.65	131.99	213.92	60.28	36.94
Others	49.74	26.57	29.42	17.64	7.13
Total advertisement costs	1,779.38	3,906.51	5,045.89	1,484.50	1,266.44

Some of the services were availed through independent, third party advertisement agencies such as TLG India Private Limited and Korra Worldwide Advertising Private Limited engaged by us in the past on a non-exclusive basis for promotion, advertisement and management of our products and brands

Details of the advertisement expenses on a standalone basis as a percentage of total revenue from operations is as follows:

Particulars	Fiscal 2021	Fiscal 2022	Fiscal 2023	Three month period ended	Three month period ended
				June 30, 2023	June 30, 2022
Influencer spends	4.73%	3.94%	4.73%	4.40%	5.09%
Celebrity spends	0.22%	0.35%	0.08%	0.15%	0.24%
Traditional media (including television,	1.96%	8.60%	5.35%	4.31%	8.13%
production costs)					
Platform (E-commerce) spends	8.45%	7.74%	7.53%	10.44%	8.23%
Digital advertising (including social media, search engines)	16.42%	15.03%	10.91%	8.09%	15.65%
Offline spend (including beauty advisor cost, visibility spends)	2.58%	4.56%	5.83%	5.63%	4.39%
Agency fees	3.24%	1.42%	1.54%	1.41%	1.26%
Others	1.08%	0.29%	0.21%	0.41%	0.24%
Total advertisement costs	38.68%	41.93%	36.18%	34.84%	43.23%

With our products gaining steady traction and our distribution network now spanning across India, we intend to increase our marketing and advertising spends to further reinforce and create higher visibility for our existing brands and BPC product portfolio, as well as for brands that we may incubate or acquire in the future. For further details see, "*Our Business*" on page 154. Further, some of our newer brands are in early stages and advertisement expenses are essential to create and grow these brands. We intend to invest in, among other things, advertisements, optimisation of website searches, media campaigns, trade shows, loyalty programs and social media marketing, in-store beauty advisors, etc., requirements of which will be analysed by our management from time to time.

Historically, we have incurred expenses towards advertisements including towards (i) television campaigns; (ii) digital spends; (iii) influencer spends; and (iv) visibility spends. We typically engage independent, third party advertisement agencies such as TLG India Private Limited and Korra Worldwide Advertising Private Limited on a non-exclusive basis to provide media planning, buying, implementation and other allied services for promotion, advertisement and management of our products and brands and propose to continue to engage with such agencies in the future for our proposed advertisements spends.

Deployment of advertising campaigns as well as brand building initiatives in any particular media segment or through any particular channel or platform would be contingent on various factors, such as the nature of the advertising campaign, ratings or expected viewership of our advertisements for different geographies, time slots or user segments, and our business and marketing plans overall. Further, maintaining and improving upon our advertisement strategies involves expenditures which may not be proportionate to the revenue generated and customers acquired.

The number of online purchases from our DTC channel was 7.30 million, 5.13 million, 2.69 million, 2.00 million and 1.82 million during the financial years ended March 31, 2023, March 31, 2022 and March 31, 2021 and the three months period ended June 30, 2023 and June 30, 2022, respectively.

Our consumer engagement and marketing capabilities have translated into a strong retention funnel for our Mamaearth brand with 38.51%, 43.15%, 56.90%, 52.65% and 63.20% of our revenue from operations for our Mamaearth brand from the DTC channel being attributable to existing customers during Financial Year 2021, 2022 and 2023, and the three months period ended June 30, 2022 and June 30, 2023, respectively.

For the financial years ended March 31, 2023, March 31, 2022 and March 31, 2021 and the three months period ended June 30, 2023 and June 30, 2022, our advertisement expense as a percentage of revenue from operations was 35.52%, 41.49%, 38.68%, 34.99% and 41.33%, respectively on consolidated basis whereas it is 36.18%, 41.93%, 38.68%, 34.84% and 43.23% on standalone basis.

# Proposed utilisation of Net Proceeds

Our Company undertakes advertising on television channels through campaigns prepared by its advertising team in liaison with advertising agencies from time to time, for segments on television programmes. For deploying such advertisements, time slots are purchased from media agencies on the relevant television channels. To arrive at estimated costs to be incurred by our Company towards television campaign spends, our Company takes into account the proposed number of campaigns, average run time of the commercials and the proposed number of weeks such campaigns would be aired, the television rating points on a gross level and the costs that would be incurred per 10 seconds of the advertisements. Similarly, for digital brand spends, our Company incurs expenditure towards digital brand building and presence in digital media across social media platforms, websites and search platforms and its own websites and digital platforms. To arrive at estimated digital brand spends, our Company takes into account the target reach for these digital campaigns, the views that it can garner through advertising content and the cost per view across social media platforms, over-the-top (OTT) platforms and other content and consideration platforms.

The Company has entered into an agreement dated December 8, 2022 read with addendum dated October 6, 2023, with TLG India Private Limited ("**TLG**") in connection with planning, preparing, and placing of advertisements and procurement of media planning, buying and allied services from TLG for the Company's brands and products ("**TLG Agreement**"). The agreement is valid till March 31, 2027, and the scope of service by TLG includes *inter alia* marketing on offline as well as online media on a non-exclusive basis for the products, initiatives and campaigns being advertised under Company's brands and arranging and providing advertising space, time or other means to be used for advertisements and publication. The agreement provides for the marketing expenditure covering TV campaign spends and digital brand building spends by the Company.

The Net Proceeds are proposed to be deployed towards advertisement expenses for television campaign spends and digital brand building spends in Financial Years 2024, 2025, 2026 and 2027. In terms of the TLG Agreement, an estimated expenditure of approximately ₹3,000 million at the discretion of the Company during the term of the agreement has been provided for, inclusive of commission to be paid to TLG and any third party spends towards the services rendered including but not limited to indoor, outdoor, television, print, social media and digital media. In this respect, the Company estimates an expenditure of (i) ₹1,636 million towards television campaign spends, assuming an average of 36 weeks of television campaign air time in each of Financial Year 2024, 2025, 2026 and 2027 at an estimated average cost (factoring estimated inflation) between ₹4,069 to ₹4,710 per 10 seconds of advertisement; and (ii) ₹1,364 million towards digital brand building spends based on the target reach for these digital campaigns across various digital platforms, estimated number of views and at an estimated average rate of ₹0.3 to ₹0.5 per view.

The Company proposes to deploy ₹1,500 million and ₹320 million towards television campaign spends and digital brand building spends, respectively from the Net Proceeds and fund the balance amount from internal accruals. The break-up of these television campaign spends and digital brand building spends for which Net Proceeds are proposed to be utilised for Financial Years 2024, 2025, 2026 and 2027 is provided below:

					(in ₹ million)
Particulars	Aggregate proposed deployment from Net Proceeds	Proposed deployment from Net Proceeds in Financial Year 2024	Proposed deployment from Net Proceeds in Financial Year 2025	Proposed deployment from Net Proceeds in Financial Year 2026	Proposed deployment from Net Proceeds in Financial Year 2027
TV campaign spends	1,500.00	-	509.00	550.00	284.33
Digital brand building spends	320.00	33.33	111.00	120.00	55.67
Total	1,820	190.00	620.00	670.00	340.00

Our Statutory Auditors have provided no assurance or services related to any prospective financial information in this Red Herring Prospectus.

However, our deployment of advertising campaigns on television and digital media is contingent on various factors, such as the nature of the advertising campaigns, ratings of programmes or segments, expected viewership of our advertisements during certain time-slots and segments, and our Company's business and marketing plans. For instance, advertisements on well publicised segments on television channels (such as major sporting events, awards ceremonies or first-time movie releases on television) are likely to be viewed by a larger number of viewers, but advertising time-slots on such segments are likely to cost more than on other segments. Further, our deployment of advertising campaigns is based on management estimates, current circumstances of our business and prevailing market conditions and contingent on various factors. Accordingly, we may choose to spend more for digital brand building and less for TV campaigns or, vice versa, in variance to that mentioned in the TLG Agreement and as set out above, including through other media services agreement(s), subject to the overall deployment of ₹ 1,820.00 million from the Net Proceeds for this purpose, being utilised for only TV campaign spends and digital brand building. Any additional expenses which may be incurred by our Company towards advertisement expenses would be funded through internal accruals of the Company or means other than the Net Proceeds.

# 2. Capital expenditure to be incurred by our Company for setting up new EBOs

The first EBO of our Company was launched on October 10, 2021. As on June 30, 2023, we had 85 EBOs across 46 districts in India exclusively retailing products for our Mamaearth brand.

Average revenue per EBO in Fiscal Year 2023 and three months period ended June 30, 2023 are provided below:

		(in ₹)
Particulars	For the year ended March 31,	Three-months period ended
	2023	June 30, 2023
Average revenue per EBO*	3,116,084	959,319
* Calculated as Net sales through EBOs during a given period	divided by average of opening and closi	ng number of EBOs for that period.

We typically open our EBOs across high street and mall formats.

We believe there is an opportunity for further growth in the markets in which we operate as well as in new markets, and in order to build on our track record of expansion, we plan to strategically increase our presence and market share in the BPC sector by setting-up EBOs in India. We intend to open new Mamaearth EBOs across a mix of mall stores and high-street outlets in India. We intend to leverage this channel to curate a richer brand experience for our consumers and deepen engagement with them in the offline retail environment. We also intend to use our EBO channel to further develop strategic categories such as colour cosmetics that require a more personalized service and experience to facilitate purchase conversion. For further details, please see "*Our Business*" on page 154.

Our Company incurred capital expenditure of ₹55.72 million during Financial Year 2023 and ₹6.93 million during the three-month period ended June 30, 2023, comprising 0.37% and 0.15% of our revenue of operations for the respective periods, respectively, towards setting up of such EBOs. Our Company operates our EBOs on a leasehold basis.

Average capital expenditure on setting up EBOs commenced in the Fiscal 2023 and in three months period ended June 30, 2023 are provided below:

		<i>(in ₹)</i>
Particulars	For the year ended March 31, 2023	Three-months period ended June 30, 2023
Average capital expenditure		
EBOs (more than 100 sq. ft.)	1,036,835	1,176,502
EBOs (up to 100 sq. ft.)	362,618	411,600
* An apputition hu D. P. & Anna sintan Chaptered Assault	ante munquent to their contificate dated October	22 2022

As certified by B.B. & Associates, Chartered Accountants, pursuant to their certificate dated October 23, 2023.

For details of estimated capital expenditure to be incurred for an Average Store Size, please see "-Details of Objects-Capital expenditure to be incurred by our Company for setting up new EBOs" and "-Details of Objects - Investment in our Subsidiary, BBlunt for setting up new salons" on pages 113 and 115, respectively.

# Proposed utilisation of Net Proceeds

Our Company proposes to utilise ₹206 million from the Net Proceeds during Financial Years 2025, 2026 and 2027 towards expansion of EBOs in India across a mix of mall stores and high-street outlets in India. Our Company proposes to set up 132 new EBOs across India, as set out below:

Period	Opening targets
Financial Year 2025	44
Financial Year 2026	44
Financial Year 2027	44
Total	132

As on the date of this Red Herring Prospectus, we are yet to identify the exact locations or enter into agreements for lease of suitable properties for setting up the EBOs or salons pursuant to which we intend to utilize the amount from Net Proceeds. While we may open EBOs in, *inter alia*, the following Indian cities namely, Mumbai, Bangalore, Hyderabad, Ahmedabad, Chennai, Kolkata, Pune, Jaipur, Lucknow, Ludhiana, Amritsar, Coimbatore, Calicut, Cochin and Delhi/ national capital region, these locations are not exhaustive and may undergo changes. These will be decided by our Company after conducting a detailed analysis of the demographics, foot falls, lease rentals and other business and market considerations. The above estimate of number of EBOs to be set up is an internal management estimate and based on current business needs. The total number of EBOs that are set up may vary from the above estimates, subject to compliance with applicable law, in light of *inter alia* changes in costs, business strategy or external circumstances which may not be in our control.

# **Estimated cost**

#### Capital expenditure

The cost of setting up of new EBOs typically comprises of capitalised costs as are as follows: (a) heating ventilation and air conditioning; (b) distribution boards, fire alarm system; (c) fire panels; (d) fixtures and installation; (e) close circuit televisions, information technology assets; (f) other civil services; (g) signage and logos; (h) wall panelling/ wooden work.

The sizes and layout of our EBOs will vary across regions and depend on various factors such as type / format of the EBOs, availability of suitable locations, addressable market, lease rentals, competition within a given region or across regions, etc. To arrive at the estimated costs for setting up an EBO:

- (i) We have considered an average EBO size of 350 square feet ("Average Store Size"), being the average of the typical sizes of the various categories of mall stores and high-street outlets in India; and
- (ii) we have taken into account (a) sample quotations on turnkey basis received from some of our empanelled contractors or from vendors from whom we have purchased similar items, with a sample size of one EBO assuming set-up in Financial Year 2025; and (b) our management and internal estimates for specifications and item requirements, based on our prior experience of setting-up similar EBOs.

Accordingly, the estimated capital expenditure for setting-up of one Average Store Size EBO in Financial Year 2025 is as follows:

Parti	Total estimated cost for	
Components <sup>(1)(3)</sup>	Components include	setting up one Average Store Size EBO
Heating ventilation and air conditioning	Cassette air conditioners, air handling units	110,250
Distribution boards, fire alarm system	Flow and pressure gauge, battery housing	110,250
Fire panels	Online UPS, fans	54,915
Fixtures and installation	Sitting chairs, colour care units, metal racks	275,625
Close circuit televisions, IT assets	Televisions, cables, speakers	88,200
Other civil services	Tiling, paint etc.	551,250
Signage and logos	Rolling shutters, acrylics letters	220,500
Wall panelling/ wooden work	Ply and gypsum retardants	77,385
Total		1,488,375 <sup>(2)</sup>
Total (in ₹ million)		1.49

(1) Our Company will procure one unit for each of the aforementioned components

(2) Exclusive of GST. The GST amount shall be paid and utilised from the internal accruals of the Company

(3) Based on the quotation from Decrr Interio Private Limited dated September 11, 2023. The expected date of supply of the aforementioned components to the Company is to be completed before March 15, 2025

Our Company has assumed an average inflation rate of 5% in Fiscal 2026 and Fiscal 2027. Due to this inflation, our per EBO capital expenditure may increase every Financial Year.

While the average capital expenditure for three months period June 30, 2023 for setting up EBOs (more than 100 sq. ft.) was ₹1,176,502, the estimated capital expenditure for setting-up of one Average Store Size in Financial Year 2025 is ₹1,488,375, which is higher on account of estimated inflationary trends and types of materials and equipments proposed to be installed in EBOs. Further, the estimated capital expenditure for Financial Year 2025 is based on the quotations from Decrr Interio Private Limited dated September 11, 2023.

The quotations for setting up of an EBO of Average Store Size has been procured from Decrr Interio Private Limited dated September 11, 2023, IM Retail dated September 5, 2023 and Tvastra dated September 1, 2023 and are valid till November 30, 2024. We have not entered into any definitive agreements with any or all of these contractors / vendors and there can be no assurance that the above-mentioned contractors / vendors would be eventually engaged to supply the above-mentioned materials. Our Promoters, Promoter Group, Directors or KMPs have no interest in the proposed procurements, as stated above.

# 3. Investment in our Subsidiary, BBlunt for setting up new salons

Our acquisition of BBlunt in March 2022 has enabled us to access the professional salon channel. By delivering a personalized experience at these salons with recommendations from trained stylists, we have been able to build trust amongst consumers which has strengthened brand equity for our products. This channel is expected to provide us with a ready base of consumers to generate trials and will provide the ability to acquire new consumers, not only for BBlunt but also for other brands in our portfolio. For further details, see "Our Business" and "History and Certain Corporate Matters – Our Subsidiaries– Direct subsidiaries" on pages 154 and 193, respectively.

Average capital expenditure on setting up salons commenced in the Fiscal 2023 and in three months period ended June 30, 2023 are provided below:

		<i>(in ₹)</i>
Particulars	For the year ended March 31,	Three-months period ended
	2023	June 30, 2023
Average capital expenditure		
Salons	8,357,268	NA

As certified by B.B. & Associates, Chartered Accountants, pursuant to their certificate dated October 23, 2023.

As of June 30, 2023, we had ten salons across three districts in India. We believe there is an opportunity for further growth in the markets in which BBlunt operates as well as in new markets, and in order to build on our track record of expansion, we plan to strategically increase our presence and market share by setting up new salons in India.

### **Proposed utilisation of Net Proceeds**

We propose to utilize ₹ 260 million out of the Net Proceeds towards investment in BBlunt for the purpose of settingup 20 new Salons of BBlunt, to be undertaken over the course of Financial Years 2025, 2026 and 2027, as set out below:

Period	Opening targets
Financial Year 2025	7
Financial Year 2026	7
Financial Year 2027	6
Total	20

Locations for the new salons to be set up have not been identified as on the date of this Red Herring Prospectus. These will be decided by BBlunt after conducting a detailed analysis of the demographics, foot falls, lease rentals and other business and market considerations. The above estimate of number of salons to be set up is an internal management estimate and based on current business needs. The total number of salons that are set up may vary from the above estimates, subject to compliance with applicable law, in light of *inter alia* changes in costs, business strategy or external circumstances which may not be in our control.

We will invest in BBlunt in Fiscal 2024, 2025, 2026 and 2027, in either in the form of debt or equity, which will be determined by our Company at the time of making such investment and has not been finalized as on the date of this Red Herring Prospectus. BBlunt does not have any stated dividend policy and our Company cannot be assured of any dividends from such investment. Our Company will remain interested in BBlunt to the extent of our shareholding, or as a lender if funds are deployed in the form of debt. We believe that investment in BBlunt in furtherance of the above-stated object will enable us to earn increasing revenues on a consolidated basis, progressively scale our business, compete effectively, increase our visibility and expand our existing consumer base.

# **Estimated cost**

### Capital expenditure

The details of estimated capital expenditure for setting up of new salons are as follows: (a) civil and interior; (b) heating, ventilation and air conditioning; (c) plumbing; (d) electricals; (e) furnishing and equipment; and (f) Pantry.

The sizes and layout of our salons vary across regions and are dependent on various factors such as type / format of the salon, availability of suitable locations, addressable market, lease rentals, competition within a given region or across regions, etc. To arrive at the estimated cost for setting up a salon:

- (i) We have considered an average salon size of 2,500 square feet ("Average Salon Size") for arriving at the estimated costs for setting-up a new salon; and
- (ii) We have taken into account (a) sample quotations on a turnkey basis received from certain contractors or from vendors from whom we have purchased similar items, with a sample size of one salon assuming set up in Financial Year 2025; and (b) our management and internal estimates for specifications and item requirements, based on our prior experience of setting-up similar salons.

Accordingly, the estimated capital expenditure for setting-up of one Average Salon Size salon in Financial Year 2025 is as follows:

Pa	Estimated cost for setting up	
Components <sup>(1)(2)(3)</sup>	Components include	one Average Salon Size
Civil and interior	Italian marble floorings, mirrors	5,402,250
Heating, ventilation and air conditioning	Cassette air conditioner, air handling unit	1,323,000
Plumbing	Internal water drainage, sanitary fixtures	716,625
Electricals	Lighting fixtures (led roll, dome), panel lights	1,874,250
Furnishing and equipment	Sofa, wooden storage	1,543,500
Pantry/ back office	Close circuit televisions, biometrics, glass work	1,543,500
Total		12,403,125 <sup>(2)</sup>
Total (in ₹ million)		12.40

(1) BBlunt will procure one unit for each of the aforementioned components

(2) Exclusive of GST. The GST amount shall be paid and utilised from the internal accruals of BBlunt

(3) Based on the quotations from Decrr Interio Private Limited dated September 11, 2023. The expected date of supply of the aforementioned components to BBlunt is to be completed before March 15, 2025

BBlunt has assumed an average inflation rate of 5% in Fiscal 2026 and Fiscal 2027. Due to this inflation, the per salon capital expenditure may increase every Financial Year.

While the average capital expenditure for Fiscal 2023 for setting up salons was ₹8,357,268, the estimated capital expenditure for setting-up of one Average Size Salon in Financial Year 2025 is ₹12,403,125, which is higher on account of estimated inflationary trends and types of materials and equipments proposed to be installed in salons. Further, the estimated capital expenditure for Financial Year 2025 is based on the quotations from Decrr Interio Private Limited dated September 11, 2023.

The quotations for setting up of a new salon of Average Salon Size has been procured from Decrr Interio Private Limited dated September 11, 2023, IM Retail dated September 5, 2023 and Tvastra dated September 1, 2023 and are valid till November 30, 2024. We may not have entered into any definitive agreements with any or all of these contractors / vendors and there can be no assurance that the above-mentioned contractors / vendors would be eventually engaged to supply the above-mentioned materials. Our Promoters, Promoter Group, Directors or KMPs have no interest in the proposed procurements, as stated above.

### 4. General corporate purposes and unidentified inorganic acquisitions

We propose to deploy the balance Net Proceeds, aggregating to  $\mathfrak{F}[\bullet]$  million, towards general corporate purposes and unidentified inorganic acquisitions subject to such utilisation not exceeding 35% of the Net Proceeds, in compliance with the SEBI ICDR Regulations. Further, the amount to be utilised for general corporate purposes alone shall not exceed 25% of the Net Proceeds.

The amount of Net Proceeds to be used for each individual acquisition and/ or investments will be based on our management's decision and may not be the total value or cost of any such investments, but is expected to provide us with sufficient financial leverage to pursue such investments. The actual deployment of funds will also depend on a number of factors, including the timing, nature, size and number of acquisitions undertaken in a particular period, as well as general factors affecting our results of operation, financial condition and access to capital. These factors will also determine the form of investment for these potential acquisitions, i.e., whether they will be directly done by our Company or through investments in our Subsidiaries in the form of equity, debt or any other instrument or combination thereof, or whether these will be in the nature of asset or technology acquisitions or joint ventures. Acquisitions and inorganic growth initiatives may be undertaken as share-based transactions, including share swaps, or a combination thereof, or as done previously, be undertaken as cash transactions. Please also see "*-Rationale for acquisitions in future*" on page 118, below.

At this stage, our Company cannot identify any acquisition targets, the acquisition or investment process and whether (i) the form of investment will be cash, equity, debt or any other instrument or combinations thereof; (ii) such acquisitions would be in same industry; or (iii) such acquisition will be in domestic market or outside India or both.

# Strategic acquisitions and investments towards inorganic growth

The table below summarizes the key acquisitions that we have undertaken in the past from our internal accruals:

Name of entity	Nature of acquisition	Cost of acquisition (in ₹ million) <sup>(1)</sup>	Date of acquisition	Country of incorporatio n	Acquisition rationale
Just4Kids	Acquisition of "Momspresso"**	1,679.31*	December 24, 2021 and September 12, 2023	India	To expand our content and influencer management capabilities and to strengthen our content creation capabilities by enabling us access to a large and ready library of relevant content of Momspresso.
BBlunt	Acquisition of BBlunt salons along with the BBlunt product business	1,376.03	March 16, 2022	India	To expand our portfolio of brands and product offerings in the professional salon channels
Fusion	Acquisition of "Dr. Sheth's" brand	541.23	April 6, 2022 and December 9, 2022	India	To further expand our portfolio of brands and product offerings pursuant to the acquisition of Dr. Sheth's brand that offers specialized skincare solutions crafted

Name of entity	Nature of acquisition	Cost of acquisition (in ₹ million) <sup>(1)</sup>	Date of acquisition	Country of incorporatio n	Acquisition rationale
					with a combination of natural and active ingredients

\* Cost of acquisition in Just4Kids includes ₹ 1,194.59 million in Financial Year 2022, ₹254.64 million in Financial Year 2023 and ₹230.08 million in Financial Year 2024.

For further details on the acquisitions mentioned above, see "History and Certain Corporate Matters – Details regarding material acquisitions or divestments of business/ undertakings, mergers, amalgamation, any revaluation of assets, etc. in the last 10 years" on page 191. For details in relation to the past acquisitions undertaken by the Company, please see, "Objects of the Offer – General corporate purposes and unidentified inorganic acquisitions - Strategic acquisitions and investments towards inorganic growth" on page 117 and "Our Business – Our Strategies" on page 165 of the RHP.

# Rationale for acquisitions in future

Some of the selection criteria that we may consider when evaluating strategic acquisitions include:

- expertise in the domain we operate in or wish to expand into;
- strategic fit to our existing business or serving connected extensions;
- new customers/users that we can serve with our existing capabilities;
- newer technology infrastructure, service/product offerings, and advanced personnel including ones which plug-in gaps in our existing ecosystem/value chain;
- enhance our geographical reach;
- strengthen market share in existing markets; and
- strong management team.

Our acquisition strategy is primarily driven by our Board and the typical framework and process followed by us for acquisitions involves identifying the strategic acquisitions based on the rationale set out above, entering into requisite non-disclosure agreements and conducting diligence of the target. On satisfactory conclusion of the diligence exercise, we enter into definitive agreements to acquire the target based on the approval of our Board and the shareholders, if required. As on the date of this Red Herring Prospectus, we have not entered into any definitive agreements towards any future acquisitions or strategic initiatives for the object set out above.

For further details, see "Our Business" and "Management's Discussion and Analysis of Financial Condition and Results of Operations – Continued innovation and development of new product categories, including through strategic acquisitions" on pages 154 and 323, respectively.

We will from time to time undertake potential acquisitions and/ or investments in line with our business objectives and overall expansion strategies, with a view to augment our growth by acquiring companies with strong supply/ distribution capabilities, expand our product offerings and portfolios, enhance our geographical presence and strengthen our existing platforms through complementary technology and advancements for better consumer experience, such as content creation and influencer management and data processing. Accordingly, we believe that acquisitions and investments made by our Company in furtherance of the factors set out above, will fit in our strategic business objectives and growth strategies.

We intend to utilise the above-stated portion of the Net Proceeds towards our strategic acquisitions and/or investments which may be undertaken over the course of next three Financial Years. The proposed inorganic acquisitions shall be undertaken in accordance with the applicable laws, including the Companies Act, FEMA and the regulations notified thereunder, as the case may be.

Further, in accordance with the SEBI Listing Regulations, with respect to such acquisitions proposed to be made from the Net Proceeds, our Company will disclose to the Stock Exchanges, the required details of the acquisition, including name of the target entity, cost of acquisition and nature of acquisition, at the relevant stages as prescribed therein.

<sup>\*\*</sup> We have recorded an impairment loss on goodwill and other intangible assets of ₹1,546.97 million for Financial Year 2023. This was primarily due to the management decision to scale down the majority of the business verticals of Momspresso. For further details see "Risk Factors – We have recorded losses in the past. Any losses in the future may adversely impact our business and the value of the Equity Shares." and "Management's Discussion and Analysis of Financial Condition And Results Of Operations - Our Results of Operations - Financial Year 2023 compared to Financial Year 2022 – Exceptional items" on pages 41 and 347.

<sup>(1)</sup> As certified by B.B. & Associates, Chartered Accountants pursuant to the certificate dated October 23, 2023.

# General corporate purposes

The general corporate purposes for which our Company proposes to utilise Net Proceeds include acquisition of fixed assets, repayment of debt, new brand launches, short term working capital requirements, information technology infrastructure, improvement in supply chain, distribution and fulfilment network, rental and administrative expenses, meeting exigencies and expenses incurred in the ordinary course of business, as may be applicable. The quantum of utilisation of funds towards each of the above purposes will be determined by our Board, based on the amount actually available under this head and the business requirements of our Company, from time to time.

In addition to the above, our Company may utilise the Net Proceeds towards other purposes considered expedient and as approved periodically by our Board, subject to compliance with necessary provisions of the Companies Act. Our Company's management shall have flexibility in utilising surplus amounts, if any.

The amount to be utilised from the Net Proceeds towards general corporate purpose shall not be used for utilisation for any of the other identified objects of the Offer.

# **Means of Finance**

The Objects are proposed to be funded from the Net Proceeds and by utilizing our internal accruals. Accordingly, we confirm that there is no requirement to make firm arrangements of finance under the SEBI ICDR Regulations through verifiable means towards at least 75% of the stated means of finance, excluding the Net Proceeds to be raised from the Fresh Issue and existing identifiable internal accruals, as prescribed under the SEBI ICDR Regulations.

Subject to applicable law, if the actual utilisation towards the Objects is lower than the proposed deployment, the balance amount will be used for general corporate purposes and unidentified inorganic acquisitions, to the extent that the total amount to be utilised towards general corporate purposes and unidentified inorganic acquisitions will not exceed 35% of the Net Proceeds in accordance with the SEBI ICDR Regulations. Further, the amount to be utilised for general corporate purposes alone shall not exceed 25% of the Net Proceeds. In case of any shortfall in the requisite funds raised from the Net Proceeds or utilized from the internal accruals of our Company or any increase in the total estimated cost of the Objects, business considerations may require us to explore a range of options including seeking additional debt from lenders. We believe that such alternate arrangements would be available to fund any such shortfalls. Further, in case of variations in the actual utilisation of funds earmarked for the purpose set forth above, increased funding requirements for a particular purpose may be financed by surplus funds, if any, available in respect of other purposes for which funds are being raised in the Fresh Issue. We may vary the Objects in the manner provided in "*Objects of the Offer – Variation in Objects*" on page 121.

#### **Interim use of Net Proceeds**

We, in accordance with the policies formulated by our Board from time to time, will have flexibility to deploy the Net Proceeds. Pending utilisation of the Net Proceeds for the purposes described above, our Company will temporarily invest the Net Proceeds in deposits only in one or more scheduled commercial banks included in the Second Schedule of the Reserve Bank of India Act, 1934, as amended, as may be approved by our Board or a duly constituted committee thereof.

In accordance with the Companies Act, 2013, we confirm that we shall not use the Net Proceeds for buying, trading or otherwise dealing in shares of any other listed company or for any investment in the equity markets.

# **Bridge Financing Facilities**

We have not raised any bridge loans from any bank or financial institution as on the date of this Red Herring Prospectus, which are proposed to be repaid from the Net Proceeds.

# **Offer Expenses**

The total Offer related expenses are estimated to be approximately ₹ [•] million. The Offer related expenses consist of listing fees, underwriting fees, selling commission and brokerage, fees payable to the BRLMs, legal counsels, Registrar to the Offer, Escrow Collection Bank, Public Offer Account Bank, Refund Bank and Sponsor Bank including processing fee to the SCSBs for processing ASBA Forms submitted by ASBA Bidders procured by the Syndicate and submitted to SCSBs, brokerage and selling commission payable to Registered Brokers, RTAs and CDPs, printing and stationery expenses, advertising and marketing expenses and all other incidental expenses for listing the Equity Shares on the Stock Exchanges.

Other than for (i) listing fees, expenses for corporate advertisements, i.e. any corporate advertisements consistent with past practices of our Company and not including expenses relating to marketing and advertisements undertaken in connection with the Offer, branding and stamp duty payable on issue of Equity Shares pursuant to Fresh Issue which shall be borne solely by our Company, and (ii) stamp duty payable on transfer of the Offered Shares pursuant to the Offer for Sale and fees and expenses for the legal counsel to the Selling Shareholders which shall be borne solely by the respective Selling Shareholders, our Company and each of the Selling Shareholders agree to share the costs and expenses (including all applicable taxes) directly attributable to the Offer (including fees and expenses of the Book Running Lead Managers, legal counsel and other intermediaries, advertising and marketing expenses (other than corporate advertisements expenses and branding of our Company undertaken in the ordinary course of business by our Company), printing, underwriting commission, procurement

commission (if any), brokerage and selling commission and payment of fees and charges to various regulators in relation to the Offer) in proportion to the number of Equity Shares issued and Allotted by our Company through the Fresh Issue and sold by each of the Selling Shareholders through the Offer for Sale, respectively, in accordance with applicable law including section 28(3) of the Companies Act. Our Company agrees to advance the cost and expenses of the Offer in the first instance and our Company will be reimbursed by each of the Selling Shareholders, severally and not jointly, for its respective proportion of such costs and expenses, in accordance with the applicable law, upon commencement of listing and trading of the Equity Shares on the Stock Exchanges pursuant to the Offer, except for such costs and expenses in relation to the Offer which are paid for directly by the Selling Shareholders. Each Selling Shareholder shall be entitled to its respective portion of the proceeds of the Offer for Sale post deduction of their proportion of Offer-related expenses and the relevant taxes thereon.

The break-up for the estimated Offer expenses are as follows:

Activity	Estimated expenses <sup>(1)</sup> (₹ in million)	As a % of total estimated Offer related expenses <sup>(1)</sup>	As a % of Offer size <sup>(1)</sup>
BRLMs' fees (including brokerage and selling commission)	[•]	[•]	[•]
Commission/processing fee for SCSBs, Sponsor Bank and Bankers to the Offer. Brokerage and selling commission and bidding charges for Members of the Syndicate, Registered Brokers, RTAs and CDPs. <sup>(1)(2)(3)</sup>			
Fees payable to Registrar to the Offer	[•]	[•]	[•]
Fees payable to the other parties to the Offer^	[•]	[•]	[•]
Others	[•]	[•]	[•]
• Listing fees, SEBI filing fees, upload fees, BSE and NSE processing fees, book building software fees and other regulatory expenses		[•]	[•]
Printing and stationery	[•]	[•]	[•]
Advertising and marketing expenses	[•]	[•]	[•]
Miscellaneous	[•]	[•]	[•]
Total estimated Offer expenses	[•]	[•]	[•]

Other parties to the Offer include Statutory Auditors, Independent Chartered Accountant, B.B. & Associates, Chartered Accountants, Industry agencies, namely, RedSeer, Nielsen IQ (India) Private Limited, GoldVIP Technology Solutions Private Limited etc. for the services rendered by them for the Offer

(1) Offer expenses include applicable taxes, where applicable. Offer expenses will be finalised on determination of Offer Price and incorporated at the time of filing of the Prospectus. Offer expenses are estimates and are subject to change.

(2) Selling commission payable to the SCSBs on the portion for RIBs, Non-Institutional Bidders and Eligible Employee which are directly procured and uploaded by the SCSBs, would be as follows:

	Portion for RIBs*	0.35% of the Amount Allotted (plus applicable taxes)	
	Portion for Non-Institutional Bidders*	0.15% of the Amount Allotted (plus applicable taxes)	
	Portion for Eligible Employees*	0.25% of the Amount Allotted (plus applicable taxes)	
*	Amount Allotted in the meduct of the number of Franks, Change Allotted and the Offen Drive		

Amount Allotted is the product of the number of Equity Shares Allotted and the Offer Price. Selling Commission payable to the SCSBs will be determined on the basis of the bidding terminal id as captured in the Bid book of BSE or NSE. No processing fees shall be payable by the Company and the Selling Shareholders to the SCSBs on the applications directly procured by them. Processing fees payable to the SCSBs of ₹10 per valid application (plus applicable taxes) for processing the Bid cum Application Form for Non-Institutional

Bidders which are procured by the members of the Syndicate/sub-Syndicate/Registered Broker/RTAs/ CDPs and submitted to SCSB for blocking. Notwithstanding anything contained above the total processing fee payable under this clause will not exceed  $\gtrless$  1.50 million (plus applicable taxes) and in case if the total processing fees exceeds  $\gtrless$  1.50 million (plus applicable taxes) then processing fees will be paid on pro-rata basis for portion of (i) QIB's (ii) NIB's (iii) Eligible Employees, as applicable

(3) Brokerage, selling commission and processing/uploading charges on the portion for RIBs (using the UPI mechanism), Eligible Employee and Non-Institutional Bidders which are procured by members of the Syndicate (including their sub-Syndicate Members), RTAs and CDPs or for using 3-in-1 type accounts- linked online trading, demat & bank account provided by some of the brokers which are members of Syndicate (including their sub-Syndicate Members) would be as follows:

Portion for RIBs	0.35% of the Amount Allotted (plus applicable taxes)
Portion for Non-Institutional Bidders	0.15% of the Amount Allotted (plus applicable taxes)
Portion for Eligible Employees*	0.25% of the Amount Allotted (plus applicable taxes)

Amount Allotted is the product of the number of Equity Shares Allotted and the Offer Price.

The Selling commission payable to the Syndicate / sub-Syndicate Members will be determined on the basis of the application form number / series, provided that the application is also bid by the respective Syndicate / sub-Syndicate Members. For clarification, if a Syndicate ASBA application on the application form number / series of a Syndicate / sub-Syndicate Members, is bid by an SCSB, the Selling Commission will be payable to the SCSB and not the Syndicate / sub-Syndicate Members.

Uploading Charges payable to members of the Syndicate (including their sub-Syndicate Members), RTAs and CDPs on the applications made by RIBs and Eligible Employee using 3-in-1 accounts/Syndicate ASBA mechanism and Non-Institutional Bidders which are procured by them and submitted to SCSB for blocking or using 3-in-1 accounts/Syndicate ASBA mechanism, would be as follows: ₹ 10 plus applicable taxes, per valid application bid by the Syndicate (including their sub-Syndicate Members), RTAs and CDPs.

Bidding charges payable on the application made using 3-in-1 accounts will be subject to a maximum cap of  $\gtrless 1.50$  million (plus applicable taxes), in case if the total processing fees exceeds  $\gtrless 1.50$  million (plus applicable taxes) then processing fees will be paid on pro-rata basis for portion of (i) RIB's (ii) NIB's (iii) Eligible Employees, as applicable

The selling commission and bidding charges payable to Registered Brokers, the RTAs and CDPs will be determined on the basis of the bidding terminal id as captured in the Bid Book of BSE or NSE.

Selling commission/uploading charges payable to the Registered Brokers on the portion for RIBs, Eligible Employee and Non Institutional Bidders which are directly procured by the Registered Broker and submitted to SCSB for processing, would be as follows:

Portion for RIBs*	$\overline{\mathbf{\xi}}$ 10 per valid application (plus applicable taxes)
Portion for Non-Institutional Bidders*	$\gtrless$ 10 per valid application (plus applicable taxes)
Portion for Eligible Employees*	$\gtrless$ 10 per valid application (plus applicable taxes)

Uploading charges/ Processing fees for applications made by RIBs using the UPI Mechanism would be as under:

Members of the Syndicate / RTAs / CDPs /Registered	$\gtrless$ 30 per valid application (plus applicable taxes)
Brokers	
ICICI Bank Limited	₹ NIL for per applications made by UPI Bidders using the UPI mechanism*. The Sponsor
	Bank(s) shall be responsible for making payments to the third parties such as remitter
	bank, NPCI and such other parties as required in connection with the performance of its
	duties under the SEBI circulars, the Syndicate Agreement and other applicable laws.
HDFC Bank Limited	₹ 6.50 for per applications made by UPI Bidders using the UPI mechanism (plus applicable
	taxes)*. The Sponsor Bank(s) shall be responsible for making payments to the third parties
	such as remitter bank, NPCI and such other parties as required in connection with the
	performance of its duties under the SEBI circulars, the Syndicate Agreement and other
	applicable laws.

₹ 6.50 for per applications made by UPI Bidders using the UPI mechanism (plus applicable taxes)\*. The Sponsor Bank(s) shall be responsible for making payments to the third parties such as remitter bank, NPCI and such other parties as required in connection with the performance of its duties under the SEBI circulars, the Syndicate Agreement and other applicable laws.\* Based on valid applications

All such commissions and processing fees set out above shall be paid as per the timelines in terms of the Syndicate Agreement and Cash Escrow and Sponsor Bank Agreement.

The total uploading charges / processing fees payable to Members of the Syndicate, RTAs, CDPs, Registered Brokers will be subject to a maximum cap of  $\gtrless10.00$  million (plus applicable taxes). In case the total uploading charges/processing fees payable.

The processing fees for applications made by UPI Bidders using the UPI Mechanism may be released to the remitter banks (SCSBs) only after such banks provide a written confirmation on compliance with SEBI RTA Master Circular, in a format as prescribed by SEBI, from time to time and in accordance with SEBI circular no. SEBI/HO/CFD/DIL2/CIR/P/2022/51 dated April 20, 2022.

# **Monitoring Agency**

In terms of the SEBI ICDR Regulations, our Company has appointed ICRA Limited as the Monitoring Agency for monitoring the utilisation of the Net Proceeds. Our Audit Committee and the Monitoring Agency will monitor the utilisation of the Net Proceeds and submit the report required under the SEBI ICDR Regulations.

Our Company will disclose, and continue to disclose, the utilisation of the Net Proceeds, including interim use, under a separate head in our balance sheet for such financial years as required under applicable law, specifying the purposes for which the Net Proceeds have been utilised, till the time any part of the Fresh Issue proceeds remains unutilised. Our Company will also, in its balance sheet for the applicable financial years, provide details, if any, in relation to all such Net Proceeds that have not been utilised, if any. Further, our Company, on a quarterly basis, shall include the deployment of Net Proceeds under various heads, as applicable, in the notes to our quarterly consolidated results.

Pursuant to the SEBI Listing Regulations, our Company shall, on a quarterly basis, disclose to the Audit Committee the uses and applications of the Net Proceeds. The Audit Committee will make recommendations to our Board for further action, if appropriate. On an annual basis, our Company shall prepare a statement of funds utilised for purposes other than those stated in this Red Herring Prospectus and place it before the Audit Committee and make other disclosures as may be required until such time as the Net Proceeds remain unutilised. Such disclosure shall be made only until such time that all the Net Proceeds have been utilised in full. The statement shall be certified by the statutory auditor of our Company.

Furthermore, in accordance with the SEBI Listing Regulations, our Company shall furnish to the Stock Exchanges, on a quarterly basis, a statement indicating (a) deviations, if any, in the actual utilisation of the proceeds of the Fresh Issue from the Objects; and (b) details of category wise variations in the actual utilisation of the proceeds of the Fresh Issue from the Objects. This information will also be published in newspapers, one in English and one in Hindi, the regional language of the jurisdiction where our Registered Office is located, simultaneously with the interim or annual financial results and explanation for such variation (if any) will be included in our Director's report, after placing the same before the Audit Committee.

# Variation in Objects

In accordance with the Companies Act, our Company shall not vary the Objects without being authorised to do so by our Shareholders by way of a special resolution through a postal ballot. In addition, the notice issued to our Shareholders in relation to the passing of such special resolution ("**Postal Ballot Notice**") shall specify the prescribed details as required under the Companies Act and applicable rules. The Postal Ballot Notice shall simultaneously be published in the newspapers, one in English and one in Hindi, the regional language of the jurisdiction where our Registered Office is located. In accordance with the Companies Act, our Promoters will be required to provide an exit opportunity to the Shareholders who do not agree to such proposal to vary the objects, subject to the provisions of the Companies Act and in accordance with such terms and conditions, including in respect of pricing of the Equity Shares, in accordance with our Articles of Association, the Companies Act and the SEBI ICDR Regulations.

# **Other Confirmations**

No part of the Net Proceeds will be paid by our Company as consideration to our Promoters, the Promoter Group, our Directors, our Key Managerial Personnel, Senior Management Personnel or our Group Companies. There are no existing or anticipated transactions in relation to utilisation of Net Proceeds with our Promoters, the Promoter Group, our Directors, our Key Managerial Personnel and Senior Management Personnel.

# **BASIS FOR OFFER PRICE**

The Price Band and the Offer Price will be determined by our Company, the Promoter Selling Shareholders and the Investor Selling Shareholders, in consultation with the BRLMs, on the basis of assessment of market demand for the Equity Shares offered through the Book Building Process and on the basis of quantitative and qualitative factors as described below. The face value of the Equity Shares is ₹10 each and the Offer Price is [•] times the Floor Price and [•] times the Cap Price. Investors should also see "*Risk Factors*", "Summary of *Restated Ind AS Summary Statements*", "*Our Business*", "*Restated Ind AS Summary Statements*", and "*Management's Discussion and Analysis of Financial Condition and Results of Operations*" beginning on pages 36, 74, 154, 220 and 319, respectively, to have an informed view before making an investment decision.

# **Qualitative Factors**

Some of the qualitative factors and our strengths which form the basis for computing the Offer Price are as follows:

- Brand building capabilities and repeatable playbooks;
- Customer centric product innovation;
- Digital-first omnichannel distribution;
- Data driven contextualised marketing;
- Ability to drive growth and profitability in a capital efficient manner; and
- Founder led company with a strong professional management.

For details, see "Our Business – Our Competitive Strengths" on page 159.

# **Quantitative Factors**

Some of the information presented below relating to our Company is derived from the Restated Ind AS Summary Statements. For details, see "*Restated Ind AS Summary Statements*" and "*Other Financial Information*" beginning on pages 220 and 310, respectively.

Some of the quantitative factors which may form the basis for computing the Offer Price are as follows:

# A. Basic and Diluted Earnings Per Equity Share ("EPS") (face value of each Equity Share is ₹10):

Fiscal/Period Ended	Basic EPS (in ₹)	Diluted EPS (in ₹)	Weight
March 31, 2023	(4.66)	(4.66)	3
March 31, 2022	0.53	0.52	2
March 31, 2021	(98.35)	(98.35)	1
Weighted Average	(18.54)	(18.55)	
Three months period ended June 30, 2023*	0.85	0.83	
Three months period ended June 30, 2022*	(0.30)	(0.30)	
* Not annualized			

Notes:

Earnings per share calculations are in accordance with Ind AS - 33 (Earnings per Share) prescribed by the Companies (Indian Accounting Standards) Rules, 2015.

- The ratios have been computed as below
- Basic earnings per share (Rs.) = Restated Net Profit/(loss) available to equity shareholders/Weighted average number of Equity Shares outstanding during the year
- Diluted earnings per share (Rs.) = Restated Net Profit/(loss) available to equity shareholders/Weighted average number of diluted Equity Shares outstanding during the year

2. Weighted Average Number of Equity Shares is the number of equity shares outstanding at the beginning of the year adjusted by the number of equity shares issued during the year multiplied by the time weighting factor.

3. The Weighted Average basic and diluted EPS is a product of basic and diluted EPS and respective assigned weight, dividing the resultant by total aggregate weight. Weights applied have been determined by the management of our Company.

- 4. Basic EPS and Diluted EPS for three months ended June 30, 2023 and June 30 2022 and fiscal period ended March 31, 2023 are further adjusted for the changes in equity share capital pursuant to conversion of outstanding NCCCPS into equity shares and proposed issuance of equity shares against the outstanding options granted to the employees under the ESOP scheme 2018 and ESOP scheme 2021.
- 5. Our Company has issued bonus shares to the shareholders at conversion ratio of 12,899: 1 on May 11, 2022. The weighted average number of shares for the year ended March 31, 2022 and March 31, 2021 have been adjusted to reflect the impact of bonus issue as per Ind AS 33.
- 6. Our Company has split Rs.100 face value equity share to  $\overline{\xi}10$  each and  $\overline{\xi}90$  each on April 28, 2022. The Equity shares of  $\overline{\xi}90$  each are non-voting shares and our Company has subsequently bought back the same on September 22, 2022.
- 7. The figures disclosed above are derived from the Restated Ind AS Summary Statements of our Company.

# B. Price/Earning ("P/E") ratio in relation to Price Band of ₹[•] to ₹[•] per Equity Share:

Particulars	P/E at the Floor Price (number of times)	P/E at the Cap Price (number of times)
Based on basic EPS for year ended March 31, 2023	N.A.	N.A.
Based on diluted EPS for year ended March 31, 2023	N.A.	N.A.

\* Since Basic and Diluted Earnings Per Share for year ended March 31, 2023 is negative P/E ratio of our Company is not ascertainable.

# C. Industry Peer Group P/E ratio

There are no listed companies in India and globally that are of comparable size from the same industry as that of our Company. However, there are listed companies in India that are of larger size with longer operating histories and varied business models and offerings, that operate in the fast moving consumer goods space, including the BPC segment. We consider such listed companies as our competitors in respect of their BPC products segment. See "-*Comparison with Listed Industry Peers*" on page 126. The below industry averages are based on the information pertaining to such listed companies covered later in this section:

Particulars	Industry P/E
Highest	83.12
Lowest	25.65
Average	53.63

# D. Return on Net worth ("RoNW")

Fiscal/Period Ended	<b>RoNW (%)</b>	Weight
March 31, 2023	(23.57%)	3
March 31, 2022	2.23%	2
March 31, 2021	N. A.^	1
Weighted Average	(11.04%)	-
Three months period ended June 30, 2023*	4.07%	
Three months period ended June 30, 2022*	(1.33%)	

\* Not annualized

^ Since net worth is negative for the fiscal year ended March 31, 2021, RoNW is not derived here

Notes:

1. Return on Net Worth (%) = Restated net profit/(loss) after tax attributable to equity holders of the Group / Restated net worth for equity shareholders of the Group

- 2. Net worth is computed as the sum of the aggregate value of the paid-up share capital, instruments entirely in the nature of equity and all reserves created out of the profits, securities premium account and debit or credit balance of profit and loss account, after deducting the aggregate value of the accumulated losses, deferred expenditure and miscellaneous expenditure not written off, but does not include reserves created out of revaluation of assets, write-back of depreciation and amalgamation
- 3. The weighted average return on net worth is a product of return on net worth and respective assigned weight dividing the resultant by total aggregate weight. Weights applied have been determined by the management of our Company.
- 4. The figures disclosed above are derived from the Restated Ind AS Summary Statements of the Company.

# E. Net Asset Value ("NAV") per Share

Amount (₹)
20.29
22.31
19.27
23.42
N.A.^
[•]*
[•]*
[•]*

\* to be computed after finalization of price band Since net worth is properties for the final year of

Since net worth is negative for the fiscal year ended March 31, 2021, NAV is not derived here

Notes:

1. Net Asset Value per share represents net worth at the end of the year/period divided by the weighted average number of shares outstanding during the period/year post-conversion of NCCCPS and the proposed issuance of equity shares against the outstanding options under ESOP 2018 and ESOP 2021.

2. The figures disclosed above as on June 30, 2023 and March 31, 2023 are derived from the Restated Ind AS Summary Statements of the Company.

Our Company has split ₹100 face value equity share to ₹10 each and ₹90 each on April 28, 2022. Our Company has issued bonus shares to the shareholders at conversion ratio of 12,899: 1, considering they rank pari passu to the ₹10 face value equity shares. The Equity shares of ₹90 each are non-voting shares and our Company has subsequently bought back the same on September 22, 2022.

#### F. Key Performance Indicators

The table below sets forth the details of KPIs that our Company considers have a bearing for arriving at the basis for Offer Price. Our Audit Committee through its resolution dated October 13, 2023 approved the list of KPIs for disclosure in this Red Herring Prospectus. Further, the Audit Committee has confirmed that the KPIs pertaining to the Company that have been disclosed to investors for raising funds at any point of time during the three years' period prior to the date of filing of this Red Herring Prospectus and which are required to be disclosed in the "*Basis for Offer Price*" section, have been verified and audited by B.B. & Associates, Chartered Accountants in accordance with SEBI ICDR Regulations and have been disclosed in this section. Further, the KPIs herein have been certified by B.B. & Associates, Chartered Accountants pursuant to certificate dated October 13, 2023.

A list of our KPIs for the three months' period ended June 30, 2023 and June 30, 2022 and Financial Years 2023, 2022 and 2021 is set out below:

Metric	Unit	Three months period ended June 30, 2023	Three months period ended June 30, 2022	Financial Year ended 2023	Financial Year ended 2022	Financial Year ended 2021
Number of brands	Number	6	6	6	5	2
Revenue from operations	(₹ in million)	4,644.87	3,122.45	14,927.48	9,434.65	4,599.90
Revenue from online channels	(₹ in million)	2,973.18	1,962.65	8,861.04	6,595.34	3,742.93
Revenue from offline channels	(₹ in million)	1,554.76	996.20	5,394.08	2,723.38	856.97
Revenue from services	(₹ in million)	116.93	163.60	672.36	115.93	—
Revenue Growth	%	48.76%	NA	58.22%	105.11%	319.00%
Gross Profit <sup>(1)</sup>	(₹ in million)	3,299.19	2,265.89	10,460.15	6,600.26	3,272.84
Gross Profit Margin	%	71.03%	72.57%	70.07%	69.96%	71.15%
EBITDA <sup>(3)</sup>	(₹ in million)	293.10	(124.35)	227.64	114.59	(13,340.33)
EBITDA Margin <sup>(4)</sup>	%	6.31%	(3.98)%	1.52%	1.21%	(290.01%)
Adjusted EBITDA (5)	(₹ in million)	349.89	(56.11)	509.14	302.49	313.64
Adjusted EBITDA Margin <sup>(6)</sup>	%	7.53%	(1.80)%	3.41%	3.21%	6.82%
Working capital days of sale <sup>(7)</sup>	Days	(5)	(15)	(1)	(14)	(2)
Invested Capital in Business <sup>(8)</sup>	(₹ in million)	398.99	(863.20)	551.92	(812.05)	(16.51)
Contribution of sales from new SKUs to increase in revenue <sup>(9)</sup>	%	25.46%	NA	56.58%	42.17%	39.75%
Volume Growth (10)	%	44.14%	NA	68.23%	143.30%	298.42%
Restated Profit/(loss) before tax	(₹ in million)	339.53	(140.31)	(1,410.40)	224.39	(13,246.09)
Restated Profit/(loss) after tax	(₹ in million)	247.15	(115.26)	(1,509.66)	144.43	(13,322.15)

Notes:

(1) Gross Profit refers to revenue from operations less purchase of traded goods less increase in inventories of traded goods.

(2) Gross Profit Margin refers to the percentage margin derived by dividing Gross Profit by revenue from operations.

(3) EBITDA is calculated as restated profit /(loss) for the period/year plus tax expense, finance cost, depreciation, amortization expenses and exceptional items (impairment loss on goodwill and other intangible assets) less other income.

(4) EBITDA Margin is the percentage of EBITDA divided by revenue from operations.

(5) Adjusted EBITDA is calculated as restated profit/ loss for the period/year plus tax expense, finance cost, depreciation and amortization expenses, change in fair valuation of preference shares, share based payment expenses (equity settled), share based payment expense (cash settled) and exceptional items (impairment loss on goodwill and other intangible assets) less other income.

(6) Adjusted EBITDA Margin is the percentage of Adjusted EBITDA divided by revenue from operations.

(7) Working Capital Days of Sale is calculated as Net Working Capital divided by revenue calculated on a daily basis.

(8) Invested Capital in Business is calculated as total business assets less total business liabilities

- Total business assets represent sum of total assets of the company other than Cash and cash equivalents, Bank balances other than cash and cash equivalents, Investments, Fixed deposit with maturity of more than 12 months, and assets acquired through acquisition namely Goodwill, Brand, Design and Formulation, Franchise agreements, Non-compete agreement, and Trademarks.

- Total business liabilities represent total liabilities other than liability recognised on account of Non- Cumulative Compulsorily Convertible Preference Shares and bank overdrafts.

(9) Contribution of sales from new SKUs to increase in revenue refers to contribution of sales from New SKUs to absolute increase in revenue from operations during the period, over that of corresponding period of preceding financial year

(10) Volume Growth refers to used for the purpose of calculating growth of volume, the number of units delivered during a given period divided by the number of units delivered in the immediately preceding period.

KPIs are reflective of material acquisitions carried out by our Company for the year ended March 31, 2021, March 31, 2022 and March 31, 2023 and for the three months period ended June 30, 2022 and June 30, 2023.

The increase in contribution of the material acquisitions to overall Group is not significant.

For details of our other operating metrics disclosed elsewhere in this Red Herring Prospectus, see "Our Business" and "Management's Discussion and Analysis of Financial Condition and Results of Operations" on pages 154 and 319, respectively.

# G. Description on the historic use of the KPIs by our Company to analyze, track or monitor the operational and/or financial performance of our Company

In evaluating our business, we consider and use certain KPIs, as presented above, as a supplemental measure to review and assess our financial and operating performance. The presentation of these KPIs are not intended to be considered in isolation or as a substitute for the Restated Consolidated Financial Information. We use these KPIs to evaluate our financial and operating performance. Some of these KPIs are not defined under Ind AS and are not presented in accordance with Ind AS. These KPIs have limitations as analytical tools. Further, these KPIs may differ from the similar information used by other companies and hence their comparability may be limited. Therefore, these metrics should not be considered in isolation or construed as an alternative to Ind AS measures of performance or as an indicator of our operating performance, liquidity, profitability or results of operation. Although these KPIs are not a measure of performance calculated in accordance with applicable accounting standards, our Company's management believes that it provides an additional tool for investors to use in evaluating our ongoing operating results and trends and in comparing our financial results with other companies in our industry because it provides consistency and comparability with past financial performance, when taken collectively with financial measures prepared in accordance with Ind AS.

Investors are encouraged to review the Ind AS financial measures and to not rely on any single financial or operational metric to evaluate our business. See "*Risk Factors – Internal Risks – We track certain operational and key business metrics with internal systems and tools. Certain of our operational metrics are subject to inherent challenges in measurement which may adversely affect our business and reputation*" on page 62.

# Number of brands

We have built a 'House of Brands' architecture and we believe that tracking our brands helps us track our capability of producing new brand propositions.

### **Revenue from Operations**

We believe that tracking our revenue from operations enables us to analyze the overall financial and business performance of our Company.

### **Revenue from Online Channels**

We believe that tracking our revenue from online channels enables us to track the level of business and corresponding revenue generated from online channels.

### **Revenue from Offline Channels**

We believe that tracking our revenue from offline channels enables us to track the level of business and corresponding revenue generated from offline channels.

#### Revenue from Services

We believe that tracking our revenue from services assists in tracking revenue generated from our haircare services, content & influencer marketing and other services.

# **Revenue Growth**

We believe that tracking revenue growth enables us to track our relative business growth year-on-year, and helps in business planning and financial management.

# **Gross Profit**

We believe that tracking gross profit enables us to track our margin profile and price management across channels.

# **Gross Profit Margin**

We believe that tracking gross profit margin enables us to track the gross margin profile year-on-year and provides input for our margin profile and price management across channels.

# **EBITDA**

We believe that tracking EBITDA helps us identify underlying trends in our business and facilitates evaluation of year-on-year operating performance of our operations by eliminating items that are variable in nature and not considered by us in the evaluation of ongoing operating performance, and allowing comparison of our recurring core business operating results over multiple periods. We also believe that EBITDA provides useful information about our operating results, enhances the overall understanding of our past performance and future prospects, and allows for greater transparency with respect to key metrics we use for financial and operational decision-making.

#### **EBITDA** Margin

We believe that tracking EBITDA margin assists in tracking the margin profile of our business and in understanding areas of our business operations which have scope for improvement.

# Adjusted EBITDA

We believe that tracking Adjusted EBITDA helps us identify underlying trends in our business and facilitates evaluation of year-on-year operating performance by adjusting EBITDA for change in fair valuation of preferences shares, shared based payments and employee benefits related expenses.

# Adjusted EBITDA margin

We believe that tracking our Adjusted EBITDA margin helps us evaluate our Company's operational and financial performance.

### Working capital days of sale

We believe that tracking the working capital days of sale assists in tracking our investment in working capital across inventories, trade receivables, trade payables and other current assets and liabilities.

### **Invested Capital in Business**

We believe that tracking invested capital helps us track capital consumed by our business operations since inception.

# Contribution of sales from new SKUs to increase in revenue

We believe that contribution of sales from new SKUs to increase in revenue helps in tracking performance of our New Product launches.

#### Volume growth

We believe that tracking the volume growth helps us to track the year-on-year performance in terms of the number of units sold during the period/year relative to the corresponding previous period/year.

### Restated Profit/(loss) before tax

We believe that tracking Restated Profit/(loss) before tax helps us track the overall profitability of our business before tax.

#### Restated Profit/(loss) after tax

We believe that tracking Restated Profit/(loss) after tax helps us track the overall profitability of our business after tax.

# H. Comparison with Listed Industry Peers

There are no listed companies in India and globally that are of comparable size from the same industry as that of our Company.

However, there are listed companies in India that are of larger size with longer operating histories and varied business models and offerings, that operate in the fast moving consumer goods space, including the BPC segment. We consider such listed companies as our competitors in respect of their BPC products segments. Following is the comparison with such listed companies:

Name of the Company	Revenue from Operations (in ₹ million)	Face Value (₹)	EV <sup>^</sup> / Revenue from Operatio ns x times	EV <sup>^</sup> / Gross Profit x times <sup>^^</sup>	P/E	EPS (Basic) (₹)	EPS (Dilute d) (₹)	Revenu e CAGR (%)	Return on Networth (%)	NAV per Share (₹)
Honasa	14,927.48	10	[•]	[•]	N.A.***	(4.66)	(4.66)	80.14%	(23.57)%	19.27
Consumer Limited*										
Competitor Entities**										
Hindustan Unilever Limited	605,800.00	1	9.77	20.50	59.16	43.07	43.07	13.50%	20.08%	215.02
Colgate Palmolive (India) Limited	52,261.97	1	10.68	16.27	54.25	38.50	38.50	3.90%	61.01%	63.11
Procter & Gamble Hygiene and Health Care Limited	39,179.00	10	14.13	24.54	83.12	208.91	208.91	4.70%	71.68%	291.44
Dabur India Limited	115,299.00	1	8.10	17.75	54.53	9.64	9.61	9.81%	18.02%	53.29
Marico Limited	97,640.00	1	7.15	16.77	54.28	10.08	10.05	10.15%	33.42%	30.59

Name of the Company	Revenue from Operations (in ₹ million)	Face Value (₹)	EV <sup>^</sup> / Revenue from Operatio ns x times	EV <sup>^</sup> / Gross Profit x times <sup>^^</sup>	P/E	EPS (Basic) (₹)	EPS (Dilute d) (₹)	Revenu e CAGR (%)	Return on Networth (%)	NAV per Share (₹)
Godrej Consumer Products Limited	133,159.70	1	7.41	14.93	59.09	16.65	16.65	9.88%	12.34%	134.88
Emami Limited	34,057.30	1	6.42	9.92	34.82	14.50	14.50	8.73%	27.13%	52.43
Bajaj Consumer Care Limited	9,608.73	1	2.98	5.49	25.65	9.48	9.47	2.10%	17.63%	55.10
Gillette India Limited	24,770.50	10	8.12	15.61	57.82	109.15	109.15	11.03%	35.97%	303.47

Source:

All the financial information for the Company above is on a consolidated basis.

\*\*\* Since Basic and Diluted Earnings Per Share for year ended March 31, 2023 is negative P/E ratio of our Company is not ascertainable.
^ EV refers to Enterprise Value which is computed as Total Market Capitalization and Net Adjusted Debt as of June 30, 2023 (as per Restated Ind AS Summary Statements). Total Market Capitalization is the product of the post-Offer outstanding Equity Shares multiplied by the Offer Price of ₹ [•] per Equity Share for the Company.

1. For Procter & Gamble Hygiene & Health Care Limited and Gillette India Limited, data is for the Fiscal ended/ as at June 30, 2023.

- 2. For the competitor entities, the Basic and Diluted EPS refers to the Basic and Diluted EPS sourced from the financial statements of the companies respectively for the Fiscal ended March 31, 2023 / June 30, 2023 (as applicable).
- 3. EV/ Revenue from Operations, EV/ Gross Profit and P/E Ratios have been computed based on the closing market price of equity shares on NSE on October 19, 2023 divided by the Basic EPS as at March 31, 2023 / June 30, 2023 (as applicable).
- 4. Return on Net Worth (%) = Profit/(loss) for the year ended March 31, 2023 / June 30, 2023 (as applicable) divided by Total Equity of the Company as on March 31, 2023 / June 30, 2023 (as applicable).
- 5. NAV refers to Net Asset Value per Equity Share and is computed as the Total Equity of the Company as on March 31, 2023 / June 30, 2023 (as applicable) divided by the outstanding number of equity shares as on March 31, 2023/ June 30, 2023 (as applicable).
- 6. EV refers to Enterprise Value which is computed as Total Market cap (on NSE as on October 19, 2023) plus Net Debt (as on latest reported balance sheet date).
- 7. Net Debt has been computed as Current borrowings add Non-current borrowings less Cash and cash equivalents less Bank balances other than cash and cash equivalents less Current Investments as on March 31, 2023 / June 30, 2023 (as applicable).
- 8. Gross Profit has been computed as total revenue from operations less cost of materials consumed less purchase of traded goods less changes in inventories of finished goods, stock-in-trade and work-in-progress (as applicable).
- 9. Revenue CAGR refers to the compounded annual growth rate in revenue from operations, which is the average growth rate over Fiscal ended March 31, 2021/June 30, 2021 (as applicable) and Fiscal ended March 31, 2023 / June 30, 2023 (as applicable).
- 10. For Bajaj Consumer Care Limited, outstanding number of equity shares as on March 31, 2023 includes shares bought back pending extinguishment.

# I. Comparison of KPIs with Listed Industry Peers for the periods included in the Restated Ind AS Summary Statements

There are no listed companies in India and globally that are of comparable size from the same industry as that of our Company.

However, there are listed companies in India that are of larger size with longer operating histories and varied business models and offerings that operate in the fast moving consumer goods space, including the BPC segment. We consider such listed companies as our competitors in respect of their BPC products segments. The following table provides a comparison of the KPIs of our Company with our listed competitors on Indian Stock Exchanges:

The Basic EPS, Diluted EPS, Net Worth and the number of equity shares as at and for the Fiscal ended March 31, 2023 have been adjusted to give effect to the consequent changes in share capital pursuant to conversion of outstanding NCCCPS into equity shares and proposed issuance of equity shares against the outstanding options granted to the employees under the ESOP 2018 and ESOP 2021. The computation considering aforementioned effects has been carried out in accordance with the requirements of SEBI ICDR Regulations and therefore the Basic EPS, Diluted EPS, Net Worth and the number of equity shares outstanding as at the end of the year have not been derived from Restated Ind AS Summary Statements. For reconciliation and further details, see "Other Financial Information" on page 310.

<sup>\*\*</sup> All the financial information for the competitor entities mentioned above is on a consolidated basis and is sourced from the annual reports as available of the respective company for the year ended March 31, 2023 / June 30, 2023 (as applicable) submitted to Stock Exchanges.

Gross Profit refers to revenue from operations less purchase of traded goods less increase in inventories of traded goods for the Company. Notes for competitor entities:

	Revenue from Operations (₹ in million)						Revenue Growth (%)				Gross Profit (₹ in million)				Gross Profit Margin (%)					
			Period ended					Period er	nded				Period ended	1			I	Period ende	d	
	June 30, 2023	June 30, 2022	March 31, 2023	March 31, 2022	March 31, 2021	June 30, 2023	June 30, 2022	March 31, 2023	March 31, 2022	March 31, 2021	June 30, 2023	June 30, 2022	March 31, 2023	March 31, 2022	March 31, 2021	June 30, 2023	June 30, 2022	March 31, 2023	March 31, 2022	March 31, 2021
Honasa Consumer Limited	4,644.87	3,122.45	14,927.48	9,434.65	4,599.90	48.76%	NA	58.22%	105.11%	319.00%	3,299.19	2,265.89	10,460.15	6,600.26	3,272.84	71.03%	72.57%	70.07%	69.96%	71.15%
Competitor Entities	s		_	-									-	_						
Hindustan Unilever Limited	154,960.00	146,240.00	605,800.00	524,460.00	470,280.00	5.96%	-	15.51%	11.52%	-	78,170.00	69,600.00	288,640.00	267,110.00	248,800.00	50.45%	47.59%	47.65%	50.93%	52.90%
Colgate Palmolive (India) Limited	13,236.70	11,968.10	52,261.97	50,997.82	48,412.16	10.60%	-	2.48%	5.34%	-	9,057.80	7,937.50	34,320.13	34,322.61	32,918.44	68.43%	66.32%	65.67%	67.30%	68.00%
Procter & Gamble Hygiene and Health Care Limited	8,525.30	7,763.80	39,179.00	39,009.20	35,741.40	9.81%	-	0.44%	9.14%	-	4,927.50	3,973.70	22,548.70	23,416.30	24,148.40	57.80%	51.18%	57.55%	60.03%	67.56%
Dabur India Limited	31,304.70	28,224.30	115,299.00	108,887.00	95,617.00	10.91%	-	5.89%	13.88%	-	14,587.50	12,943.20	52,612.20	52,490.00	47,727.00	46.60%	45.86%	45.63%	48.21%	49.91%
Marico Limited	24,770.00	25,580.00	97,640.00	95,120.00	80,480.00	-3.17%	-	2.65%	18.19%	-	12,380.00	11,520.00	44,130.00	40,760.00	37,780.00	49.98%	45.04%	45.20%	42.85%	46.94%
Godrej Consumer Products Limited	34,489.10	31,249.70	133,159.70	122,765.00	110,286.20	10.37%	-	8.47%	11.31%	-	18,534.40	14,557.70	66,131.80	62,014.10	60,992.00	53.74%	46.59%	49.66%	50.51%	55.30%
Emami Limited	8,256.60	7,733.10	34,057.30	31,872.23	28,805.27	6.77%	-	6.86%	10.65%	-	5,400.70	4,872.20	22,043.70	21,141.56	19,513.01	65.41%	63.00%	64.73%	66.33%	67.74%
Bajaj Consumer Care Limited	2,701.67	2,494.41	9,608.73	8,799.57	9,218.14	8.31%	-	9.20%	-4.54%	-	1,497.65	1,383.59	5,209.56	5,111.86	5,920.98	55.43%	55.47%	54.22%	58.09%	64.23%
Gillette India Limited	6,194.40	5,528.90	24,770.50	22,561.60	20,094.20	12.04%	-	9.79%	12.28%	-	3,019.90	3,256.00	12,889.20	12,067.00	11,286.90	48.75%	58.89%	52.03%	53.48%	56.17%

	EBITDA (₹ in million)					EBITDA Margin (%)				Restated Profit/(loss) before tax (₹ in million)					Restated Profit/(loss) after tax (₹ in million)					
	Period ended					Period ended				Period ended				Period ended						
	June 30, 2023	June 30, 2022	March 31, 2023	March 31, 2022	March 31, 2021	June 30, 2023	June 30, 2022	March 31, 2023	March 31, 2022	March 31, 2021	June 30, 2023	June 30, 2022	March 31, 2023	March 31, 2022	March 31, 2021	June 30, 2023	June 30, 2022	March 31, 2023	March 31, 2022	March 31, 2021
Honasa Consumer Limited	293.10	(124.35)	227.64	114.59	(13,340.33)	6.31%	(3.98)%	1.52%	1.21%	(290.01%)	339.53	(140.31)	(1,410.40)	224.39	(13,246.09)	247.15	(115.26)	(1,509.66)	144.43	(13,322.15)
Competitor Entities																				
Hindustan Unilever Limited	36,640.00	34,020.00	140,904.00	128,570.00	114,109.00	23.64%	23.26%	23.26%	24.51%	24.26%	34,740.00	32,140.00	133,450.00	118,740.00	106,060.00	25,560.00	23,910.00	101,440.00	88,870.00	80,000.00
Colgate Palmolive (India) Limited	4,181.20	3,256.70	15,470.21	15,659.46	15,096.22	31.59%	27.21%	29.60%	30.71%	31.18%	3,687.60	2,824.10	14,096.73	14,090.10	13,502.19	2,736.80	2,096.70	10,471.40	10,783.20	10,353.85
Procter & Gamble Hygiene and Health Care Limited	2,148.90	670.90	8,686.30	8,298.90	8,919.20	25.21%	8.64%	22.17%	21.27%	24.95%	2,065.80	577.00	8,394.70	7,901.40	8,698.90	1,512.40	425.50	6,781.40	5,757.50	6,517.90
Dabur India Limited	6,045.30	5,433.20	21,624.90	22,520.10	20,016.70	19.31%	19.25%	18.76%	20.68%	20.93%	5,933.60	5,641.20	22,186.80	22,686.80	20,560.00	4,566.10	4,410.60	17,013.30	17,423.00	16,949.50
Marico Limited	5,740.00	5,280.00	18,100.00	16,810.00	16,150.00	23.17%	20.64%	18.54%	17.67%	20.07%	5,670.00	4,990.00	17,430.00	16,010.00	15,230.00	4,360.00	3,770.00	13,220.00	12,550.00	11,990.00
Godrej Consumer Products Limited	6,428.40	5,208.00	24,304.60	23,953.90	23,882.40	18.64%	16.67%	18.25%	19.51%	21.65%	4,798.80	4,543.70	21,327.30	21,552.60	20,803.60	3,188.20	3,451.20	17,024.60	17,833.90	17,208.20
Emami Limited	1,895.10	1,689.50	8,552.58	9,377.91	8,788.76	22.95%	21.85%	25.11%	29.42%	30.51%	1,496.50	846.80	6,695.49	6,880.05	5,689.21	1,367.50	726.90	6,274.12	8,366.70	4,547.09
Bajaj Consumer Care Limited	478.56	364.30	1,412.15	1,739.12	2,434.46	17.71%	14.60%	14.70%	19.76%	26.41%	558.10	409.32	1,687.92	2,064.75	2,703.61	462.21	338.93	1,392.18	1,696.35	2,231.33
Gillette India Limited	1,436.60	1,116.90	5,391.80	4,824.80	4,605.00	23.19%	20.20%	21.77%	21.39%	22.92%	1,236.40	922.20	4,729.00	4,113.30	4,294.60	917.50	675.90	3,556.80	2,893.30	3,103.80

Source: All the financial information for the Company above is on a consolidated basis. For Competitor Entities, all the financial information for the competitor entities mentioned above is on a consolidated basis and is sourced from the annual reports as available of the respective company for the fiscal ended March 31 and June 30 (as applicable) and period ended June 30 / September 30 (as applicable) for the respective periods as submitted to Stock Exchanges. Notes:

For Company:

- (1) Gross Profit refers to revenue from operations less purchase of traded goods less increase in inventories of traded goods.
- (2) Gross Profit Margin refers to the percentage margin derived by dividing Gross Profit by revenue from operations
- (3) EBITDA is calculated as restated profit /(loss) for the period/year plus tax expense, finance cost, depreciation, amortization expenses and exceptional items (impairment loss on goodwill and other intangible assets) less other income.
- (4) EBITDA Margin is the percentage of EBITDA divided by revenue from operations
- For Competitor Entities:
- (1) Due to unavailability of reported data for listed competitors for some of the company specific data metrics namely, number of brands in the BPC segment, revenue of BPC segment from online and offline channels, adjusted EBITDA and adjusted EBITDA margin, working capital days sales, invested capital in business, contribution of sales from new SKUs to increase in revenue, and volume growth, the same has not been included in the above comparative tables.
- (2) For Procter & Gamble Hygiene & Health Care Limited and Gillette India Limited, data is for the fiscal ended June 30 and period ended September 30 of the respective periods.
- (3) Gross Profit refers to revenue from operations less cost of materials consumed less purchases of stock-in-trade less increase in inventories of finished goods, workin-progress and stock-in-trade (as applicable).
- (4) Gross Profit Margin refers to the percentage margin derived by dividing Gross Profit by revenue from operations.
- (5) EBITDA is calculated as restated profit/(loss) for the period/year plus tax expense, finance cost, depreciation and amortization expenses, exceptional items less other income.
- (6) EBITDA Margin refers to the percentage of EBITDA divided by revenue from operations

#### Weighted average cost of acquisition ("WACA"), floor price and cap price

1. Price per share of the Company (as adjusted for corporate actions, including split, bonus issuances) based on primary issuances of Equity Shares or convertible securities (excluding Equity Shares issued under the ESOP Scheme and issuance of Equity Shares pursuant to a bonus issue) during the 18 months preceding the date of this Red Herring Prospectus, where such issuance is equal to or more than 5% of the fully diluted paid-up share capital of the Company in a single transaction or multiple transactions combined together over a span of rolling 30 days ("Primary Issuances")

Date of Issuance^	Nature of allotment^	Name of Allotee^	No. of equity shares^	Issue Price per equity share*	Consideration paid at the time of NCCCPS allotment^ (in ₹ million)
October 3, 2023	Conversion of NCCCPS	Stellaris	27,709,200	NA	214.27
October 3, 2023	Conversion of NCCCPS	Fireside Ventures Fund	30,482,700	NA	220.30
October 3, 2023	Conversion of NCCCPS	PXV VI	55,444,200	NA	1,866.34
October 3, 2023	Conversion of NCCCPS	Sofina	26,238,600	NA	2,972.17
Total			139,874,700		5,273.08
	37.70				

Pursuant to resolutions each dated October 3, 2023 passed by the Board and Shareholders, (i) 2,148 NCCCPS held by Stellaris were converted to 27,709,200 Equity Shares; (ii) 2,363 NCCCPS held by Fireside Ventures Fund were converted to 30,482,700 Equity Shares; (iii) 4,298 NCCCPS held by PXV VI were converted to 55,444,200 Equity Shares; and (iv) 2,034 NCCCPS held by Sofina were converted to 26,238,600 Equity Shares.

As certified by B.B. & Associates, Chartered Accountants, by way of their certificate dated October 23, 2023.

2. Price per share of the Company (as adjusted for corporate actions, including split, bonus issuances) based on secondary sale or acquisition of equity shares or convertible securities (excluding gifts) involving any of the Promoters, members of the Promoter Group, Selling Shareholders or other shareholders with rights to nominate directors during the 18 months preceding the date of filing of the DRHP/ RHP, where the acquisition or sale is equal to or more than 5% of the fully diluted paid-up share capital of our Company, in a single transaction or multiple transactions combined together over a span of rolling 30 days ("Secondary Transactions")

There have been no secondary sale/ acquisitions of Equity Shares or convertible securities, where the Promoters, members of the Promoter Group, Selling Shareholders, or Shareholder(s) having the right to nominate Director(s) on our Board, namely SCI (acting together), are a party to the transaction, during the 18 months preceding the date of this Red Herring Prospectus, where either acquisition or sale is equal to or more than 5% of the fully diluted paid up share capital of our Company (calculated based on the pre-Offer capital before such transaction/s and excluding ESOPs granted but not vested), in a single transaction or multiple transactions combined together over a span of rolling 30 days.

3. Since there are no such transaction to report to under 2, the following are the details basis the last five secondary transactions (secondary transactions where Promoters, members of the Promoter Group, Selling Shareholders or Shareholder(s) having the right to nominate Director(s) on our Board, are a party to the transaction), not older than three years prior to the date of this Red Herring Prospectus irrespective of the size of transactions:

Date of Transfer of Equity Shares <sup>&amp;</sup>		Nature of consideration <sup>&amp;</sup>	Name of Transferor <sup>&amp;</sup>	Transferee <sup>&amp;</sup>	Number of Equity Shares acquired^&	per Equity Share (in	Total consideration (in ₹ million) &
November 09, 2021	Transfer	Cash	Shilpa Shetty Kundra	Vishal Agrawal	1,54,800	168.27	26.05

Date of Transfer of Equity Shares <sup>&amp;</sup>	Nature of Transaction <sup>&amp;</sup>	Nature of consideration <sup>&amp;</sup>	Name of Transferor <sup>&amp;</sup>	Name of Transferee <sup>&amp;</sup>	Number of Equity Shares acquired^&	per Equity Share (in	Total consideration (in ₹ million) &
December 07, 2021	Transfer	Cash	Shilpa Shetty Kundra	Evolvence India Fund III Ltd	1,315,800	173.64	228.48
December 07, 2021	Transfer	Cash	Shilpa Shetty Kundra	Evolvence India Coinvest PCC	877,200	173.64	152.32
January 27, 2022	Transfer	Cash	Varun Alagh	Sequoia Capital	2,463,900	262.41	646.54
February 11, 2022	Transfer*	Cash	Mihir Kumar Choudhary	Sequoia Capital	12,900	262.41	3.39
February 11, 2022	Transfer*	Cash	Abhishek Gupta	Sequoia Capital	38,700	262.41	10.16
February 11, 2022	Transfer*	Cash	Kunwarjeet Singh Grover	Sequoia Capital	25,800	262.41	6.77
February 11, 2022	Transfer*	Cash	Ashutosh Kumar Mamgain	Sequoia Capital	25,800	262.41	6.77
February 11, 2022	Transfer*	Cash	Vidushi Goyal	Sequoia Capital	12,900	262.41	3.39
February 11, 2022	Transfer*	Cash	Abhishek Raj Pandey	Sequoia Capital	51,600	262.41	13.54
February 11, 2022	Transfer*	Cash	Jayant Chauhan	Sequoia Capital	38,700	262.41	10.16
February 11, 2022	Transfer*	Cash	Raman Preet Sohi	Sequoia Capital	51,600	262.41	13.54
February 11, 2022	Transfer*	Cash	Sambit Dash	Sequoia Capital	38,700	262.41	10.16
February 11, 2022	Transfer*	Cash	Ashish Mishra	Sequoia Capital	38,700		10.16
February 11, 2022	Transfer*	Cash	Pooja Agrawal	Sequoia Capital	25,800		6.77
February 11, 2022	Transfer*	Cash	Vipul Maheshwari	Sequoia Capital	12,900	262.41	3.39
February 11, 2022	Transfer*	Cash	Akshit Johri	Sequoia Capital	12,900	262.41	3.39
February 11, 2022	Transfer*	Cash	Fireside Venture Trust	Sequoia Capital	425,700	262.41	111.71
March 08, 2022	Transfer	Cash	Varun Alagh	Sofina	335,400	262.41	88.01
Total					5,959,800		1,354.66
WACA (₹ per Ed	quity Share)						227.30

\*Since 14 transfers were made on February 11, 2022 at the same price per share, 14 transactions have been considered as one transaction for the purpose of above table. Since two transfers were made on December 7, 2021 at the same price per share, these two transactions have been considered as one transaction for the purpose of above table.

Transfers pursuant to gift have been excluded for the purpose of above table.

^ Number of equity shares acquired and issue price per Equity Share has been adjusted for bonus issuance, buy back, sub-division of equity shares. & As certified by B.B. & Associates, Chartered Accountants, by way of their certificate dated October 23, 2023.

4. The Floor Price and the Cap Price are [•] times and [•] times, respectively, of the weighted average cost of acquisition at which the Equity Shares were issued by our Company (as identified in 1 above), and [•] times and [•] times, respectively, of the weighted average price per share of Equity Shares of our Company that were acquired or sold by way of secondary transactions (as identified in 3 above), as are disclosed below:

Past Transactions^	Weighted average cost of acquisition (in ₹)^	Floor Price (x times)*	Cap Price (x times)*
WACA of Equity Shares that were issued by the Company	37.70	[●]*	[•]*
(primary transactions)			
WACA of Equity Shares that were acquired or sold by way of	227.30	[●]*	[●]*
secondary transactions			

\* This will be included on finalisation of Price Band.

^ As certified by B.B. & Associates, Chartered Accountants, by way of their certificate dated October 23, 2023.

#### 5. Justification for Basis of Offer price

1. Detailed explanation for Offer Price/Cap Price along with our Company's KPIs and financial ratios for the periods presented in the Restated Ind AS Summary Statements and in view of the external factors which may have influenced the pricing of the issue, if any.

[•]\*

# \*To be included on finalization of Price Band.

The Offer Price of  $\mathfrak{F}[\bullet]$  has been determined by our Company, the Promoter Selling Shareholders and the Investor Selling Shareholders, in consultation with the BRLMs, on the basis of the demand from investors for the Equity Shares through the Book Building process.

Investors should read the abovementioned information along with "*Risk Factors*", "Our Business" and "Restated Ind AS Summary Statements" beginning on pages 36, 54 and 220, respectively, to have a more informed view.

# STATEMENT OF SPECIAL TAX BENEFITS

# STATEMENT OF SPECIAL TAX BENEFITS AVAILABLE TO THE COMPANY AND ITS SHAREHOLDERS UNDER THE APPLICABLE LAWS IN INDIA

The Board of Directors Honasa Consumer Limited (formerly Honasa Consumer Private Limited) 10<sup>th</sup> & 11<sup>th</sup> Floor Capital Cyberscape Ullahwas, Sector 59 Gurugram 122 102 Haryana, India

Dear Sir / Madam,

# Statement of Special Tax Benefits available to Honasa Consumer Limited (formerly Honasa Consumer Private Limited) and its shareholders under the Indian tax laws

- 1. We hereby confirm that the enclosed Annexure 1 and 2, prepared by Honasa Consumer Limited (formerly Honasa Consumer Private Limited) (the "Company"), provides the special tax benefits available to the Company and to the shareholders of the Company under the Income-tax Act, 1961 (the "Act") as amended by the Finance Act 2023, i.e. applicable for the Financial Year 2023-24 relevant to the Assessment Year 2024-25, as amended and presently in force in India (together, the "Direct Tax Laws") and Central Goods and Services Tax Act, 2017/ Integrated Goods and Services Tax Act, 2017 read with Rules, Circulars, and Notifications ("GST law"), the Customs Act, 1962, Customs Tariff Act, 1975 ("Customs law") and Foreign Trade Policy 2015-2020 and Foreign Trade Policy 2023 ("FTP"), each as amended and presently in force in India (collectively referred as "Indirect Tax Laws") and along with the Direct Tax Laws, the "Tax Laws"). Several of these benefits are dependent on the Company or its shareholders fulfilling the conditions prescribed under the relevant provisions of the Tax Laws. Hence, the ability of the Company and its shareholders to derive the tax benefits is dependent upon their fulfilling such conditions which, based on business imperatives the Company faces in the future, the Company or its shareholders may or may not choose to fulfil.
- 2. The benefits discussed in the enclosed Annexure are not exhaustive and the preparation of the contents stated is the responsibility of the Company's management. We are informed that this statement is only intended to provide general information to the investors and is neither designed nor intended to be a substitute for professional tax advice. In view of the individual nature of the tax consequences and the changing tax laws, each investor is advised to consult his or her own tax consultant with respect to the specific tax implications arising out of their participation in the proposed initial public offer of the equity shares of the Company ("IPO").
- 3. We do not express any opinion or provide any assurance as to whether:
- i) the Company or its shareholders will continue to obtain these benefits in future;
- ii) the conditions prescribed for availing the benefits have been / would be met with; and
- iii) the revenue authorities/courts will concur with the views expressed herein.
- 4. The contents of the enclosed statement are based on information, explanations and representations obtained from the Company and on the basis of their understanding of the business activities and operations of the Company.
- 5. This Statement is issued solely in connection with the proposed IPO and inclusion in the red herring prospectus and prospectus of the Issuer prepared under the Securities and Exchange Board of India (Issue of Capital and Disclosure Requirements) Regulations 2018, as amended to be submitted / filed with the Registrar of Companies, National Capital Territory of Delhi and Haryana at New Delhi (the "ROC"), Securities and Exchange Board of India, the BSE Limited and the National Stock Exchange of India Limited and is not to be used, referred to or distributed for any other purpose.

For S.R. Batliboi & Associates LLP Chartered Accountants ICAI Firm Registration Number: 101049W/E300004

#### per Rajeev Kumar

Partner Membership Number: 213803 UDIN:23213803BGXAOH2066

Place of Signature: Bengaluru Date: October 13, 2023

# ANNEXURE 1

# THE STATEMENT OF SPECIAL DIRECT TAX BENEFITS AVAILABLE TO THE COMPANY AND SHAREHOLDERS OF THE COMPANY

# DIRECT TAXATION

Outlined below are the special tax benefits available to the Company and its Shareholders under the Income-tax Act, 1961 ('the Act') as amended by the Finance Act 2023, i.e., applicable for the Financial Year 2023-24 relevant to the Assessment Year 2024-25, as amended and presently in force in India (together, the "Direct Tax Laws").

# A. SPECIAL DIRECT TAX BENEFITS AVAILABLE TO THE COMPANY

#### 1. Lower corporate tax rate under section 115BAA of the Act

A new section 115BAA has been inserted in the Act by the Taxation Laws (Amendment) Act, 2019 ("the Amendment Act, 2019") w.e.f. April 1, 2020 (A.Y. 2020-21). Section 115BAA grants an option to a domestic company to be governed by the section from a particular assessment year. If a company opts for section 115BAA of the Act, it can pay corporate tax at a reduced rate of 25.168% (22% plus surcharge of 10% and education cess of 4%). Section 115BAA of the Act further provides that domestic companies availing the option will not be required to pay Minimum Alternate Tax (MAT) on their 'book profits' under section 115JB of the Act.

However, such a company will no longer be eligible to avail specified exemptions/ incentives under the Act and will also need to comply with the other conditions specified in section 115BAA. Also, if a company opts for section 115BAA, the tax credit (under section 115JAA), if any, which it is entitled to on account of MAT paid in earlier years, will no longer be available. Further, it shall not be allowed to claim set-off of any brought forward loss arising to it on account of additional depreciation and other specified incentives.

The Company has decided to opt for the lower corporate tax rate of 25.168% (prescribed under section 115BAA of the Act) with effect from FY 2020-21.

#### 2. Deduction in respect of inter-corporate dividends – Section 80M of the Income-tax Act, 1961

Up to 31<sup>st</sup> March, 2020, any dividend paid to a shareholder by a company was liable to Dividend Distribution Tax ("DDT"), and the recipient shareholder was exempt from tax. Pursuant to the amendment made by the Finance Act, 2020, DDT stands abolished and dividend received by a shareholder on or after 1<sup>st</sup> April, 2020 is liable to tax in the hands of the shareholder. The Company is required to deduct Tax Deducted at Source ("TDS") at applicable rate specified under the Act read with applicable Double Taxation Avoidance Agreement (if any).

With respect to a resident corporate shareholder, a new section 80M has been inserted in the Act to remove the cascading effect of taxes on inter-corporate dividends during FY 2020-21 and thereafter. The section provides that where the gross total income of a domestic company in any previous year includes any income by way of dividends from any other domestic company or a foreign company or a business trust, there shall, in accordance with and subject to the provisions of this section, be allowed in computing the total income of such domestic company, a deduction of an amount equal to so much of the amount of income by way of dividends received from such other domestic company or foreign company or business trust as does not exceed the amount of dividend distributed by it on or before the due date. The "due date" means the date one month prior to the date for furnishing the return of income under sub-section (1) of section 139 of the Act.

# **B.** SPECIAL DIRECT TAX BENEFITS AVAILABLE TO THE SHAREHOLDERS

- 1. Dividend income earned by the shareholders would be taxable in their hands at the applicable rates. However, in case of domestic corporate shareholders, deduction under Section 80M of the Act would be available on fulfilling the conditions (as discussed above). Further, in case of shareholders who are individuals, Hindu Undivided Family, Association of Persons, Body of Individuals, whether incorporated or not, surcharge would be restricted to 15%, irrespective of the amount of dividend.
- 2. As per Section 112A of the Act, long-term capital gains arising from transfer of an equity share, or a unit of an equity-oriented fund or a unit of a business trust shall be taxed at 10% (without indexation) of such capital gains subject to fulfilment of prescribed conditions under the Act as well as per Notification No. 60/2018/F. o.370142/9/2017-TPL dated 1 October 2018. It is worthwhile to note that tax shall be levied where such capital gains exceed ₹ 1,00,000.
- 3. Section 112 of the Act provides for taxation of long-term capital gains. In case of a domestic company/ resident, amount of income-tax on long-term capital gains arising from the transfer of a capital asset shall be computed at the rate of 20%.

In case of non-resident (not being a company) or a foreign company, the amount of income-tax on long-term capital gains arising from the transfer of a capital asset (being unlisted securities or shares of a company not being a company in which the public are substantially interested) shall be calculated at the rate of 10% without giving effect to the first and second proviso to section 48.

Further, where the tax payable is payable in respect of any income arising from the transfer of a long-term capital asset, being listed securities (other than a unit) or zero coupon bond, then such income will be subject to tax at the rate of 10% of the amount of capital gains before giving effect to the provisions of the second proviso to section 48.

As per Section 111A of the Act, short term capital gains arising from transfer of an equity share, or a unit of an equity-oriented fund or a unit of a business trust shall be taxed at 15% subject to fulfilment of prescribed conditions under the Act.

Except for the above, the Shareholders of the Company are not entitled to any other special tax benefits under the Direct Tax Laws.

# Notes:

- 1. The above statement of direct tax benefits ("**Statement**") sets out the special tax benefits available to the Company and its shareholders under the Direct Tax Laws.
- 2. This Statement is only intended to provide general information to the investors and is neither designed nor intended to be a substitute for professional tax advice. In view of the individual nature of the tax consequences, the changing tax laws, each investor is advised to consult his or her own tax consultant with respect to the specific tax implications arising out of their participation in the issue.
- 3. This Statement does not discuss any tax consequences in the country outside India of an investment in the Shares. The subscribers of the Shares in the country other than India are urged to consult their own professional advisers regarding possible income-tax consequences that apply to them.
- 4. In respect of non-residents, the tax rates and the consequent taxation mentioned above may be further subject to any benefits available under the applicable Double Taxation Avoidance Agreement, if any, between India and the country in which the non-resident has fiscal domicile.
- 5. The above Statement covers only above-mentioned tax laws benefits and does not cover any indirect tax law benefits or benefit under any other law.

Our views expressed in this Statement are based on the facts and assumptions as indicated in this Statement. No assurance is given that the revenue authorities/courts will concur with the views expressed herein. Our views are based on the existing provisions of law and its interpretation, which are subject to change from time to time. We do not assume responsibility to update the views consequent to such changes.

# For Honasa Consumer Limited (formerly Honasa Consumer Private Limited) Ramanpreet Sohi

Chief Financial Officer

Place: Gurugram Date: October 13, 2023

# ANNEXURE 2

# STATEMENT OF SPECIAL INDIRECT TAX BENEFITS AVAILABLE TO THE COMPANY AND ITS SHAREHOLDERS

# **Indirect Taxation**

Outlined below are the special tax benefits available to the Company and its shareholders under the Central Goods and Services Tax Act, 2017/ Integrated Goods and Services Tax Act, 2017 read with Rules, Circulars, and Notifications ("GST law"), the Customs Act, 1962, Customs Tariff Act, 1975 ("Customs law") and Foreign Trade Policy 2015-2020, Foreign Trade Policy 2023 read with Procedures, Public/ Trade Notices, and Notifications (collectively, the "FTP") (collectively referred as "Indirect Tax Laws").

# I. Special tax benefits available to the Company

1. Benefits of zero-rating under the GST laws:

Under the GST regime, supplies of goods or services or both which qualify as 'export' of goods or services are zero-rated supplies which can be supplied either with or without payment of Integrated Goods and Services Tax (IGST), subject to fulfilment of conditions prescribed.

As per the provisions of section 16 of the Integrated Goods and Services Tax Act, 2017 read with section 54 of Central Goods and Services Tax Act, 2017, the exporter has the option either to undertake exports

- a. under cover of a Bond/ Letter of Undertaking (LUT) without payment of IGST and claim refund of accumulated input tax credit, subject to fulfilment of conditions prescribed for export, or
- b. with payment of IGST and claim refund of IGST paid on such exports.
- 2. Benefits of Duty Drawback scheme under Section 75 of the Customs Act, 1962:

As per Section 75 of the Customs Act, 1962, the Central Government is empowered to allow duty drawback on export of goods, where the imported materials are used in the manufacture of such goods. The Company avails such duty drawback benefit made available under the said section.

# II. Special tax benefits available to Shareholders

The Shareholders of the Company (in such capacity) are not entitled to any special tax benefits under the Indirect Tax Laws.

Notes:

- 1. The above Statement of Special Indirect Tax Benefits sets out the special tax benefits available to the Company and its shareholders under the Indirect Tax Laws mentioned above.
- 2. The above Statement covers only above-mentioned tax laws benefits and does not cover any special tax law benefits under Direct Tax Laws or benefit under any other law.
- 3. This Statement is intended only to provide general information to the investors and is neither designed nor intended to be a substitute for professional tax advice. In view of the individual nature of tax consequences, each investor is advised to consult his/her own tax advisor with respect to specific tax consequences of his/her investment in the shares of the Company.
- 4. No assurance is given that the revenue authorities/ courts will concur with the views expressed herein. Our views are based on the existing provisions of law and its interpretation, which are subject to changes from time to time. We do not assume responsibility to update the views consequent to such changes.

# For Honasa Consumer Limited (formerly Honasa Consumer Private Limited)

**Ramanpreet Sohi** Chief Financial Officer

Place: Gurugram Date: October 13, 2023

# SECTION IV: ABOUT OUR COMPANY

#### **INDUSTRY OVERVIEW**

The market information in the report titled "Beauty and Personal Care Market in India" dated October 7, 2023 (the "**RedSeer Report**"), prepared and released by RedSeer Management Consulting Private Limited ("**RedSeer**"), which has been exclusively commissioned and paid for by our Company pursuant to the engagement letters dated July 7, 2022, August 11, 2023 and August 29, 2023, is arrived at by employing an integrated research methodology which includes secondary and primary research. RedSeer's primary research work includes surveys and in-depth interviews of consumers, customers and other relevant ecosystem participants, and consultations with market participants and subject matter experts. In addition to the primary research, quantitative market information is also derived based on data from trusted portals and industry publications. Therefore, the information is subject to limitations of, among others, secondary statistics and primary research, and accordingly the findings do not purport to be exhaustive. RedSeer's estimates and assumptions are based on varying levels of quantitative and qualitative analyses from various sources, including industry journals, company reports and information in the public domain. RedSeer's research has been conducted with a broad perspective on the industry and will not necessarily reflect the performance of individual companies in the industry. RedSeer shall not be liable for any loss suffered by any person on account of reliance on the information contained in the RedSeer Report.

While RedSeer has taken due care and caution in preparing the RedSeer Report based on information obtained from sources generally believed to be reliable, its accuracy, completeness and underlying assumptions are subject to limitations like interpretations of market scenarios across sources, data availability, amongst others. Therefore, RedSeer does not guarantee the accuracy or completeness of the underlying data or the RedSeer Report.

Forecasts, estimates and other forward-looking statements contained in the RedSeer Report are inherently uncertain and could fluctuate due to changes in factors underlying their assumptions, or events or combinations of events that cannot be reasonably foreseen. Additionally, the COVID-19 coronavirus pandemic has affected economic activity, and it is yet to be fully abated. The forecasts, estimates and other forward-looking statements in the RedSeer Report depend on factors like the recovery of the economy, evolution of consumer sentiments, the competitive environment, amongst others, leading to significant uncertainty, all of which cannot be reasonably and accurately accounted for. Actual results and future events could differ materially from such forecasts, estimates, or such statements.

The RedSeer Report is not a recommendation to invest/disinvest in any entity covered in the RedSeer Report and the RedSeer Report should not be construed as investment advice within the meaning of any law or regulation.

Without limiting the generality of the foregoing, nothing in the RedSeer Report should be construed as RedSeer providing or intending to provide any services in jurisdictions where it does not have the necessary permission and/or registration to carry out its business activities in this regard. No part of the RedSeer Report shall be reproduced or extracted or published in any form without RedSeer's prior written approval.

#### **Indian Economic Context**

India is expected to be an approximately US\$5 trillion economy by 2027, driven by robust private consumption, rapid digitisation and several other tailwinds enabling businesses.

As per the International Monetary Fund ("**IMF**") estimates, India's nominal Gross Domestic Product ("**GDP**") was US\$3.4 trillion in 2022. It is expected to grow at approximately 9% annually to be more than US\$5.2 trillion by 2027. This uniquely positions India as one of the larger yet fast growing economies. As of August 2022, India is the 5th largest economy in the world, in terms of nominal GDP. And according to forecasts made by the Centre for Economics and Business Research ("**CEBR**") in their 2022 World Economic League Table, India is projected to become the 3rd largest economy in the world by 2031.

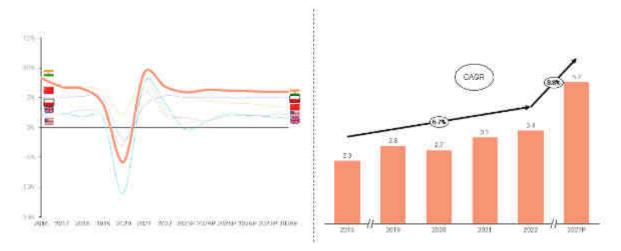


Fig 1. LHS – Real GDP growth – global benchmarks (% growth, 2016-2028P) RHS – GDP at current prices – India (US\$trillion, 2016, 2019-22,2027P)

Source(s): International Monetary Fund

### Private consumption is a significant driver of economic growth in India.

India's share of domestic private consumption measured as Private Final Consumption Expenditure ("**PFCE**") in its GDP was approximately 61% in FY23. India's PFCE (FY 2018-23 CAGR of 10.4%) has grown faster than its GDP (9.7% CAGR in the same period). Looking ahead, there is significant growth headroom for PFCE, as its share in the GDP catches up with that of large economies such as the United States of America ("**USA**") and the United Kingdom ("**UK**"). With GDP growing rapidly and PFCE's contribution steadily increasing therein, India is expected to be the 3rd largest consumer market in the world by 2030, as per the World Economic Forum ("**WEF**").

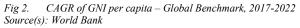
The outlook for consumption is bolstered by strong consumer confidence. As per an RBI Consumer Confidence Survey organised in March 2023, 'households' opinion about current and future spending remained in positive territory and was bolstered by a rise in both essential and discretionary spending'. This bodes well for consumer-facing businesses, as they are likely to witness sustained demand, with consumers purchasing more as well as shifting to higher quality and branded products.

Amongst the several tailwinds driving consumption, the most important ones are:.

# 1. Rising incomes resulting in higher consumption

Income growth is a significant driver of private consumption, and that is clearly visible in India. Here, we use Gross National Income ("GNI") – defined as total amount of money earned by a nation's people and businesses - as a proxy to benchmark prosperity. As per World Bank estimates, India's GNI per capita has been growing faster than that of most other larger and comparable economies. Increasing income levels are translating into higher consumption from households.





#### 2. Rising incomes leading to a large middle-class population, which is a key driver of private consumption.

With incomes rising, there is significant upward mobility, with lower-income households increasingly shifting towards middleclass. The per capita consumption expenditure of middle-class households is more than 3 times that of low-income households. The consumption pattern is relatively (in comparison with the lower income households) more skewed towards branded products and organised channels.

While middle-class is the largest chunk of the population, the number of high-income households is projected to grow the fastest, at 8% annually between 2022 and 2027. The middle-class and high-income households are projected to drive more than 90% of the private consumption by 2027, which will result in expanded addressable markets for branded players.

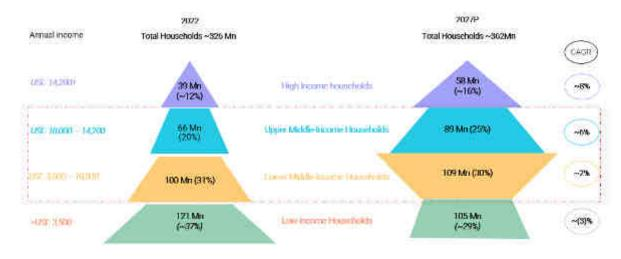
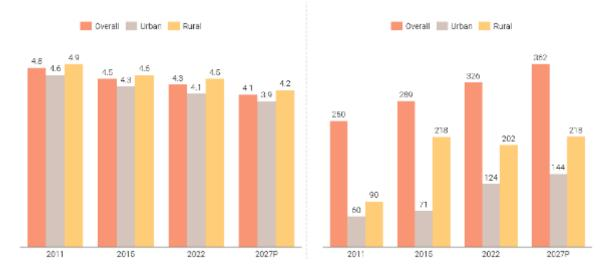


Fig 3. Number of households – segmented by income levels (Million, %, 2022, 2027P) Source(s): RedSeer research and analysis

# 3. Urbanization is among the most significant growth engines for India, and is directly correlated with higher incomes.

India has the second largest urban population (refers to people living in urban areas as defined by national census or statistical offices) in the world in absolute terms, at approximately 510 million in 2022, second only to China according to World Bank. Urbanisation is central to India's growth story as urban areas are the core drivers of consumption. This is because urban areas have higher concentration of relatively higher income individuals, particularly among millennials and generation Z. Given the higher concentration of demand in these cities, the supply is also more abundant and diverse in these cities. While India's urban population has been growing rapidly, there is a significant growth headroom. As per World Bank estimates, 36% of India's population resided in urban towns and settlements, compared to the US, which is at 83% and the world average of 57%, as of 2022. As per Niti Aayog estimates, India's urban share of population is likely to be 50% by 2050. This underscores the longevity of the trend of urbanisation in India, directly impacting economic growth and private consumption.

# 4. With migration to urban areas, there has been a shift towards nuclearisation, resulting in more households for businesses to reach.



*Fig 4. LHS: Average household size – India – Overall, Urban, Rural (#, 2011, 2015, 2022, 2027P) RHS: Number of households (Million, 2011, 2015, 2022, 2027P)* 

Source(s): RedSeer research and analysis

India's average household size has decreased from 4.5 in 2015 to 4.3 in 2022. A key driver of this trend is migration, as people move from joint families to form nuclear families in the cities.

This benefits consumer-driven businesses as they have higher numbers of households to reach and serve, directly impacting volumes. The number of households increased by 76 million between 2011 and 2022, and it is expected to increase by another approximately 36 million till 2027. Also, the young, aspirational populations, living away from their families, exercise freedom in experimenting with newer brands and products. This benefits new-age businesses which have differentiated value propositions and appeal to the needs and sensibilities of these younger consumers. Further, these populations influence the

decision-making of their families in the smaller towns, leading to trickle down effects and easier propagation of the new-age value propositions.

# 5. Due to trickle-down effects and secular migration into urban areas across city tiers, non-metros are witnessing high growth in retail.

With urbanisation, 138uclearization and trickle-down effects – prosperity and consumption trends of the metro cities are gradually trickling down to non-metro cities. The most apparent manifestation of this is in the higher growth of retail in tier 1 and tier 2+ cities as compared to the metros.

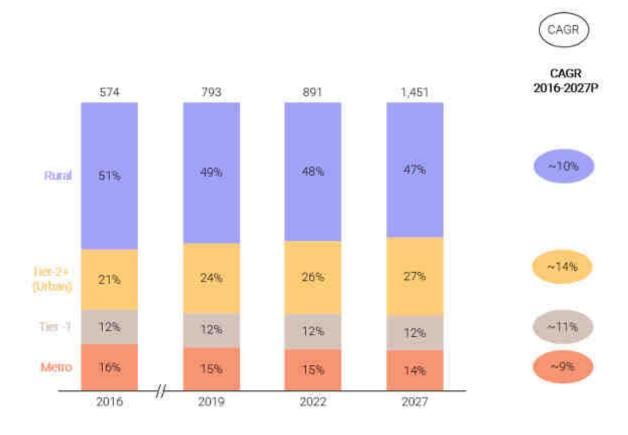


Fig 5. Retail market in India split by city-tiers Market size in US\$billion, Segments in %, 2016, 2019, 2022, 2027P) Note(s): Metros are Delhi, Mumbai, Bangalore, Hyderabad, Chennai, Kolkata and Pune. Tier 1 cities are other Indian cities with populations of at least 1 million. Tier 2+ cities are rest of urban areas as classified by the Census, 2011. Rural are the areas not classified as urban by Census, 2011.

Source(s): RedSeer research and analysis

This trend is likely to persist because it is a cycle. With demand growing fast in the non-metro cities, businesses are increasingly focussing there for growth. The government is also supporting with necessary infrastructure development projects. With enhanced focus on economic activities, the enabling ecosystem of distribution, labour, real estate, capital and entrepreneurs is also evolving, giving rise to more opportunities and higher incomes. This in turn, is propelling consumption, fuelling demand growth in these cities. Owing to the under-penetration of the Indian retail market, especially in the smaller towns, this cycle is likely to propel growth in the long term before saturation kick in.

# 6. The growth headroom for the economy and sustainability of the tailwinds is bolstered by India's young population.

India is one of the youngest nations in the world, with a median age of 28 compared to 39 in China and 38 in USA, based on United Nations Population Division estimates (2022). In 2022, India had the largest millennial and generation Z (aged 9-40 years) population in the world, at approximately 770 million. Even as a proportion of the population, they are 54% of India's population, significantly higher than that of other larger economies.

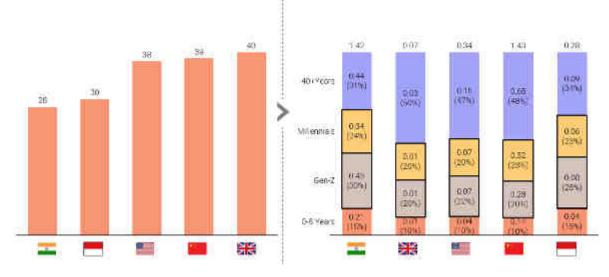


Fig 6. LHS – Median age of population – Global Benchmark (2022) RHS – Population split by age group – Global Benchmark (Billion, %, 2022)

Note(s): 1. Anyone between the age group 26-40 years refers to Millennial; 2. Anyone between the age group 9-25 refers to generation Z

#### Source(s): United Nations Population Division

India's millennials and generation Z are likely to become a major consumption pool and spend more than their predecessors. This underscores India's consumption tailwinds. Further, the millennials and generation Z will be more brand-aware and informed than India's previous generation of consumers. The younger populations are naturally pre-disposed to adopting new trends given their exposure to media and technology, which presents an opportunity for branded products and organized retail. This reinforces the growth potential of brands in India.

# 7. Further growth potential to be unlocked with increased participation of women in the labour force, particularly services.

Women tend to be the key decision-makers in households as far as most FMCG categories are concerned. This behaviour is prominent in households where women are educated and/or have their own income streams, leading to more social influence in their families. With increasing access to education and participation in the labour force, women are positively impacting consumption, especially in sectors like BPC. The trends around access to education and participation in labour force are playing out strongly in India.

Between 2005 and 2015, enrolment of girls in secondary education increased from 45% to 81% and surpassed the enrolment of boys in 2018-19. Higher education also witnessed an increase in women enrolment, with almost 20% of women pursuing higher education studies compared to 22% of men. Driven by access to education, women participation in the labour force, particularly in the service sector, has increased significantly. Work from home policies are providing higher flexibility to women and at the same time the number of women influencers is on the rise. The rate of women participation in the service sector has jumped to 28% in 2019, compared to 25% in 2016. However, there is significant growth headroom and value to be unlocked as India catches up to global economies like the UK, the USA, Indonesia and China.

As more women are educated and/or participate in the labour force, they are likely to have a disproportionately positive impact on the retail space generally and BPC particularly.

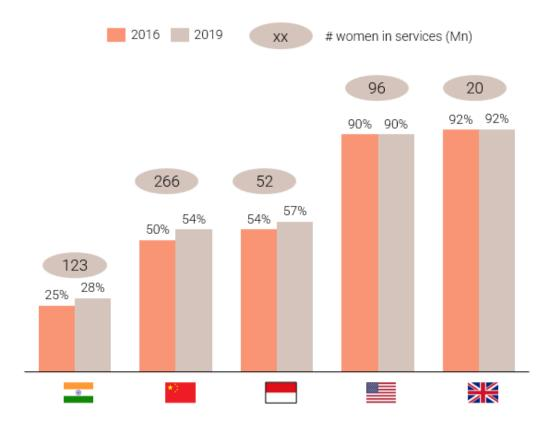


Fig 7. Women participation in service sector – Global benchmark (%, 2016, 2019) Note(s): Women participation in service sector is calculated by dividing the number of women in service sectors by the total number of women in the workforce (aged 15+)

Source(s): World Bank

# India Retail

Sized at US\$891 billion as of 2022 and expected to grow at 10% annually till 2027, India is a large yet fast growing retail market.

Retail is one of the major drivers of the Indian economy. It accounted for 28% of the GDP in 2022, and almost half of the private consumption. While the GDP is expected to grow at approximately 9% annually till 2027, retail is expected to grow faster, at 10% annually, to become a more than US\$1.5 trillion market by 2027.

India's retail market is still underpenetrated. India's per capita retail spend was US\$628 in 2022 compared to US\$4,630 for China (roughly 7 times that of India) and US\$21,030 for the USA (roughly 33 times that of India). Hence, India's retail market has been growing much faster than that of the large economies and is expected to do the same going forward. Disregarding the market distortions due to COVID-19 pandemic, India's historical growth of 11% annually between 2016-19 has been much higher than that of the USA and the UK, as both grew at around 3% annually, and that of China, which grew 7-9% annually.

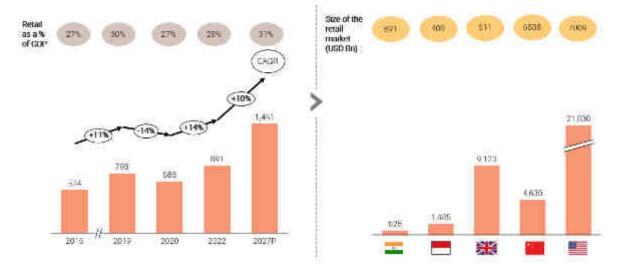


Fig 8. LHS – India retail market size in bars and retail market as a % of GDP in bubbles (US\$billion, %, 2016, 2019, 2020, 2022, 2027P) RHS – Global benchmarks of retail spends per capita in bars (US\$, 2022) and size of the retail markets in bubbles (US\$billion, 2022)

Source(s): RedSeer research and analysis

### Among the most significant themes underpinning the growth of retail in India is the shift towards organised channels.

India's retail market has been largely unorganised. The unorganised market characterised by the prevalence of the *kiranas* - shops run by individual, local businessmen which house multiple categories of products including grocery, BPC, home care, packaged foods and many others. These entities have been operating since a long time but have shortcomings like low product variety, inability to assess shift in consumer needs, to name a few. While these mediums make for approximately 80% of the retail market, there have been rapid shifts to organised channels like modern trade outlets (shopping malls/ marts, multi-brand outlets, exclusive brand outlets) and online (marketplaces and Direct-to-consumer ("**DTC**")). This is led by shifts in consumer behaviour where consumers are increasingly looking for more choices, more branded experiences, and more convenience. Organised channels are better able to serve these needs, hence, they have been growing faster than the unorganised channels with sustained momentum. Going forward, the organised channels are likely to grow 3 times as fast as the unorganised channels.



Fig 9. India's retail market split by channels (US\$billion, 2016, 2019, 2022, 2027P) Note(s): Unorganised offline is largely general trade channels; Organised B&M stands for organised brick and mortar stores, otherwise known as modern trade channels like shopping malls/ marts, multi-brand outlets, exclusive brand outlets; Online refers to marketplaces as well as own online platforms of brands.

Source(s): RedSeer research and analysis

The shift to organised channels is a fairly secular trend across most key retail categories, however it is more pronounced in categories like BPC, Apparels and Electronics which lend well to brand creation. The products in these categories are differentiated through brands and their design language is pervasive across various facets of the products. These categories already have much higher organised penetration already – more than 7-10x the organised penetration of grocery as of 2022. Going froward, these categories are likely to become overwhelmingly organised – more than half of the BPC market and more than 90% of the electronics market.

Category	2016	2022	2027P
Grocery	3%	5-6%	9%
Pharma & Wellness	10%	14-16%	25-30%
BPC	23%	42%	65%
Apparel	29%	56%	68%
Electronics	38%	60-62%	90%+

Fig 10. Share of organised (online and organised brick and mortar) in key retail categories (% of market by value, 2016, , 2022, 2027P) Source(s): RedSeer research and analysis

#### The shift of retail to organised channels has been turbocharged by rapid online penetration

Online retail (alternatively known as eTailing) in India is already a US\$55 billion market as of 2022 and is growing fast. However, the story of online penetration of Indian retail is fairly nascent. With around 6% online penetration of retail as of 2022, India lags major economies like China (31%), the USA (15%), Indonesia (16%) and the UK (27%). As the market grows, by 2027, eTailing is likely to be US\$169 billion, translating to approximately 12% of the retail market. Specific categories like BPC are better suited for rapid online penetration - from 16% penetration as of 2022 to 34% by 2027.

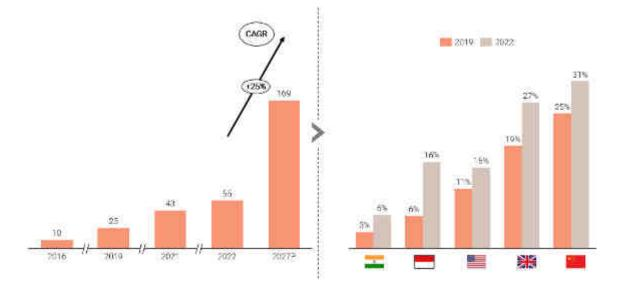


Fig 11. LHS - eTailing market size in India (USD billion, 2016, 2019, 2021, 2022, 2027P) RHS – Online penetration of retail – Global benchmarks (%, 2019, 2022)

#### Source(s): RedSeer research and analysis

Over the past few years, '*Digital-first brands*' have emerged, and they are likely to be a core driver of growth in e-tailing in India. We define Digital-first brands as brands which make at least 60% of their gross merchandise value ("**GMV**") from online channels. Online channels include marketplaces and/or the brands' own online platforms. Digital-first players have emerged fairly recently, yet have scaled very fast. For context, Digital-first drove about 14% of the eTailing market 4 years ago. As of 2022, they drove 23% of the market and they are likely to drive 40-45% of the market by 2027. This is impressive, given vintage and brand recall of some of the traditional brands.

With the ability to launch and sell products at significantly lower costs through online channels, digital-first brands can scale at a much faster pace than can legacy brands, which incur significant costs. Moreover, owing to the wide reach offered by eTailing marketplaces, digital-first brands get immediate access to national markets. New-age third-party logistics companies also enable these brands to develop hassle-free sourcing/delivery routes. Owing to this hyper-growth and scalability allowed by the nature of their operations, digital-first brands attract significant investor attention. Going forward, within the context of eTailing, Digital-first brands are likely to grow twice as fast as the offline-first brands.



Fig 12. Indian eTailing market split by type of brands (% of eTailing market by value which is in US\$ billion, 2018-2022, 2027P) Source(s): RedSeer research and analysis

Even as retail witnesses rapid digital adoption by consumers and businesses, the incumbents may not be best positioned to be protected from disruption. As consumers mature, they increasingly look for evolved use-cases for purchasing products. Therefore, whitespaces and opportunities keep emerging in the market. Positioning to best solve the consumer needs in an agile manner is where the Digital-first players are likely to have the most success. The current environment is very conducive to the growth of Digital-first brands specifically. These players are leveraging the unlimited shelf space that the online channel provides to cater to wide ranges of consumer needs. They are innovating on the back of real-time access to consumer and value-chain data. With the availability of strong supply chain and software-as-a-service ("**SaaS**") enablers, payment infrastructure players, and capital to build businesses, the number of such brands in India has ballooned. That is, from 450-550 brands in 2019 to between 1,800-2,300 brands as of 2022, which is a growth of 4 to 5 times.

#### **Beauty and Personal Care in India**

Beauty and Personal Care in India is an approximately US\$20 billion market, and expected to grow at 11% annually to be approximately US\$33 billion by 2027

Sized US\$20 billion, BPC in India is a large market (6<sup>th</sup> largest in the world). BPC is significantly underpenetrated in India. Traditionally, Indian households have spent lesser on BPC in comparison to other countries. For instance, in 2022, BPC spends per capita in China were around 3 times of that in India. Even compared to relatively smaller economy like Indonesia, India's per capita BPC spends are lower, indicating massive growth headroom.

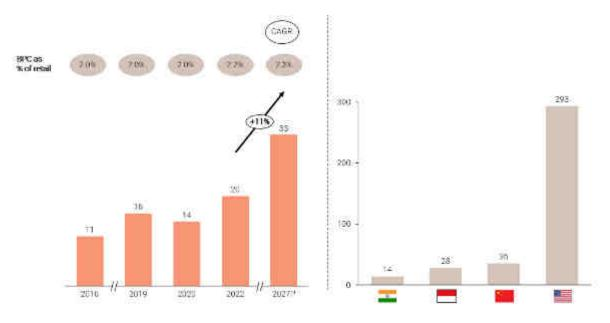


Fig 13. LHS – India BPC market size (US\$ billion, 2016, 2019, 2020 2022, 2027P) RHS – BPC spends per capita – Global benchmarks (US\$, 2022)

Source(s): RedSeer research and analysis

The BPC products market in India is undergoing a fundamental re-industrialization owing to the convergence of technology, demographic dividend, and growing consumer aspirations. BPC is expected to grow faster than categories like food, grocery and consumer electronics. This makes BPC one of the most attractive retail categories in terms of growth. India's per capita spend on BPC products is currently one of the lowest in comparison to some of the other developing countries and is at the cusp of growth as GDP per capita has crossed \$2,000, which is a critical inflection point as observed in other developing economies.

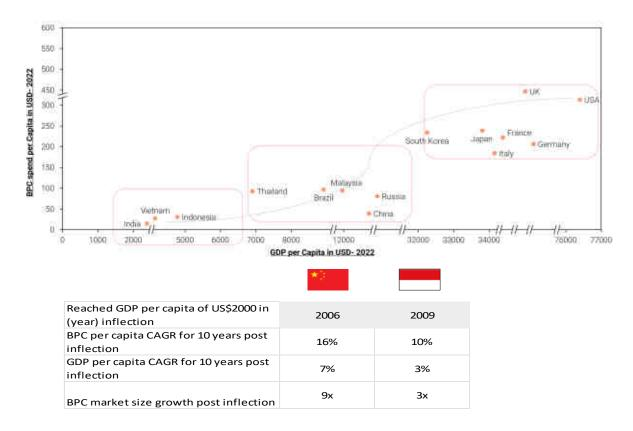


Fig 14. S-curve of BPC spends against GDP per capita -Global benchmarks (x-axis – GDP per capita; y-axis – BPC spends per capita, 2022) Source(s): RedSeer research and analysis, World Bank

# **BPC** channel segmentation

The offline channel, which consists of unorganised channels such as general trade, and organised channels such as modern trade and salons, contributed to 84% of the BPC products market in India in 2022 in terms of revenues. Therefore, offline is the largest BPC channel. Also, due to lower customer acquisition costs, sale of BPC products through offline channels tends to be more profitable as compared to online channels.

Within offline, the organised channels are growing much faster than unorganised (general trade). However, online is the fastest growing BPC channel. Online has two types of channels – online marketplaces like the horizontal eTailing portals, beauty-focussed vertical marketplaces and DTC– own digital platforms of branded players. The online marketplaces channel is expected to grow at around 25% annually between 2022 and 2027. And DTC is expected to grow at more than 45% annually between 2022-27.

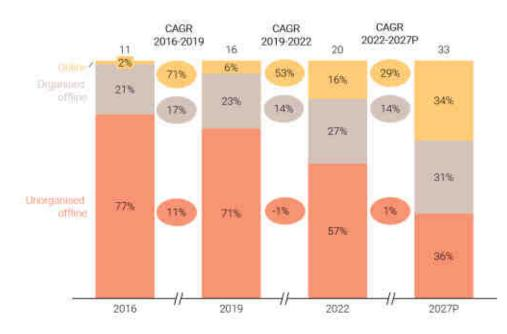


Fig 15. BPC market (value) segmented by channels (% of BPC market by value which is in US\$ billion, 2016, 2019, 2022, 2027P)

Note(s): Unorganised offline is largely general trade channels; Organised offline stands for modern trade channels like shopping malls/ marts, multi-brand outlets, exclusive brand outlets; Online includes online marketplaces which are eTailing platforms that sell multiple brands and/or multiple product categories and online DTC which are own online platforms of brands: Segment shares are rounded off

#### Source(s): Redseer research and analysis

BPC sales in the online channel is nascent and is growing much faster than the broader BPC market. COVID further accelerated its adoption by encouraging trials, while superior consumer experience provided by online players has boosted consumer confidence, driving retention. On the supply side, online is attractive for players as it entails lower cost, infinite shelf space and instantaneous access to actionable data, to note a few of the efficiencies. As a result, even as offline channels witnessed degrowth post COVID (between 2019 and 2021), online channel grew approximately 60% annually in the same period. Online channel accounted for 2% of the India's BPC market in 2016 and grew rapidly to account for 16% of the BPC market in 2022. Going ahead, the compounded annual growth rate of the online channel is likely to be up to 27 times as much as that of the unorganised offline (general trade) channel and it is projected to account for 34% of the BPC market by 2027.

In India, traditional channels are generally not designed to offer a wide range of products to the tier 2+ cities. E-commerce can help penetrate this market – this is a large structural tailwind. Rising internet penetration and India's digital payment infrastructure should accelerate growth.

The online BPC market is under-penetrated. Compared to the USA and China, where online penetration of BPC is 20-25% and 35-40% respectively, the same for India is around 16%. Further, within Indian eTailing, categories like electronics have close to 50% online penetration. This further underscores the growth headroom for online BPC. With online retail mimicking China's trend of high online penetration and e-commerce players covering most of the pin-codes, brands have increased access to acquire new customers in tier-2+ cities. Therefore, online BPC is growing fast. It is currently sized as US\$3.1 billion and is expected to grow at 29% annually to be around US\$11.1 billion by 2027, translating to online penetration of 34%.

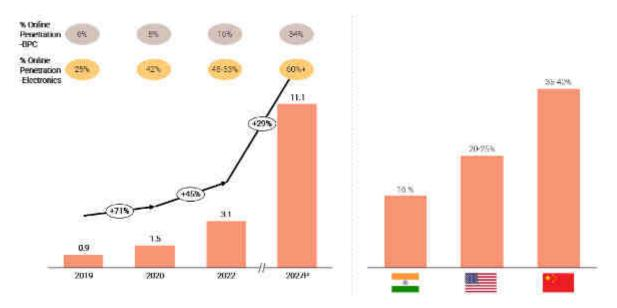


Fig 16. LHS – Indian online BPC market size (US\$ billion, 2019-20, 2022, 2027P) RHS – Online penetration of BPC – Global benchmarks (%, 2022)

#### Source(s): RedSeer research and analysis

### Among the most significant trends driving the online BPC market forward is the disruption led by the Digital-first brands

Within this online BPC market, Digital-first brands, through technology-led approaches, are changing the Indian BPC landscape. Contributing 26% of the online BPC market and sized at approx. US\$800 million as of 2022, Digital-first brands' revenues have grown at 91% annually between 2020 and 2022, which is almost twice as fast as the other BPC brands who sell products online. In the same period, the number of Digital-first BPC brands in India has doubled.

Digital-first BPC brands are democratising distribution by leveraging ecosystem partners like third-party logistics players. Through the support of these partners, Digital-first BPC brands can potentially reach 20,000 pin-codes as of 2022, as opposed to just about 3,000 in 2010. Beyond logistics, Digital-first also leverage enablers like SaaS and payments enablers to drive efficient value chains and seamless customer experience. Traditionally, BPC supply chains were either localised for unorganised players, or piggybacking on the larger retail supply chains of conglomerates. Enabled by ecosystem partners, Digital-first BPC players are much better equipped to serve the evolving consumer needs around personalisation and the required breadth of offerings.

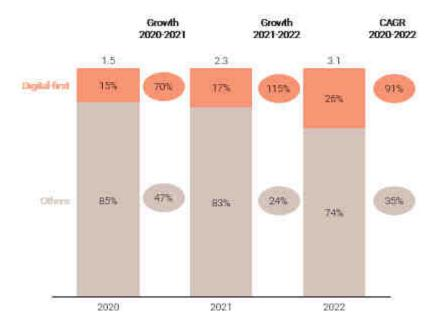


Fig 17. Online BPC market split by type of brands (Market size in US\$ billion, Splits in %, 2020-22) Source(s): RedSeer research and analysis

# **BPC** growth drivers

There are significant trends which are shaping consumer demand in BPC in India. Some of the prominent ones are as below:

i. <u>Premiumisation</u> – BPC products are generally classified into three price brands - mass, masstige and premium. Mass represents the class of products that are priced lower (the price levels varying across product categories) and are generally accessible to broader population from an affordability standpoint. The masstige segment, is priced at least 10-15% higher than the mass products while the premium category is priced at least 20% higher than masstige. Despite its structural growth, the BPC market is still at an early stage of development and provides significant room for growth. More than 50% of the market is dominated by mass market products. However, masstige is the fastest growing price segment in BPC and is likely to continue being so, going forward. By 2027, this segment is expected to be the largest price segment within BPC. Growth in this segment is being driven by increased disposable incomes, rise in aspirational BPC buying towards more individualised products that solve for specific need-spaces, and demand for better quality products leading to willingness to pay more. While incumbent brands (both domestic and global) continue to dominate the mass category, new-age companies are increasingly focusing on the masstige price point and are introducing high quality products that address consumer's emerging needs and preferences.

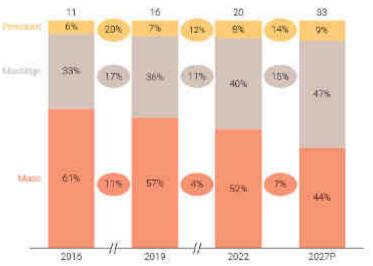


Fig 18. BPC market (value) segmented by premiumness (% of BPC market by value in US\$ billion, 2016, 2019, 2022, 2027P) Source(s): RedSeer research and analysis

ii. Evolving category-mix, with a focus on face care and makeup – While hair care is the largest BPC category, growth is being led by categories like face care and makeup. This closely mirrors BPC segmentation in the USA and China, where face care and makeup contributes 39% and 70% to the respective BPC markets, compared to 26% in India. The trend is being driven by increasing awareness and demand for newer regimes. For instance, consumers are increasingly aware of extensive regimes that revolve around cleansing, exfoliating, treating, moisturising and

protecting the face. With players investing on educating consumers about these regimes and related products to use, the demand for these categories has grown significantly.

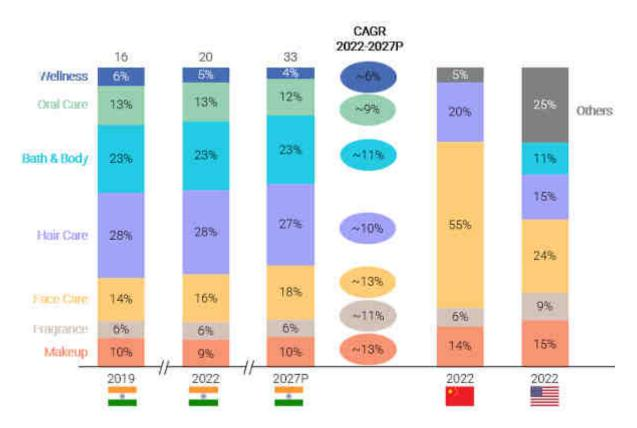
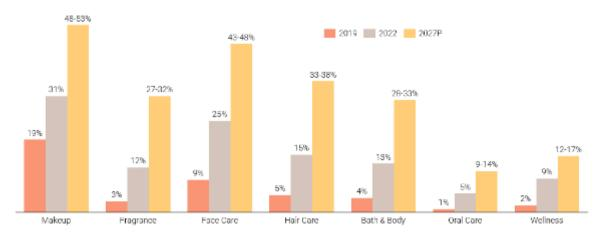


Fig 19. Category mix of BPC market by value which is in US\$ billion and segments in % – India (2019, 2022, 2027P) and the USA and China (2022) Note(s): Others in USA and China include Wellness (Women hygiene, Sexual wellness and Hair supplements like Biotins), and Oral Care: For China, Bath & Body is subsumed under Face Care

Source(s): RedSeer research and analysis

Further, demand momentum for face care and makeup in the online channel is fairly strong. While makeup leads the online penetration across categories, face care has the second highest online penetration. The trend is likely to persist going ahead as well, with makeup and face care having 48-53% (2.6x of 2019) and up to 43-48% (5x of 2019) online penetrations respectively by 2027.



*Fig 20.* Online penetration (by value) across BPC categories (% of BPC category size, 2019, 2022, 2027P) Source(s): RedSeer research and analysis

iii. <u>Growth In BPC spends by millennials and generation-Z</u> The tastes, preferences, and habits of each millennial and/or generation-Z are different. So, there is no single definition of a millennial or a generation-Z consumer. These next-generation consumers aspire to express their individuality through in-trend beauty and personal care products, inspired by their friends, family, celebrities, and influencers on social media. They are well-versed digitally, spend more time online and are conscious of new lifestyle trends. They are capable of buying lifestyle products on a regular basis as their income grows and are central to the business strategy and growth plans of BPC players. The buying behaviour of these consumers is different from that of a traditional Indian shopper. They have a relatively sophisticated make-up and skin care regime. Consumers in the 25-35 years age group are the most active BPC buyers. And consumers in the

18-24 years age group are likely to try and explore new BPC categories.

India has the largest population base of generation Z and millennials in the world. Their prominence in the population is on an increasing trend. As of 2022, they constituted around half of India's workforce. By 2027, they are likely to constitute 60% or higher proportion of the workforce. As such, their contribution to consumption is likely to be significantly larger. This bodes well for the BPC space from the perspective of robustness of demand.

iv. <u>Increasing brand consciousness</u> – Millennials in India are becoming increasingly conscious of their beauty and personal care needs and the brands they consume. With them increasingly driving the market, the demand for branded products has increased. These consumers like to use brands to communicate and project their self at a social level. Hence, they want brands which they can relate to, which have clear value propositions, and which communicate high standards. This is resulting in rapid growth of the organised channel.

However, traditional brands are facing significant challenges in incubating new brands propositions. Their innovation tends to focus more on brand extensions and global portfolio extensions. Due to top-down strategy, their strength in distribution measured by their reach or numeric distributors is holding back their ability to quickly launch new products. Traditional incumbents are not best equipped for rapid innovation and are slower in meeting the rapidly evolving needs of the consumers. These players have had relatively lesser number of brand launches in the last 5 years compared to some of the better performing digital-first brands.

v. Emergence of new need spaces/ propositions in BPC – Millennials in India are becoming increasingly conscious of their beauty and personal care needs and the brands they consume. They are also more acutely oriented towards newage innovations that cater to their specific needs and preferences, as compared to mass market propositions that cater to more mainstream or functional need spaces. With this change in consumer behaviour, brands, especially the newage ones are coming up with more need-based and targeted offerings. In line with the changing customer dynamic, it is likely that the future of BPC products lies not only with large platform brands but also with new-age propositions and categories which cater to specific consumer need-spaces. For instance, searches for hair care products which have safer ingredients and do not negatively affect the hair, such as Paraben-free, Sulphate-free shampoos have increased dramatically. Similarly, when it comes to facecare, searches for oil control and anti-acne products have also increased rapidly. The demand for products with active, natural, and/or hydration based ingredients, which are consumer-driven differentiated ingredient positioning has increased significantly in comparison to that for functional products. The active ingredients proposition was relatively nascent in India about three years back in 2020. However, over the last three years, the market has grown exponentially with consumers becoming increasingly aware about the benefits of skincare products with scientific ingredients.

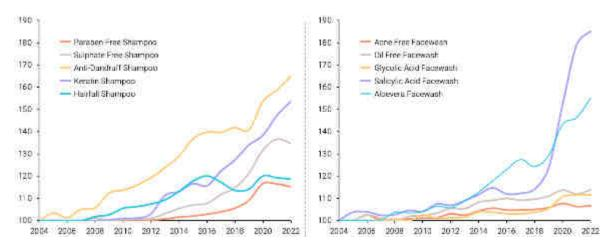


Fig 21. LHS - Google search trends for specified terms – Haircare (2004-2022, 2004 indexed to hundred) RHS - Google search trends for specified terms – Facecare (2004-2022, 2004 indexed to hundred)

#### Source(s): Google search trends, RedSeer analysis

The speed of innovation required to meet the rapidly evolving consumer needs and staying at the top of their minds is mission-critical for businesses. Hence, the ability to innovate rapidly and churn out products quickly has become a differentiator for players.

vi. <u>Higher prominence of digital/social media marketing</u> – While serving the emerging needs is a significant opportunity, choosing the right marketing strategy to drive awareness and adoption is important. This is where digital marketing comes in. Millennials are most influenced by other millennials, with word of mouth and voices of key opinion leaders and influencers emerging as key sources of driving brand awareness and consideration. Also, the millennials respond better to content that is meaningful and contextualized to their specific needs and preferences as compared to traditional content formats that are based on brand or product pitches. As a result, mass marketing to this generation will be less effective, as they seek more genuine feedback from family and influencers.

Digital media also serves as an excellent platform for educating consumers on new products and their propositions. It has also disrupted the pattern in discovery and purchase decisions, with consumers spending more time online and depending more on feedback from people they can relate to and/or trust as opposed to celebrities. As a result, there has been a surge in digital marketing spends by businesses.

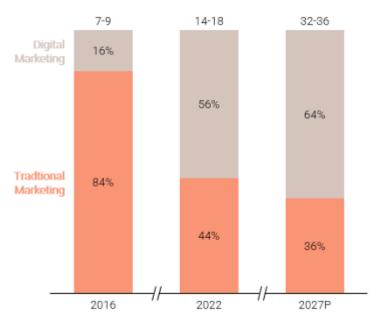


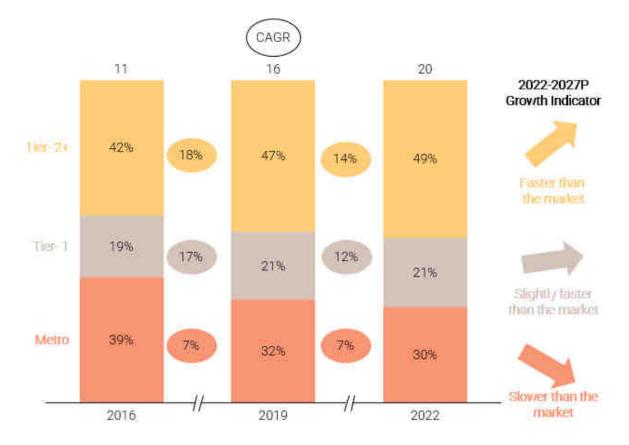
Fig 22. Marketing spends in India split by channels (USD billion, 2016, 2022, 2027P)

Source(s): RedSeer research and analysis

And in parallel, there has been a growing pool of influencers. The key, going forward, is the right use of the new-age platforms and tapping the highest-quality influencers therein, to tell the consumers compelling stories that they can relate to.

- vii. <u>Purpose-driven brands</u> Consumers are moving from 'what'-based brands to 'why'-based brands. In particular, millennials are increasingly being driven to brands that are built on a strong mission or purpose, as compared to brands that primarily cater to functional need spaces. They prefer brands that have clear value systems and ethos, and which stand for ethics, environmental consciousness and social welfare. This also extends to safe and sustainable practices around product trials. And they are willing to pay a premium for this New-age brands are increasingly cognisant of this. Therefore, this has become a key differentiator for such brands.
- viii. <u>Increasing contribution from beyond the metros</u> With increased awareness, consumers in non-metro cities are mirroring aspirations and lifestyle of metro cities. In those cities, there has been an increase in aspirational spending on BPC products, enabled by rising disposable incomes, increasing female workforce participation, increasing popularity and growing influence of social media, and lifestyle changes. This has brought about a shift from homemade solutions to branded products along with consumption of new category products. The market growth has been enhanced by investment from BPC players, especially the new-age ones, in customer education.

Moreover, growth of both modern retail channel and e-commerce has enabled access to masstige and premium products in tier 2+ cities and towns. Tailwinds such as rapid internet and smartphone adoption have democratised access to products and related information. BPC spending from Tier 2+ cities are projected to grow faster than Metro and Tier 1 cities.



*Fig 23.* BPC market (value) segmented by city tiers (% of BPC market by value in USD billion, 2016, 2019, 2022) Source(s): RedSeer research and analysis

# Addressable market for BPC products and salon services

BPC products and salon services have an addressable market of US\$49-54 billion by 2027.

As elaborated earlier, the BPC products market in India is sized approximately US\$20 billion as of 2022, and projected to become a US \$33 billion large market by 2027.

The salon services space was sized at approximately US\$9 billion in 2022. The subcategories within salon services are services for men (US\$3 billion), services for women (US\$4.7 billion), and Beauty-spa and Beauty-treatments (US\$1.3 billion) in 2022.

The salon services space is an under-penetrated market and has been growing fast. Between 2016 and 2022, the market has doubled from US\$4 billion to US\$9 billion. This was driven by proliferation of branded salons across city tiers, increased consumer exposure to new styles and treatments and their willingness to pay a premium for these treatments. The growth momentum is strong and by 2027, the market is projected to be US\$16-21 billion

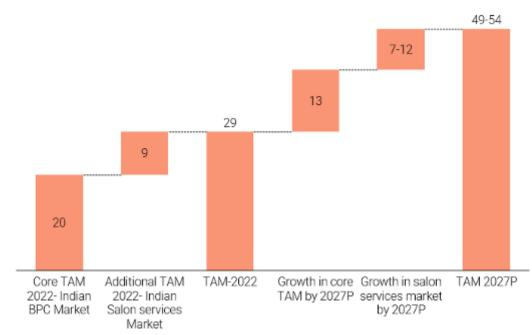


Fig 24. BPC Products and Services TAM in USD billion (2022, 2027P) Source(s): RedSeer research and analysis

Further, according to RedSeer, for the calendar year 2022, the Company's gross merchandise value amounted to ₹23,200 million and the gross merchandise value of the total BPC market amounted to approximately ₹1,600,000 million. Thus, the Company's market share was 1.5% of the total BPC market for calendar year 2022 (Source: RedSeer).

# **Glossary:**

- 1. BPC company peer set:
  - a. BPC Company Defined as beauty and personal care products company having revenue of more than INR 100 Cr and a contribution of more than 25% to the overall revenue in financial year 2023.
  - b. Digital-first BPC Company Defined as beauty and personal care products company having revenue of more than INR 100 Cr in Financial year 2023 with at least 60% of the revenue coming from online channels.

Company	Categories*	Brands*
Hindustan Unilever Ltd	Fragrances, Face Care, Bath and Body, Oral Care, Hair Care, Makeup	AXE, Breeze, Closeup, Citra, Clear, Glow & Handsome, Indulekha, Pond's, Sunsilk, Vaseline, Pears, Dove, Clinic Plus, Pepsodent, Lux, Glow & Lovely, Lakmé
Patanjali Ayurved Ltd	Face Care, Bath and Body, Oral Care, Hair Care	Patanjali
Godrej Consumer Products Ltd	Hair Care, Bath and Body	Cinthol, Godrej Professional, Godrej Expert, Godrej Nupur, Godrej No.1
Colgate Palmolive India Ltd	Oral Care, Bath and Body	Colgate, Palmolive

Company	Categories*	Brands*
Procter & Gamble Health & Hygiene Ltd	Fragrances, Face Care, Bath and Body, Oral Care, Hair Care, Wellness	Head & Shoulders , Herbal Essences, Pantene, Oral-B, Olay, Old Spice, Whisper, Pantene, Pampers <sub>(R)</sub>
L'Oréal India Pvt Ltd	Face Care, Bath and Body, Hair Care, Fragrances, Makeup	L'Oreal Paris, Maybelline New York, Garnier, L'oreal Professionel Paris, Kerastase, Yves Saint Laurent, Armani
Dabur India Ltd	Face Care, Bath and Body, Oral Care, Hair Care	Fem, Vatika, Dabur
Emami Ltd	Face Care, Bath and Body, Hair Care	Boro Plus, Navratna, Kesh King, Fair and Handsome, Dermicool
Marico Ltd	Bath and Body, Hair Care, Bath and Body	Set Wet, Parachute, Hair & Care, Livon, Mediker, Nihar
Johnson & Johnson Pvt Ltd	Face Care, Bath and Body, Hair Care, Wellness, Oral Care	Aveeno <sup>(R)</sup> , Clean & Clear, Johnson's <sup>(R)</sup> , Stayfree <sup>(R)</sup> , Neutrogena <sup>(R)</sup> , Listerine®

\*Note: The categories and the brands are not exhaustive

- 2. City classification
  - a. Metros Delhi, Mumbai, Bangalore, Hyderabad, Chennai, Kolkata and Pune.
  - b. Tier 1 Other Indian cities with populations of at least 1 million.
  - c. Tier 2+ Rest of urban areas as classified by the Census, 2011.
  - d. Rural Areas not classified as urban by Census, 2011.
- 3. Age classification
  - a. Millennial Anyone between the age group 26-40 years.
  - b. Generation z Anyone between the age group 9-25 years.
- 4. Women participation in service sector Ratio of the number of women in service sectors by the total number of women in the workforce (aged 15+).
- 5. Digital-first brands Brands which make at least 60% of their gross merchandise value from online channels.
- 6. Gross merchandise value Total value of goods sold by any entity.
- 7. Key opinion leaders A person promoting products and/or services on social media.
- 8. Total Addressable Market It is the total market size of the BPC market in India and the salon services market in India
- 9. Estimations involved We have made the following estimations for some players where relevant data were not publicly

available for peer benchmarking:

- a. Revenue from operations for the Financial Year 2022;
- b. New SKU launches during the Financial Year 2023, based on scanning of secondary sources like internet archive and newspaper reports (including company communications);
- c. Proportion of revenue from products containing specific ingredients (Onion and Ubtan) for the Financial Year 2023, based on scanning of secondary sources like internet archive, product portfolios of companies and proportion of products containing the said ingredients, and newspaper reports (including company communications)

# **OUR BUSINESS**

Some of the information in this section, including information with respect to our plans and strategies, contain forward-looking statements that involve risks and uncertainties. You should read "Forward-Looking Statements" on page 24 for a discussion of the risks and uncertainties related to those statements and also "Risk Factors" on page 36 for a discussion of certain risks that may affect our business, financial condition, or results of operations, "Restated Ind AS Summary Statements" and "Management's Discussion and Analysis of Financial Condition and Results of Operations" on pages 220 and 319, respectively, for a discussion of certain factors that may affect our business, financial conditions. Our actual results may differ materially from those expressed in or implied by these forward-looking statements.

We have included certain non-GAAP financial measures and other performance indicators relating to our financial performance and business in this Red Herring Prospectus, each of which is a supplemental measure of our performance and liquidity and not required by, or presented in accordance with, Ind AS, IFRS or U.S. GAAP. Furthermore, such measures and indicators are not defined under Ind AS, IFRS, U.S. GAAP or other accounting standards, and therefore should not be viewed as substitutes for performance, liquidity or profitability measures under such accounting standards. In addition, such measures and indicators, are not standardized terms, hence a direct comparison of these measures and indicators between companies may not be possible. Other companies may calculate these measures and indicators differently from us, limiting their usefulness as a comparative measure. Although such measures and indicators are not a measure of performance calculated in accordance with applicable accounting standards, our management believes that they are useful to an investor in evaluating our operating performance.

Unless otherwise indicated, industry and market data used in this section have been derived from the report titled "Report on Beauty and Personal Care Market in India" dated October 7, 2023 (the "**RedSeer Report**"), prepared and released by RedSeer Management Consulting Private Limited ("**RedSeer**"), which has been exclusively commissioned and paid for by our Company pursuant to the engagement letters dated July 7, 2022, August 11, 2023 and August 29, 2023, for the purpose of understanding the industry in connection with this Offer. Unless otherwise indicated, financial, operational, industry and other related information derived from the RedSeer Report and included herein with respect to any particular year refers to such information for the relevant financial year. See "Certain Conventions, Use of Financial Information and Market Data and Currency of Presentation – Industry and Market Data" and "Risk Factors — Internal Risk Factors — This Red Herring Prospectus contains information from third parties, including an industry report prepared by an independent third-party research agency, RedSeer Management Consulting Private Limited (RedSeer), which we have commissioned and paid for purposes of confirming our understanding of the industry exclusively in connection with the Offer" on pages 20 and 63, respectively.

Our Company's financial year commences on April 1 and ends on March 31 of the immediately subsequent year, and references to a particular financial year are to the 12 months ended March 31 of that particular year. Unless otherwise indicated or the context otherwise requires, the financial information for the three months period ended June 30, 2022 and June 30, 2023, and the financial years ended March 31, 2021, 2022 and 2023 included herein is derived from the Restated Ind AS Summary Statements included in this Red Herring Prospectus. For further information, see "Restated Ind AS Summary Statements" and "Risk Factors — Internal Risk Factors — In this Red Herring Prospectus, we have compared consolidated financial information as of and for the year ended March 31, 2021. These periods are not comparable to each other" on pages 220 and 57, respectively. Unless otherwise indicated or the context otherwise requires, in this section, references to "we", "us" and "our" in relation to Financial Years 2022 and 2023, and the three month periods ended June 30, 2022 and June 30, 2023 are to Honasa Consumer Limited together with its subsidiaries as at or during the relevant period/year on a consolidated basis, and in relation to Financial Years 2021 are to Honasa Consumer Limited on a standalone basis.

# **OVERVIEW**

We are the largest digital-first beauty and personal care ("**BPC**") company<sup>3</sup> in India in terms of revenue from operations for the Financial Year 2023 (*Source: RedSeer Report*). Since our inception, we have worked with the primary objective of developing products that address beauty and personal care problems faced by consumers. For instance, our flagship brand, Mamaearth, is built to service a core customer need for safe-to-use, natural products, and focuses on developing toxin-free beauty products (as defined below) made with natural ingredients. According to the RedSeer Report, as of the Financial Year 2023, Mamaearth has emerged as the fastest growing BPC brand in India to reach an annual revenue of ₹10 billion (in the preceding 12 months) within six years of launch.

Since launching Mamaearth in 2016, we have added five new brands to our portfolio, namely The Derma Co., Aqualogica, Ayuga, BBlunt and Dr. Sheth's, and have built a 'House of Brands' architecture. As of June 30, 2023, our portfolio of brands with differentiated value propositions includes products in the baby care, face care, body care, hair care, color cosmetics and fragrances segments.

Our success with Mamaearth and our ability to identify and cater to emerging trends has enabled us to develop repeatable brand building playbooks that have helped in scaling our newer brands at a fast pace. These playbooks are powered by our consumer-

<sup>&</sup>lt;sup>3</sup> According to the RedSeer Report, "digital-first beauty and personal care company" is defined as beauty and personal care products companies with a revenue of more than ₹100 crores in Financial Year 2023, with at least 60% of the revenue coming from online channels.

centric approach across various aspects of our business model, including our innovation engine, our digital-first omni-channel distribution, and our technology and data-driven marketing and consumer engagement model.



The graphic below provides a brief overview of our brands:

Additionally, we continuously seek to connect better with our consumers and strengthen our brand equity by building 'purposedriven' brands that are associated with environmental and social impact causes. For instance, through the Mamaearth 'Plant Goodness' initiative, we work with a non-government organisation to plant trees for orders placed on our direct-to-consumer ("**DTC**") platform and share geo-tagged images of these trees with our consumers. Similarly, The Derma Co. is associated with a 'Young Scientists' program wherein children in certain rural parts of India are provided with access to education in science, and Aqualogica is associated with a 'Fresh Water for All' initiative wherein we help enable access to clean drinking water for marginalized communities.

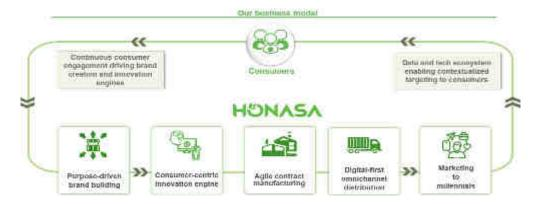
Our focus on building thoughtfully designed and purpose driven brands has helped cultivate trust, brand resonance and affinity amongst our consumers and has enabled us to grow our business, as demonstrated by the following:

- We have grown our revenue from operations at a CAGR of 80.14% between Financial Years 2021 and 2023 (from ₹4,599.90 million in Financial Year 2021 to ₹14,927.48 million in Financial Year 2023), while the median revenue CAGR of all other BPC companies for which data was available for the relevant period was 28.00% (Source: *RedSeer Report*).
- We are the largest company in the DTC BPC market in India in terms of revenue generated from the DTC channel in Financial Year 2023 (Source: *RedSeer Report*). During Financial Year 2021, 2022, 2023 and the three months period ended June 30, 2022 and June 30, 2023, 38.51%, 43.15%, 56.90%, 52.65% and 63.20% of our revenue from operations from this channel (for our Mamaearth brand) was attributable to existing customers, respectively.
- We had a market share (in terms of gross merchandise value) aggregating to approximately 5.4% (₹13,300 million) of the online BPC market (i.e. DTC and e-commerce) (₹248,000 million) in India in calendar year 2022, a market share (in terms of gross merchandise value) of 1.5% of the total BPC market (₹23,200 million) for calendar year 2022 and a market share (in terms of gross merchandise value) aggregating to approximately 28.9% (₹5,500 million) in the DTC BPC market (₹19,000 million) in calendar year 2022 (Source: *RedSeer Report*).
- Mamaearth was India's most-searched BPC brand on Google Trends between January 2020 and June 2023 (Source: *RedSeer Report*).
- Mamaearth was ranked amongst the top three in terms of awareness in the grooming category on Flipkart between May 2021 and July 2023 (Source: *RedSeer Report*).

We have built our business by focusing on driving profitable unit economics, as demonstrated by the following (Source: *RedSeer Report*):

- We were ranked third amongst digital-first BPC companies in India in terms of gross profit margins in Financial Year 2022.
- We were one of the two digital-first BPC companies in India with a positive EBITDA margin (EBITDA margin is calculated as restated profit /(loss) for the period/year plus tax expense, finance cost, depreciation and amortization expenses, exceptional items (impairment loss on goodwill and other intangible assets) less other income, divided by revenue from operations) in Financial Year 2022.

Our success is driven by our differentiated business model that is built upon principles of consumer centricity, agility, and technology, as depicted in the graphic below:



# Brand Building and Product Innovation

We have developed a range of tools and capabilities that enable us to engage with our consumers and generate insights into new and emerging trends in the BPC market in India. Our consumer insights-led product innovation engine is an integral part of our business model and helps us conceptualize and develop new brand concepts, new products and new product ranges. Details relating to our new SKUs introduced (across all our brands) and new products launched (across all our brands) during the Financial Years 2021, 2022 and 2023, and the three months period ended June 30, 2022 and June 30, 2023, is set forth in the table below:

	months period		For the year ended March 31, 2023		
New SKUs (across all our brands) introduced in the BPC market in India	109	137	301	159	126
Contribution of new SKUs (across all our brands) introduced in the BPC market in India to our revenue from operations (₹ in millions)	399.46	337.53	2,793.68	1,989.61	1,391.94
Contribution of new SKUs (across all our brands) to absolute increase in revenue from operations during the period, as compared to the preceding corresponding period (%)	25.46%	N/A	56.58%	42.17%	N/A
New products (across all our brands) launched in the BPC market in India	89	121	252	122	91

We have a dedicated in-house innovation team, consisting of 47 members, as on June 30, 2023, that drives end-to-end ideation and execution of new products launches. This team collaborates with large ingredient suppliers to co-create formulations. For manufacturing, we have set up an asset-light contract manufacturing model that gives us the benefit of economies of scale at small batch sizes while also providing the flexibility to scale up production as needed.

# Distribution

We make our products available to our customers through omni-channel distribution networks across both online and offline touchpoints. We strategically leverage our presence on online channels (both DTC platforms and e-commerce marketplaces) during the early stages of a brand or products lifecycle to generate trials amongst early adopters, engage with consumers directly and test for product market fit. Once a product or brand reaches a mature stage, we selectively introduce such products and brands in offline stores to drive penetration amongst a larger consumer base. This digital-first approach in our distribution strategy enables us to incorporate valuable customer feedback across new product launches and thereby efficiently scale new products. Moreover, we actively leverage insights on consumer preference from our DTC channel at a pin-code level to define our offline store expansion strategy and our merchandising and portfolio rationalization strategy. We have established scale across both online and offline channels and recorded the highest revenue from offline channels among digital-first BPC companies in India in Financial Year 2023 (Source: *RedSeer Report*).

# Marketing

We have adopted a data-led contextualised marketing strategy to drive consideration and purchase for our brands and products. We leverage data-driven insights to develop meaningful and authentic content for our consumers not only through our own inhouse studio but also through a community of influencers on digital platforms. Further, we leverage our data ecosystem to attempt to understand consumers across demographic, behavioural, and transactional variables. We utilize this data to segment our user base into micro-cohorts and deliver a more personalized user experience based on consumer's specific needs and preferences.

Our sharp focus on the BPC category coupled with our strengths in brand building, innovation, distribution, and marketing have positioned us well and enabled us to establish a strong presence in the Indian BPC market.

# **Operating and Financial Metrics**

A list of operating and financial metrics for the three months period ended June 30, 2022 and June 30, 2023, and Financial Years 2021, 2022 and 2023 are set out below:

		As of / for the	As of / for the three months period ended June 30, 2022	As of / for the Financial Years			
Metric	Unit	three months period ended June 30, 2023		2023	2022	2021	
Number of consumer product brands	Number	6	6	6	5	2	
Revenue from operations	₹ in millions	4,644.87	3,122.45	14,927.48	9,434.65	4,599.90	
	₹ in millions	2,973.18	1,962.65	8,861.04	6,595.34	3,742.93	
Revenue from online channels	% of revenue from operations	64.01%	62.86%	59.36%	69.91%	81.37%	
	₹ in millions	1,554.76	996.20	5,394.08	2,723.38	856.97	
Revenue from offline channels	% of revenue from operations	33.47%	31.90%	36.14%	28.87%	18.63%	
	₹ in millions	116.93	163.60	672.36	115.93	-	
Revenue from services <sup>(1)</sup>	% of revenue from operations	2.52%	5.24%	4.50%	1.22%	-	
Revenue growth	%	48.76% <sup>(12)</sup>	N/A	58.22%(11)	105.11%(10)	N/A	
Revenue from operations and advertisement expenses for our Mamaearth brand:							
Revenue from operations	₹ in millions	3,036.34	2,576.79	11,680.18	8,670.58	4,418.83	
Revenue from offline channels	₹ in millions	1,467.23	958.12	5,165.69	2,691.61	856.34	
Revenue from online channels	₹ in millions	1,569.11	1,618.67	6,514.49	5,978.97	3,562.49	
Advertisement expenses	₹ in millions	931.50	955.53	3,684.24	3,415.69	1,622.22	
Advertisement expenses as a percentage of revenue from operations	%	30.68%	37.08%	31.54%	39.39%	36.71%	
Revenue from operations and advertisement expenses for our other five brands:							
Revenue from operations	₹ in millions	1,491.60	382.06	2,574.93	648.14	181.07	
Revenue from offline channels	₹ in millions	87.53	38.08	228.38	31.77	0.63	
Revenue from online channels	₹ in millions	1,404.07	343.98	2,346.55	616.37	180.44	
Advertisement expenses	₹ in millions	690.31	329.95	1,609.16	490.81	157.16	
Advertisement expenses as a percentage of revenue from operations	%	46.28%	86.36%	62.49%	75.73%	86.80%	
Revenue growth for our Mamaearth brand	%	17.83%	N/A	34.71%	96.22%	N/A	
Restated profit/(loss) before tax	₹ in millions	339.53	(140.31)	(1,410.40)	224.39	(13,246.09)	
Restated profit/(loss)	₹ in millions	247.15	(115.26)	(1,509.66)	144.43	(13,322.15)	

		As of / for the three months	As of / for the three months	As of / for the Financial Years		
Metric	Unit	period ended June 30, 2023	period ended June 30, 2022	2023	2022	2021
Gross Profit <sup>(2)</sup>	₹ in millions	3,299.19	2,265.89	10,460.15	6,600.26	3,272.84
Gross Profit Margin <sup>(3)</sup>	%	71.03%	72.57%	70.07%	69.96%	71.15%
EBITDA <sup>(4)</sup>	₹ in millions	293.10	(124.35)	227.64	114.59	(13,340.33)
EBITDA Margin <sup>(5)</sup>	%	6.31%	(3.98)%	1.52%	1.21%	(290.01)%
Adjusted EBITDA <sup>(6)</sup>	₹ in millions	349.89	(56.11)	509.14	302.49	313.64
Adjusted EBITDA Margin <sup>(7)</sup>	%	7.53%	(1.80)%	3.41%	3.21%	6.82%
Working Capital Days of Sale <sup>(8)</sup>	Days	(5)	(15)	(1)	(14)	(2)
Invested capital in business <sup>(9)</sup>	₹ in millions	398.99	(863.20)	551.92	(812.05)	(16.51)
Contribution of sales from new SKUs to increase in revenue <sup>(13)</sup>	%	25.46%	N/A	56.58%	42.17%	N/A
Total current assets	₹ in millions	7,151.26	5,898.80	6,304.38	6,020.49	2,753.40
Total current liabilities	₹ in millions	3,541.08	2,589.22	2,791.05	2,075.97	928.20
Total assets	₹ in millions	10,480.27	11,046.76	9,664.15	10,350.12	3,026.39

Notes:

(1) Revenue from Services refers to revenue from sale of services, as recognised in the Restated Ind AS Summary Statements, from content creation and influencer marketing services, hair styling services, franchise services, hair-styling-educational services and listing services.

(2) Gross Profit refers to revenue from operations less purchase of traded goods less increase in inventories of traded goods.

(3) Gross Profit Margin refers to the percentage margin derived by dividing Gross Profit by revenue from operations.

(4) EBITDA is calculated as restated profit/(loss) for the period/year plus tax expense, finance cost, depreciation and amortization expenses, exceptional items (impairment loss on goodwill and other intangible assets) less other income.

(5) EBITDA Margin is the percentage of EBITDA divided by revenue from operations.

(6) Adjusted EBITDA is calculated as restated profit/loss for the period/year plus tax expense, finance cost, depreciation and amortization expenses, change in fair valuation of preference shares, share based payment expenses (equity settled), share based payment expense (cash settled) and exceptional items (impairment loss on goodwill and other intangible assets) less other income.

(7) Adjusted EBITDA Margin is the percentage of Adjusted EBITDA divided by revenue from operations.

(8) Working Capital Days of Sale is calculated as Net Working Capital divided by revenue calculated on a daily basis.

(9) Invested capital in business is calculated as total business assets less total business liabilities:

 Total business assets represent sum of total assets of the company other than Cash and cash equivalents, Bank balances other than cash and cash equivalents, Investments, Fixed deposit with maturity of more than 12 months, and assets acquired through acquisition namely Goodwill, Brand, Design and Formulation, Franchise agreements, Non-compete agreement, and Trademarks.
 Total business liabilities represent total liabilities other than liability recognised on account of Non- Cumulative Compulsorily Convertible Preference Shares and bank overdrafts.

(10) Denotes increase in revenue from operations from ₹4,599.90 million in financial year 2021 to ₹9,434.65 million in financial year 2022, representing revenue growth of 105.11%.

(11) Denotes increase in revenue from operations from ₹9,434.65 million in financial year 2022 to ₹14,927.48 million in financial year 2023, representing revenue growth of 58.22%.

(12) Denotes increase in revenue from operations from ₹3,122.45 million for the three months period ended June 30, 2022 to ₹4,644.87 million for the three months period ended June 30, 2023, representing revenue growth of 48.76%.

(13) Contribution of sales from new SKUs to increase in revenue refers to the contribution of sales from new SKUs to the absolute increase in revenue from operations during the period, over that of the corresponding period of the preceding financial year.

# Our Market Opportunity (Source: RedSeer Report)

The BPC products market in India is undergoing a fundamental re-industrialization owing to the convergence of technology, demographic dividend, and growing consumer aspirations. Moreover, the market for BPC products in India is expected to grow from approximately \$20 billion in 2022 to approximately \$33 billion in 2027 at a CAGR of approximately 11%, which is among the highest within the broader retail categories and faster than other retail categories such as food and grocery, jewellery and watches, fashion, consumer electronics, home and living, and pharmacy and wellness in India during this period. India's per capita spend on BPC products is currently one of the lowest in comparison to some of the other developing countries and is at the cusp of growth as GDP per capita has surpassed \$2,000, which is a critical inflection point as observed in other developing economies.

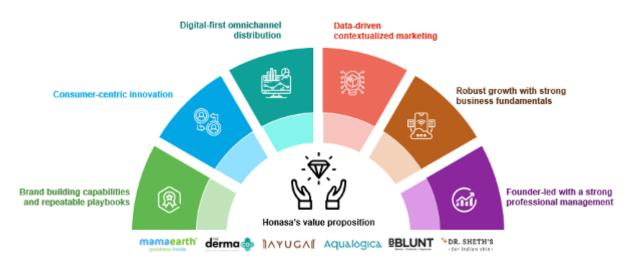
There are several consumer behaviour changes that are shaping the Indian BPC market. With increasing incomes and awareness, consumers are increasingly looking for masstige brands. These are the brands that provide higher quality at relatively affordable prices. Consumers are also becoming more brand conscious and are better targeted through social and/or digital marketing. They are more attracted to purpose-driven brands. This phenomenon is not limited to the metro cities, consumers in the tier 2+

cities are also rapidly showing similar preferences. Also, mirroring the BPC markets in the USA and China, evolved regimes in face care and makeup are becoming more prominent in India. Across product categories, consumers are looking for products which solve specific problems as opposed to generic ones.

BPC is one of those categories that lends itself well to digital penetration. The online BPC market, which is currently sized as US\$3 billion, is expected to grow at 29% annually to be around US\$11 billion by 2027, translating to an online penetration of 34%. Among the most significant trends driving the online BPC market forward is the disruption led by the digital-first brands, as they are better at catering to the rapidly changing consumer demands. The future of BPC products lies not only with large platform brands but also unique propositions and categories which solve for specific consumer need spaces.

Honasa understands evolving consumer preferences and industry whitespaces and are well positioned to benefit from the expected growth in the market.

# **OUR COMPETITIVE STRENGTHS**



# Brand building capabilities and repeatable playbooks

Millennials in India are becoming increasingly conscious of their beauty and personal care needs and the brands they consume (Source: *RedSeer Report*). Moreover, they are also more acutely oriented towards new-age innovations that cater to their specific needs and preferences, as compared to mass market propositions that cater to more mainstream or functional need spaces (Source: *RedSeer Report*). Keeping with our customer centric approach, we have responded to this changing consumer dynamic and have introduced new BPC brands and products in our portfolio over the last seven years. During Financial Years 2021, 2022 and 2023, the three months period ended June 30, 2022 and June 30, 2023, 38.51%, 43.15%, 56.90%, 52.65% and 63.20% of our revenue from operations generated from the DTC channel (for our Mamaearth brand) was attributable to existing customers, respectively. According to the RedSeer Report, we launched at least 5.7 times the number of new products / SKUs than the BPC industry median in Financial Year 2023. This ability to successfully introduce new innovations and conceptualise and build new brands has been and will continue to be critical to our success.

According to the RedSeer Report, as of Financial Year 2023, our flagship brand, Mamaearth has emerged as the fastest growing BPC brand in India to reach an annual revenue of ₹10 billion (in the preceding 12 months) within six years of launch and was India's largest digital-first BPC brand in terms of revenue in Financial Year 2023. In a short period of time since its launch in 2016, Mamaearth became India's most searched BPC brand on Google Trends between January 2020 and June 2023 (Source: *RedSeer Report*). Additionally, according to the Crownit Survey, an online consumer market research study commissioned by us, Mamaearth was one of the top brands recalled spontaneously by consumers in the skincare and haircare categories for the period between April 2021 and June 2023.

Our experience and success with Mamaearth helped us develop a brand building playbook that enables us to replicate our success with Mamaearth across newer brands. These playbooks extend from our innovation engine to our distribution strategy to our marketing and customer engagement capabilities. Leveraging these playbooks, we have demonstrated a track record of introducing new brands to the market.

The brands that we launched or acquired after Mamaearth have benefited from these playbooks and have scaled faster than our existing brands, as depicted in the graphic below:



We have set up a dedicated in-house start-up team called "Brand Factory" that closely works with our founders and is responsible for end-to-end ideation, incubation and execution of new brands. This team primarily comprises senior employees who leverage our brand building playbooks to scale new brands in the early stages of their lifecycle. The team actively identifies opportunities to optimize operations for the new brands by capitalizing on synergies from our House of Brands architecture. We believe that this model gives us a competitive advantage over both incumbents and digital-first companies in the BPC market across two key aspects:

Our ability to acquire new customers and increase share of wallet from existing customers

• Each brand in our portfolio has a differentiated value proposition that enables us to acquire new users with distinct needs and preferences and address any additional requirements of our existing user base.

# Our ability to launch new brands at low costs

- All our support functions (such as procurement, supply chain, finance, human resources) are integrated across our brands, which results in cost efficiencies for new brands introduced by us. For instance, an integrated logistics network across our brands generates the advantage of economies of scale for our new brands.
- Our integrated in-house research tool User Conversational Research ("UCR"), helps generate consumer insights for new brands by leveraging the large communities of our mature brand, Mamaearth.
- A common and unified technology stack across all our brands helps us to deploy efficient websites and applications for our new brands with minimal expenditure.
- Our integrated influencer marketing engine enabled by our proprietary technology platform reduces dependence on third party agencies, thereby optimizing costs for new brands introduced by us.

# **Consumer-centric product innovation**

Product innovation powered by our continuous consumer listening and engagement model is a key strength of our business. Over the last seven years, we have built multiple tools and capabilities that aim to capture insights into consumer needs and identify whitespaces and consumer trends faster. A summary of our key innovation tools is mentioned below:

- <u>Social Listening</u>: Our in-house social listening and tracking platform enables us to proactively capture consumer sentiments and identify emerging trends and propositions both in India and globally. This has helped us in identifying emerging propositions such as rice water for frizzy hair, green tea for open pores and *multani mitti* for oil control, with product launches in November 2020, August 2022 and April 2023, respectively.
- <u>Online Competitive Intelligence:</u> Our in-house market research and competitive intelligence platform for e-commerce, enables us to track market share movements across a number of BPC sub-categories and a long range of ingredient spaces and price points. Leveraging this tool, we are able to identify growing BPC sub-categories, ingredients, value propositions and price points that are gaining traction with consumers.
- <u>User Conversational Research (UCR)</u>: Our two-way consumer engagement digital platform, UCR, enables us to directly converse with users through quick surveys and polls launched on our own brand websites and apps. It gives us the flexibility to conduct iterative research across all phases of a new product development lifecycle including identification of new product concepts, defining the right formulation and packaging, and developing the right positioning and messaging for each launch. During the three months period ended June 30, 2023, we leveraged UCR to activate 24 consumer studies with 29,200 consumer conversations across all our brands.

This consumer-insights informed product development has helped us focus on new and emerging trends before they become mainstream opportunities and in turn has translated into share gain in key categories and need spaces. For instance, Mamaearth, with the insight of providing traditional "DIY" beauty ingredients in modern and convenient formats has become the market leader in onion and *ubtan*-based beauty products in terms of revenue from operations from these ranges for the Financial Year 2023 (Source: *RedSeer Report*). In a short span of six years, Mamaearth has captured an approximately 8.3% market share in the face-wash category in India in terms of revenue from operations for the calendar year 2022 (Source: *RedSeer Report*). Similarly, we incubated The Derma Co. in 2020 when the active ingredients proposition was relatively nascent in India (Source: *RedSeer Report*). According to the RedSeer Report, over the last three years, this market has grown exponentially with consumers becoming increasingly aware about the benefits of skincare products with scientific ingredients.

All new products are designed and developed by our in-house innovation team of 47 members, as on June 30, 2023, led by our co-founder and Chief Innovation Officer, Ghazal Alagh. We have dedicated innovation centres in Gurugram and Thane to develop new formulations and propositions in line with consumer insights. We also engage with large third-party ingredient suppliers to identify emerging innovations and co-create new products. For manufacturing, we have set up an asset-light model enabled with contract manufacturing. During the three months period ended June 30, 2023, we worked with 37 contract manufacturers to produce products. Contract manufacturing gives us the benefit of economies of scale at small batch sizes while providing the flexibility to scale up production as needed. We require our contract manufactures to adhere to stringent quality control standards and conduct regular checks at our own warehouses to ensure compliance.

Our innovation and manufacturing ecosystem has helped us reduce time to launch new products and has resulted in new SKUs (across all our brands) and new products (across all our brands) in the BPC market in India, as set forth in the table below:

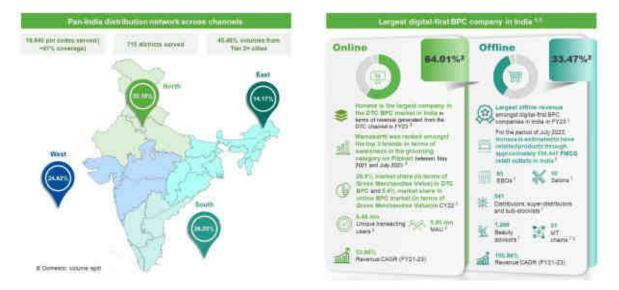
	months period		For the year ended March 31, 2023	ended March	
New SKUs (across all our brands) introduced in the BPC market in India	109	137	301	159	126
Contribution of new SKUs (across all our brands) introduced in the BPC market in India towards revenue from operations (₹ in millions)	399.46	337.53	2,793.68	1,989.61	1,391.94
Contribution of new SKUs (across all our brands) introduced in the BPC market in India towards absolute increase in revenue from operations during the period, as compared to the preceding corresponding period (%)	25.46%	N/A	56.58%	42.17%	N/A
New products (across all our brands) launched in the BPC market in India	89	121	252	122	91

# Digital-first omnichannel distribution

Our omnichannel network allows us to be present across various touchpoints and serve our consumers wherever they shop. Our distribution model is led by our digital presence (DTC and e-commerce marketplaces), from which we derived revenue, as set forth in the table below:

	months period ended June 30,		ended March	For the year ended March 31, 2022	
Revenue derived from DTC and e-commerce marketplaces (₹ in millions)	2,973.18	1,962.65	8,861.04	6,595.34	3,742.93
Revenue derived from DTC and e-commerce marketplaces, as a percentage of our total revenue from operations from all our brands (including sale of services) (%)		62.86%	59.36%	69.91%	81.37%

According to the RedSeer Report, we have established scale across both online and offline channels and recorded the highest revenue from offline channels among digital-first BPC companies in India in Financial Year 2023.



Note: CY – Calendar year ended December 31; FY – Financial Year ended March 31; DTC – Direct-to-consumer; e-com – ecommerce; Q1 – first quarter of financial year; All metrics are for Q1FY24 unless specified; <sup>1</sup> in terms of revenue from operations for FY 23; <sup>2</sup> Revenue split – Q1FY24 – excludes revenue from services – 2.52% of total revenues; <sup>3</sup>Source: RedSeer; <sup>4</sup>From April 2020 to June 2023; <sup>5</sup>For the three months period ended June 30, 2023; includes MAU for Mamaearth websites and mobile application; <sup>6</sup>Source: NielsenIQ; <sup>7</sup>As of June 30, 2023; <sup>8</sup>MT chains – Modern Trade retail chains

We have adopted a digital-first approach to our distribution strategy wherein we first incubate new brands on our online channel, and then selectively introduce them in the offline channel. The strategic role of each of our online channel and offline channel during a brand's life cycle is elaborated below:

# Online channel

Our new to early-stage brands are incubated in our online channel with the key objective of acquiring new users and generating trials amongst early adopters of these brands. We leverage the online channel to (i) test product market fit by capturing early feedback from consumers on brand proposition, positioning, packaging and performance; (ii) capture valuable consumer insights across purchase behaviour, product preferences, and need-spaces; and (iii) generate customer affinity by providing a personalized and engaging brand experience for consumers.

# *Offline* channel

Once a brand achieves a certain scale and customer acceptance online, we selectively introduce products from the brand into our offline channel with the key objective of driving household penetration. Our offline channel is leveraged to (i) increase consumer reach by making products accessible to a larger consumer base; (ii) improve profitability for the brand given that the sale of BPC products through offline channels tends to be more profitable as compared to online channels (Source: *RedSeer Report*); and (iii) improve brand image through specialized offline formats such as exclusive brand outlets (EBOs) and professional salons where we seek to deliver a more personalized experience to our consumers. Moreover, recommendations from beauty advisors or trained stylists at such outlets and salons contribute towards building trust amongst consumers.

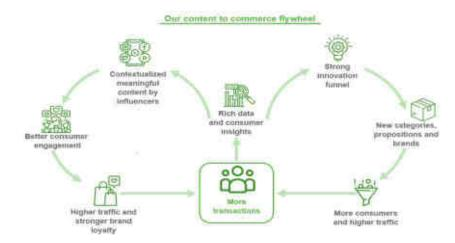
Our digital-first distribution strategy helps us launch new products in an efficient manner by enabling us to capture consumer feedback to check for product-market fit at an early stage before scaling them up in a much larger offline environment. We actively leverage insights on consumer preference from our DTC platform at a pin-code level to define our offline store expansion and regional prioritization strategies. This data is further leveraged to optimize our merchandising and portfolio rationalization strategies at a micro-market level.

# Data-driven contextualized marketing

We have adopted a marketing model through which we activate consumer engagement initiatives across multiple media platforms and channels. With a combination of digital and traditional marketing, we deliver a consistent narrative about our brands and their proposition across all touch points relevant for our consumers. Through these initiatives, we aim to target consumers across the entire marketing funnel from creating awareness to driving consideration and conversion for our brands.

Our marketing capabilities are reflected in our content-community-commerce framework that enables us to deploy contextualized data-led marketing to our consumers. We have leveraged our extensive data libraries to segment consumers into

micro-cohorts to drive contextualized nano targeting and engagement. This has led to better consumer engagement, larger conversion funnels and transactions that further strengthens our data capabilities, creating a flywheel effect as shown below:



- **Content**: According to the RedSeer Report, millennials are most influenced by other millennials and respond better to content that is meaningful and contextualized to their specific needs and preferences as compared to traditional content formats that are based on brand or product pitches. In line with this insight, we have created an in-house Content and Creative Excellence (CCE) team that leverages our wealth of consumer data to develop educational and engaging content that is relevant for our consumers. Having this in-house team helps us develop innovative content in a timely manner and permits scope for greater experimentation.
- Our content strategy focuses on educating users about latest beauty regimes, ingredients' benefits, product usage, amongst others. Additionally, we proactively communicate our brand purpose to our consumers in the form of our environmental or social impact initiatives. According to the RedSeer Report, millennials are increasingly being driven to brands that are built on a strong mission or purpose, as compared to brands that primarily cater to functional need spaces. Our ethos of incubating purpose-driven brands that are committed towards environmental or societal goals has helped us connect with our target consumers better. Moreover, our ability to integrate technology with our purpose driven initiatives such as geo-tracking of the trees planted under our Plant Goodness initiative enables visibility and transparency for our consumers and strengthens trust.
- **Community**: According to the RedSeer Report, millennials are most influenced by other millennials, with word of mouth and voices of influencers emerging as key sources of driving brand awareness and consideration. With this outlook, we have proactively developed a highly engaged community of influencers across social media platforms. During the Financial Year 2021, 2022 and 2023, and three months period ended June 30, 2022 and June 30, 2023, we worked with 604, 2,915, 4,025, 1,252 and 1,900 influencers, and 2, 4, 4, 4 and 3 celebrities, respectively. Over time, we have been able to scale and drive efficiencies in our influencer marketing capabilities through our proprietary machine learning based influencer management tool that helps us discover, target, and manage relevant social media influencers.
- **Commerce**: According to the RedSeer Report, the tastes, preferences and habits of each millennial and/or generation-Z consumer are different. As a result, there is no single definition of a millennial or a generation-Z consumer. In order to reach target consumers, through our data warehouse, we capture customer data across demographic, behavioural, and transactional variables and leverage this data to segment our user base into micro-cohorts and power our personalization engine on our direct-to-consumer platform. Through this engine, we seek to deliver a differentiated and more meaningful user experience to our consumers, as depicted in the graphic below:



. Hence All - State and Heating runs; Mile Many true Galaxy and All's Weight and all true day 1

Our consumer engagement and marketing capabilities have translated into a strong retention funnel for our Mamaearth brand with 38.51%, 43.15%, 56.90%, 52.65% and 63.20% of our revenue from operations for our Mamaearth brand from the DTC channel being attributable to existing customers during Financial Year 2021, 2022 and 2023, and the three months period ended June 30, 2022 and June 30, 2023, respectively.

# Ability to drive growth and profitability in a capital efficient manner

We are the largest digital-first BPC company in India in terms of revenue from operations for the Financial Year 2023 (Source: *RedSeer Report*). We have grown our revenue from operations at a CAGR of 80.14% between Financial Years 2021 and 2023 (from ₹4,599.90 million in Financial Year 2021 to ₹14,927.48 million in Financial Year 2023), while the median revenue CAGR of all other BPC companies for which data was available for the relevant period was 28.00% (Source: *RedSeer Report*). Moreover, our growth has been driven by increase in volumes. For the Financial Years 2021, 2022 and 2023, and the three months period ended June 30, 2022 and June 30, 2023, details relating to our number of units delivered (across all our brands) are set forth below:

	For the three months period ended June 30, 2023	For the three months period ended June 30, 2022	For the year ended March 31, 2023	For the year ended March 31, 2022	For the year ended March 31, 2021
Number of units delivered (across all our brands)	23.84	16.54	75.74	45.02	18.51
Growth of our number of units delivered (across all our brands), as compared to the preceding corresponding period (%)	44.14%	N/A	68.23%	143.30%	N/A

While we continue to focus on growing our business, we are focused on driving profitable unit economics. This has translated into an efficient business model and we were ranked third amongst digital-first BPC companies in India in terms of gross profit margins in Financial Year 2022 (Source: *RedSeer Report*). We were one of the two digital-first BPC companies in India with a positive EBITDA margin (EBITDA margin is calculated as restated profit /(loss) for the period/year plus tax expense, finance cost, depreciation and amortization expenses, exceptional items (impairment loss on goodwill and other intangible assets) less other income, divided by revenue from operations) in Financial Year 2022 (Source: *RedSeer Report*).

We have strategically built an asset-light scalable business model by developing in-house capabilities for strategic functions such as technology, product innovation and marketing while outsourcing other operations such as manufacturing, as indicated by our restated profit before tax and invested capital in business, as set forth in the table below:

	1	For the three months period ended June 30, 2022	For the year ended March 31, 2023	For the year ended March 31, 2022	For the year ended March 31, 2021
Restated profit/(loss) before tax (₹ in millions)	339.53	(140.31)	(1,410.40)	224.39	(13,246.09)
Invested capital in business (₹ in millions)	398.99	(863.20)	551.92	(812.05)	(16.51)

# Founder-led company with a strong professional management

Our organization is led by our visionary founders, Varun Alagh (CEO) and Ghazal Alagh (CIO). Prior to founding our Company, Varun worked across marquee companies in India such as Hindustan Unilever Limited, Diageo India Private Limited and Coca-Cola India Private Limited. Ghazal worked with NIIT and operated <u>dietexpert.in</u>, an independent commercial operation. Ghazal has been associated with our Company as a promoter and director since September 16, 2016. Together, their

knowledge and understanding of the consumer packaged goods and BPC products space in India has been instrumental in developing and growing our business.

Our founders are complemented by a professional leadership team with a combined experience of over 100 years across consumer packaged goods, e-commerce and DTC companies in India. This team is governed and advised by a board of directors comprising of reputed individuals with extensive experience in consumer businesses. Additionally, we have been funded by marquee investors such as Peak XV VI, Stellaris, Sofina, Evolvence India Fund III Ltd, Evolvence India Coinvest PCC, invested through its Cell E and Fireside Ventures Fund, who continue to guide us on strategic initiatives. The shared vision and value system of this team makes us well placed to execute our future plans and ambitions.

# **OUR STRATEGIES**



# Expand distribution and brand awareness

### Continue to improve brand awareness

Over the last seven years, we have a built a large base of consumers across our brands and aim to continuously acquire new users to drive growth. We intend to continue to invest in innovative brand building and performance marketing initiatives to drive awareness and generate trials for our brands. We intend to focus on deploying a holistic marketing strategy across digital, social, and traditional platforms and actively leverage our differentiated content, community, and commerce flywheels to improve our reach and drive effective engagement to acquire new consumers. Moreover, to support our offline expansion plans, we intend to differentially focus on other modes of advertising, including television advertising, to reach and target a larger consumer base. For further details on the use of Offer Proceeds, see "*Objects of the Offer*" on page 110.

### Continue to expand offline footprint in general and modern trade retail channels to reach a larger customer base

The offline channel contributed to 84% of the BPC products market in India in 2022 in terms of revenues (*Source: RedSeer Report*). Given the size of this channel, it is critical for us to continue to strengthen our offline channel to reach our target consumers. We intend to strategically leverage the offline channel to drive household penetration for mainstream BPC categories such as shampoo, hair oil and face washes.

Between Financial Years 2021 and 2023, we have grown our offline channel over six times, and according to NielsenIQ's Retail Measurement System, for the period of July 2023, we are estimated to have retailed products through 154,447 FMCG retail outlets in India.

We intend to focus on increasing sales from these outlets in the medium term by developing relevant consumer and retailer loyalty and engagement programs. Additionally, we intend to continue expanding our store footprint with a focus on adding new high-value retail outlets across both existing and new cities and towns in India.

# Incubate or acquire new engines of growth

Launch new brands and continue to drive product innovations across existing brands

- Launch or acquire new brands: We intend to incubate or acquire new brands across new value propositions and price points. We intend to continuously leverage our House of Brands architecture and brand launch playbooks to derive both revenue and cost synergies for the new brands.
- Innovative product launches in existing categories: We intend to continuously strive to gain market share in our existing categories by driving innovations across new ingredients, new propositions, and new product formats.
- Enter new categories: We intend to continue to expand our portfolio across the full spectrum of BPC categories by further penetrating into adjacent categories such as color cosmetics and fragrances.

• New age innovation: The future of BPC products lies not only with large platform brands but also unique propositions and categories which cater to specific consumer need spaces (Source: *RedSeer Report*). Hence, we intend to continue investing in identifying whitespaces and building new age brands and propositions today which may become larger opportunities tomorrow.

### Develop new channels and strengthen our omni-channel strategy

- Expand EBO footprint: We intend to open new Mamaearth EBOs across a mix of mall stores and high-street outlets in India. We intend to leverage this channel to curate a richer brand experience for our consumers and deepen engagement with them in the offline retail environment. We also intend to use our EBO channel to further develop strategic categories such as color cosmetics that require a more personalized service and experience to facilitate purchase conversion.
- Expand our professional salon channel: Our acquisition of BBlunt in March 2022 has enabled us to access the professional salon channel. By delivering a personalized experience at these salons with recommendations from trained stylists, we have been able to build trust amongst consumers which has strengthened brand equity for our products. This channel is expected to provide us with a ready base of consumers to generate trials and will provide the ability to acquire new consumers, not only for BBlunt but also for other brands in our portfolio. Going forward, we intend to expand our salon footprint and build on these positive synergies for our products business.

For further details on the use of Offer Proceeds towards our proposed in investment in BBlunt to set up new salons of BBlunt, see "Objects of the Offer — Details of the Objects — Investment in our Subsidiary, BBlunt, for setting up new salons" on page 115.

### Selectively expand into new markets

• While India is and will continue to be our focus market in the medium term, we intend to opportunistically expand our presence in identified priority markets such as the United Arab Emirates, Nepal, and Bangladesh, both organically and through strategic acquisitions. We have identified these markets based on a host of considerations including our understanding of the size and competitive intensity of the market, existing brand awareness and potential resonance for our brand propositions, and our ability to replicate our brand building playbooks in these markets.

For further details on the use of the Offer Proceeds towards unidentified inorganic acquisitions, see "Objects of the Offer — Details of the Objects — General corporate purposes and unidentified inorganic acquisitions" on page 117.

#### Strengthen business efficiency drivers

#### Optimize channel mix for our flagship brand, Mamaearth

• In line with our distribution strategy, we intend to continue driving growth for our flagship brand, Mamaearth, in the offline channel. Our share of revenue from operations from the offline channel across all our brands has increased from 18.63% (₹856.97 million) during the Financial Year 2021 to 33.47% (₹1,554.76 million) in the three months period ended June 30, 2023. Going forward, we intend to continue to grow our share of business from the offline channel. Given that the sale of BPC products through offline channels tends to be more profitable as compared to online channels (Source: *RedSeer Report*), expansion into offline channels will help improve the overall margin profile of our business. See "*Our Competitive Strengths – Digital-first omnichannel distribution*" on page 161 for details on our distribution strategy.

#### Drive scale benefits from core business

• As our business scales, we intend to proactively work towards deriving further benefits of economies of scale across all aspects of our business model, including procurement and manufacturing, supply chain and distribution, advertising and promotional expenses, and operating expenses. Between Financial Years 2022 and Financial Years 2023, our gross profit margins increased by 0.11% from 69.96% to 70.07%, respectively. For details, "*Overview —Operating and Financial Metrics*" on page 157. This is driven by economies of scale which has contributed to lower procurement costs, specifically for our key ingredient ranges such as onion and *ubtan* for our flagship brand, Mamaearth.

#### Strengthen our technology and data capabilities to drive business efficiencies

We intend to continue to invest in our technology and data capabilities to drive business efficiencies, stay connected with our consumers and strengthen cross-brand, cross-functional synergies. We intend to further refine our personalization engine to deliver a more tailored, contextualized experience to our users, deepen brand connect and drive consumer retention and repeat. Further, we intend to actively leverage our House of Brands architecture to identify opportunities to improve cross-brand targeting and thereby reduce cost of acquisition for newer brands and increase customer lifetime value at a company level. For instance, in June 2022, we launched an integrated sampling platform, YOTO Box, to enable us to generate trials across brands

in our portfolio and drive cross-selling, with the aim of capturing a higher share of wallet and customer lifetime value at a company level in the future.

# **DESCRIPTION OF OUR BUSINESS**

We are the largest digital-first BPC company in India in terms of revenue from operations for the Financial Year 2023 (Source: *RedSeer Report*). We have built a 'House of Brands' architecture with a portfolio of six brands in the BPC space. Over the last seven years of our journey, our success with Mamaearth has enabled us to develop repeatable brand building playbooks that have helped us in scaling our newer brands at a fast pace. These playbooks are powered by our consumer-centric approach across various aspects of our business model, including our innovation engine, our digital-first omni-channel distribution, and our technology and data-driven marketing and consumer engagement model.

# **Our Brands**

Each of our brands offer a differentiated value proposition as sought by our consumers. Our products portfolio includes products in the baby care, face care, body care, hair care, color cosmetics and fragrances segments. This product portfolio is supplemented by our professional salons chain, BBlunt Salons.

While our product portfolio was in the past also supplemented by our services businesses across our content and community management platform, Momspresso, our management has now decided to scale down the majority of the business verticals of Momspresso. For details on the scale down of Momspresso, see "*Risk Factors – We may not be able to successfully identify and conclude acquisitions, or manage the integration of or harness synergies from acquired businesses, or the performance of such acquired businesses may be below our expectations, any of which may adversely affect our business, results of operations, cash flows and financial condition.*" and "Management's Discussion and Analysis of Financial Condition and Results of Operations – Financial Year 2023 compared to Financial Year 2022" on pages 47 and 345, respectively.

### Mamaearth

Value proposition: Toxin-free beauty products made with natural ingredients.

Established in 2016, Mamaearth is our flagship brand that focuses on developing toxin-free beauty products made with natural ingredients. Mamaearth was India's largest digital-first BPC brand in India in terms of revenue from operations in Financial Year 2023 (Source: *RedSeer Report*). Initially introduced as a natural ingredients-led baby care brand with products inspired from traditional DIY beauty recipes, Mamaearth was aimed at parents who were increasingly concerned about the ingredients used in baby products. Mamaearth's product offering has since extended beyond baby care products and is now an established BPC platform brand with products across baby care, hair care, face care, body care, color cosmetics, and fragrances.



Mamaearth's brand proposition is built on the following pillars:

- *Power of Nature.* The key ingredients used in our product ranges are inspired from nature and traditional Indian DIY recipes for BPC products. We have curated our portfolio by delivering these ingredients for BPC products in convenient and easy-to-use formats. Some of our best-selling ingredient ranges include onion, *ubtan*, vitamin C and tea tree.
- *Toxin-free beauty products*. Mamaearth aims to provide consumers with quality products that are toxin-free and safe-touse. We place an increased emphasis on our product formulations and ingredient assessments and have carefully curated a list of harmful chemicals and materials that we choose not to use in our formulations, which are (i) parabens, (ii) phthalates, (iii) sulphates (SLS/SLES), (iv) mineral oil, (v) formaldehydes, (vi) triclosan and (vii) benzene.
- *Safe:* Our products are tested by expert dermatologists to ensure that we deliver safe and quality products to our consumers.

- *Goodness Inside*. Mamaearth believes in the ideology of 'Goodness Inside' aimed at goodness not only through natural and toxin-free products but also through our commitment towards social and environmental causes. This purpose is exhibited through the following initiatives:
  - Plant Goodness: We plant trees on behalf of orders placed on our direct-to-consumer channel. As of June 30, 2023, we had planted more than 470,000 trees since inception with the aim to reduce carbon footprint and improve air quality, soil quality and groundwater levels. Each tree is geo-tagged, enabling transparency and visibility to our consumers.
  - *Plastic Positive*: We have helped recycle 5,821 metric tonnes of plastic in Financial Years 2021, 2022 and 2023, which is more than the plastic used in products procured by us from contract manufacturers during the same period.
  - *Redefining Beauty*: We define beauty as 'doing good' rather than 'looking good'. As a representation of this belief, we created a marketing platform, 'Beautiful Indians', that celebrated goodness by recognizing individuals who demonstrated acts of goodness across social or environmental causes.

# The Derma Co.

Value proposition: Science-backed products powered with active ingredients.

We launched The Derma Co. in 2020 to provide solutions for skin and hair conditions through a range of active ingredientbased products. The brand is focused on making these solutions easily accessible to consumers across digital and retail touchpoints. The brand offers a range of products that help resolve diverse concerns like active acne, acne marks, pigmentation, dull skin, ageing, hair loss, dandruff, etc. The brand offers an AI enabled experience to consumers in the form of real-time skin assessment analysis to help them detect skin conditions and identify specific products or regime for treatment.

	Range of econe in	precisionite tro anom	was silln oononros	Common 1	1
	Concession in the local division of the loca	0.0	Colleges.		
3	Sample Arie	DO	Committee .		
	Nysterior Auto	DO	Balant	) <u> </u>	0
	Node Ares	D CI	Chinimana		
	manuti	D CI	Water I	D 🖬 🖬 🖬	-
	ARAL & DIA	DO	Report Actions	5 🖛 불	-1.10
	0	( Martine	E)	10	- 4

The Derma Co.'s brand proposition is built on the following pillars:

- *Safe.* Our products are tested by expert dermatologists to ensure the safety of our formulations.
- *Transparent*. The Derma Co. ensures transparency and authenticity by mentioning the exact percentage of core active ingredients in the products.
- *Purpose-driven*. Science is a core tenet of the brand value proposition, and we want the consumer to be empowered and educated in this proposition. As part of our Young Scientists initiative, we have partnered with a non-governmental organization to make practical science education accessible to students in need.

# Aqualogica

Launched in November 2021, Aqualogica is our specialized skin care brand that leverages the science of hydration to introduce products suited to Indian skin-types. Aqualogica's formulations blend the purity of fruits with the science of actives to develop hydrating products for face and body care. We have curated six ranges under this brand:

- *Hydrate*+. Formulated with coconut and hyaluronic acid, the Hydrate+ range is designed to provide deep hydration to the skin while making it soft and smooth.
- *Glow+*. Formulated with papaya, vitamin C and hyaluronic acid, the Glow+ range is designed to provide a natural glow to the skin by helping fight common issues like hyperpigmentation and uneven skin tone.

- *Radiance+*. Formulated with watermelon, niacinamide and hyaluronic acid, the Radiance+ range is designed to improve skin texture by helping fight common issues like acne marks and hyperpigmentation.
- *Clear+*. Formulated with Green Tea, Salicylic Acid and Hyaluronic Acid, the Clear+ range is designed to treat active acne, control excess oil production and reveal healthy, clear skin.
- *Detan*+ : Formulated with cherry tomato, glycolic acid and hyaluronic acid, the Detan+ range is designed to reduce tan and reveal smoother skin.
- *Illuminate*+ : Formulated with wild berries, alpha arbutin and hyaluronic acid, the Illuminate+ range is designed to reduce hyperpigmentation and generate skin lightening effect.

Value proposition: Hydrating skincare designed for Indian skin-types.



Aqualogica's brand proposition is built on the following pillars:

- *Made for India*. Aqualogica exists to build products that are specifically designed for Indian skin types. These formulations are designed to be quick-absorbing, non-oily, non-sticky and are enriched with rich hydrating ingredients.
- Unique Water Lock Technology<sup>TM</sup>. Our products are crafted with our Unique Water Lock Technology<sup>TM</sup> that locks in moisture and provides deep and intense hydration. The unique formulation stimulates the aquaporin channels of the skin that help push moisture from the inner layer of the skin to the outer layer and is clinically proven to increase skin hydration.
- Fresh Water For All. Aqualogica is associated with the 'Fresh Water for All' initiative through which we help enable access to clean and safe drinking water in remote regions in India.

# Ayuga

Launched in December 2021, Ayuga aims to make the traditional wisdom of Ayurveda relevant for Indian millennials by curating products in easy-to-use, modern formats that can easily fit in a consumer's daily skin and hair care regime. Ayuga products span the face, body and hair care product categories, and include products such as night gel, face serum, sunscreen, shampoo and conditioner.

Value proposition: Ayurvedic beauty products in easy-to-use, modern formats for Indian millennials.



Ayuga's brand proposition is built on the following pillars:

- *Traditional Wisdom*. Ayuga aspires to curate products that leverage the age-old wisdom of Ayurveda. Our product formulations are inspired from traditional ayurvedic texts, formulas, and rituals.
- *Honesty*. Ayuga seeks to ensure transparency and authenticity by setting out the exact percentage of the core ayurvedic oil used in the products.

# BBlunt

We acquired BBlunt in March 2022 with the objective of extending our portfolio to specialized professional hair care and styling segments. BBlunt seeks to replicate a salon-like experience for consumers at home by offering a wide range of products including shampoos, conditioners, hair serums, hair color, heat protection mist, and hair sprays.

Value proposition: Professional hair care and styling products enabling salon like experience at home.



BBlunt's brand proposition is built on the following pillars:

- Salon Expertise: BBlunt derives its heritage from the BBlunt Salons business which was launched in 2004. Nearly two decades of experience of servicing consumers through the salons business has enabled the brand to develop a portfolio of products that are relevant for consumers and cater to their specific hair care and styling needs.
- *Shine*: We aim to create products that enhance hair texture and leave a luminous shine on the hair.

# Dr. Sheth's

Acquired in April 2022 and operating through our Subsidiary, Fusion Cosmeceutics Private Limited, which became whollyowned by us in December 2022, Dr. Sheth's offers specialized skincare solutions crafted with a combination of natural and active ingredients. Dr Sheth's was developed by three generations of skin specialists with a focus on naturally inspired and scientifically validated products. Value proposition: Bio-actives based skincare developed by three generations of skin specialists.





Dr. Sheth's brand proposition is built on the following pillars:

- *Natural and scientific ingredients*: We combine potent active ingredients backed by science with the goodness of natural botanical ingredients such as herbs, fruits, and leaves.
- *Made for India*: As a brand designed by skin specialists who have extensively worked on treating Indian skin, we are focused on curating products that are specifically designed for the Indian skin types and seek to treat a range of common skin issues faced by Indian consumers such as pigmentation, dark spots, and acne.
- *Decades of Indian skin expertise*: Dr Sheth's was developed by three generations of skin specialists and continues to derive equity from this rich heritage.

Pursuant to the share purchase agreement dated October 20, 2022, our Company purchased the remaining 33.23% of the equity share capital of Fusion from Aneesh Sheth. In addition, pursuant to a resolution dated December 9, 2022 passed by the board of directors of Fusion, the notional ESOP pool forming part of Fusion's diluted share capital was cancelled. As such, as on the date of this Red Herring Prospectus, our Company holds 100.00% of the share capital of Fusion. For further details see, "*History and Certain Corporate Matters — Our Subsidiaries*" and "*History and Certain Corporate Matters — Details regarding material acquisitions or divestments of business / undertakings, mergers, amalgamation, any revaluation of assets, etc. in the last 10 years*" on pages 193 and 191, respectively.

# **BBlunt Salons**

We acquired BBlunt Salons along with the BBlunt product business in March 2022. Operating under our subsidiary, Bhabani Blunt Hairdressing Private Limited, through BBlunt Salons, we offer hair care, grooming and styling services for women and men across 10 leased outlets in Mumbai, Bangalore and Kolkata, as on June 30, 2023. This business was launched in 2004 by a founding team comprising celebrity hair stylists who continue to be associated with the brand as consultants and creative directors.

Beauticians, hairdressers, and stylists at our BBlunt Salons are trained at our in-house training academies. As a part of development initiatives at these training academies, we offer a number of courses including barbering, hair colouring and hairdressing. Through these academies, we provide training courses not only to our own stylists but also to other students not associated with the salon business.

Personalized recommendations from trained stylists at these salons have helped build trust amongst consumers and has strengthened brand equity for our products business. We aim to leverage these salons and academies to generate visibility and customer trials for relevant BPC categories, such as hair care and colour cosmetics, from other brands in our portfolio.

Additionally, we also provide shooting and filming services under the BBlunt umbrella wherein we offer make-up and hair styling services to television and media outlets.

# **Our Capabilities**

# **Innovation and Product Development**

We focus on product innovation as a key differentiator of our business. We have developed multiple tools and capabilities that enable us to identify new and emerging trends quickly and develop products that aim at solving consumer problems. For more details on our innovation tools, see "- *Technology*" on page 174. Details relating to our new SKUs introduced (across all our brands) and new products launched (across all our brands) during the Financial Years 2021, 2022 and 2023, and the three months period ended June 30, 2022 and June 30, 2023, is set forth in the table below:

	For the three months period ended June 30, 2023	For the three months period ended June 30, 2022	For the year ended March 31, 2023	For the year ended March 31, 2022	For the year ended March 31, 2021
New SKUs (across all our brands) introduced in the BPC market in India	109	137	301	159	126
Contribution of new SKUs (across all our brands) introduced in the BPC market in India to our revenue from operations (₹ in millions)	399.46	337.53	2,793.68	1,989.61	1,391.94
Contribution of new SKUs (across all our brands) to absolute increase in revenue from operations during the period, as compared to the preceding corresponding period (%)	25.46%	N/A	56.58%	42.17%	N/A
New products (across all our brands) launched in the BPC market in India	89	121	252	122	91

Our in-house innovation team of 47 members, as on June 30, 2023, led by our co-founder and Chief Innovation Officer, Ghazal Alagh, continuously works on identifying innovative ideas across new categories, new product formats, new ingredients, or new need spaces. This team works on the end-to-end ideation and execution of new product launches starting from developing product briefs and concepts, to finalizing formulation and packaging of the product, to determining the pricing and positioning of the products. All decisions across this new product launch lifecycle are informed by inputs and feedback from consumers with deep insights into consumer preferences. We have dedicated innovation centres in Gurugram and Thane to develop new formulations and propositions in line with consumer insights. We also engage with large third-party ingredient suppliers to identify emerging innovations and co-create new products.

# **Contract Manufacturing and Quality Assurance**

As part of our manufacturing process, we have set up an asset-light model enabled with contract manufacturing. During the three months period ended June 30, 2023, we worked with 37 contract manufacturers to produce products. Through this model, we are able to benefit from economies of scale at small batch sizes with the flexibility to scale production, as required.

We conduct extensive due diligence on manufacturing partners, and this process includes audits of manufacturing facilities and production capacities, sample testing and transport and stability testing. Once a contract manufacturing partner is selected by us, our innovation and commercial operations team continuously engage with them to guide the manufacturing process based on the specific formulations and packaging guidelines established for the product. We have implemented stringent quality control standards for all our contract manufacturers. We perform quality inspections and testing procedures of the finished goods produced by these manufacturers. Samples from each batch are tested first at the manufacturing facility followed by regular checks at our own warehouses to ensure compliance. Additionally, we leverage independent third-party quality laboratories to carry out routine inspections and testing on products manufactured for us to ensure consistent quality of our products.

# **Supply Chain and Logistics**

As of June 30, 2023, our brand agnostic, integrated supply chain comprises of 13 warehouses spread across seven districts in India. Of these 13 warehouses, three warehouses are directly managed by us while management of the remaining warehouses is outsourced to third-party partners. Our main warehouse, which is based in Pataudi, Haryana, acts as a central hub and distributes products to our regional warehouses in other parts of the country.

We distribute our products to our consumers, distributors, super distributors and sub-stockists both through our main and regional warehouses. We have contracted third party logistics providers, to deliver products to our consumers across India for orders placed through the direct-to-consumer channel.

We have developed a data and tech-enabled supply chain to enable efficiencies across the network. Pin-code level data from our direct-to-consumer channel helps us identify the right location to establish new warehouses or generates triggers to expand capacity at existing warehouses. Our enterprise resource planning (ERP) solution and order management system (OMS) help us streamline operations across procurement, inventory management, production planning, sales and distribution, financial controlling, and accounting. Our in-house data analytics team processes cross-channel supply chain data from ERP and OMS to provide end-to-end visibility of our inventory across our network. This information is in turn used by the team to develop algorithms that enable efficient allocation of in-bound and out-bound orders across our network of warehouses.

Additionally, we leverage sophisticated artificial intelligence and machine learning tools to optimize demand forecasting, replenishment, and inventory management across our networks. These tools also provide us with the ability to respond to demand changes in an agile manner. This demand planning system is configured at a channel level with a separate product catalogue activated for our online and offline channels. This enables us to offer our full range of products in the online channel while introducing only selective products to the offline channel, in line with our digital-first distribution strategy.

# **Omni-Channel Distribution Network**

We have established an omnichannel distribution network across online and offline channels. Through this network, we have been able to make our products available pan-India across 715 districts in India, during the three months period ended June 30, 2023.

# **Online** Channel

Our online channel comprises of our direct-to-consumer channel which includes our brand-specific websites, mobile websites and mobile applications and e-commerce marketplaces. We leverage our online channels to incubate new to early-stage brands with the objective of acquiring new users and generating trials amongst early adopters. Through our online channel, we serviced 18,640 pincodes (covering 96.58% of the total pincodes) during the three months period ended June 30, 2023.

Our direct-to-consumer channel enables consumers to browse the entire range of products available under our portfolio of brands and make purchases directly from us. This channel provides us with valuable data and insights into customer behavior and preferences that enables us to drive efficient decision making across functions. The channel also helps us to bring our sustainability and consumer-related initiatives to life and communicate our core brand purpose to our consumers. Within the e-commerce channel, we have developed an established presence and longstanding relationships with all leading e-commerce marketplaces, such as Nykaa.

# **Offline** Channel

Our offline channel comprises of our retail footprint across general trade outlets and modern trade outlets, Mamaearth Exclusive Brand Outlets ("**EBOs**") and BBlunt salons. We leverage our presence in general trade outlets and modern trade outlets to drive household penetration while our EBOs and salons help strengthen equity for our brands in a retail environment by enabling a more personalized customer experience.

# General Trade

Our general trade channel includes a network of retail and wholesale stores, which include beauty and cosmetics-focused outlets, grocery stores, pharmacies and self-service department outlets. These outlets are accessed by us through our network of distributors, super distributors and sub-stockists. According to NielsenIQ's Retail Measurement System, for the period of July 2023, we are estimated to have retailed products through 154,447 FMCG retail outlets in India. During the three months period ended June 30, 2023, we worked with an aggregate of 541 distributors, super distributors and sub-stockists across India. Further, we have collaborated with a reputed pharmacy chain for sale of Mamaearth products at their stores, with Mamaearth products reaching more than 5,000 such stores in the past. We have also deployed a distributor management system (DMS) across large distributors in the offline channel to helps us enhance visibility of secondary sales and inventory. The data captured from this tool is also leveraged to optimize demand planning and trade marketing activities in the channel. Additionally, we actively leverage insights on consumer preference from our DTC platform at a pin-code level to define our offline store expansion and regional prioritization strategies. This data is further leveraged to optimize our merchandising and portfolio rationalization strategies at a micro-market level.

# Modern Trade

Our modern trade channel includes a network of 31 retail chains, during the three months ended June 30, 2023, with whom we have contractual arrangements for the sale of our products. These retail chains include national chains, regional retail chains, pharmacies, and cash-and-carry stores across India.

# EBOs and Salons

As of June 30, 2023, we had 85 EBOs exclusively retailing products for our Mamaearth brand. Our EBOs help us curate a richer brand experience for our consumers and deepen engagement with them in the offline retail environment. Through these EBOs, we aim to capitalize on strategic categories such as color cosmetics which require a more personalized service and experience to facilitate purchase.

Additionally, our acquisition of BBlunt in March 2022 has enabled us to access the professional salon channel in the offline retail environment. Recommendations from trained stylists at these salons have helped build trust amongst consumers and has strengthened brand equity for our BBlunt products. We aim to leverage these salons and academies to generate visibility and customer trials for relevant BPC categories, such as hair care and colour cosmetics, from other brands in our portfolio.

During the month of June 30, 2023, we had 1,269 beauty advisors who work across general trade outlets, modern trade outlets and our EBOs to deliver a more personalized experience to consumers and help them in their decision-making process.

# **Marketing and Advertising**

Our marketing model aims to activate consumer engagement initiatives across multiple media platforms and channels. With a combination of digital and traditional marketing, we deliver a consistent narrative about our brands and their proposition across all touch points relevant for our consumers. Through these activations, we aim to target users across the full marketing funnel, right from creating awareness to driving consideration and conversion for our brands.

As a digital-first BPC company, we have developed a comprehensive digital marketing strategy across social media platforms. We have adopted an 'always-on' marketing philosophy, which translates into continuous engagement with our consumers throughout the year through our digital channels, aided by organized and rigorous calendar planning, across various channels and content formats. Our non-digital, traditional marketing initiatives include television campaigns and physical events. We started engaging with our consumers through television campaigns for Mamaearth in November 2020 to help drive awareness and penetration for the brand into new households and expand our reach in the offline channel. Our marketing and brand building initiatives are supported by the following in-house verticals:

# Category and Marketing Insights (CMI)

Our in-house CMI team continuously engages with consumers to generate valuable insights to support decision making across functions. This includes testing new hypothesis on emerging need spaces or category trends, testing consumer response to our content and creative strategies, and understanding consumer media choices and purchase funnels. The team leverages our inhouse UCR tech platform to launch surveys and polls on our own brand websites, and activates extensive qualitative and quantitative consumer research from third-party market research agencies to provide additional insights on critical strategic areas.

# Content and Creative Excellence (CCE)

We believe that millennials respond better to content that is meaningful and contextualized to their specific needs and preferences as compared to traditional content formats that are based on brand or product pitches. In line with this insight, we have created an in-house CCE team that develops relevant educational content to engage with our consumers, supported by data-led consumer insights. We have set-up our own in-house creative studio to accelerate content development timelines and drive efficiencies. Our content strategy aims to focus on latest beauty regimes, ingredients' benefits, product usage, amongst others.

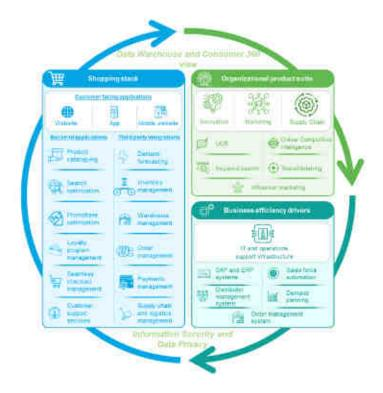
# Influencer Marketing and Public Relations

We work with a community of influencers on social media platforms to create relevant content across video and textual formats. During the Financial Years 2021, 2022 and 2023, and three months period ended June 30, 2022 and June 30, 2023, we worked with 604, 2,915, 4,025, 1,252 and 1,900 influencers, and 2, 4, 4, 4 and 3 celebrities, respectively, which included beauty, fashion and lifestyle bloggers, makeup artists and celebrities to generate content for our brands. This influencer marketing model has helped build awareness for our brands, propositions and products. Additionally, across our digital and traditional marketing campaigns, we routinely collaborate with celebrity brand ambassadors to promote our brands.

We are a member of the Advertising Standards Council of India ("ASCI"), a voluntary self-regulatory organization of the advertising industry in India. Pursuant to our membership of ASCI, we are subject to certain guidelines prescribed under the ASCI Code of Self-Regulation relating to marketing and advertising campaigns. For further details, see "*Risk Factors* — *Internal Risk Factors* — *Our online marketing listings or reviews may constitute internet advertisement, which subjects us to laws, rules and regulations applicable to advertising.*" on page 61.

# Technology

We consider our technology platform to be a key enabler and pillar to our business strategy. Our integrated technology platform connects our brands, our channels, and our supply chain operations to improve efficiencies across functions and teams. Our technology stack comprises of five key components – shopping stack, data warehouse and customer-360 view, organizational product suite, business efficiency drivers, and our information security and data privacy framework.



# Shopping Stack

Our shopping stack supports our direct-to-consumer channel across three key categories: consumer facing applications, backend functionalities and third-party integration.

- *Consumer facing applications*: These are the platforms that receive and process orders placed by our customers on our websites, mobile websites and mobile applications.
- *Backend applications*: These applications help us streamline and improve customer experience on our brand websites, mobile websites and mobile applications. These capabilities include product cataloguing, search optimization, promotions, discounting optimization, loyalty program management, seamless checkout management and customer support services.
- *Third-party integration*: The shopping stack is integrated with multiple third-party tools and software to support demand forecasting, inventory management, warehouse management, order management, payments management, and supply chain and logistics management.

As of June 30, 2023, we have a dedicated in-house team of 78 members in our tech team that focuses on continuously enhancing these applications and platform capabilities to help automate and improve processes. We have built a single, integrated shopping stack that can quickly be replicated for newer brands. This enables us to quickly launch new brand websites, mobile websites and mobile applications, fully enabled with relevant features.

# Data Warehouse and Consumer 360 View

We have developed our data science capabilities to generate real time business insights and drive business efficiencies across channels and functions. Our strength in the online channel gives us an advantage in our data processing capabilities by providing us with the ability to generate consumer data across demographic and behavioural variables in addition to standard transactional details. This consumer 360-degree view has enabled us to develop a deep understanding of consumer preferences and provides us with the ability to improve consumer experience on our platforms, improve consumer lifetime value and optimize channel strategies.

- *Improve Customer Experience*: We leverage this data to segment our user base into meaningful micro-cohorts and create personalized consumer journeys.
- *Improve Customer Share of Wallet*: This data warehouse enables us to identify relevant audiences to cross-sell new categories or new brands to our existing user base and thereby improve customer lifetime share of wallet at a company level.
- *Optimize Channel Strategies*: Pin-code level insights on consumer preferences from our direct-to-consumer channel are leveraged to define our offline store expansion and regional prioritization strategy. This data is further used to optimize merchandising and portfolio rationalization strategies at a micro-market level in the offline channel.

# Organizational Product Suite

We have developed specialized in-house tools that help us identify consumer trends and innovate products faster than competition. These tools also enable business efficiencies across multiple support functions from marketing and media planning to supply chain operations. Our proprietary technology tools include:

- User Conversational Research (UCR): our unique, two-way consumer engagement digital platform that enables us to drive live conversations with users in multiple conversational formats such as polls, surveys, and open-ended questions. The tool helps generate quick and robust insights that enable faster and more efficient decision making across functions. During the three months period ended June 30, 2023, we leveraged UCR to activate 24 consumer studies with 29,200 consumer conversations across all our brands.
- Online Competitive Intelligence: our in-house market research and competitive intelligence platform providing insights at a brand, ingredient, and price point level across a number of BPC sub-categories in the e-commerce channel. This data provides us with a valuable pool of data to enable identification of white spaces and helps optimize marketing budgets/ campaigns on e-commerce marketplaces.
- *Social Listening*: our in-house social platform that enables us to capture consumer sentiments and identify emerging trends and propositions.
- *Keyword Search:* our in-house analytics platform which provides deep insights into consumer search terms on e-commerce marketplaces. This helps us optimize marketing spends by redirecting budgets towards search keywords that are most relevant for our brands and our customers.
- Influencer Marketing: our in-house machine-learning based tool which helps us identify new social media trends and influencers and predict performance, thereby automating a traditionally manual process driven through third-party agencies.

# Business Efficiency Drivers

We use advanced information technology systems to streamline systems and processes in our operations. These systems facilitate the flow of real-time information across departments and allow us to make data-driven decisions and manage performance. Some of these systems are set out below:

- Enterprise Resource Planning (ERP): Our ERP system enabled by SAP S4/HANA<sup>®</sup> helps us manage and optimize business processes across procurement, inventory management, production planning, sales and distribution, financial controlling, and accounting.
- Order Management System (OMS): Our OMS solution enables us to efficiently manage order workflows on our own brand websites and applications. It also helps us integrate our portfolios and manage inventory across e-commerce marketplaces.
- Demand Planning: We leverage artificial intelligence and machine learning tools to optimize demand forecasting, replenishment, and inventory management across our networks. These tools also provide us with the ability to respond to demand changes in an agile manner.
- Distributor Management System ("**DMS**"): Having implemented a DMS across large distributors in the offline channel helps us enhance visibility of secondary sales and inventory. Data captured from this tool is leveraged to optimize demand planning and trade marketing activities in the channel.
- Sales Force Automation (SFA): Our SFA solution helps us streamline sales force operations in the offline channel. The platform provides us with complete visibility of sales staff activities and new retailers acquisition, and enables order capturing at source.

# Information Security and Data Privacy

We have an information security and data privacy framework which contains guidelines for protection against security threats to our technology and information systems, specifies procedures to protect our customer data and contains guidelines regarding the usage of customer data. Under the policy guidelines, we do not transmit any customer data to external third parties, including third party databases. We continuously endeavor to prevent any data breaches and have introduced measures such as a firewall protection, virtual private network access (VPN) and 2-factor authentication systems to restrict unauthorised access to our systems and servers. We also conduct regular malware scanning to detect and prevent data breaches. For further details, see "Our Management" and "Risk Factors — We rely on our information technology systems in managing our supply chain, logistics and other integral parts of our business. Any failure in our information technology systems could adversely affect our financial condition and results of operations" on pages 199 and 57, respectively.

# **Our Purpose**

#### Environmental, Social and Governance

We believe that enabling and uplifting society, taking care of the environment, and being ethical in our conduct will have a lasting positive impact on our communities and our organization. We have aimed to consciously build a purpose-driven organization that upholds the three pillars of environmental sustainability, societal welfare, and ethical governance (ESG). Our focus on these three pillars permeates through our brands, products, processes and operations. While we have organized initiatives and activities to further our ESG goals, we consider achieving these goals to be an ongoing process of continual improvement.

- Environment: Our commitment to sustainability.
  - Through our 'Plant Goodness' initiative, we plant trees for all orders placed on our direct-to-consumer channel and as on June 30, 2023, we had planted over 470,000 trees since inception. This initiative aims to reduce carbon footprint and improve air quality, soil quality and groundwater levels. Each tree planted through this initiative is geo-tagged, thereby enabling transparency and visibility to our consumers.
  - We are a plastic-positive organization, and have helped recycle 5,821 metric tonnes of plastic in Financial Years 2021, 2022 and 2023, which is more than the plastic used in products procured by us from contract manufacturers during the same period.
- **Social**: Giving back to society.
  - Redefining Beauty: We define beauty in 'doing good'. As a representation of this thought, through our Mamaearth brand, we created platforms such as 'Mamaearth x Femina Beautiful Indians' and 'Dolphin Tank', through which we seek to recognise and reward small acts of goodness in society. We encouraged the submission of entries from public as well as celebrities to acknowledge these acts of goodness.
  - Young Scientists: Associated with The Derma Co., through this initiative, we help provide children in rural India with access to education in science.
  - Fresh Water for All: Associated with Aqualogica, through this initiative, we help enable access to clean drinking water for people in remote regions of India.
- Governance: Imbibing the spirit of trust and transparency
  - Board: We are governed and advised by a reputed board comprising six individuals with extensive experience in consumer businesses in India and globally. Our board is supported by three independent directors, Vivek Gambhir, Subramaniam Somasundaram and Namita Gupta, who regularly review our business operations to ensure we uphold high corporate governance standards.
  - Committees: We have constituted multiple committees to enhance governance and oversight for key functions within our organization, and which include a nomination and remuneration committee, audit committee, corporate social responsibility committee, risk management committee and stakeholder relationship management committee. For further details on Board and committees of the Board, see "*Our Management*" on page 199.

#### **Our Industry Positioning (Source: RedSeer Report)**

- 1. As of Financial Year 2023, Mamaearth has emerged as the fastest growing BPC brand in India to reach an annual revenue of ₹10 billion (in the preceding 12 months) within six years of launch.
- 2. Honasa is the largest digital-first beauty and personal care ("**BPC**") company in India in terms of revenue from operations for the Financial Year 2023.
- 3. Honasa is the largest company in the DTC BPC market in India in terms of revenue generated from the DTC channel in Financial Year 2023.
- 4. Honasa has grown its revenue from operations at a CAGR of 80.14% between Financial Years 2021 and 2023, while the median revenue CAGR of all other BPC companies in the peer set for which data was available for the relevant period was 28.00%.
- 5. Honasa ranked third amongst the digital-first BPC companies in India in terms of gross profit margins in the Financial Year 2022.

- 6. Honasa was one of the two digital first BPC companies in India with a positive EBITDA margin (EBITDA margin is calculated as restated profit /(loss) for the period/year plus tax expense, finance cost, depreciation and amortization expenses, exceptional items (impairment loss on goodwill and other intangible assets) less other income, divided by revenue from operations) in the Financial Year 2022.
- 7. Honasa has established scale across both online and offline channels and recorded the highest revenue from offline channels amongst digital-first BPC companies in India in Financial Year 2023.
- 8. Honasa launched at least 5.7 times higher number of new Products/SKUs than the BPC industry median during financial year 2023.
- 9. Mamaearth, with the insight of providing traditional do-it-yourself ("**DIY**") beauty ingredients in modern and convenient formats has become the market leader in onion and ubtan based beauty products in terms of revenue from operations from these ranges for the Financial Year 2023.
- 10. Further, in a short span of six years, Mamaearth has captured an approx. 8.3% market share in the face-wash category in India in terms of revenue from operations for the CY 2022.
- 11. MamaEarth is among the top 5 best selling brands across 4 beauty and personal care sub-categories on Amazon.in as on 31st August, 2023.
- 12. Mamaearth was India's most-searched BPC brand on Google Trends between January 2020 and June 2023
- 13. Honasa has a market share (in terms of Gross Merchandise Value) of approx. 5.4% (₹13,300 million) in online BPC (₹248,000 million) (DTC+ e-com) for CY 2022.
- 14. Honasa has a market share (in terms of Gross Merchandise Value) of approx. 3.4% (₹7,800 million) in e-com BPC (₹229,000 million) for CY 2022.
- 15. Honasa has a market share (in terms of Gross Merchandise Value) of approx. 28.9% (₹5,500 million) in DTC BPC (₹19,000 million) for CY 2022.
- 16. Mamaearth has been ranked amongst the top 3 in terms of awareness in the grooming category on Flipkart between May 2021 and July 2023.
- 17. Millennials in India are becoming increasingly conscious of their BPC needs and the brands they consume. Moreover, they are also more acutely oriented towards new-age innovations that cater to their specific needs and preferences, as compared to mass market propositions that cater to more mainstream or functional need spaces.
- 18. Honasa incubated The Derma Company in 2020 when the active ingredients proposition was relatively nascent in India. Over the last two years, this market has grown exponentially with consumers becoming increasingly aware about the benefits of skincare products with scientific ingredients.
- 19. Sale of BPC products through offline channels tends to be more profitable as compared to online channels.
- 20. Millennials are increasingly being driven to brands that are built on a strong mission or purpose, as compared to brands that primarily cater to functional need spaces.
- 21. Millennials are most influenced by other millennials, with word of mouth and voices of key opinion leaders and influencers emerging as key sources of driving brand awareness and consideration.
- 22. The tastes, preferences, and habits of each millennial and/or generation-Z are different. So there is no single definition of a millennial or a generation-Z consumer.
- 23. The offline channel contributed to 84% of the BPC products market in India in 2022 in terms of revenues.
- 24. The future of BPC products lies not only with large platform brands but also with new age propositions and categories which cater to specific consumer need spaces.
- 25. Out of the more than 3500 BPC companies present in India, there are 41+ national beauty and personal care companies with revenues of at least INR 200 Cr. as of the Financial Year 2023. As we further filter these companies with additional parameters, the number of companies thins out rapidly. For instance, out of the aforementioned 41+ companies, there are 4+ companies whose revenue from operations grew more than 50% annually (CAGR) between the Financial Year 2020-22. Out of those 4+ companies, Honasa is the only company with a gross profit margin of at least 65% in the Financial Year 2022 which is not only Digital-first but has a true omnichannel distribution network (at least 15% of the revenue coming from each of online and offline channels).

# Employees

As of June 30, 2023, we had 993 permanent full-time in-house employees working for us in a range of business activities. These employees were supported by 1,767 contractors and consultants during the month of June 2023. Our Company has entered into service and manpower agreements with various contractors to provide us with services inter alia manpower supply, outsourcing, payroll management services at locations mutually decided by our Company and the contractors. These services are provided by the contractors at a mutually decided fee ranging from four to five per cent of the cost to the contractor for such manpower and are payable by our Company within the timelines as prescribed under the respective agreements. The Service Agreements are valid for a term ranging from two years to perpetuity, unless terminated prior by either party in writing.

Our workforce is diverse with 57.25% of our employees being women. A list setting out the various departments in which our full-time in-house employees are hired by us as of June 30, 2023 is set out below:

Department	Number of employees		
Management	7		
Revenue	448		
Innovation	47		
Brand Factory	23		
Supply Chain & Operations	58		
Marketing	82		
Technology and Data	78		
Strategy	13		
Human Resources	25		
Finance	51		
Legal and Regulatory	6		
Administrative	83		
Salon Stylists	72		
Total	993		

#### **Our Business Relationships**

We operate our businesses through arrangements with contract manufacturers, distributors, super distributors, logistics partners, e-commerce marketplaces, and retailers. Additionally, we have arrangements with other intermediaries such as digital services providers for services such as advertising and marketing.

Our typical arrangements with distributors, super distributors, contract manufacturers and delivery companies are as described below.

#### Agreements with Contract Manufacturers

We have entered into standardized agreements with majority of our contract manufacturers from whom we directly obtain finished goods on specifications agreed upon by us. During the three months period ended June 30, 2023, we sourced our products from 37 contract manufacturers. Generally, the term of agreements with our contract manufacturers is for five years, on a non-exclusive basis and can be terminated by our Company, with or without cause, by giving a prior notice of 30 days.

#### Agreements with Distributors and Super Distributors

We have entered into agreements with all distributors and super distributors responsible for distribution of our products through general trade channels and modern trade retail channels. Ownership of our products is transferred to our distributors and super distributors upon delivery. Generally, the term of agreements with our distributors and super distributors is for 1-2 years, on a non-exclusive basis and can be terminated by either party, with or without cause, by giving a prior notice of 1-3 months.

#### Agreements with Logistics Partners

We engage delivery companies to deliver the orders placed on our direct-to-consumer platform to customers. We instruct delivery companies to collect products from specified locations and deliver to our customers in accordance with their orders. We have entered into standard agreements with the delivery companies we engage, which are on a non-exclusive basis. The agreements with delivery companies can be terminated by either party by giving prior notice of 30 days.

#### Agreements with E-commerce Marketplaces

We list our products on marketplaces pursuant to agreements we have entered into with them. There are two broad categories of agreements with marketplaces: (i) B2C model wherein we sell our products directly to consumers and retain ownership of our inventory, and (ii) B2B model wherein marketplace purchase inventory from us and subsequently sell to consumers. The agreements with the marketplaces can usually be terminated by either party by giving 30-60 days' notice.

# Sales through Modern Trade Retail Chains

Our modern trade channel includes a network of 31 modern trade chains, during the three months period ended June 30, 2023, to whom we or our distributors sold our products for further sales to consumers These arrangements include national chains, regional retail chains, chemist-focused chains as well as cash and carry stores situated across the country.

# **Intellectual Property**

As on the date of this Red Herring Prospectus, our Company and Subsidiaries have registered several trademarks and domain names including Honasa and the names of five brands, namely Mamaearth, Aqualogica, Ayuga, BBlunt and Dr. Sheth's, for which we have obtained registration certificates from relevant registries under the applicable laws.

As of the date of this Red Herring Prospectus, we have 139 trademark registrations in India for our brands. Further, we have 88 trademark applications in India pending, out of which 55 applications have been objected to by the trademark registry, two applications have been rejected by the trademark registry, two applications have been withdrawn and four applications have been opposed by third parties for trademark registration of 'B BLUNT TOTAL CONTROL', 'The Derma Co.' and 'Colour Seal technology'.

Outside India, we have nine trademark registrations in eight countries, all in respect of our "Mamaearth" trademark and two trademark registration in two countries for our brand, BBlunt. Further, we have made 25 trademark applications in 18 countries, of which three applications have been provisionally refused in three countries, and one has been refused in one country. Additionally, we have filed certain oppositions against various third parties before the Registrar of Trademarks in India.

For further details of the risks related to our intellectual property, see "*Risk Factors* — *Internal Risk Factors* — *We may not be able to adequately protect our intellectual property, which may result in the inability to prevent our competitors from developing, using or commercializing products that are functionally equivalent or similar to our products.*" on page 52.

# Insurance

We maintain insurance coverage under various insurance policies such as burglary policy, standard fire and special perils policy, corporate cover policy, combined general liability insurance, group active health policy, cyber security policy, marine open export declaration policy, marine open import declaration policy and directors, and officers' policy. While we believe that the level of insurance we maintain would be reasonably adequate to cover the normal risks associated with the operation of our business, we do not have insurance policies to cover all possible events. For further details, see "*Risk Factors — Internal Risk Factors — We may not be sufficiently protected or insured for certain losses that we may incur or claims that we may face against us.*" on page 60.

#### Awards and Accolades

Over the years, we have received several awards and accolades, the most notable of which include:

- India's Most Trusted Baby Care Brand for Mamaearth, TRA Brand Trust Report, 2023
- Creative Effectiveness Award for Mamaearth in Personal Care category Television category by KANTAR, 2023
- Mamaearth, D2C Brand of the Year, ET Retail, 2023
- FMCG Awards Mamaearth Ubtan Face Wash, Product of the Year, Channelier India, 2022
- Emerging Brand in Baby Care, Blinkit, 2023
- Emerging Brand in Personal Care, Blinkit, 2023
- e4m Mobile Award for Promotion, The Maddies, 2022
- e4m Mobile Award for In-App Advertising, The Maddies, 2022
- Millennial Brand award at the Pitch top 50 brands, e4m, 2022
- Great Place to Work, (2022)
- FlipStars Award, Flipkart, 2022
- Young Turks Start-up of the Year, India Business Leader Award, 2022
- Great Place To Work, 2021
- India's Most Admired Brand, BARC Asia, 2021
- Amazon Step Ace Award, 2021
- Nielsen BASES Breakthrough Innovations, Nielsen Bases, 2020
- The Times of India Most Valued Mother & Child Brands, 2020
- Super Start Ups Asia, Start-up Asia, 2019
- ET Edge Best Brands, Economic Times, 2019

For further details on awards and accolades received by us, see "History and Certain Corporate Matters – Awards and Accreditations" on page 190.

# Property

The registered office of our Company is located at Unit No. 404, 4<sup>th</sup> Floor, City Center, Plot No. 5, Sector – 12, Dwarka – South West Delhi, New Delhi – 110 075, India and our corporate office is located at 10th & 11th Floor, Capital Cyberscape, Ullahwas, Sector 59, Gurugram 122 102, Haryana, India, which are situated on leased premises.

We do not own the underlying property for any of our offices, warehouses or EBOs, all of which are held by us on a leasehold basis. The durations of our leases range from a period of 11 months to nine years, and we are required to pay security deposits and specified monthly rentals for the duration of the relevant agreement, subject to periodic escalations at agreed rates. As of June 30, 2023, we leased 93 properties from 92 lessors, of which none of the lessors are related parties. The annual rent of our leases range from ₹0.35 million to ₹16.80 million. All our lease deeds have been stamped or registered.

# **KEY REGULATIONS AND POLICIES IN INDIA**

Given below is an indicative summary of certain sector specific and relevant laws and regulations in India, which are applicable to our Company and our Subsidiaries. The information in this section has been obtained from publications available in the public domain. The description of the applicable regulations as given below has been provided in a manner so as to provide general information to the investors and may not be exhaustive and is neither designed nor intended to be a substitute for professional legal advice. The indicative summaries are based on the current provisions of applicable law, which are subject to change, modification, or amendment by subsequent legislative, regulatory, administrative, or judicial decisions.

Given below is a brief description of certain relevant legislations that are currently applicable to the business carried on by us.

# Key Regulations applicable to our Company and Subsidiaries

The key laws applicable to our Company and Subsidiaries include:

# Consumer Protection Act, 2019 (the "Consumer Protection Act") and the rules made thereunder

The Consumer Protection Act, which repeals the Consumer Protection Act, 1986, was designed and enacted to provide simpler and quicker access to redress consumer grievances. It seeks, inter alia to promote and protects the interests of consumers against deficiencies and defects in goods or services and secure the rights of a consumer against unfair trade practices, which may be practiced by manufacturers, service providers and traders. The definition of "consumer" has been expanded under the Consumer Protection Act to include persons engaged in offline or online transactions through electronic means or by tele-shopping or direct-selling or multi-level marketing. One of the substantial changes introduced by Consumer Protection Act is inclusion of the e-commerce industry under Consumer Protection Act with "e-commerce" defined to refer to the buying and selling of goods or services over digital or electronic network. Therefore, the Consumer Protection Act aims to cover entities that are involved in the process of selling goods or services online. It provides for the establishment of consumer disputes redressal forums and commissions for the purposes of redressal of consumer grievances. In addition to awarding compensation and/or passing corrective orders, the forums and commissions under the Consumer Protection Act, in cases of misleading and false advertisements, are empowered to impose imprisonment for a term which may extend to two years and fine which may extend to ten lakh. In cases of manufacturing for sale or storing, selling or distributing or importing products containing an adulterant, the imprisonment may vary between six months to seven years and fine between one lakh to ten lakh depending upon the nature of injury to the consumer.

# Consumer Protection (E-Commerce) Rules, 2020 ("E-Commerce Rules") and the proposed amendments to the E-Commerce Rules

The Ministry of Consumer Affairs issued the E-Commerce Rules under the Consumer Protection Act, 2019 on July 23, 2020. The E-Commerce Rules provide a framework to regulate the marketing, sale and purchase of goods and services online. These rules apply to (a) good/services purchases or sold vide digital or electronic network, including digital products; (b) marketplace and inventory e-commerce entities; (c) all e-commerce retailing; and (d) forms of unfair trade practices across all e-commerce models. It specifies the Duties of E-commerce Entities, specific duties and liabilities of marketplace e- commerce entities and those of inventory e-commerce entities, and duties of sellers on marketplace.

The E-Commerce Rules further requires the e-commerce entity to appoint grievance officer and provide for a grievance redressal mechanism. Any violation of these rules attracts penal action under the Consumer Protection Act, 2019. Further, the Ministry of Consumer Affairs has amended the E- Commerce Rule via Consumer Protection (E-Commerce) (Amendment) Rules, 2021, pursuant to which the e-commerce entities are required to appoint a nodal officer or an alternate seniors designated functionary who is a resident in India to ensure compliance with the provisions of the Consumer Protection Act, 2019 and the rules made thereunder.

The Ministry of Consumer Affairs, Food and Public Distribution has on June 21, 2021 released proposed amendments to the E-Commerce Rules, 2020, for comments, which, amongst others, imposes new registration requirements for online retailers, mandatory partnering with the National Consumer helpline, a ban on "specific" flash sales and mandating sharing of information with Government agencies. Specific flash sales or back-to-back sales, which limit customer choices, increase prices and prevent a level playing field, will not be allowed. Further, the proposed changes would require that e-commerce businesses should mention the name and details of any importer from whom it has purchased such goods or services alongside providing alternative suggestions to customers before they make a purchase to ensure fair opportunity for domestic goods.

Additionally, the e-commerce entity shall not allow display or promotion of any misleading advertisement or engage in misselling of goods on the platform. The rules have also introduced the concept of "fall-back liability", which says that e- commerce businesses will be held liable in case a seller on their platform fails to deliver goods or services due to negligent conduct, which causes loss to the customer. Additionally, they would be required to share information within 72 hours with government agency which is lawfully authorised for investigative or protective or cyber security activities, for the purposes of verification of identity, or for the prevention, detection, investigation, or prosecution, of offences under any law for the time being in force, or for cyber security incidents.

# Draft E-Commerce Policy, 2019 ("2019 Draft Policy")

In March 2019, the DPIIT had invited comments from stakeholders and the public on the 2019 Draft Policy. Among other items, the 2019 Draft Policy proposed that measures should be taken to regulate cross-border data flow, establish a level playing field for domestic and foreign e-commerce players, boost sale of domestic products through e-commerce, and generally regulate e-commerce in India DPIIT is currently working on a revised draft policy.

# Drugs and Cosmetics Act, 1940 ("DCA"), the Drugs and Cosmetics Rules, 1945 ("DCA Rules") and the Cosmetics Rules, 2020

The DCA regulates the import, manufacture, distribution and sale of drugs and cosmetics and prohibits the import, manufacture and sale of certain drugs and cosmetics which are, *inter alia*, misbranded, adulterated, spurious or harmful. The DCA Rules specify the requirement of a license for the manufacture or sale of any drug or cosmetic including for the purpose of examination, testing or analysis. It further mandates that every person holding a license must keep and maintain such records, registers and other documents as may be prescribed which may be subject to inspection by the relevant authorities.

Cosmetic Rules, 2020 introduced the concept of a 'new cosmetic' which was not provided for under the Drugs and Cosmetic Rules, 1945. A 'new cosmetic' contains a novel ingredient which has not been used anywhere in the world or is not recognized for use in cosmetics in any national and international literature. The new rules mandate importers/ manufacturers of a 'new cosmetic' to make an application and seek approval from the Central Licensing Authority ("CLA") before such a 'new cosmetic' can be imported or manufactured in India. Such an application should be accompanied with requisite data on safety and effectiveness. Testing of each batch of the raw materials used for manufacturing the cosmetics, and also each batch of the final product along with maintaining records or registers showing the particulars in respect of such tests, is a requirement under the rules. Also, it needs to be ensured that if cosmetics are manufactured at more than one premises, a separate application for each of such premises is made and a separate license is obtained for each such premises. The Cosmetic Rules further prescribes the labelling and packaging requirements to be followed for sale or distribution of cosmetics of Indian origin. Additionally, before any cosmetics are imported, a declaration signed by or on behalf of the manufacturer or importer that the cosmetics comply with the provisions of Chapter III of the Drugs and Cosmetics Act, 1940, and the rules made thereunder, shall be supplied to the Commissioner of Customs. The new rules prohibit the import and/or manufacture of cosmetics which do not comply with the prescribed specifications and other standards of safety and quality.

# Legal Metrology Act, 2009 ("LM Act") and the Legal Metrology (Packaged Commodities) Rules, 2011 ("Packaged Commodity Rules")

The LM Act seeks to establish and enforce standards of weights and measures, regulate trade and commerce in weights, measures and other goods which are sold or distributed by weight, measure or number. The LM Act and rules framed thereunder regulate, inter alia, the labelling and packaging of commodities, appointment of government-approved test centres for verification of weights and measures used, and lists penalties for offences and compounding of offences under it. Any non-compliance or violation under the LM Act may result in, inter alia, a monetary penalty on the manufacturer or seizure of goods or imprisonment in certain cases.

The Packaged Commodity Rules define "pre-packaged commodity" as a commodity which without the purchaser being present is placed in a package of a pre-determined quantity. The Packaged Commodity Rules prescribes the regulations for imports, pre-packing and the sale of commodities in a packaged form intended for retail sale, wholesale and for export and import, certain rules to be adhered to by importers, wholesale and retail dealers, the declarations to be made on every package, the size of label and/or importers and the manner in which the declarations shall be made, etc. These declarations that are required to be made include, inter alia, the name and address of the manufacturer, the dimensions of the commodity in the maximum retail price, generic name of the product, the country of origin and the weight and measure of the commodity in the manner as set forth in the Packaged Commodity Rules. The Packaged Commodity Rules were amended in the year 2017 to increase protection granted to consumers especially relating to e-commerce entities. Pursuant to the amendments, the inventory e-commerce entity itself will be made liable and punishable for failure to make relevant declarations on its platform as required under the Act and the Rules.

# The Food Safety and Standards Act, 2006 (the "FSSA") and Food Safety And Standards (Health Supplements, Nutraceuticals, Food For Special Dietary Use, Food For Special Medical Purpose, Functional Food And Novel Food) Regulations, 2016

The FSSA is an integrated food law that lays down standards and guidelines for consumer safety, protection of consumer health and regulation of the food sector. It consolidates the laws relating to food and provides for establishment of the Food Safety and Standards Authority of India ("FSSAI"). The FSSAI is responsible for laying down science-based standards for articles of food and to regulate their manufacture, packaging, storage, distribution, sale, and import, to ensure availability of safe and wholesome food for human consumption and for matters connected therewith or incidental thereto.

# The Sale of Goods Act, 1930 (the "Sale of Goods Act")

Sale of Goods Act governs contracts relating to sale of goods. The contracts for sale of goods are subject to the general principles of the law relating to contracts i.e., the Indian Contract Act, 1872. A contract for sale of goods has, however, certain peculiar features such as, transfer of ownership of the goods, delivery of goods, rights and duties of the buyer and seller, remedies for

breach of contract, conditions and warranties implied under a contract for sale of goods, etc. which are the subject matter of the provision of the Sale of Goods Act.

# The Information Technology Act, 2000 (the "IT Act") and the rules made thereunder

The IT Act seeks to (i) provide legal recognition to transactions carried out by various means of electronic data interchange involving alternatives to paper-based methods of communication and storage of information, (ii) facilitate electronic filing of documents and (iii) create a mechanism for the authentication of electronic documentation through digital signatures. The IT Act prescribes punishment for publishing and transmitting obscene material in electronic form. The IT Act provides for extraterritorial jurisdiction over any offence or contravention under the IT Act committed outside India by any person, irrespective of their nationality, if the act or conduct constituting the offence or contravention involves a computer, computer system or computer network located in India. Additionally, the IT Act empowers the Government of India to direct any of its agencies to intercept, monitor or decrypt any information in the interest of sovereignty, integrity, defence and security of India, among other things. The Information Technology (Procedure and Safeguards for Blocking for Access of Information by Public) Rules, 2009 specifically permit the Government of India to block access of any information generated, transmitted, received, stored or hosted in any computer resource by the public, the reasons for which are required to be recorded by it in writing.

The IT Act facilitates electronic commerce by recognizing contracts concluded through electronic means, protects intermediaries in respect of third-party information liability and creates liability for failure to protect sensitive personal data. The IT Act also prescribes civil and criminal liability including fines and imprisonment for computer related offences including those relating to unauthorized access to computer systems, tampering with or unauthorised manipulation of any computer, computer system or computer network and, damaging computer systems and creates liability for negligence in dealing with or handling any sensitive personal data or information in a computer resource and in maintaining reasonable security practices and procedures in relation thereto.

The IT Act empowers the Government of India to formulate rules with respect to reasonable security practices and procedures and sensitive personal data. In exercise of this power, the Department of Information Technology, Ministry of Electronics and Information Technology, Government of India ("**DoIT**"), in April 2011, notified the Information Technology (Reasonable Security Practices and Procedures and Sensitive Personal Data or Information) Rules, 2011 ("**IT Security Rules**") which prescribe directions for the collection, disclosure, transfer and protection of sensitive personal data by a body corporate or any person acting on behalf of a body corporate.

The IT Security Rules require every such body corporate to provide a privacy policy for handling and dealing with personal information, including sensitive personal data, ensuring security of all personal data collected by it and publishing such policy on its website. The IT Security Rules further require that all such personal data be used solely for the purposes for which it was collected, and any third-party disclosure of such data is made with the prior consent of the information provider, unless contractually agreed upon between them or where such disclosure is mandated by law. The DoIT also notified the Information Technology (Intermediaries Guidelines and Digital Media Ethics Code) Rules, 2021 ("**IT Intermediaries Rules**") requiring intermediaries receiving, storing, transmitting, or providing any service with respect to electronic messages to not knowingly host, publish, transmit, select or modify any information prohibited under the IT Intermediaries Rules, to disable hosting, publishing, transmission, selection or modification of such information once they become aware of it, as well as specifying the due diligence to be observed by intermediaries. The IT Intermediary Rules further requires the intermediaries to provide for a grievance redressal mechanism and also appoint a nodal officer and a resident grievance officer.

#### The Digital Personal Data Protection Act, 2023 (the "DPDP Act" or the "Act")

The Parliament passed the DPDP Act on August 9, 2023. The DPDP Act received the assent of the President and was notified on August 11, 2023. The Parliament passed the DPDP Act on August 9, 2023. The DPDP Act seeks to balance the rights of individuals to protect their personal data with the need to process personal data for lawful and other incidental purposes. All data fiduciaries, determining the purpose and means of processing personal data, are mandated to provide an itemised notice to data principals in plain and clear language containing a description of the personal data sought to be collected along with the purpose of processing such data. The DPDP Act further provides that personal data may be processed only for a lawful purpose after obtaining the consent of the individual. A notice must be given before seeking consent. The notice should contain details about the personal data to be collected and the purpose of processing. Consent may be withdrawn at any point in time.

An individual whose data is being processed (data principal), will have the right to: (i) obtain information about processing, (ii) seek correction and erasure of personal data, (iii) nominate another person to exercise rights in the event of death or incapacity, and (iv) grievance redressal. Data principals will have certain duties. They must not: (i) register a false or frivolous complaint, and (ii) furnish any false particulars or impersonate another person in specified cases. Violation of duties will be punishable with a penalty of up to ₹10,000.

It further imposes certain obligations on data fiduciaries including (i) make reasonable efforts to ensure the accuracy and completeness of data, (ii) build reasonable security safeguards to prevent a data breach, (iii) inform the Data Protection Board of India (the "**DPB**") and affected persons in the event of a breach, and (iv) erase personal data as soon as the purpose has been met and retention is not necessary for legal purposes (storage limitation). In case of government entities, storage limitation and the right of the data principal to erasure will not apply. The Central Government will establish the DPB. Key functions of the DPB include: (i) monitoring compliance and imposing penalties, (ii) directing data fiduciaries to take necessary measures in the event of a data breach, and (iii) hearing grievances made by affected persons. The DPB members will be appointed for two

years and will be eligible for re-appointment. The Central Government will prescribe details such as the number of members of the DPB and the selection process.

The Act introduces the concept of 'deemed consent' in instances where the data principal provides personal data (i) to the data fiduciary voluntarily and for a legitimate purpose, (ii) for performance of function under any law, or service or benefit to the data principal, (iii) in compliance with a judgment or order, (iv) responding to medical emergency involving threat to life or immediate threat to health of the data principal, (v) for provision of medical treatment or health services during an epidemic, outbreak of diseases or any other public threat to public health, (vi) for taking measures to ensure safety during any disaster or any breakdown of public order, (vii) for purposes related to employment including prevention of corporate espionage, maintenance of confidentiality of trade secrets, intellectual property, classified information, recruitment, termination of employee.

The data can only be processed for the specific purpose for which it is deemed to be given and must be necessary for fulfilling the purpose for which it has been provided. It further imposes certain obligations on data fiduciaries including (i)in implementation of technical and organisational measures to ensure compliance, (ii) adopting reasonable security safeguards to prevent personal data breach, (iii) ensuring that personal data processed is accurate and complete, (iv) informing the Data Protection Board of India (the "Data Protection Board") regarding any personal data breach, (v) deleting or removing personal data no longer in use or necessary for legal or business purposes with exemption given to only start-ups registered with Ministry of Commerce and Industry, (vi) publishing the business contact information of the data protection officer, (vii) implementing a grievance redressal mechanism to redress grievances of data principals, and (viii) processing of data to another data fiduciary under a valid contract.

#### Shops and establishments legislations

Under the provisions of local shops and establishments legislations applicable in the states in India where our establishments are set up and business operations exists, such establishments are required to be registered. Such legislations regulate the working and employment conditions of the workers employed in shops and establishments, including commercial establishments, and provide for fixation of working hours, rest intervals, overtime, holidays, leave, termination of service, maintenance of records, maintenance of shops and establishments and other rights and obligations of the employers and employees. These shops and establishments acts, and the relevant rules framed thereunder, also prescribe penalties in the form of monetary fine or imprisonment for violation of provisions, as well as procedures for appeal in relation to such contravention of the provisions. Further, we are also required to obtain trade licenses under the provisions of applicable state regulations.

#### LAWS RELATING TO ENVIRONMENT

The major statutes in India which seek to regulate and protect the environment against pollution related activities in India include the Water (Prevention and Control of Pollution) Act, 1974, the Air (Prevention and Control of Pollution) Act, 1981 and the Environment Protection Act, 1986. We are subject to various environment regulations as the operation of our establishments might have an impact on the environment in which they are situated. The basic purpose of the statutes given below is to control, abate and prevent pollution. In order to achieve these objectives, Pollution Control Boards ("**PCBs**"), which are vested with diverse powers to deal with water and air pollution, have been set up in each state and in the Centre. The PCBs are responsible for setting the standards for maintenance of clean air and water, directing the installation of pollution control devices in industries and undertaking inspection to ensure that industries are functioning in compliance with the standards prescribed. These authorities also have the power of search, seizure and investigation. All industries are required to obtain consent orders from the PCBs, which are required to be periodically renewed.

#### Plastic Waste Management Rules, 2016

Under the Plastic Waste Management Rules, 2016, all institutional generators of plastic waste, are required to inter alia, segregate and store the waste generated by them in accordance with the Solid Waste Management Rules, 2016, and handover segregated wastes to authorized waste processing or disposal facilities or deposition centers, either on its own or through the authorized waste collection agency. The waste generator shall also take steps to minimize generation of plastic waste. The Plastic Waste Management Rules, 2016 also requires the producers, importers and brand owners to collect back the plastic waste generated due to their products.

#### Laws related to intellectual property

## Copyright Act, 1957

The Copyright Act, 1957, along with the Copyright Rules, 1958, (collectively, "Copyright Laws") serve to create property rights for certain kinds of intellectual property, generally called works of authorship. The Copyright Laws protect the legal rights of the creator of an 'original work' by preventing others from reproducing the work in any other way. The intellectual property protected under the Copyright Laws includes literary works, dramatic works, musical works, artistic works, cinematography, and sound recordings. The Copyright Laws prescribe fine, imprisonment or both for violations, with enhanced penalty on second or subsequent convictions. While copyright registration is not a prerequisite for acquiring or enforcing a copyright in an otherwise copyrightable work, registration constitutes prima facie evidence of the particulars entered therein and may expedite infringement proceedings and reduce delay caused due to evidentiary considerations. Upon registration, the copyright protection for a work exists for a period of 60 years following the demise of the author. Reproduction of a copyrighted

work for sale or hire, issuing of copies to the public, performance or exhibition in public, making a translation of the work, making an adaptation of the work and making a cinematograph film of the work without consent of the owner of the copyright are all acts which expressly amount to an infringement of copyright.

# Trade Marks Act, 1999 ("Trade Marks Act")

The Trade Marks Act provides for the application and registration of trademarks in India. The purpose of the Trade Marks Act is to register trademarks applied for in India and to provide for better protection of trademark for goods and services and also to prevent fraudulent use of the mark. Application for the registration of trademarks has to be made to Trade Marks registry by any person or persons claiming to be the proprietor of a trade mark, whether individually or as joint applicants, and can be made on the basis of either actual use of intention to use a trademark in the future. The Trade Marks Act prohibits any registration of deceptively similar trademarks or chemical compound among others. It also provides for penalties for infringement, falsifying and falsely applying trademarks and using them to cause confusion among the public.

# Design Act, 2000 ("Design Act")

Design Act consolidates and amends the law relating to the protection of designs which came into force on May 11, 2001. Design Act is a complete code in itself and is statutory in nature and protects new or original designs from getting copied which cause loss to the proprietor. The proprietor upon registration gets 'copyrights in design' for the period of 10 years from the date of registration which can be renewed for a second period of five years, before the expiration of original period of 10 years. The controller registers a design under this Act after verifying that the design of any person, claiming to be the proprietor, is the new or original design not previously published anywhere in any country and is not against any public policy or morality. Any obvious or fraudulent imitation of a design, which is already registered, without the consent of its proprietor, is unlawful. It also prohibits the import of any material which closely resembles a registered design.

# LAWS RELATING TO FOREIGN INVESTMENT

Foreign investment in India is governed by the provisions of the FEMA, the FEMA NDI Rules along with the Consolidated FDI Policy issued by the DPIIT, from time to time. Further, the RBI has enacted the Foreign Exchange Management (Mode of Payment and Reporting of Non-Debt Instruments) Regulations, 2019 which regulate the mode of payment and reporting requirements for investments in India by a person resident outside India.

In terms of the SEBI FPI Regulations, the investment in Equity Shares by a single FPI or an investor group (which means multiple entities registered as FPIs and directly or indirectly having common ownership of more than 50% or common control) must be below 10% of our post-Offer equity share capital. Further, in terms of the FEMA Non-Debt Instruments Rules, the total holding by each FPI or an investor group shall be below 10% of the total paid-up equity share capital of our Company and the total holdings of all FPIs put together with effect from April 1, 2020, can be up to the sectoral cap applicable to the sector in which our Company operates (i.e., up to 100%).

# The consolidated Foreign Direct Investment Policy of 2020 (the "Consolidated FDI Policy")

The Department for Promotion of Industry and Internal Trade ("**DPIIT**"), Ministry of Commerce and Industry on October 28, 2020 issued Consolidated FDI Policy. In terms of the FEMA NDI Rules and the Consolidated FDI Policy, up to 100% foreign investment is currently permitted in a company engaged in manufacturing activities in India (including contract manufacturing in India).

#### LAWS RELATING TO TAXATION

In addition to the aforementioned material legislations which are applicable to our Company, some of the tax legislations that may be applicable to the operations of our Company include:

- Central Goods and Service Tax Act, 2017 and various state-wise legislations made thereunder;
- Integrated Goods and Services Tax Act, 2017;
- Income Tax Act, 1961, Income Tax Rules, 1962, as amended by the Finance Act in respective years;
- Customs Act, 1962;
- Indian Stamp Act, 1899 and various state-wise legislations made thereunder; and
- State-wise legislations in relation to professional tax.

# LAWS RELATING TO EMPLOYMENT

In addition to the aforementioned material legislations which are applicable to our Company, some of the labour legislations that may be applicable to the operations of our Company include:

• Employees' Provident Funds and Miscellaneous Provisions Act, 1952;

- Employees' State Insurance Act, 1948;
- Maternity Benefit Act, 1961;
- Minimum Wages Act, 1948;
- Payment of Bonus Act, 1965;
- Payment of Gratuity Act, 1972;
- Payment of Wages Act, 1936;
- Right of Persons with Disabilities Act, 2016;
- Sexual Harassment of Women at Workplace (Prevention, Prohibition and Redressal) Act, 2013;
- Contract Labour (Regulation and Abolition) Act, 1970; and
- Labour Welfare Fund legislations.

In order to rationalize and reform labour laws in India, the Government of India has framed four labour codes, namely:

- a) The Industrial Relations Code, 2020 received the assent of the President of India on September 28, 2020 and it proposes to subsume three existing legislations, namely, the Industrial Disputes Act, 1947, the Trade Unions Act, 1926 and the Industrial Employment (Standing Orders) Act, 1946. The provisions of this code will be brought into force on a date to be notified by the Central Government.
- b) The Code on Wages, 2019 received the assent of the President of India on August 8, 2019 and proposes to subsume four existing laws namely, the Payment of Wages Act, 1936, the Minimum Wages Act, 1948, the Payment of Bonus Act, 1965 and the Equal Remuneration Act, 1976. The Central Government *vide* notification dated December 18, 2020, notified certain provisions of the Code on Wages, mainly in relation to the constitution of the advisory board. The remaining provisions of this code will be brought into force on a date to be notified by the Central Government.
- c) The Occupational Safety, Health and Working Conditions Code, 2020 received the assent of the President of India on September 28, 2020 and proposes to subsume certain existing legislations, including the Factories Act, 1948, the Contract Labour (Regulation and Abolition) Act, 1970, the Inter-State Migrant Workmen (Regulation of Employment and Conditions of Service) Act, 1979 and the Building and Other Construction Workers (Regulation of Employment and Conditions of Service) Act, 1996. The code proposes to provide for *inter alia* standards for health, safety and working conditions for employees of the establishments. The provisions of this code will be brought into force on a date to be notified by the Central Government.
- d) The Code on Social Security, 2020 received the assent of the President of India on September 28, 2020 and it proposes to subsume certain existing legislations including the Employee's Compensation Act, 1923, the Employees' State Insurance Act, 1948, the Employees' Provident Funds and Miscellaneous Provisions Act, 1952, the Maternity Benefit Act, 1961, the Payment of Gratuity Act, 1972, the Building and Other Construction Workers' Welfare Cess Act, 1996 and the Unorganised Workers' Social Security Act, 2008. The code aims to provide uniformity in providing social security benefits to the employees which was earlier segregated under different acts and had different applicability and coverage. The provisions of this code will be brought into force on a date to be notified by the Central Government.

# HISTORY AND CERTAIN CORPORATE MATTERS

# **Brief History of our Company**

Our Company was incorporated as 'Honasa Consumer Private Limited' at New Delhi as a private limited company under the Companies Act, 2013, pursuant to a certificate of incorporation dated September 16, 2016, issued by the RoC. Subsequently, our Company was converted to a public limited company and the name of our Company changed to 'Honasa Consumer Limited' pursuant to a Shareholder's resolution dated October 26, 2022 and a fresh certificate of incorporation dated November 11, 2022 issued by the RoC.

# **Changes in our Registered Office**

The following table sets forth details of the change in the registered office of our Company since the date of its incorporation:

Date of Board resolution	Details of the address of registered office	Reason
May 16, 2018	Change in registered office from 71, Mausam Apartment, West Enclave, Pitampura, New	For administrative
	Delhi, 110 034, India to NA 208, Gali No. 7, Vishnu Garden, Delhi (West), 110 018, India	convenience
April 1, 2021	Change in registered office from NA 208, Gali No. 7, Vishnu Garden, Delhi (West), 110 018,	For administrative
	India to 432, 4th Floor, Somdutt Chamber 2, Bhikaji Cama Place, South Delhi, New Delhi	convenience
	110 066, India	
October 20, 2022	Change in registered office from 432, 4th Floor, Somdutt Chamber 2, Bhikaji Cama Place,	For operational
	South Delhi, New Delhi 110 066, India to Unit No. 404, 4th Floor, City Center, Plot No. 05,	convenience
	Sector - 12, Dwarka – South West Delhi, New Delhi – 110 075, India.	

#### Main objects of our Company

The main objects contained in our Memorandum of Association are as follows:

- (1) To carry on the business of marketing, manufacturer of all kinds of goods, products, commodities and services as traders, wholesaler, distributors, stockiest, dealers, agents, suppliers, importers, repurchase and consultants of various items on the Company's online portals or websites as well as through e-commerce, m-commerce, internet, intranet, stores, stalls or kiosks set up across India or abroad or in any other manner.
- (2) To carry on the business of purchasing, selling, distributing, trading, acting as an agent, franchising, collaborating exporting, importing, merchandising, manufacturing, designing, packaging and dealing with all kinds of products, goods, commodities, merchandise, accessories and equipment's relating to, which includes but is not limited to, beauty, fitness, personal health care, skin care, hair care, diet related, home remedies, homeopathy, ayurvedic, herbal and other alternative medical or therapeutic treatments, wellness products and equipment's and any other women centric products on the Company's online portals or websites as well as through e-commerce, m-commerce, internet, intranet, stores, stalls or kiosks set up across India or abroad or in any other manner.

The main objects as contained in our Memorandum of Association enable our Company to carry on the business presently being carried on and proposed to be carried on by our Company.

#### Amendments to our Memorandum of Association

The following table set forth details of the amendments to our Memorandum of Association, in the last 10 years preceding the date of this Red Herring Prospectus:

Date of Shareholders' resolution/Effective date	Details of the amendments		
September 19, 2016	Adoption of new Memorandum of Association		
October 4, 2016	Clause V of the Memorandum of Association of our Company was amended to reflect increase and reclassification in authorised share capital of our Company from ₹ 100,000 divided into 10,000 equity shares of face value of ₹ 10 each to ₹ 500,000 divided into (i) 40,000 Equity Shares of face value of ₹ 10 each; and (ii) 10,000 Class A NCCCPS of face value of ₹ 10 each.		
August 8, 2017	Clause V of the Memorandum of Association of our Company was amended to reflect increase in the authorised share capital of our Company from ₹500,000 divided into (i) 40,000 Equity Shares of face value of ₹10 each and (ii) 10,000 Class A NCCCPS of face value of ₹10 each to ₹518,850 Equity Shares divided into (i) 40,000 Equity Shares of face value of ₹10 each; (ii) 10,000 Class A NCCCPS of face value of ₹10 each; (ii) 10,000 Class A NCCCPS of face value of ₹10 each.		
April 16, 2018	Clause V of the Memorandum of Association of our Company was amended to reflect increase in the authorised share capital of our Company from ₹518,850 Equity Shares divided into (i) 40,000 Equity Shares of face value of ₹10 each; (ii) 10,000 Class A NCCCPS of face value of ₹10 each and (iii) 1,885 Class B NCCCPS of face value of ₹10 each to ₹576,850 divided into (i) 40,000 Equity Shares of ₹10 each; (ii) 580		

Date of Shareholders' resolution/Effective date	Details of the amendments		
	equity shares of face value of ₹100 each; (iii) 10,000 Class A NCCCPS of face value of ₹10 each; and (iv) 1,885 Class B NCCCPS of ₹10 each.		
August 14, 2018	Clause V of the Memorandum of Association of our Company was amended to reflect increase in the authorised share capital of our Company from ₹576,850 divided into (i) 40,000 Equity Shares of face value of ₹10 each; (ii) 580 equity shares of face value of ₹100 each; (iii) 10,000 Class A NCCCPS of face value of ₹10 each and (iv) 1,885 Class B NCCCPS of ₹10 each to ₹625,300 divided into (i) 40,000 Equity Shares of face value of face value of ₹100 each; (iii) 10,000 Class A NCCCPS of face value of face value of ₹10 each; (ii) 580 equity shares of face value of ₹100 each; (iii) 10,000 Class A NCCCPS of face value of face value of ₹100 each; (iii) 10,000 Class A NCCCPS of face value of ₹100 each; (iii) 10,000 Class A NCCCPS of face value of ₹100 each; (iii) 10,000 Class A NCCCPS of face value of ₹100 each; (iv) 1,885 Class B NCCCPS of face value of ₹100 each; (iii) 10,000 Class A NCCCPS of face value of ₹100 each; (iv) 1,885 Class B NCCCPS of face value of ₹100 each; (iii) 10,000 Class A NCCCPS of face value of ₹100 each; (iv) 1,885 Class B NCCCPS of face value of ₹100 each; (iv) 4,845 Class C NCCCPS of face value of ₹100 each.		
December 16, 2019	Clause V of the Memorandum of Association of our Company was amended to reflect the reclassification in the authorised share capital of our Company from ₹625,300 divided into (i) 40,000 Equity Shares of face value of ₹10 each; (ii) 580 equity shares of face value of ₹100 each; (iii) 10,000 Class A NCCCPS of face value of ₹10 each; (iv) 1,885 Class B NCCCPS of face value of ₹10 each; and (v) 4,845 Class C NCCCPS of face value of ₹10 each to ₹625,300 (i) 40,000 Equity Shares of face value of ₹10 each; (iii) 580 equity shares of face value of ₹100 each; (iii) 5,839 Class A NCCCPS of face value of ₹10 each; (iv) 1,885 Class B NCCCPS of face value of ₹10 each; (iv) 1,885 Class B NCCCPS of face value of ₹10 each; (iv) 4,845 Class C NCCCPS of face value of ₹10 each; (iv) 1,885 Class B NCCCPS of face value of ₹10 each; and (v) 4,845 Class C NCCCPS of face value of ₹10 each; (iv) 1,885 Class B NCCCPS of face value of ₹10 each; and (v) 4,845 Class C NCCCPS of face value of ₹10 each; and (vi) 4,161 Class D NCCCPS of face value of ₹10 each.		
	Pursuant to a special resolution passed by the Shareholders of our Company dated December 16, 2019, 10,000 Class A NCCCPS were reclassified to 5,839 Class A NCCCPS and 4,161 Class D NCCCPS.		
April 24, 2021	Clause V of the Memorandum of Association of our Company was amended to reflect the increase in the authorised share capital of our Company from ₹625,300 divided into (i) 40,000 Equity Shares of face value of ₹10 each; (ii) 580 equity shares of face value of ₹100 each; (iii) 5,839 Class A NCCCPS of face value of ₹10 each; (iv) 1,885 Class B NCCCPS of face value of ₹10 each; (v) 4,845 Class C NCCCPS of face value of ₹10 each; (iv) 4,845 Class C NCCCPS of face value of ₹10 each; (iv) 4,161 Class D NCCCPS of face value of ₹10 each; (iv) 5,839 Class A NCCCPS of face value of ₹10 each; (iv) 5,839 Class A NCCCPS of face value of ₹10 each; (iv) 5,839 Class A NCCCPS of face value of ₹10 each; (iv) 1,885 Class B NCCCPS of face value of ₹10 each; (iv) 4,845 Class C NCCCPS of face value of ₹10 each; (iv) 1,885 Class B NCCCPS of face value of ₹10 each; (v) 4,845 Class C NCCCPS of face value of ₹10 each; (v) 4,845 Class C NCCCPS of face value of ₹10 each; (v) 4,161 Class D NCCCPS of face value of ₹10 each; (v) 4,845 Class C NCCCPS of face value of ₹10 each; (v) 1,885 Class B NCCCPS of face value of ₹10 each; (v) 4,845 Class C NCCCPS of face value of ₹10 each; (v) 4,161 Class D NCCCPS of face value of ₹10 each; (v) 4,845 Class C NCCCPS of face value of ₹10 each; (v) 4,161 Class D NCCCPS of face value of ₹10 each; (v) 4,845 Class C NCCCPS of face value of ₹10 each; (v) 4,161 Class D NCCCPS of face value of ₹10 each; (v) 4,845 Class C NCCCPS of face value of ₹10 each; (v) 4,161 Class D NCCCPS of face value of ₹10 each; (v) 4,845 Class C NCCCPS of face value of ₹10 each; (v) 4,161 Class D NCCCPS of face value of ₹10 each; (v) 4,845 Class C NCCCPS of face value of ₹10 each; (v) 4,161 Class D NCCCPS of face value of ₹10 each; and (vii) 10,000 Class E NCCCPS of face value of ₹10 each.		
December 3, 2021	Clause V of the Memorandum of Association of our Company was amended to reflect the reclassification in the authorised share capital of our Company from ₹725,300 divided into (i) 40,000 Equity Shares of face value of ₹10 each; (ii) 580 equity shares of face value of ₹100 each; (iii) 5,839 Class A NCCCPS of face value of ₹10 each; (iv) 1,885 Class B NCCCPS of face value of ₹10 each; and (v) 4,845 Class C NCCCPS of face value of ₹10 each; (vi) 4,161 Class D NCCCPS of face value of ₹10 each and (vii) 10,000 Class E NCCCPS of face value of ₹10 each to ₹725,300 divided into (i) 40,000 Equity Shares of face value of ₹10 each; (ii) 580 equity shares of face value of ₹10 each; (iii) 5,839 Class A NCCCPS of face value of ₹10 each; (iv) 1,885 Class B NCCCPS of face value of ₹10 each; (iv) 4,845 Class C NCCCPS of face value of ₹10 each; (iv) 1,885 Class B NCCCPS of face value of ₹10 each; (v) 4,845 Class C NCCCPS of face value of ₹10 each; (vi) 4,161 Class D NCCCPS of face value of ₹10 each; (vi) 5,000 Class E NCCCPS of face value of ₹10 each; (vi) 5,000 Class F NCCCPS of face value of ₹10 each.		
	Pursuant to a special resolution passed by the Shareholders of our Company dated December 3, 2021, 10,000 Class E NCCCPS were reclassified to 5000 Class E NCCCPS and 5,000 Class F NCCCPS.		
April 28, 2022	Clause V of the Memorandum of Association of our Company was amended to reflect the reclassification in the authorised share capital of our Company from ₹725,300 divided into (i) 40,000 Equity Shares of face value of ₹10 each; (ii) 580 equity shares of face value of ₹100 each; (iii) 5,839 Class A NCCCPS of face value of ₹10 each; (iv) 1,885 Class B NCCCPS of face value of ₹10 each; (v) 4,845 Class C NCCCPS of face value of ₹10 each; (vi) 4,161 Class D NCCCPS of face value of ₹10 each; (vii) 5,000 Class E NCCCPS of face value of ₹10 each; and (viii) 5,000 Class F NCCCPS of face value of ₹10 each; (vii) 4,000,000 Equity Shares of face value of ₹10 each; (ii) 290 equity shares of face value of ₹90 each; (iii) 580 equity shares of face value of ₹10 each; (iv) 5,839 Class A NCCCPS of face value of ₹10 each; (v) 1,885 Class B NCCCPS of face value of ₹10 each; (vi) 4,845 Class C NCCCPS of face value of ₹10 each; (vi) 4,161 Class D NCCCPS of face value of ₹10 each; (vi) 5,839 Class A NCCCPS of face value of ₹10 each; (vi) 1,885 Class B NCCCPS of face value of ₹10 each; (vi) 4,845 Class C NCCCPS of face value of ₹10 each; (vi) 4,161 Class D NCCCPS of face value of ₹10 each; (vii) 5,000 Class E NCCCPS of face value of ₹10 each; (vii) 4,161 Class D NCCCPS of face value of ₹10 each; (viii) 5,000 Class E NCCCPS of face value of ₹10 each; and (ix) 5,000 Class F NCCCPS of face value of ₹10 each; (viii) 5,000 Class E NCCCPS of face value of ₹10 each; and (ix) 5,000 Class F NCCCPS of face value of ₹10 each.		
October 26, 2022	Clause I of the MoA was amended to reflect the change in name of our Company from 'Honasa Consumer Private Limited' to 'Honasa Consumer Limited' pursuant to the conversion of our Company from a private limited company to a public limited company		
	<ul> <li>Clause V of the Memorandum of Association of our Company was amended to reflect the increase in the authorised share capital of our Company from ₹1,400,351,400 divided into (i) 140,000,000 Equity Shares of face value of ₹10 each; (ii) 290 equity shares of face value of ₹90 each; (iii) 580 equity shares of face value of ₹100 each; (iv) 5,839 Class A NCCCPS of face value of ₹10 each; (v) 1,885 Class B NCCCPS of face value of ₹10 each; (vi) 4,845 Class C NCCCPS of face value of ₹10 each; (vii) 4,845 Class C NCCCPS of face value of ₹10 each; (vii) 4,161 Class D NCCCPS of face value of ₹10 each; (viii) 5,000 Class E NCCCPS of face value of ₹10 each; and (ix) 5,000 Class F NCCCPS of face value of ₹10 each; (i) 340,000,000 Equity Shares of face value of ₹10 each;</li> </ul>		

Date of Shareholders' resolution/Effective date	Details of the amendments	
	(ii) 290 equity shares of face value of ₹90 each; (iii) 580 equity shares of face value of ₹100 each; (iv) 5,839 Class A NCCCPS of face value of ₹10 each; (v) 1,885 Class B NCCCPS of face value of ₹10 each; (vi) 4,845 Class C NCCCPS of face value of ₹10 each; (vii) 4,161 Class D NCCCPS of face value of ₹10 each; (viii) 5,000 Class E NCCCPS of face value of ₹10 each; and (ix) 5,000 Class F NCCCPS of face value of ₹10.	
December 17, 2022	Clause III(a) of the Memorandum of Association was substituted for the following clause:	
	(1) To carry on the business of marketing, manufacturer of all kinds of goods, products, commodities and services as traders, wholesaler, distributors, stockiest, dealers, agents, suppliers, importers, repurchase and consultants of various items on the Company's online portals or websites as well as through e-commerce, m-commerce, internet, intranet, stores, stalls or kiosks set up across India or abroad or in any other manner.	
	(2) To carry on the business of purchasing, selling, distributing, trading, acting as an agent, franchising, collaborating exporting, importing, merchandising, manufacturing, designing, packaging and dealing with all kinds of products, goods, commodities, merchandise, accessories and equipment's relating to, which includes but is not limited to, beauty, fitness, personal health care, skin care, hair care, diet related, home remedies, homeopathy, ayurvedic, herbal and other alternative medical or therapeutic treatments, wellness products and equipment's and any other women centric products on the Company's online portals or websites as well as through e-commerce, m-commerce, internet, intranet, stores, stalls or kiosks set up across India or abroad or in any other manner	

# Major events and milestones our Company

The table below sets forth the key events and milestones in the history of our Company:

Calendar year	Milestone
2016	Our Company launched our flagship brand Mamaearth that focuses on developing toxin-free beauty products made
	with natural ingredients
2017	Raised funding led by Fireside
2018	Shilpa Shetty Kundra invested in our Company
2018	Raised funding led by Stellaris
2020	Launched 'The Derma Co.' - our science-backed product powered with active ingredients
2020	Raised funding led by PXV VI
2020	Crossed annual revenue of ₹1,000 million in Financial Year 2020
2021	Raised funding led by Sofina
2021	Launched Aqualogica – our hydrating skincare brand designed for Indian skin types
2021	Launched our 1st EBO for Mamaearth
2021	Launched Ayuga - our ayurvedic product in easy-to-use, modern formats for Indian millennials
2021	Acquired Momspresso - a content platform providing meaningful and relevant content to women
2022	Acquired BBlunt - professional hair care and styling products enabling salon like experience at home
2022	Acquired Dr. Sheth's – A bio-actives based skincare designed by three-generations of skin specialist
2022	Launched the 'Mamaearth x Femina Beautiful Indians' campaign to recognise and reward acts of goodness in society
2022	Mamaearth emerged as the fastest growing BPC brand in India to reach an annual revenue of ₹ 10,000 million (in
	the preceding 12 months) within six years of launch (Source: RedSeer Report)
2023	Revenue from offline channels crossed ₹ 5,000 million in Financial Year 2023

#### Awards and accreditations

Details of key awards and accreditations received are set out below:

Calendar Year	Name of the award
2019	Our Company won the Super Start Ups Asia award by Startup Asia
2019	Our Company won the Best Brands award for 'Mamaearth' by Economic Times
2020	Our Company won the 2020 BASES Breakthrough Innovations 2020 award by Nielsen
2020	Our Company was awarded the Great Place to Work (for December 2020- November 2021) by Great Places to Work
	Institute, India
2020	Our Company won the Times of India Most Valued Mother & Child Brands 2020 award for 'Mamaearth'
2020	Varun Alagh won the 40 Under 40 achievers award by Economic Times
2021	Our Company won the India's Most Admired Brand award by Prestigious Brands of Asia- BARC for 'Mamaearth'
2021	Our Company was awarded the Amazon Step Ace Award for 'Mamaearth' by Amazon
2021	Our Company was awarded the Top Woman Flipstar 2021 award for 'Mamaearth' by Flipkart
2021	Our Company was awarded the Great Place to Work (for November 2021 - December 2022) by Great Places to Work Institute, India

Calendar Year	Name of the award
2022	Our Company was awarded the Young Turks Start-up of the Year award by CNBC-TV18's India Business Leader Award 2022 for 'Mamaearth'
2022	Ghazal Alagh won the GQ's 30 Most Influential Young Indians of 2022 by GQ India
2022	Ghazal Alagh won the Economic Times x Femina Promising Women Leaders of India
2022	Our Company won the Amazon Seller Flex Champion 2022 for "Mamaearth"
2022	Our Company won the Economic Times Most Promising Brand 2022 award for "Mamaearth"
2022	Our Company won the FlipStars Award 2022 award for 'Mamaearth' as an assured seller from the Flipkart Seller Hub
2022	Our Promoter, Ghazal Alagh won the Dare to Dream Award 2022 – Woman Entrepreneur of the Year (North) by SAP, TV9Network
2022	Our Company won the 'Dare to Dream' Emerging Company of the Year (North) award by SAP, TV9Network
2022	Varun Alagh won the D2C Icons of India award by Shiprocket
2022	Our Company won the Grazia Most Loved Brands Awards, 2022 for "Mamaearth"
2022	Our Company was recognised by Burgundy Private Hurun for India's 500 most valuable companies for 'Mamaearth'
2022	Ghazal Alagh won the BW 40 Under 40 achievers award
2022	Our Company won the e4m Mobile Award for Promotion, at The Maddies, 2022
2022	Our Company won the e4m Mobile Award for In-App Advertising, at The Maddies, 2022
2022	Our Company won the 2022 Millennial brand award at the Pitch Top 50 Brands, an e4m initiative
2022	Our Company was awarded the Great Place to Work (for December 2022- December 2023) by Great Places to Work Institute, India
2022	Varun Alagh and Ghazal Alagh won the Tycoons of Tomorrow award by Forbes India, 2022 for Mamaearth
2022	Ghazal Alagh won an award at the Most Powerful Women Awards by Business Today, 2022
2022	Mamaearth Ubtan Face Wash won the Product of the Year for Category Face Wash at the Channelier FMCG Awards 2022 organised by Channelier India
2023	Our Company won the India's Most Trusted Baby Products Brand for Mamaearth in a study covering 8,000 bands across 16 cities pursuant to the India Study 2023 by the TRA's Brand Trust Report
2023	Our Company won an award at the Creative Effectiveness Awards India for Mamamearth: Shadi wala glow everyday in the category of Personal Care – Television by KANTAR, 2023
2023	Mamaearth won the D2C Brand of the Year at the E-Commerce and Digital Native Awards organised by ET Retail, 2023
2023	Our Company won the Emerging Brand in Baby Care for Mamaearth being voted as a customer favourite within the category at the Blinkit Brand Awards, 2023
2023	Our Company won the Emerging Brand in Personal Care, for Mamaearth being voted as a customer favourite within the category at the Blinkit Brand Awards, 2023
2023	Ghazal Alagh was awarded at Fortune India's Most Powerful Women in Business Awards organised by Fortune India
2023	Ghazal Alagh and Varun Alagh won the award for Founders of the Year by Entrepreneur India

#### **Corporate profile of our Company**

For our corporate profile including details of our business, profile, activities, services, market, growth, competition, technology, and managerial competence, see "*Risk Factors*", "*Our Business*", "*Our Management*" and "*Management's Discussion and Analysis of Financial Condition and Results of Operations*" and on pages 36, 154, 199 and 319, respectively.

## Time and cost overruns

There have been no time and cost over-runs in respect of our business operations.

#### Defaults or re-scheduling/ restructuring of borrowings

There have been no defaults or rescheduling/restructuring of borrowings with financial institutions/ banks in respect of our Company's borrowings.

### Significant financial and strategic partners

Our Company does not have any significant financial or strategic partners as on the date of this Red Herring Prospectus.

## Capacity/facility creation, location of outlets

For details regarding locations of our outlets, see "Our Business" on page 154.

#### Launch of key products or services, entry into new geographies or exit from existing markets

For details of key products or services launched by our Company, entry into new geographies or exit from existing markets, see "Our Business" and "- Major Events and Milestones of our Company" on pages 154 and 190, respectively.

# Details regarding material acquisitions or divestments of business/ undertakings, mergers, amalgamation, any revaluation of assets, etc. in the last 10 years

Our Company has not made any material acquisitions or divestments of business/ undertakings, mergers, amalgamation, any revaluation of assets, etc. in the last 10 years preceding the date of this Red Herring Prospectus, except the investment in the securities of our Subsidiaries:

Just4Kids: Our Company acquired 74.32% of the shareholding of Just4Kids in terms of the share purchase and share (i) subscription agreement dated December 22, 2021 ("Just4Kids SPSSA"), between our Company, Just4Kids, Vishal Gupta, Prashant Sinha and Mohamed Asif (collectively, "Founders"). The Founders, Just4Kids and our Company had also entered into a shareholders' agreement dated December 22, 2021 as amended by the amendment agreement dated June 24, 2022 providing for certain rights to the shareholders of Just4Kids. Subsequently, our Company acquired additional shares of the shareholding of Just4Kids amounting to 100% of the shareholding of Just4Kids in terms of the share purchase and share subscription agreement dated August 31, 2023 ("Just4Kids 2023 SPSSA"), between our Company, Just4Kids and the Founders, and the share purchase agreement dated August 31, 2023, between our Company, Just4Kids, the Founders and the employees of Just4Kids. As on the date of this Red Herring Prospectus, our Company holds 100% of the shareholding of Just4Kids (on a fully diluted basis). For further details regarding Just4Kids, its business and certain corporate information see, "Our Business", "Risk Factors – Our Subsidiaries which we have acquired in the past, including Just4Kids, BBlunt, B:Blunt Spratt and Fusion, have incurred losses for certain historical periods. There is no assurance that these entities will be profitable in the future", "Management's Discussion and Analysis of Financial Condition and Results of Operations" and "- Our Subsidiaries" on pages 154, 46, 319 and 193.

As on the date of this Red Herring Prospectus, the (i) Just4Kids SPSSA as amended by the agreement dated June 24, 2022 and (ii) the memorandum of understanding dated October 20, 2022 between Mohamed Asif, Vishal Gupta, Prashant Sinha to amend the Just4Kids SPSSA stands terminated. Accordingly, all associated special rights and terms and conditions are not subsisting currently.

(ii) Fusion: Our Company acquired 62.96% of the shareholding (on a fully diluted basis) of Fusion in terms of the share purchase and share subscription agreement dated February 17, 2022, entered into between our Company, Fusion, Aneesh Sheth, Ashit Sheth and other investors of Fusion. Our Company, Fusion and Aneesh Sheth have also entered into a shareholders' agreement dated February 17, 2022, providing for certain rights to the shareholders of Fusion. In terms of the first addendum dated August 11, 2022 to the shareholder's agreement dated February 17, 2022 entered amongst our Company, Aneesh Sheth and Fusion, the shareholding of our Company was revised from 62.96% (on a fully diluted basis) to 63.07% (on a fully diluted basis) considering net debt adjustments. Further, pursuant to the share purchase agreement dated October 20, 2022, our Company purchased additional 33.23% of equity shares of Fusion from Aneesh Sheth.

Pursuant to the board resolution dated December 9, 2022 passed by the board of directors of Fusion, the notional employee stock option pool which consisted of 72,282 options was extinguished and as on the date of this Red Herring Prospectus, our Company holds 100% of the share capital of Fusion on a fully diluted basis. For further details in relation to Fusion, it's the business operations and certain corporate information, see, "*Our Business*" and "-*Our Subsidiaries*" on pages 154 and 193.

As on the date of this Red Herring Prospectus, the Shareholders' agreements dated February 17, 2022 as amended by the addendum agreement dated August 11, 2022, and the share purchase agreement dated October 20, 2022 each entered between the Company, Fusion, Aneesh Sheth stands terminated. Accordingly, all associated special rights and terms and conditions are not subsisting currently.

(iii) BBlunt: Our Company acquired 100% of the equity shareholding of BBlunt in terms of the share purchase agreement entered amongst our Company, BBlunt, Ashoke Ashish Bhabani, Adhuna Bhabani, Avan Contractor, Godrej Consumer Products Limited and STRB Holdings ("Parties") and share subscription agreement entered amongst the Parties, each, dated February 14, 2022. For further details in relation to BBlunt, its business operations and certain corporate information see, "Our Business" and "-Our Subsidiaries" on pages 154 and 193. BBlunt had acquired 100% of the shareholding of B:Blunt-Spratt in terms of the share purchase agreement dated February 14, 2022, between BBlunt, BBlunt Spratt, Robert Spratt, Gauri Spratt and Shauna Spratt pursuant to which B:Blunt-Spratt is an indirect subsidiary of our Company. For further details, see "-Our Subsidiaries- Indirect Subsidiaries - B:Blunt-Spratt Hairdressing Private Limited" on page 196.

Our Company also entered into certain agreements with BBlunt and Godrej Consumer Products Limited in relation to rights associated with, and for the use of, "BBlunt" and related brand names and intellectual property including formulations, designs, packaging, labels and the associated goodwill associated of with such intellectual property for a consideration as prescribed in the respective agreement, which has been paid by our Company.

As on the date of this Red Herring Prospectus, the share purchase agreement and share subscription agreement entered amongst the Parties each, dated February 14, 2022, stands terminated. Accordingly, all associated special rights and terms and conditions are not subsisting currently.

#### **Our Holding Company**

As on the date of this Red Herring Prospectus, our Company does not have a holding company.

## **Our Subsidiaries**

As on the date of this Red Herring Prospectus, our Company does not have any joint venture.

Further, as on the date of this Red Herring Prospectus, our Company has five direct Subsidiaries and one indirect Subsidiary. The details of our Subsidiaries have been provided below:

#### **Direct Subsidiaries**

#### 1. Just4Kids Services Private Limited ("Just4Kids")

#### Corporate Information

Just4Kids was incorporated on June 3, 2010, as a private limited company under the Companies Act, 1956, pursuant to the certificate of incorporation issued by the RoC. Its registered office is situated at Plot no. 56, 2<sup>nd</sup> Floor, 'Indo Asia House' Institutional Area, Sector 44, Gurugram, Haryana 122 002, India. The CIN is U80302HR2010PTC107239. Our Company acquired Just4Kids pursuant to the Just4Kids SPSSA and the Just4Kids 2023 SPSSA. For further details see, "- *Details regarding material acquisitions or divestments of business/ undertakings, mergers, amalgamation, any revaluation of assets, etc. in the last 10 years*" on page 191.

#### Nature of Business

Just4Kids is engaged in the business of user generated, multilingual content platform that enables individuals to share their experiences with the larger community in textual or video content format. It currently supports content in 10 different languages - English, Hindi, Bengali, Marathi, Tamil, Telugu, Kannada, Malayalam, Gujarati and Punjabi.

#### Capital Structure

The authorised share capital of Just4Kids is ₹1,900,000 divided into (i) 100,000 equity shares having face values of ₹10 each; (ii) 20,000 0.1% series A compulsory convertible preference shares having face value of ₹10 each; (iii) 5,000 0.1% series B compulsory convertible preference shares having face value of ₹100 each; (iv) 20,000 series A1 compulsorily convertible preference shares having face value of ₹10 each; (ii) 17,838 0.1% series A compulsorily convertible preference shares of face value of ₹10 each; (ii) 17,838 0.1% series A compulsorily convertible preference shares of ₹10 each and (iii) 19,282 series A1 compulsorily convertible preference shares of ₹10 each and (iii) 19,282 series A1 compulsorily convertible preference shares of ₹10 each and (iii) 19,282 series A1 compulsorily convertible preference shares of ₹10.

#### Shareholding

The shareholding pattern of Just4Kids as on the date of this Red Herring Prospectus is set out below:

Name of the shareholder	No. of equity shares (including vested ESOPs)	No. of compulsory convertible preference shares	% of total issued and subscribed capital	% of total issued and subscribed capital (on a fully diluted basis)*
Our Company	58,991	-	61.32	99.94
	-	17,838 <sup>(1)</sup>	18.56	
	-	19,282 <sup>(2)</sup>	20.06	
Varun Alagh^	1	-	0.01	0.01
Pratiksha Agarwal^	1	-	0.01	0.01
Ghazal Alagh^	1	-	0.01	0.01
Raman Preet Sohi^	1	-	0.01	0.01
Mohit Shankar ^	1	-	0.01	0.01
Ankita Sharma^	1	-	0.01	0.01
Total	58,997	37,120		100.00

(1) Series A compulsory convertible preference shares having face value of  $\gtrless 10$  each

(2) Series A1 compulsory convertible preference shares having face value of  $\gtrless 10$  each

\* The percentage of the equity share capital on a fully diluted basis has been calculated on the basis of total equity shares held by a shareholder and such number of equity shares which will result upon conversion of any preference shares held by such shareholder and vested employee stock options schemes

*^ Holding as nominee of our Company* 

#### Accumulated profits or losses

As on the date of this Red Herring Prospectus, there are no accumulated profits or losses of Just4Kids that have not been accounted for or consolidated by our Company.

#### 2. Bhabani Blunt Hairdressing Private Limited ("BBlunt")

#### Corporate Information

BBlunt was incorporated on August 24, 2004 as a private limited company under the Companies Act, 1956, pursuant to the certificate of incorporation issued by the Registrar of Companies, Mumbai, Maharashtra. Its registered office is

situated at Ground Floor, Block No. 1, Kohinoor Building, 29, Hughes Road, Mumbai, 400 007, India. The CIN is U93020MH2004PTC148187. Our Company acquired BBlunt pursuant to the share purchase and subscription each dated February 14, 2022. For further details see, "- *Details regarding material acquisitions or divestments of business/ undertakings, mergers, amalgamation, any revaluation of assets, etc. in the last 10 years*" on page 191.

# Nature of Business

BBlunt is engaged in the business of professional hair care and styling segments. BBlunt seeks to replicate a salonlike experience for consumers at home by offering a wide range of products including shampoos, conditioners, hair serums, hair color, heat protection mist, and hair sprays.

# Capital Structure

The authorised share capital of BBlunt is ₹500,000 divided into divided into 50,000 Equity shares of ₹10 each and its issued, subscribed and paid-up equity share capital is ₹235,210 divided into 23,521 equity shares of ₹10 each.

# Shareholding

The shareholding pattern of BBlunt as on the date of this Red Herring Prospectus is set out below:

Name of the shareholder	No. of equity shares of ₹ 10 each	% of total issued and subscribed capital
Our Company	235,204	99.94
Varun Alagh*	1	0.01
Pratiksha Agarwal*	1	0.01
Ghazal Alagh*	1	0.01
Raman Preet Sohi*	1	0.01
Mohit Shankar Srivastava*	1	0.01
Ankita Sharma*	1	0.01
Total	235,210	100.00

\*Holding as nominee of our Company

#### Accumulated profits or losses

As on the date of this Red Herring Prospectus, there are no accumulated profits or losses of BBlunt that have not been accounted for or consolidated by our Company.

# 3. Fusion Cosmeceutics Private Limited ("Fusion")

#### Corporate Information

Fusion was incorporated on June 30, 2003 as a private limited company under the Companies Act, 1956. Its registered office is situated at 106, Maker Bhavan, No. 3, New Marine Lines, Mumbai 400 020, India. The CIN is U24230MH2003PTC141101. Our Company acquired Fusion pursuant to the share purchase and share subscription agreement dated February 17, 2022 and October 20, 2022. For further details see "Details regarding material acquisitions or divestments of business/ undertakings, mergers, amalgamation, any revaluation of assets, etc. in the last 10 years" on page 191

#### Nature of Business

Fusion is engaged in the business of manufacturing cosmetic, hair & skin product, health, home & beauty care products, vitamins, medicines, ointments, capsules, tablets, and related products and by products.

#### Capital Structure

The authorized share capital of Fusion is ₹20,510,000 divided into (i) 1,165,000 equity shares of face value of ₹10 each; (ii) 886,000 compulsory convertible preference shares of face value ₹10 each and its issued, subscribed and paid up share capital is ₹18,851,480 divided into (i) 1,000,045 equity shares of face value of ₹10 each; (ii) 885,103 compulsory convertible preference shares of face value ₹10 each.

#### Shareholding

The shareholding pattern of Fusion as on the date of this Red Herring Prospectus is set out below:

Name of the shareholder	No. of equity shares of ₹10 each	No. of preference shares of ₹10 each	% of total issued and subscribed capital (on a fully diluted basis)
Our Company	1,000,039	885,103	99.99
Varun Alagh*	1	-	0.01
Pratiksha Agarwal*	1	-	0.01

Name of the shareholder	No. of equity shares of ₹10 each	No. of preference shares of ₹10 each	% of total issued and subscribed capital (on a fully diluted basis)
Ghazal Alagh*	1	-	0.01
Raman Preet Sohi*	1	-	0.01
Mohit Shankar*	1	-	0.01
Ankita Sharma*	1	-	0.01
Total	1,000,045	885,103	100.00

\*Holding as nominee of our Company

#### Accumulated profits or losses

As on the date of this Red Herring Prospectus, there are no accumulated profits or losses of Fusion that have not been accounted for or consolidated by our Company.

#### 4. PT Honasa Consumer Indonesia ("Honasa Indonesia")

# Corporate Information

Honasa Indonesia was incorporated on February 18, 2022. Its registered office is situated at Sahid Sudirman Center, 11th Floor, Suite A, Jalan Jenderal Sudirman No. Kav. 86, Desa/ Kelurahan Karet Tengsin, Kec. Tanah Abang, Kota Adm. Jakarta Pusat, Provinsi DKI Jakarta, Kode Pos: 10220. The business identification number of Honasa Indonesia is 1802220058896.

#### Nature of Business

Honasa Indonesia is engaged in the trading of beauty and personal care products, cosmetics products, hair care products and which includes carrying on all activities as are related or ancillary thereto.

#### Capital Structure

The authorized share capital of Honasa Indonesia is IDR 10,001,000,000, divided into 10,001 shares, each share has a nominal value of IDR 1,000,000.

#### Shareholding

The shareholding pattern of Honasa Indonesia as on the date of this Red Herring Prospectus is set out below:

Name of the shareholder	No. of equity shares/ compulsory convertible preference shares	% of total issued and subscribed capital
Our Company	9,991	99.90
Varun Alagh (holding as nominee of our Company)	10	0.10
Total	10,001	100.00

#### Accumulated profits or losses

As on the date of this Red Herring Prospectus, there are no accumulated profits or losses of Honasa Indonesia that have not been accounted for or consolidated by our Company.

# 5. Honasa Consumer General Trading LLC ("Honasa General Trading")

#### Corporate Information

Honasa General Trading was incorporated and received its commercial license on June 23, 2022 as a limited liability company. Its registered office is situated at Trade Center -1, Office No. 1403 - 08, Bur Dubai, owned by galleria, Investments LLC, Dubai, United Arab Emirates.

#### Nature of Business

Honasa General Trading is engaged in the business of trading of beauty and personal care products, cosmetics products, hair care products and, which includes carrying on all activities as are related or ancillary thereto.

#### Capital Structure

The authorized share capital of Honasa General Trading is AED 100,000 divided into 1,000 shares of AED 100 each and its issued, subscribed and paid up AED 100,000 divided into 1,000 shares of AED 100 each.

#### Shareholding

The shareholding pattern of Honasa General Trading as on the date of this Red Herring Prospectus is set out below:

Name of the shareholder	No. of equity shares/ compulsory convertible preference shares	% of total issued and subscribed capital
Our Company	1,000	100.00
Total	1,000	100.00

#### Accumulated profits or losses

As on the date of this Red Herring Prospectus, there are no accumulated profits or losses of Honasa General Trading that have not been accounted for or consolidated by our Company.

#### **Indirect Subsidiaries**

# 1. **B:Blunt-Spratt Hairdressing Private Limited ("B:Blunt Spratt")**

#### Corporate Information

B:Blunt Spratt was incorporated on April 26, 2011 as a private limited company under the Companies Act, 1956, pursuant to the certificate of incorporation issued by the Registrar of Companies, Karnataka at Bangalore. Its registered office is situated at Spratt, Ground Floor, Marielle Apartments, Corp. No. 3, 3/1, 3/2, Magrath Road, Bangalore, 560025, Karnataka, India. The CIN is U93000KA2011PTC058323.

#### Nature of Business

B:Blunt Spratt is engaged in the business of running beauty parlours, hair cutting salons to provide specialized training and education in hair cutting, beauty parlours and other related activities and, carry on the business of dealers in merchandise, consumer durables, semi-durables, consumer products and products related to hair, head, beauty salons/parlours and hair cutting salons.

#### Capital Structure

The authorized share capital of B:Blunt Spratt is ₹12,000,000 divided into 120,000 equity shares of ₹100 each and its issued, subscribed and paid up equity share capital is ₹11,000,000 divided into 110,000 shares of ₹100 each.

#### Shareholding

The shareholding pattern as on the date of this Red Herring Prospectus is set out below:

Name of the shareholder	No. of Equity Shares/ compulsory convertible preference shares	% of total issued and subscribed capital
BBlunt	109,994	99.94
Varun Alagh*	1	0.01
Pratiksha Agarwal*	1	0.01
Ghazal Alagh*	1	0.01
Raman Preet Sohi*	1	0.01
Mohit Shankar Srivastava*	1	0.01
Ankita Sharma*	1	0.01
Total	110,000	100.00

\*Holding as nominee of BBlunt

#### Accumulated profits or losses

As on the date of this Red Herring Prospectus, there are no accumulated profits or losses of B:Blunt Spratt that have not been accounted for or consolidated by our Company.

#### Shareholders' agreements and other agreements

Shareholder's Agreement dated December 16, 2021 entered into between and amongst the Company, the Promoters, Suhail Sameer, Fireside Ventures Trust, Sofina, Fireside Ventures Fund, Peak XV, Sequoia Capital, Stellaris, Kunal Bahl, Rohit Kumar Bansal, Rishabh Harsh Mariwala and Evolvence India Fund III Ltd ("Parties") (the "December 2021 SHA") as amended pursuant to the amendment agreement dated February 4, 2022, read with the waiver letter dated March 31, 2022, executed amongst the shareholders formally documenting the agreement amongst all the Shareholders on April 1, 2021 for waiver of the buy-back obligation of the Company, executed amongst the Parties, as amended pursuant to the SHA Amendment Agreement 15, 2022, as further amended by the 2023 SHA Amendment Agreement

The SHA sets out the rights and obligations of the parties thereto in relation to their respective shareholding in the Company and other rights including governance and management of the Company and matters in connection therewith, in supersession of the November 2016 SHA, August 2017 SHA, August 2018 SHA, December 2019 SHA and July 2021 SHA.

Under the SHA, Peak XV and Sequoia Capital, Fireside Ventures Fund, Sofina and Stellaris ("**Principal Investors**") have a right to appoint one nominee director each on the Board, till such investors hold at least 6% of the share capital of our Company (on a fully diluted basis)("**Threshold Shareholding**"). The Promoters have a right to appoint two nominee Directors, till such time the collective shareholding of the Promoters is at least equal to the Threshold Shareholding. Each of the Class A NCCCPS, Class B NCCCPS, Class C NCCCPS, Class D NCCCPS, Class E NCCCPS and Class F NCCCPS investors have a right to appoint an observer on the Board, till such time the shareholding of such investor is at least equal to the Threshold Shareholding.

The Principal Investors also have affirmative voting rights on certain matters, including for any amendments to our Company's or our Subsidiary's memorandum or articles of association, change in the size or composition of the board of directors or respective ESOP pools. The Principal Investors also have pre-emptive and anti-dilution rights, as well as rights of first refusal on the shares of the Promoters or Shareholders other than the Principal Investors, Evolvence India Fund III Ltd and Evolvence India Coinvest PCC, invested through its Cell E, Kunal Bahl, Rohit Kumar Bansal and Rishabh Harsh Mariwala, rights of first offer on the shares of Kunal Bahl, Rohit Kumar Bansal, Rishabh Harsh Mariwala and Evolvence India Fund III Ltd and Evolvence India Coinvest PCC, invested through its Cell E; as well as certain tag-along and drag along rights. Further, the Qualifying Investors (i.e. (i) such investors that, together with their respective affiliates, hold or (ii) Kunal Bahl and Rohit Kumar, if collectively, hold, at least 3% of the total paid up share capital of the Company determined on a fully diluted basis) also have information rights such as to receive inter alia management information system of the Company, audited financial statements, etc.

In terms of the December 2021 SHA, the NCCCPS were to convert into Equity Shares at any time at the option of the holder of the NCCCPS. The NCCCPS were subject to automatic conversion on occurrence of inter alia, (i) an exit event, as defined in the December 2021 SHA, (ii) one day prior to the expiry of 20 years from the closing date, as defined in the December 2021 SHA, or (iii) in connection with an initial public offering, prior to the filing of the updated draft red herring prospectus by our Company with the competent authority or at such later date as prescribed or permitted under applicable law. As on the date of the RHP, all the outstanding NCCCPS have been converted to Equity Shares. For further details see "*Capital Structure - Notes to the Capital Structure - Share Capital History of our Company - (b) Preference Share capital*" on page 90.

Under the terms of the SHA, as amended by the SHA Amendment Agreement and the 2023 SHA Amendment Agreement the Company and the Promoters have agreed to indemnify the Investors (as defined in the SHA) and their respective nominee directors (past or present) and/or observers in such respective capacities against, including but not limited to, (i) contravention of any applicable law by the Company, (ii) any acts, omissions or conduct by the Company, the Promoters or their employees or agents as a result of which the nominee directors or observers are made a party to or otherwise incur any loss pursuant to any action, suit, claim or proceeding, or any action or failure to act by the nominee director or observer at the request of or with the consent of the Company or any of the Promoters, (iii) any damages arising out of or relating to any misstatements and omissions of the Company in any registration statement, offering document or preliminary offering document, and like violations of applicable securities laws by the Company or any other error or omission of the Company in connection with a public offering, other than with respect to information provided by such Investor in writing expressly for inclusion therein, and (iv) in accordance with the terms of the respective share subscription agreements. Any such indemnification obligations shall be subject to and limited to the extent permissible under Applicable Laws, and subject to there being no direction, order or communication to the contrary from the SEBI, the Stock Exchanges or any other regulatory authority, and the Promoters shall not have any indemnity obligations towards such persons upon the consummation of the IPO.

In accordance with the terms of the SHA Amendment Agreement and the 2023 SHA Amendment Agreement, the SHA shall stand terminated automatically without any action undertaken by the parties, upon the consummation of the Offer i.e. the date of receipt of final listing and trading approvals from the Stock Exchanges for commencement of listing and trading of the Equity Shares, except for certain clauses relating to the indemnification (in accordance with the terms of the respective share subscription agreements), confidentiality, costs and governing law and dispute resolution that will continue to survive such termination.

The SHA Amendment Agreement and the 2023 SHA Amendment Agreement will stand automatically terminated on the earlier of: (a) December 31, 2024, or such extended cut-off date for the IPO as may be mutually agreed in writing among the Parties, if the consummation of the IPO has not happened by such date; (ii) such date till which the observations of the SEBI on this Red Herring Prospectus are valid; and (iii) the date on which the Board decides not to undertake the Offer or to withdraw any offer document filed in respect of the Offer, including this Red Herring Prospectus ("Long Stop Date"). In view of the Shareholders Agreement, as amended, in case the Offer is not consummated prior to the Long Stop Date, our Company shall take all necessary steps and perform all necessary actions, as may be required, including an amendment to the Articles of Association to reinstate them to form, content and manner reflecting the terms of the SHA, as amended.

Following the consummation of the Offer, and subject to Applicable Law and approval of the Shareholders by way of a special resolution in the first general meeting convened after the consummation of the IPO and the periodic approval of the Shareholders, at such intervals as may be prescribed under applicable laws, including regulation 31(b) of the SEBI Listing Regulations, (i) Peak XV and Sequoia Capital (acting independently but taken together) shall be entitled to nominate one non-executive nominee director on the Board till such time as its shareholding, along with its affiliates holding securities of our

Company, is at least 10% of the share capital of our Company on a fully diluted basis, and (ii) our Promoters shall, till such time that they continue to be promoters of our Company, as defined under the SEBI ICDR Regulations, have the right to (a) nominate two directors to the Board; and (c) appoint a person or nominate themselves as the chairman of the Board (however, such chairman shall not have a casting vote).

In terms of the SHA Amendment Agreement, certain waivers have been granted by the relevant shareholders until the Long Stop Date in respect of rights of first refusal, tag-along and other rights associated with listing of the securities of our Company, information rights, as well as obligations of our Company to obtain prior consent from relevant shareholders and procedural requirements for proceedings of the Board and shareholder meetings, to the extent of actions and matters required for the facilitation of the IPO.

Pursuant to the 2023 SHA Amendment Agreement, the Parties have amended the December 2021 SHA and the SHA Amendment Agreement in order to effectuate changes pertaining to the applicable legal and regulatory requirements in relation to *inter alia* nomination rights to facilitate the IPO. The relevant Shareholders have also granted certain waivers in terms of the 2023 SHA Amendment Agreement, *inter alia* confidentiality with respect to the 2023 SHA Amendment Agreement until the Long Stop Date.

As on the date of this Red Herring Prospectus, Ishaan Mittal is the non-executive nominee director representing Peak XV and Sequoia Capital on the Board of our Company. For further details, see "*Our Management*" on page 199. Set forth below are details of the observers appointed in the past by the respective Shareholders:

1. Sofina Ventures S.A Yana Kachurina	
2. Stellaris Ventures Partner India I Rahul Chowdhri*	
3. Fireside Ventures Investment Fund – I Vettakkorumakankav Siva Subram	naniam Sita^

<sup>\*</sup>*Rahul Chowdhri resigned as director of our Company on June 8, 2022* 

<sup>^</sup> Vettakkorumakankav Siva Subramaniam Sita resigned as director of our Company on October 20, 2022

As on the date of this Red Herring Prospectus, none of our Shareholders have appointed any observers to the Board of our Company.

#### Other material agreements

Except as disclosed above under "- *Shareholder's Agreements and other Agreements*" and "- *Details regarding material acquisitions or divestments of business/ undertakings, mergers, amalgamation, any revaluation of assets, etc. in the last 10 years*" on pages 196 and 191, our Company has not entered into any material agreement with strategic partners or financial partners, to the extent applicable, other than in the ordinary course of business.

#### Details of guarantees given to third parties by our Promoters who are participating in the Offer for Sale

Our Promoters have not given any guarantee to a third party.

# Agreements with Key Managerial Personnel, Senior Management Personnel, Directors, Promoters, or any other employee

Except the ESOP Schemes, our Key Managerial Personnel, Senior Management Personnel, Directors, Promoters, or any other employee have not entered into any agreement with the any shareholder or any third party with regard to compensation or profit sharing in connection with dealings in the securities of our Company. For further details, see "*Capital Structure – 25. Employee Stock Options Scheme of our Company – a. ESOP 2018*" and "*Capital Structure – 25. Employee Stock Options Scheme of our Company – a. ESOP 2018*" and "*Capital Structure – 25. Employee Stock Options Scheme of our Company – b. ESOP 2021*" on pages 101 and 105.

We confirm that, other than as disclosed in this RHP, there are no other inter-se agreements or arrangements, shareholder agreements, deeds of assignment, acquisition agreements, agreements of like nature, and clauses or covenants which are material and which need to be disclosed in terms of the SEBI ICDR Regulations, and that there are no other clauses or covenants which are adverse or pre-judicial to the interest of the minority or public shareholders.

# **OUR MANAGEMENT**

In terms of the Articles of Association, our Company can have a maximum of 15 directors. As on the date of this Red Herring Prospectus, our Board has six directors comprising of two Whole-time Directors, one Non-Executive Director and three Independent Directors, including one woman Independent Director.

Details regarding our Board as on the date of this Red Herring Prospectus are set forth below:

S. No.	Name, designation, period, term of directorship, term, address, occupation, date of birth, DIN and age	Other directorships
1.	<ul> <li>Varun Alagh</li> <li>Designation: Chairman, Whole-time Director and Chief Executive Officer</li> <li>Period of Directorship: Director since September 16, 2016</li> <li>Term: Liable to retire by rotation</li> <li>Address: H. No. 2904, Sector 46, Gurgaon 122 003, Haryana, India</li> <li>Occupation: Business</li> <li>Date of Birth: February 1, 1984</li> <li>DIN: 07597289</li> <li>Age: 39 years</li> </ul>	<ul> <li>B:Blunt-Spratt Hairdressing Private Limited;</li> <li>Bhabani Blunt Hair Dressing Private Limited;</li> <li>Fusion Cosmeceutics Private Limited; and</li> <li>Just4Kids Services Private Limited.</li> </ul>
2.	Ghazal AlaghDesignation: Whole-time Director and Chief Innovation OfficerPeriod of Directorship: Director since September 16, 2016Term: Liable to retire by rotationAddress: H. No. 2904, Sector 46, Gurgaon 122 003, Haryana, IndiaOccupation: BusinessDate of Birth: September 22, 1988DIN: 07608292Age: 35 years	<ul> <li>B:Blunt-Spratt Hairdressing Private Limited;</li> <li>Bhabani Blunt Hair Dressing Private Limited;</li> <li>Fusion Cosmeceutics Private Limited; and</li> <li>Just4Kids Services Private Limited;</li> </ul>
3.	Ishaan Mittal Designation: Non-Executive Director <sup>(1)</sup> Period of Directorship: Director since January 3, 2020 Term: With effect from January 3, 2020, until such nomination is revoked by Peak XV and Sequoia Capital Address: D 502, Pearl Gateway Tower Sector, 44, Noida, Gautam Budh Nagar, Noida, 201 301, Uttar Pradesh, India Occupation: Service Date of Birth: December 23, 1987 DIN: 07948671 Age: 35 years	<ul> <li>Finova Capital Private Limited; and</li> <li>Girnar Software Private Limited.</li> </ul>
4.	Vivek Gambhir Designation: Independent Director Period of Directorship: Director since March 24, 2021	<ul> <li>HOB Ventures Private Limited;</li> <li>Imagine Marketing Limited;</li> <li>Kaha Technologies Private Limited;</li> </ul>

S. No.	Name, designation, period, term of directorship, term, address, occupation, date of birth, DIN and age		Other directorships
	<ul> <li>Term: With effect from March 24, 2021 for a period of five years</li> <li>Address: D-84, Malcha Marg, Chanakyapuri, New Delhi 110 021, Delhi, India</li> <li>Occupation: Salaried executive</li> <li>Date of Birth: November 27, 1968</li> <li>DIN: 06527810</li> <li>Age: 54 years</li> </ul>	•	Metropolis Healthcare Limited; Samast Technologies Private Limited; and Harvard Business School Club of India
5.	<ul> <li>Subramaniam Somasundaram</li> <li>Designation: Independent Director</li> <li>Period of Directorship: Director since February 11, 2022</li> <li>Term: With effect from February 11, 2022 for a period of five years</li> <li>Address: H-46, Chaithanya Smaran, Whitefield Hoskote Main Road, Kadugodi Post, Bengaluru 560 067, Karnataka, India</li> <li>Occupation: Service</li> <li>Date of Birth: November 28, 1960</li> <li>DIN: 01494407</li> <li>Age: 62 years</li> </ul>	• • • •	API Holdings Limited; Avanti Finance Private Limited; Teamlease Services Limited; Titan Commodity Trading Limited; Landmark Retail FZE, Dubai; and United Breweries Limited
6.	Namita Gupta         Designation: Independent Director         Period of Directorship: Director since June 8, 2022         Term: With effect from June 8, 2022 for a period of five years         Address: E-71, Phase 5, DLF Belaire, Golf Course Road Gurgaon,         Sikanderpur Ghosi, (68), Dlf Qe, Farukhnagar, Gurgaon , Haryana 122 002,         India         Occupation: Business         Date of Birth: July 19, 1978         DIN: 07337772         Age: 45 years         minee of Peak XV and Sequoia Capital		Airveda Technologies Private Limited; and Zomato Limited

#### **Brief Biographies of Directors**

Varun Alagh is one of the Promoters of our Company. He is the Chairman, Whole-time Director and the Chief Executive Officer of our Company. He holds a bachelor's degree of engineering (electrical) from the University of Delhi, Delhi and a post-graduate diploma in business management from XLRI, Jamshedpur. He has been associated with our Company as a promoter and a director since September 16, 2016. Previously, he has worked with corporations such as Hindustan Lever Limited, Diageo India Private Limited for over a year and Coca-Cola India Private Limited.

Ghazal Alagh is one of the Promoters of our Company. She is a Whole-time Director and the Chief Innovation Officer of our Company. She holds a bachelor's degree of computer applications from Panjab University, Chandigarh and a certification in software engineering from the academic council of the NIIT Academy, New Delhi. She has been associated with our Company as a promoter and director since September 16, 2016.

Ishaan Mittal is a Non-Executive Director of our Company and a nominee of Peak XV and Sequoia Capital on our Board. He holds a bachelor's degree of technology in mechanical engineering from the Indian Institute of Technology, Delhi and a master's degree in business administration from Harvard University, Commonwealth of Massachusetts. He has been associated with our Company as a director since January 3, 2020. Previously, he has worked with the Boston Consulting Group (India) Private Limited for a period of over a year and is working with Peak XV Partners Advisors India LLP (formerly, Sequoia Capital India LLP) for a period of over eight years where he is currently working as "Managing Director".

**Vivek Gambhir** is an Independent Director of our Company. He holds a bachelor's degree in arts and a bachelor's degree of science from the Lafayette College, Pennsylvania. Further, he holds a master's degree in business administration from Harvard Business School, Commonwealth of Massachusetts. He has been associated with our Company as a director since March 24, 2021. Previously, he has worked with Bain & Company India Private Limited for a period of over 11 years where he was last associated as "Partner", and with Godrej Consumer Products Limited for a period of over 11 years where he was last associated as "Whole-time Director". He has previously been the co-chair of the Confederation of Indian Industry, National FMCG Committee and served as the president of the Harvard Business School Club of India.

**Subramaniam Somasundaram** is an Independent Director of our Company. He holds a bachelor's degree of commerce from University of Madras, Madras and is a chartered accountant and cost accountant. Previously, he was the chief financial officer for Titan Company Limited for a decade. Currently he is also an Independent Director on the boards of Teamlease Services Limited, Avanti Finance Private Limited, API Holdings Limited, Landmark Retail FZE (Dubai) and Innoviti Technologies Private Limited. He has worked in the telecom industry for over 11 years as well, as the chief financial officer for BPL Mobile group and chief executive officer for BPL Mobile operations in Mumbai and chief financial officer of the telecom vertical in Essar group. He has also worked earlier in his career with I.T.C Limited, V.S.T Industries Limited in India and Mannai Corporation Limited, Qatar.

Namita Gupta is as Independent Director of our Company. She holds a master's degree of technology in mathematics and computing from the Indian Institute of Technology, Delhi. She has been associated with our Company as a director since June 8, 2022. Previously, she has worked with Microsoft Corporation. She has also worked with Facebook Inc. for a period of over five years where she was last associated as "Partner Engineer". Further, she is also serving as an independent director on the board of directors at Zomato Limited since March 1, 2021 and is the founder and currently on the board of directors of Airveda Technologies Private Limited.

#### **Relationship between our Directors**

Except for Ghazal Alagh and Varun Alagh who are spouses, none of our Directors are related to each other.

#### Confirmations

None of our Directors is or was a director of any listed company during the five years immediately preceding the date of this Red Herring Prospectus, whose shares have been or were suspended from being traded on any stock exchange during the term of their directorship in such company.

None of our Directors is or was a director of any listed company which has been or was delisted from any stock exchange during the term of their directorship in such company.

None of our Directors have been identified as Wilful Defaulters or Fraudulent Borrower by any bank or financial institution or consortium, in accordance with the applicable guidelines issued by the Reserve Bank of India.

No consideration in cash or shares or otherwise has been paid or agreed to be paid to any of our Directors or to the firms or companies in which they are interested as members by any person either to induce them to become or to help them qualify as a Director, or otherwise for services rendered by them or by the firm or company in which they are interested, in connection with the promotion or formation of our Company

None of our Directors have any interest in any property acquired or proposed to be acquired of the Company or by the Company or in any transaction by our Company for acquisition of land, construction of building or supply of machinery.

#### Terms of appointment of our Directors

#### Varun Alagh

Varun Alagh was one of the first directors of our Company. He was subsequently appointed as the Whole-time Director of our Company for a period of five years beginning from January 1, 2020, pursuant to board resolution dated November 15, 2019 and shareholders resolution dated December 16, 2019.

Further, pursuant to a resolution dated December 15, 2022 passed by our Board and a resolution dated December 17, 2022 passed by the Shareholders and employment agreement dated December 22, 2022 ("**Employment Agreement 1**") entered between Company and Varun Alagh, the terms of his remuneration and appointment have been set out in accordance with the provisions of sections 196, 197 and 203 read with Schedule V of the Companies Act and Companies (Appointment and Remuneration of Managerial Personnel) Rules, 2014. Details of the remuneration payable to Varun Alagh with effect from April 1, 2023 are provided below:

Particulars	Remuneration	
Fixed Salary	₹ 20,000,000	
Variable pay	As evaluated by the Board or its relevant committees based on the annual performance of the organization subject to the overall ceiling of 100% of fixed pay or 2% of Profit Before Tax (whichever is lower)	
Statutory Benefits	(i) Provident fund as per the Company Policies and applicable Law;	
	(ii) Gratuity as per Company Policies; and	
	(iii) All other statutory benefits the Employee is entitled to under applicable Law.	
Other Benefits	(i) Benefits as applicable to the Employee under the Company Policies.	

In terms of the Employment Agreement 1, Varun Alagh is entitled to cash payment equivalent to his last drawn fixed pay for 12 months, upon termination of employment 'as a good leaver'.

# Ghazal Alagh

Ghazal Alagh was one of the first directors of our Company. She was subsequently appointed as the Whole-time Director of our Company for a period of five years beginning from January 1, 2020, pursuant to a board resolution dated November 15, 2019 and shareholders resolution dated December 16, 2019.

Further, pursuant to a resolution dated December 15, 2022 passed by our Board and a resolution dated December 17, 2022 passed by the Shareholders and employment agreement dated December 22, 2022 ("**Employment Agreement 2**") entered between Company and Ghazal Alagh the terms of her remuneration and appointment have been set out in accordance with the provisions of sections 196, 197 and 203 read with Schedule V of the Companies Act and Companies (Appointment and Remuneration of Managerial Personnel) Rules, 2014. Details of the remuneration payable to Ghazal Alagh with effect from April 1, 2023 are provided below:

Particulars	Remuneration	
Fixed Salary	₹ 14,400,000	
Variable pay	As evaluated by the Board or its relevant committees based on the annua performance subject to the overall ceiling of 100% of fixed pay	
Statutory Benefits	(i) Provident fund as per the Company Policies and applicable Law;	
	(ii) Gratuity as per Company Policies; and	
	(iii) All other statutory benefits the Employee is entitled to under applicable Law.	
Other Benefits	(i) Benefits as applicable to the Employee under the Company Policies.	

In terms of the Employment Agreement 2, Ghazal Alagh is entitled to cash payment equivalent to her last drawn fixed pay for 12 months, upon termination of employment 'as a good leaver'.

#### **Remuneration to our Whole-time Directors**

Details of the remuneration paid to our Whole-time Directors in Financial Year 2023 are set forth below:

S. No.	Name of Whole-time Directors	Remuneration <sup>*</sup> (in ₹ million)
1.	Varun Alagh	14.98
2.	Ghazal Alagh	9.98
* The remuneration does not include provision made for gratuity and leave henefits as they are determined on an actuarial basis for the Group		

The remuneration does not include provision made for gratuity and leave benefits as they are determined on an actuarial basis for the Group.

#### **Remuneration to our non-executive Directors**

#### Non- Executive Directors

Pursuant to the resolution dated June 8, 2022 passed by our Board, with effect from April 1, 2022 for a period of five years, the Non-Executive Directors and Independent Directors are entitled to receive an annual commission which shall not exceed 1%

of the net profits of the Company, subject to a maximum aggregate amount of ₹ 10 million. Except for the remuneration paid to our Independent Directors, no remuneration was paid to our Non-Executive Directors in the Financial Year 2023.

# **Independent Directors**

Pursuant to the resolution dated June 8, 2022 passed by our Board with effect from April 1, 2022 for a period of five years, the Independent Directors are entitled to receive a sitting fee of  $\gtrless$  100,000 for attending each meeting of our Board and various committees of the Board and commission as described above in "- *Remuneration to our non- executive Directors – Non-Executive Directors*" on page 202.

Details of remuneration paid to our Independent Directors in the Financial Year 2023 are set forth below:

				(in ₹ million)
S. No.	Name of Non-Executive Director	Sitting fees	Commission	Total remuneration
1.	Vivek Gambhir	0.10	1.40	1.41
2.	Subramaniam Somasundaram	0.10	1.50	1.51
3.	Namita Gupta	0.10	2.30	2.31

There is no contingent or deferred compensation payable to any of our Directors which accrued in Fiscal 2023.

# Remuneration paid to our Directors by our Subsidiaries

As on the date of this Red Herring Prospectus, none of our Directors are entitled to remuneration from our Subsidiaries. Further, none of our Directors received any remuneration from our Subsidiaries in Financial Year 2023 and no contingent or deferred compensation payable to any of our Directors by our Subsidiaries accrued in Financial Year 2023.

Our Company does not have any associate company.

#### Arrangement or understanding with major Shareholders, customers, suppliers or others

Other than Ishaan Mittal, who is nominated by Peak XV and Sequoia Capital to our Board under the terms of the SHA, there is no arrangement or understanding with the major shareholders, customers, suppliers or others, pursuant to which any of our Directors has been appointed on the Board. For further details on nomination rights to our Board of Directors, see "*History and Certain Corporate Matters - Shareholders' Agreements and Other Agreements*" on page 196.

#### Service Contracts with Directors

For details, see "- Terms of appointment of our Directors" on page 201.

#### Bonus or profit-sharing plan for Directors

Except for the variable pay payable to Varun Alagh and Ghazal Alagh as part of their employment agreements and pursuant to resolution passed by our Board in its meeting held on December 15, 2022, our Company does not have any bonus or profit-sharing plan for Directors.

#### Shareholding of Directors in our Company

As per our Articles of Association, our Directors are not required to hold any qualification shares.

As on the date of this Red Herring Prospectus, none of our Directors hold any Equity Shares, except as disclosed below:

S. No.	Name	No. of Equity Shares	Percentage of the pre-Offer equity share capital (%)	Percentage of the pre-Offer equity share capital on a fully diluted basis (%)
1.	Varun Alagh	106,737,150	34.38	34.13
2.	Ghazal Alagh	10,064,700	3.24	3.22
Total		116,801,850	37.62	37.35

#### **Interests of Directors**

Our Directors may be deemed to be interested to the extent of the remuneration (including sitting fees, as applicable) and reimbursement of expenses, payable to them by our Company under our Articles of Association and their terms of appointment, and to the extent of remuneration paid to them for services rendered as an officer or employee of our Company. For details, see *"-Terms of appointment of our Directors"* on page 201.

Except Varun Alagh and Ghazal Alagh, who are the promoters of our Company, none of our Directors have any interests in the promotion or formation of our Company.

The Directors may also be regarded as interested in the Equity Shares that may be subscribed by or allotted to their relatives and companies, firms and trusts, in which they are interested as directors, proprietors, members, partners, trustees and promoters, pursuant to this Offer.

No consideration in cash or shares or otherwise has been paid or agreed to be paid to any of our Directors or to the firms or companies in which any of our Directors are interested as members, by any person, either to induce him to become, or to qualify him as, as a Director, or otherwise for services rendered by our Directors or by the firm or company in which they are interested as members, in connection with the promotion or formation of our Company.

No loans have been availed by our Directors from our Company.

#### Changes in our Board in the last three years

Details of the changes in our Board in the last three years are set forth below:

Name	Date of Change	Reason for change in board	
Vettakkorumakankav Siva	October 20, 2022	Resigned as Non-Executive Nominee Director on behalf of Fireside Venture	
Subramaniam Sita		Fund in order to ensure compliance with the board composition requirements	
		under SEBI Listing Regulations	
Namita Gupta	September 30, 2022	Regularised as Independent Director	
Subramaniam Somasundaram	September 30, 2022	Regularised as Independent Director	
Namita Gupta	June 8, 2022	Appointment as Additional Director (Non-Executive, Independent)	
Rahul Chowdhri	June 8, 2022	Resigned as Non-Executive Nominee Director on behalf of Stellaris in order	
		to ensure compliance with the board composition requirements under SEBI	
		Listing Regulations	
Subramaniam Somasundaram	February 11, 2022	Appointment as Additional Director (Non-Executive, Independent)	
Vivek Gambhir	March 24, 2021	Appointment as Independent Director	

#### Borrowing powers of the Board

Pursuant to our Articles of Association, our Board may from time to time, at its discretion, raise or borrow funds or any sums of money for and on behalf of our Company from our Shareholders or from other persons, companies or banks, subject to applicable provisions of the Companies Act.

#### **Corporate Governance**

The provisions relating to corporate governance prescribed under the SEBI Listing Regulations will be applicable to us immediately upon listing of the Equity Shares on the Stock Exchanges. We are in compliance with the requirements of corporate governance with respect to composition of Board and constitution of the committees of the Board, including the audit committee, stakeholders relationship committee, nomination and remuneration committee, corporate social responsibility committee and risk management committee by our Company and formulation and adoption of policies, as prescribed under the SEBI Listing Regulations.

Our Board has been constituted in compliance with the Companies Act, the SEBI Listing Regulations. The Board of Directors function either as a full board, or through various committees constituted to oversee specific operational areas.

As on the date of this Red Herring Prospectus, our Board comprises of two Whole-time Directors, one Non-Executive Director and three Independent Directors, including one woman Independent Director. In compliance with Section 152 of the Companies Act, 2013, not less than two thirds of the Directors (excluding Independent Directors) are liable to retire by rotation.

#### **Committees of the Board**

The Board of Directors functions either as a full board or through various committees constituted to oversee specific operational areas. In addition to the Committees detailed below, our Board of Directors may, from time to time constitute Committees for various functions.

Details of the Committees as on the date of this Red Herring Prospectus are set forth below.

#### Audit Committee

The members of the Audit Committee are:

- 1. Subramaniam Somasundaram, Chairman of the committee;
- 2. Vivek Gambhir; and
- 3. Ishaan Mittal.

The Audit Committee was constituted pursuant to a resolution dated October 20, 2022 passed by our Board. The scope and functions of the Audit Committee are in accordance with Section 177 of the Companies Act, 2013 and the SEBI Listing

Regulations and its terms of reference as stipulated pursuant to a resolution dated October 20, 2022 passed by our Board are set forth below:

The Audit Committee shall have powers, which should include the following:

- (a) to investigate any activity within its terms of reference;
- (b) to seek information from any employee of the Company;
- (c) to obtain outside legal or other professional advice;
- (d) to secure attendance of outsiders with relevant expertise if it considers necessary; and
- (e) such powers as may be prescribed under the Companies Act and Listing Regulations.

#### **Role of Audit Committee**

The role of the Audit Committee shall, inter alia, include the following:

- (a) oversight of Company's financial reporting process and the disclosure of its financial information to ensure that the financial statement is correct, sufficient and credible;
- (b) recommendation for appointment, re-appointment and replacement, remuneration and terms of appointment of auditors, including the internal auditor, cost auditor and statutory auditor, of the Company and the fixation of audit fee;
- (c) approval of payment to statutory auditors for any other services rendered by the statutory auditors;
- (d) reviewing, with the management, the annual financial statements and auditor's report thereon before submission to the board for approval, with particular reference to:
  - i) matters required to be included in the director's responsibility statement to be included in the board's report in terms of clause (c) of sub-section (3) of Section 134 of the Companies Act, 2013;
  - ii) changes, if any, in accounting policies and practices and reasons for the same;
  - iii) major accounting entries involving estimates based on the exercise of judgment by management;
  - iv) significant adjustments made in the financial statements arising out of audit findings;
  - v) compliance with listing and other legal requirements relating to financial statements;
  - vi) disclosure of any related party transactions;
  - vii) modified opinion(s) in the draft audit report;
- (e) reviewing, with the management, the quarterly financial statements before submission to the board for approval;
- (f) reviewing, with the management, the statement of uses / application of funds raised through an issue (public issue, rights issue, preferential issue, etc.), the statement of funds utilized for purposes other than those stated in the offer document / prospectus / notice and the report submitted by the monitoring agency monitoring the utilisation of proceeds of a public or rights issue, and making appropriate recommendations to the board to take up steps in this matter;
- (g) reviewing and monitoring the auditor's independence and performance, and effectiveness of audit process;
- (h) formulating a policy on related party transactions, which shall include materiality of related party transactions;
- (i) approval or any subsequent modification of transactions of the Company with related parties and omnibus approval for related party transactions proposed to be entered into by the Company subject to such conditions as may be prescribed;
- (j) scrutiny of inter-corporate loans and investments;
- (k) valuation of undertakings or assets of the Company, wherever it is necessary;
- (l) evaluation of internal financial controls and risk management systems;
- (m) reviewing, with the management, performance of statutory and internal auditors, adequacy of the internal control systems;

- (n) reviewing the adequacy of internal audit function, if any, including the structure of the internal audit department, staffing and seniority of the official heading the department, reporting structure coverage and frequency of internal audit;
- (o) discussion with internal auditors of any significant findings and follow up there on;
- (p) reviewing the findings of any internal investigations by the internal auditors into matters where there is suspected fraud or irregularity or a failure of internal control systems of a material nature and reporting the matter to the Board;
- (q) discussion with statutory auditors before the audit commences, about the nature and scope of audit as well as postaudit discussion to ascertain any area of concern;
- (r) to look into the reasons for substantial defaults in the payment to the depositors, debenture holders, shareholders (in case of non-payment of declared dividends) and creditors;
- (s) to review the functioning of the whistle blower mechanism;
- (t) approval of appointment of chief financial officer after assessing the qualifications, experience and background, etc. of the candidate;
- (u) carrying out any other function as is mentioned in the terms of reference of the audit committee;
- (v) reviewing the utilization of loans and/ or advances from/investment by the holding company in the subsidiary exceeding ₹100 crore or 10% of the asset size of the subsidiary, whichever is lower including existing loans / advances / investments existing as on the date of coming into force of this provision; and
- (w) consider and comment on rationale, cost-benefits and impact of schemes involving merger, demerger, amalgamation etc., on the Company and its shareholders.

The Audit Committee shall mandatorily review the following information:

- (a) management discussion and analysis of financial condition and results of operations;
- (b) management letters / letters of internal control weaknesses issued by the statutory auditors;
- (c) internal audit reports relating to internal control weaknesses; and
- (d) the appointment, removal and terms of remuneration of the chief internal auditor shall be subject to review by the audit committee.
- (e) statement of deviations:
  - quarterly statement of deviation(s) including report of monitoring agency, if applicable, submitted to stock exchange(s) in terms of Regulation 32(1) of SEBI (Listing Obligations and Disclosure Requirements) Regulations, 2015, as amended.
  - (ii) annual statement of funds utilized for purposes other than those stated in the offer document/prospectus/notice in terms of Regulation 32(7) of SEBI (Listing Obligations and Disclosure Requirements) Regulations, 2015, as amended.
- (f) To review the financial statements, in particular, the investments made by any unlisted subsidiary; and
- (g) Such information as may be prescribed under applicable law, including the Companies Act and the SEBI (Listing Obligations and Disclosure Requirements) Regulations, 2015.

#### Nomination and Remuneration Committee

The members of the Nomination and Remuneration Committee are:

- 1. Vivek Gambhir, Chairman of the Committee;
- 2. Namita Gupta; and
- 3. Ishaan Mittal.

The Nomination and Remuneration Committee was constituted pursuant to a resolution dated October 20, 2022 passed by our Board. The scope and functions of the Nomination and Remuneration Committee are in accordance with Section 178 of the Companies Act and the SEBI Listing Regulations and its terms of reference as stipulated pursuant to a resolution dated October 20, 2022 passed by our Board are set forth below:

- (i) formulation of the criteria for determining qualifications, positive attributes and independence of a director and recommend to the board of directors of the Company (the "Board" or "Board of Directors") a policy relating to the remuneration of the directors, key managerial personnel and other employees ("Remuneration Policy"). The Nomination and Remuneration Committee, while formulating the Remuneration policy, should ensure that:
  - (i) the level and composition of remuneration be reasonable and sufficient to attract, retain and motivate directors of the quality required to run our Company successfully;
  - (ii) relationship of remuneration to performance is clear and meets appropriate performance benchmarks; and
  - (iii) remuneration to directors, key managerial personnel and senior management involves a balance between fixed and incentive pay reflecting short and long term performance objectives appropriate to the working of the Company and its goals.
- (ii) formulation of criteria for evaluation of performance of independent directors and the Board;
- (iii) for every appointment of an independent director, the Nomination and Remuneration Committee shall evaluate the balance of skills, knowledge and experience on the Board and on the basis of such evaluation, prepare a description of the role and capabilities required of an independent director. The person recommended to the Board for appointment as an independent director shall have the capabilities identified in such description. For the purpose of identifying suitable candidates, the Committee may:
  - (i) use the services of an external agencies, if required;
  - (ii) consider candidates from a wide range of backgrounds, having due regard to diversity; and
  - (iii) consider the time commitments of the candidates.
- (iv) devising a policy on Board diversity;
- (v) identifying persons who are qualified to become directors and who may be appointed in senior management in accordance with the criteria laid down, and recommend to the Board their appointment and removal and carrying out evaluation of every director's performance (including independent director);
- (vi) whether to extend or continue the term of appointment of the independent director, on the basis of the report of performance evaluation of independent directors;
- (vii) recommend to the Board, all remuneration, in whatever form, payable to senior management;
- (viii) carrying out any other activities as may be delegated by the Board of Directors and functions required to be carried out by the Nomination and Remuneration Committee as provided under the Companies Act, 2013, the SEBI Listing Regulations or any other applicable law, as and when amended from time to time.

#### Stakeholders' Relationship Committee

The members of the Stakeholders' Relationship Committee are:

- 1. Namita Gupta, Chairperson of the committee;
- 2. Ghazal Alagh; and
- 3. Subramaniam Somasundaram.

The Stakeholders' Relationship Committee was constituted pursuant to resolution dated October 20, 2022 passed by our Board. The scope and functions of the Stakeholder Relationship Committee are in accordance with Section 178 of the Companies Act, 2013 and the SEBI Listing Regulations and its terms of reference as stipulated pursuant to a resolution dated October 20, 2022 passed by our Board are set forth below:

- (a) Resolving the grievances of the security holders of the Company including complaints related to transfer/transmission of shares, non-receipt of annual report, non-receipt of declared dividends, issue of new/duplicate certificates, general meetings etc.
- (b) Review of measures taken for effective exercise of voting rights by shareholders.
- (c) Review of adherence to the service standards adopted by the Company in respect of various services being rendered by the Registrar & Share Transfer Agent.

- (d) Review of the various measures and initiatives taken by the Company for reducing the quantum of unclaimed dividends and ensuring timely receipt of dividend warrants/annual reports/statutory notices by the shareholders of the company; and
- (e) carrying out any other functions required to be carried out by the Stakeholders' Relationship Committee as contained in the SEBI Listing Regulations or any other applicable law, as and when amended from time to time.

# **Risk Management Committee**

The members of the risk management committee are:

- 1. Subramaniam Somasundaram, Chairman of the committee;
- 2. Varun Alagh; and
- 3. Ishaan Mittal.

The Risk Management Committee was constituted pursuant to a resolution dated October 20, 2022 passed by our Board. The scope and functions of the Risk Management Committee are in accordance with the SEBI Listing Regulations and its terms of reference as stipulated pursuant to a resolution dated October 20, 2022 passed by our Board are set forth below:

- 1. To formulate a detailed risk management policy which shall include:
  - (a) A framework for identification of internal and external risks specifically faced by the company, in particular including financial, operational, sectoral, sustainability (particularly, ESG related risks), information, cyber security risks or any other risk as may be determined by the committee.
  - (b) Measures for risk mitigation including systems and processes for internal control of identified risks.
  - (c) Business continuity plan.
- 2. To ensure that appropriate methodology, processes and systems are in place to monitor and evaluate risks associated with the business of the Company;
- 3. To monitor and oversee implementation of the risk management policy, including evaluating the adequacy of risk management systems;
- 4. To periodically review the risk management policy, at least once in two years, including by considering the changing industry dynamics and evolving complexity;
- 5. To keep the board of directors informed about the nature and content of its discussions, recommendations and actions to be taken;
- 6. The appointment, removal and terms of remuneration of the Chief Risk Officer (if any) shall be subject to review by the Risk Management Committee;
- 7. any other similar or other functions as may be laid down by Board from time to time and/or as may be required under applicable law, as and when amended from time to time, including the Securities and Exchange Board of India (Listing Obligations and Disclosure Requirements) Regulations, 2015.

# Corporate Social Responsibility Committee

The members of the corporate social responsibility Committee are:

- 1. Ghazal Alagh, Chairperson of the committee;
- 2. Namita Gupta; and
- 3. Varun Alagh.

The corporate social responsibility committee was constituted by our Board pursuant to a resolution dated March 8, 2022 passed by our Board and reconstituted on October 20, 2022. The scope and functions of the corporate social responsibility committee are in accordance with section 135 of the Companies Act, 2013 and its terms of reference as stipulated pursuant to a resolution dated October 8, 2022 passed by our Board are set forth below:

- (a) formulate and recommend to the Board, a "Corporate Social Responsibility Policy" which shall indicate the activities to be undertaken by the Company as specified in Schedule VII of the Companies Act, 2013, as amended;
- (b) recommend the amount of expenditure to be incurred on the activities referred to in clause (a);

- (c) monitor the corporate social responsibility policy of the Company and its implementation from time to time; and
- (d) any other matter as the Corporate Social Responsibility Committee may deem appropriate after approval of the Board or as may be directed by the Board from time to time and/or as may be required under applicable law, as and when amended from time to time.

# **IPO** Committee

The members of the IPO Committee are:

- 1. Varun Alagh;
- 2. Vivek Gambhir; and
- 3. Ishaan Mittal.

Invitees:

- 1. Raman Preet Sohi, CFO; and
- 2. Dhanraj Dagar, Company Secretary.

The IPO committee was constituted by our Board pursuant to a resolution dated July 26, 2022 passed by our Board. The terms of reference as stipulated pursuant to a resolution dated July 26, 2022 passed by our Board are set forth below:

- (a) To decide, in consultation with the BRLMS, the size, timing, pricing and all other terms and conditions of the issue and transfer of the Equity Shares for the Offer, including the number of Equity Shares to be offered pursuant to the Offer (including any reservation, green shoe option and any rounding off in the event of oversubscription) price and any discount allowed under Applicable Laws that may be fixed and determined in accordance with the Applicable Laws, and to accept any amendments, modifications, variations, or alterations thereto;
- (b) To amend the terms of participation by the Selling Shareholders in the Offer for Sale, including to allow revisions in the Offer for Sale portion, in accordance with Applicable Laws;
- (c) To make applications, seek clarifications, obtain approvals and seek exemptions from, where necessary, the RBI, SEBI, the relevant registrar of companies and any other governmental or statutory authorities as may be required in connection with the Offer and accept on behalf of the Board such conditions and modifications as may be prescribed or imposed by any of them while granting such approvals, permissions and sanctions as may be required and wherever necessary, incorporate such modifications / amendments as may be required in the draft red herring prospectus, the red herring prospectus and the prospectus as applicable;
- (d) To finalize, settle, approve, adopt and file in consultation with the BRLMs where applicable, the DRHP, the RHP the Prospectus, the preliminary and final international wrap and any amendments, supplements, notices, addenda or corrigenda thereto, and take all such actions as may be necessary for the submission and filing of these documents including incorporating such alterations/corrections/ modifications as may be required by SEBI, the RoC or any other relevant governmental and statutory authorities or in accordance with Applicable Laws;
- (e) To decide in consultation with the BRLMs on the actual Offer size, timing, pricing, discount, reservation and all the terms and conditions of the Offer, including the price band (including offer price for anchor investors), bid period, Offer price, and to do all such acts and things as may be necessary and expedient for, and incidental and ancillary to the Offer including to make any amendments, modifications, variations or alterations in relation to the Offer;
- (f) To appoint and enter into and terminate arrangements with the BRLMs, underwriters to the Offer, syndicate members to the Offer, brokers to the Offer, escrow collection bankers to the Offer, refund bankers to the Offer, registrars, legal advisors, auditors, and any other agencies or persons or intermediaries to the Offer and to negotiate, finalise and amend the terms of their appointment, including but not limited to the execution of the mandate letter with the BRLMs and negotiation, finalization, execution and, if required, amendment of the offer agreement with the BRLMs;
- (g) To negotiate, finalise and settle and to execute and deliver or arrange the delivery of the DRHP, the RHP, the Prospectus, offer agreement, syndicate agreement, underwriting agreement, share escrow agreement, cash escrow agreement, agreements with the registrar to the offer and all other documents, deeds, agreements and instruments whatsoever with the registrar to the Offer, legal advisors, auditors, stock exchange(s), BRLMs and any other agencies/intermediaries in connection with the Offer with the power to authorise one or more officers of the Company to execute all or any of the aforesaid documents or any amendments thereto as may be required or desirable in relation to the Offer;
- (h) To seek, if required, the consent and/or waiver of the lenders of the Company, customers, parties with whom the Company has entered into various commercial and other agreements, all concerned government and regulatory

authorities in India or outside India, and any other consents and/or waivers that may be required in relation to the Offer or any actions connected therewith;

- (i) To open and operate bank accounts in terms of the escrow agreement and to authorize one or more officers of the Company to execute all documents/deeds as may be necessary in this regard;
- To open and operate bank accounts of the Company in terms of Section 40(3) of the Companies Act, 2013, as amended, and to authorize one or more officers of the Company to execute all documents/deeds as may be necessary in this regard;
- (k) To authorize and approve incurring of expenditure and payment of fees, commissions, brokerage, remuneration and reimbursement of expenses in connection with the Offer;
- (l) To accept and appropriate the proceeds of the Offer in accordance with the Applicable Laws;
- (m) To approve code of conduct as may be considered necessary by the IPO Committee or as required under applicable laws, regulations or guidelines for the Board, officers of the Company and other employees of the Company;
- (n) To approve the implementation of any corporate governance requirements that may be considered necessary by the Board or the IPO Committee or as may be required under the applicable laws or the SEBI (Listing Obligations and Disclosure Requirements) Regulations, 2015, as amended and listing agreements to be entered into by the Company with the relevant stock exchanges, to the extent allowed under law;
- (o) To issue receipts/allotment letters/confirmation of allotment notes either in physical or electronic mode representing the underlying Equity Shares in the capital of the Company with such features and attributes as may be required and to provide for the tradability and free transferability thereof as per market practices and regulations, including listing on one or more stock exchange(s), with power to authorize one or more officers of the Company to sign all or any of the aforestated documents;
- (p) To authorize and approve notices, advertisements in relation to the Offer in consultation with the relevant intermediaries appointed for the Offer;
- (q) To do all such acts, deeds, matters and things and execute all such other documents, etc., as may be deemed necessary or desirable for such purpose, including without limitation, to finalise the basis of allocation and to allot the shares to the successful allottees as permissible in law, issue of allotment letters/confirmation of allotment notes, share certificates in accordance with the relevant rules, in consultation with the BRLMs;
- (r) To do all such acts, deeds and things as may be required to dematerialise the Equity Shares and to sign and / or modify, as the case maybe, agreements and/or such other documents as may be required with the National Securities Depository Limited, the Central Depository Services (India) Limited, registrar and transfer agents and such other agencies, authorities or bodies as may be required in this connection and to authorize one or more officers of the Company to execute all or any of the aforestated documents;
- (s) To make applications for listing of the Equity Shares in one or more stock exchange(s) for listing of the Equity Shares and to execute and to deliver or arrange the delivery of necessary documentation to the concerned stock exchange(s) in connection with obtaining such listing including without limitation, entering into listing agreements and affixing the common seal of the Company where necessary;
- (t) To settle all questions, difficulties or doubts that may arise in regard to the Offer, including such issues or allotment, terms of the IPO, utilisation of the IPO proceeds and matters incidental thereto as it may deem fit;
- (u) To submit undertaking/certificates or provide clarifications to the SEBI, Registrar of Companies, and the relevant stock exchange(s) where the Equity Shares are to be listed;
- (v) To negotiate, finalize, settle, execute and deliver any and all other documents or instruments and to do or cause to be done any and all acts or things as the IPO Committee may deem necessary, appropriate or advisable in order to carry out the purposes and intent of this resolution or in connection with the Offer and any documents or instruments so executed and delivered or acts and things done or caused to be done by the IPO Committee shall be conclusive evidence of the authority of the IPO Committee in so doing;
- (w) To delegate any of its powers set out under (a) to (q) hereinabove, as may be deemed necessary and permissible under Applicable Laws to the officials of the Company;
- (x) To approve suitable policies on insider trading, whistle-blowing, risk management, and any other policies as may be required under the SEBI Listing Regulations or any other Applicable Laws;
- (y) To approve the list of 'group of companies' of the Company, identified pursuant to the materiality policy adopted by the Board, for the purposes of disclosure in the DRHP, RHP and Prospectus;

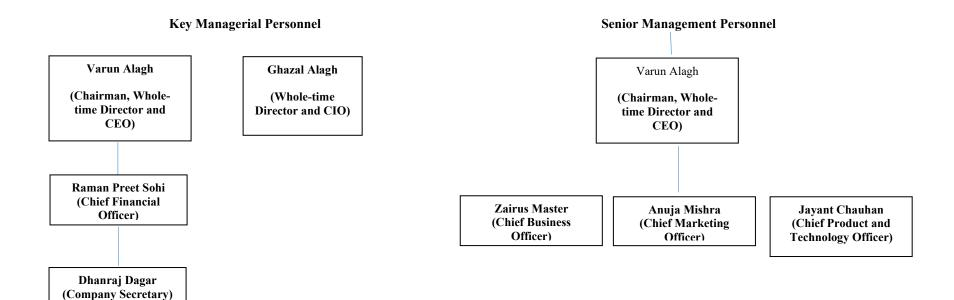
- (z) Deciding, negotiating and finalising the pricing and all other related matters regarding the Pre-IPO Placement, including the execution of the relevant documents with the investors in consultation with the BRLMs and in accordance with applicable laws;
- (aa) taking on record the approval of the Selling Shareholders for offering their Equity Shares in the Offer for Sale;
- (bb) to withdraw the DRHP or the RHP or to decide to not proceed with the Issue at any stage in accordance with Applicable Laws and in consultation with the BRLMs; and
- (cc) To appoint, in consultation with the BRLMs, the registrar and other intermediaries to the Offer, in accordance with the provisions of the SEBI Regulations and other Applicable Laws including legal counsels, banks or agencies concerned and entering into any agreements or other instruments for such purpose, to remunerate all such intermediaries/agencies including the payments of commissions, brokerages, etc. and to terminate any agreements or arrangements with such intermediaries/ agents.

## Management Organisation Structure

Board	of Directors
-------	--------------

Γ	Varun Alagh	Ghazal Alagh	Ishaan Mittal	Vivek Gambhir	Subramaniam	Namita Gupta
	(Chairman, Whole-time Director and CEO)	(Whole-time Director and CIO)	(Non-Executive Director) <sup>*</sup>	(Independent Director)	Somasundaram (Independent Director)	(Independent Director)

\* Nominee of Peak XV and Sequoia Capital



## **Key Managerial Personnel**

In addition to Varun Alagh and Ghazal Alagh, who are Whole-Time Directors of our Company, the details of the Key Managerial Personnel, as on the date of this Red Herring Prospectus are set forth below:

Raman Preet Sohi is the Chief Financial Officer of our Company. He is responsible for establishing and executing the financial strategy of the Company. He joined our Company on April 27, 2020. He holds a bachelor's degree of commerce from Panjab University, Chandigarh and a post-graduation diploma in management in international business from Symbiosis Institute of Management Studies, Pune. Previously, he worked with Drums Food International Private Limited as the chief financial officer for a period of over a year. During Financial Year 2023, he received a gross remuneration of ₹10.94 million from our Company.

**Dhanraj Dagar** is the Company Secretary and the compliance officer of our Company. He joined our Company on May 11, 2022. He holds a bachelor's degree of commerce from Bangalore University and a bachelor's degree of law from Maneklal Nanavati Law College, Gujrat University. He was also admitted as an associate member of the Institute of Companies Secretaries of India. Previously, he has worked with Zydus Wellness Limited, as company secretary and compliance officer. He has also worked with Chirpal Industries Limited, Narmada Bio-Chem Limited, Nirma Limited as legal manager and DS-Max Properties Private Limited. During Financial Year 2023, he received a gross remuneration of ₹2.09 million from our Company.

For brief biographies of Varun Alagh and Ghazal Alagh, see "- *Brief Biographies of Directors*" on page 200. For details of compensation paid to them during Financial Year 2023, see "-*Remuneration to our whole-time Directors*" on page 202.

## Senior Management Personnel

In addition to the Chief Financial Officer and Company Secretary and Compliance Officer of our Company, whose details are provided in *"Key Managerial Personnel"* on page 213, the details of the Senior Management Personnel, as on the date of this Red Herring Prospectus, are set out below:

Zairus Master is the Chief Business Officer of our Company. He is responsible for setting and achieving business targets of the Company and provide guidance for different revenue channels. He joined our Company on August 16, 2021. He holds a post-graduate diploma in management from Indian Institute of Management, Lucknow. Previously, he has worked with Bharti Airtel Limited as "senior vice president – marketing". During Financial Year 2023, he received a gross remuneration of ₹19.56 million from our Company.

Jayant Chauhan is the Chief Product and Technology Officer of our Company. He is responsible to formulate a vision for use of technology in the Company and implement new technologies. He joined our Company on November 2, 2020. He holds a master's degree of technology in mathematics and computing (5-year integrated programme) from Indian Institute of Technology, Delhi. Previously, he has worked with Policybazaar Group of Companies for a period of over a year where he was last designated as "Director – Technology". During Financial Year 2023, he received a gross remuneration of ₹15.17 million from our Company.

Anuja Mishra is the Chief Marketing Officer of our Company. She is responsible for drafting and executing the marketing strategy of the organization. She joined our Company on March 10, 2022. She holds a bachelor's degree of arts (honours course) from University of Delhi, Delhi and post graduate diploma in business management from Management Development Institute, Gurgaon. Previously, she has worked with Hewitt Associates India Private Limited for a period of over a year, Nestle India Limited for a period of over a year and Pepsico India Holdings Private Limited for 10 years and was last designated as "associate director – brand marketing flavours". During Financial Year 2023, she received a gross remuneration of ₹14.15 million from our Company.

## Relationship between our Key Managerial Personnel and Senior Management Personnel and Directors

Except for Ghazal Alagh and Varun Alagh who are spouses, none of our Key Managerial Personnel and Senior Management Personnel are related to each other.

## Status of Key Managerial Personnel and Senior Management Personnel

All our Key Managerial Personnel and Senior Management Personnel are permanent employees of our Company.

## Interests of Key Managerial Personnel and Senior Management Personnel

Other than the (a) Whole-time Directors of our Company, who are the Promoters and Shareholders of our Company, and (b) Raman Preet Sohi, Dhanraj Dagar, Zairus Master, Jayant Chauhan and Anuja Mishra who are interested in our Company to the extent of the ESOPs held by them and the resultant shareholding from such ESOPs respectively, none of the Key Managerial Personnel and Senior Management Personnel of our Company have any interests in our Company other than to the extent of the remuneration or benefits to which they are entitled to as per their terms of appointment and reimbursement of expenses incurred by them during the ordinary course of business.

## Bonus or profit-sharing plans for our Key Managerial Personnel and Senior Management Personnel

Except for bonus payable to our Key Managerial Personnel and Senior Management Personnel as part of their employment agreements and pursuant to resolution passed by our Board in its meeting held on December 15, 2022, our Company does not have any bonus or profit-sharing plan.

## Shareholding of Key Managerial Personnel and Senior Management Personnel in our Company

Except as disclosed in "- Shareholding of Directors in our Company" on page 203, and in the section "Capital Structure – Share capital history of our Company" on page 88, none of our Key Managerial Personnel and Senior Management Personnel hold any Equity Shares.

For details of ESOPs held by our Key Managerial Personnel and Senior Management Personnel, see "*Capital Structure – 25*. *Employee Stock Options Scheme of our Company*" on page 101.

## Changes in our Key Managerial Personnel and Senior Management Personnel in the three immediately preceding years

Details of the changes in our Key Managerial Personnel and Senior Management Personnel in the three immediately preceding years are set forth below:

Name	Date of change	Reason for change
Raman Preet Sohi July 26, 2022		Appointment as CFO under Section 203 of the Companies Act
Varun Alagh	July 26, 2022	Appointed as CEO under Section 203 of Companies Act (in addition to Whole-time Director)
Ghazal Alagh	July 26, 2022	Appointment as Chief Innovation Officer (in addition to Whole-time Director)
Dhanraj Dagar	May 11, 2022	Appointed as Company Secretary
Anuja Mishra	March 10, 2022	Appointed as Chief Marketing Officer
Zairus Master	August 16, 2021	Appointed as Chief Business Officer
Jayant Chauhan	November 2, 2020	Appointed as Chief Product and Technology Officer

## Arrangements and understanding with major shareholders, customers, suppliers or others

None of our Key Managerial Personnel and Senior Management Personnel have been appointed or selected as a Key Managerial Personnel pursuant or Senior Management Personnel to any arrangement or understanding with our major shareholders, customers, suppliers or others.

## Contingent and deferred compensation payable to our Key Managerial Personnel and Senior Management Personnel

There is no contingent or deferred compensation payable to any of our Key Managerial Personnel and Senior Management Personnel which accrued in Fiscal 2023.

## Payment or benefit to officers of our Company

Except as disclosed under "- *Service Contracts with Directors*" on page 203 and statutory entitlements for benefits upon termination of their employment in our Company or retirement, no officer of our Company, including our Directors, Key Managerial Personnel and Senior Management Personnel, is entitled to any benefits upon termination of employment under any service contract entered into with our Company.

Except for the remuneration for services rendered as Directors, officers or employees of our Company and as disclosed in "-Interests of Directors" on page 203 and stated otherwise in this Red Herring Prospectus and any statutory payments made by our Company, no amounts or benefits in kind have been paid or given, or are intended to be paid or given, to any of our Company's officers including the Key Managerial Personnel and Senior Management Personnel in the two years preceding the date of this Red Herring Prospectus.

## Employee stock option plan and employee stock purchase plan

For details of our ESOP Schemes, see "Capital Structure" on page 87.

## **OUR PROMOTERS AND PROMOTER GROUP**

The Promoters of our Company are Varun Alagh and Ghazal Alagh.

As on the date of this Red Herring Prospectus, our Promoters, in aggregate, hold 116,801,850 Equity Shares in our Company, representing 37.35% of the issued, subscribed and paid-up equity share capital of our Company, on a fully diluted basis. For further details, see "*Capital Structure - Shareholding of our Promoters and Promoter Group*", on page 98.

## Details of our Promoters



**Varun Alagh**, aged 39 years, is the Chairman and a Whole-time Director on our Board, and the Chief Executive Officer of our Company.

For a complete profile of Varun Alagh, along with details of his date of birth, residential address, educational qualifications, professional experience and posts held in the past, directorships held, special achievements, business, other ventures and other financial activities, see "Our Management", "History and Certain Corporate Matters – Awards and Accreditations", and "Our Business –Awards and Accolades" on pages 199, 190 and 180.

His PAN is AGEPA6168M.



**Ghazal Alagh,** aged 35 years, is a Whole-time Director on our Board, and the Chief Innovation Officer of our Company.

For a complete profile of Ghazal Alagh, along with details of her date of birth, residential address, educational qualifications, professional experience and posts held in the past, directorships held, special achievements, business, other ventures and other financial activities, see "Our Management", "History and Certain Corporate Matters – Awards and Accreditations", and "Our Business –Awards and Accolades" on pages 199, 190 and 180.

Her PAN is CIWPS9731A.

Our Company confirms that the PANs, bank account numbers, passport numbers, aadhaar card numbers and driving license numbers of each of our Promoters has been submitted to the Stock Exchanges at the time of filing of the Draft Red Herring Prospectus.

## Change in the control of our Company

Our Promoters are the original Promoters of our Company.

There has not been any change in the control of our Company during the last five years preceding the date of this Red Herring Prospectus.

## **Interests of Promoters and Common Pursuits**

Our Promoters are interested in our Company to the extent that (i) they have promoted our Company; and (ii) to the extent of their shareholding in our Company, directly and indirectly; including the dividend payable, if any, and any other distributions in respect of the Equity Shares held by them in our Company, from time to time. For details of the shareholding of our Promoters in our Company, see "*Capital Structure*", beginning on page 87.

Our Promoters, who are also Directors and CEO and CIO of our Company, respectively, may be deemed to be interested to the extent of their remuneration and reimbursement of expenses, payable to them, if any in their capacity as Directors. Our Promoters are not entitled to remuneration from our Subsidiaries as on the date of this Red Herring Prospectus. For further details, see "Our Management – Remuneration to our Whole-time Directors", "Our Management – Payment or benefit to officers of our Company", "Our Management – Remuneration paid to our Directors by our Subsidiaries" and "Our Management – Interests of Directors" on pages 202, 214, 203 and 203.

No sum has been paid or agreed to be paid to any of our Promoters or to the firms or companies in which our Promoters are interested as members in cash or shares or otherwise by any person, either to induce them to become or to qualify them, as directors or promoters or otherwise for services rendered by our Promoters or by such firms or companies in connection with the promotion or formation of our Company.

Except remuneration payable to them in their capacity as Directors and CEO and CIO, respectively, in the ordinary course of business and as disclosed in "Other Financial Information - Related Party Transactions" on page 313, no amount or benefit has been paid or given to our Promoters, Varun Alagh and Ghazal Alagh or any of the members of the Promoter Group during

the two years preceding the filing of this Red Herring Prospectus nor is there any intention to pay or give any amount or benefit to our Promoters or any of the members of the Promoter Group. Our Promoters have no interest in any property acquired by our Company during the three years immediately preceding the date of this Red Herring Prospectus or proposed to be acquired by our Company, or in any transaction by our Company for acquisition of land, construction of building or supply of machinery.

Other than our Subsidiaries, our Promoters do not have any interest in a venture that is involved in any activities similar to those conducted by our Company.

## **Other ventures of our Promoters**

Other than as disclosed in "- *Promoter Group*" and at "*Our Management*" on pages 216 and 199, our promoters are not involved in any other ventures.

## Material guarantees given by our Promoters to third parties with respect to Equity Shares of our Company

Our Promoters have not given any material guarantee to any third party with respect to the Equity Shares as on the date of this Red Herring Prospectus.

## Companies and firms with which our Promoters have disassociated in the last three years

Our Promoters have not disassociated with any company or firm in the last three years as on the date of this Red Herring Prospectus.

## Confirmations

Our Promoters and members of our Promoter Group have not been declared Wilful Defaulters or Fraudulent Borrowers by any bank or financial institution or consortium thereof, in accordance with the guidelines issued by RBI.

Our Promoters and members of our Promoter Group have not been prohibited or debarred from accessing the capital markets or debarred from buying, selling or dealing in securities under any order or direction passed by SEBI or any other securities market regulator or any other authority, court or tribunal inside and outside India.

Our Promoters are not and have not been promoters or directors of any other company which is debarred from accessing or operating in capital markets under any order or direction passed by SEBI or any other regulatory or governmental authority.

Our Promoters have not been declared as fugitive economic offenders under the Fugitive Economic Offenders Act, 2018.

## **Promoter Group**

The following individuals and entities constitute our Promoter Group in terms of Regulation 2(1)(pp) of the SEBI ICDR Regulations.

## Natural persons forming part of our Promoter Group (other than our Promoters)

S. No.	Name of the Promoter	Name	Relationship
1.	Varun Alagh	Mukesh Alagh	Father
		Jaspal Alagh	Mother
		Agastya Alagh	Son
		Ayaan Alagh	Son
		Kailash Sahni	Spouse's father
		Sunita Sahni	Spouse's mother
		Chirag Sahni	Spouse's brother
		Sahiba Chauhan	Spouse's sister
2.	Ghazal Alagh	Kailash Sahni	Father
		Sunita Sahni	Mother
		Chirag Sahni	Brother
		Sahiba Chauhan	Sister
		Agastya Alagh	Son
		Ayaan Alagh	Son
		Mukesh Alagh	Spouse's father
		Jaspal Alagh	Spouse's mother

## **Entities forming part of our Promoter Group**

S. No.	Name of the Entity
1.	Ayaaga Ventures LLP
2.	Ghazal Alagh LLP
3.	Printech India*
4.	Kailash Sahni & Family **

S. No.	Name of the Entity					
5.	Ghazal Alagh Trust					
6.	Varun Alagh Trust					
* Par	Partnership firm					

\*\* Hindu Undivided Family (HUF)

## **OUR GROUP COMPANIES**

In terms of the SEBI ICDR Regulations 'group companies' of our Company shall include (i) the companies with which there were related party transactions as disclosed as per Ind AS 24 during any of the last three Financial Years in respect of which the Restated Ind AS Summary Statements are included in this Red Herring Prospectus; and (ii) such other companies as considered material by the Board. For the purposes of (ii) above, pursuant to the resolution passed by our Board at its meeting held on October 13, 2023, the Board has approved that no companies shall be considered material.

In accordance with the Materiality Policy, for the purposes of disclosure in the Offer Documents, such companies shall be considered material by the Board and disclosed as Group Companies in the Offer Documents, i.e., companies which hold more than 10% of the Company's share capital and monetary value of the Company's transactions with such companies in Financial Year 2023 or relevant stub period (i.e., the three months ended June 30, 2023), respectively, for which Restated Ind AS Summary Statements are included in the DRHP ("**Relevant Period**"), exceeds individually or in the aggregate 10% of the total restated revenue or expenses of the Company, whichever is lower, for such financial year and the relevant stub period, respectively.

Accordingly, based on the parameters outlined above, as on the date of this Red Herring Prospectus, our Board has not identified any group companies.

## **DIVIDEND POLICY**

The declaration and payment of dividends on our Equity Shares, if any, will be recommended by the Board of Directors and approved by our Shareholders, at their discretion, subject to the provisions of the Articles of Association and other applicable law, including the Companies Act.

The dividend policy of our Company was adopted and approved by our Board in their meeting held on December 23, 2022 ("**Dividend Distribution Policy**"). In terms of the Dividend Distribution Policy, the quantum of dividend to be distributed, if any, will depend on a number of factors, including, but not limited to, internal factors such as, profitability, free cash flow, growth plans, earning stability, investment opportunities, and external factors, such as changes in government policies, changes in regulatory provisions, economic environment, and cost of external financing. In addition, the ability of our Company to pay dividends may be impacted by a number of factors, including restrictive covenants under the loan or financing arrangements our Company may enter into to finance our fund requirements for our business activities. For further details, please see *"Financial Indebtedness"* and *"Risk Factors – We cannot assure payment of dividends on the Equity Shares in the future and our ability to pay dividends in the future will depend upon future earnings, financial condition, cash flows, working capital requirements, capital expenditures and restrictive covenants of our financing arrangements."* beginning on pages 317 and 67, respectively.

Our Company has not declared dividends on the Equity Shares during the current Financial year and the preceding three Financial Years.

## SECTION V: FINANCIAL INFORMATION

# **RESTATED IND AS SUMMARY STATEMENTS**

(The remainder of this page is intentionally left blank)

Independent Auditors' Examination Report on the Restated Ind AS Consolidated Summary Statement of Assets and Liabilities as at March 31, 2023, March 31, 2022, June 30, 2023 and June 30, 2022, the Restated Ind AS Consolidated Summary Statement of Profit and Loss (including Other Comprehensive Income/(Loss)), Restated Ind AS Consolidated Summary Statement of Cash Flows for the years ended March 31, 2023 and March 31, 2022 and period ended June 30, 2023 and June 30, 2022 and the summary of material accounting policy information and explanatory notes; Restated Ind AS Standalone Summary Statement of Assets and Liabilities as at March 31, 2021, Restated Ind AS Standalone Summary Statement of Changes in Equity and the Restated Ind AS Standalone Summary Statement of Changes in Equity and the Restated Ind AS Standalone Summary Statement of Changes in Equity and the Restated Ind AS Standalone Summary Statement of Changes in Equity and the Restated Ind AS Standalone Summary Statement of Changes in Equity and the Restated Ind AS Standalone Summary Statement of Changes in Equity and the Restated Ind AS Standalone Summary Statement of Changes in Equity and the Restated Ind AS Standalone Summary Statement of Cash Flows for the year ended March 31, 2021 and the summary of material accounting policy information and explanatory notes (collectively, the 'Restated Ind AS Summary Statements').

## То

The Board of Directors Honasa Consumer Limited (formerly known as Honasa Consumer Private Limited) 10th & 11th Floor, Capital Cyberscape, Ullahwas, Sector 59, Gurugram 122 102, Haryana, India

## Dear Sirs:

- 1. We have examined the attached Restated Ind AS Summary Statements of Honasa Consumer Limited (formerly Honasa Consumer Private Limited) (the "Company") and its subsidiaries, (the Company together with its subsidiaries hereinafter referred to as "the Group") annexed to this report and prepared by the Company for the purpose of inclusion in the Red Herring Prospectus ("RHP") and Prospectus (collectively the "offer documents") to be filed by the Company in connection with its proposed initial public offering of equity shares of face value of Rs. 10 each (the "Offer"). The Restated Ind AS Summary Statements, which have been approved by the Board of Directors of the Company at their meeting held on October 13, 2023 have been prepared in accordance with the requirements of:
  - a) Section 26 of Part I of Chapter III of the Companies Act 2013 (the "Act");
  - b) The Securities and Exchange Board of India (Issue of Capital and Disclosure Requirements) Regulations, 2018, as amended ("ICDR Regulations");
  - c) The Guidance Note on Reports in Company Prospectuses (Revised 2019) (as amended) issued by the Institute of Chartered Accountants of India ("ICAI"), (the "Guidance Note"); and
  - d) E-mail dated June 24, 2022 received from BRLMs, which confirms that the Company should prepare financial statements in accordance with Indian Accounting Standards (Ind AS) and that these financial statements are required for all the three years including stub period, based on email dated October 28, 2021 from Securities and Exchange Board of India ("SEBI") to Association of Investment Bankers of India ("SEBI Letter").

## Management's Responsibility for the Restated Ind AS Summary Statements

2. The preparation of the Restated Ind AS Summary Statements, which are to be included in the offer documents is the responsibility of the Management of the Company. The Restated Ind AS Summary Statements have been prepared by the Management of the Company on the basis of preparation, as stated in note 1.1 to the Restated Ind AS Summary Statements. The Management's responsibility includes designing, implementing and maintaining adequate internal control relevant to the preparation and presentation of the Restated Ind AS Summary Statements. The Management is also responsible for identifying and ensuring that the Group complies with the Act, ICDR Regulations and the Guidance Note.

## Auditors' Responsibilities

- 3. We have examined such Restated Ind AS Summary Statements taking into consideration:
  - a) the terms of reference and terms of our engagement agreed with you vide our engagement letter dated October 11, 2022 and addendum to our engagement letter dated October 09, 2023, requesting us to carry out the assignment, in connection with the proposed Offer of the Company;
  - b) E-mail dated June 24, 2022 received from BRLMs, which confirms that the Company should prepare financial statements in accordance with Indian Accounting Standards (Ind AS) and that these financial statements are required for all the three years including stub period, based on email dated October 28, 2021 from Securities and Exchange Board of India ("SEBI") to Association of Investment Bankers of India ("SEBI Letter").
  - c) the Guidance Note. The Guidance Note also requires that we comply with ethical requirements of the Code of Ethics Issued by ICAI;
  - d) concepts of test checks and materiality to obtain reasonable assurance based on the verification of evidence supporting the Restated Ind AS Summary Statements; and
  - e) the requirements of Section 26 of the Act and the ICDR Regulations.

Our work was performed solely to assist you in meeting your responsibilities in relation to your compliance with the Act and the ICDR Regulations and the Guidance Note in connection with the Offer.

4. The Company proposes to make an initial public offering of its equity shares of face value of Rs 10 each, which comprises a fresh issue of its equity shares and an offer for sale by certain existing shareholders, at such price arrived at by the book building process (referred to as the "Issue"), as may be decided by the Company's Board of Directors.

## **Restated Ind AS Summary Statements**

- 5. These Restated Ind AS Summary Statements have been compiled by the management of the Company from:
  - a) Audited Ind AS consolidated financial statements of the Group as at and for the years ended March 31, 2023 and March 31, 2022 prepared in accordance with Indian Accounting Standards (Ind-AS) notified under the Companies (Indian Accounting Standards) Rules, 2015 (as amended from time to time) and other accounting principles generally accepted in India, along with the presentation requirements of Division II of Schedule III to the Companies Act, 2013, (Ind-AS compliant Schedule III), as applicable which were approved by the Board of Directors at their meeting held on July 25, 2023 and August 31, 2022 respectively;
  - b) Audited Ind AS interim consolidated financial statements of the Group as at and for the three-month period ended June 30, 2023 and June 30, 2022 prepared in accordance with Ind AS 34 as prescribed under Section 133 of the Act read with Companies (Indian Accounting Standards) Rules 2015, (as amended from time to time) and other accounting principles generally accepted in India, along with the presentation requirements of Division II of Schedule III to the Companies Act, 2013, (Ind-AS compliant Schedule III), as applicable, which have been approved by the Board of Directors at their meeting held on October 13, 2023.
  - c) Audited special purpose Ind AS standalone financial statements of the Company as at and for the year ended March 31, 2021 which were prepared by the Company after taking into the consideration the requirements of the SEBI Letter and were approved by the Board of Directors at their meeting held on December 15, 2022.

Pursuant to the Companies (Indian Accounting Standard) Second Amendment Rules, 2015, the Group voluntarily adopted March 31, 2022 as reporting date for first time adoption of Indian Accounting Standard (Ind-AS) – notified under the Companies (Indian Accounting Standards) Rules, 2015 (as amended from time to time) and consequently April 01, 2020 as the transition date for preparation of its statutory financial statements as at and for the year ended March 31, 2022. The financial statements as at and for the year ended March 31, 2022, were the first financial statements, prepared in accordance with Ind-AS. Upto the Financial year ended March 31, 2021, the Company prepared its financial statements in accordance with accounting standards notified under Section 133 of the Companies Act 2013, read together with paragraph 7 of the Companies (Accounts) Rules, 2014 ("Indian GAAP") or "Previous GAAP") due to which the Special purpose Ind AS standalone financial statements were prepared as per SEBI Letter.

The Special purpose Ind AS standalone financial statements as at and for the year ended March 31, 2021 have been prepared after making suitable adjustments to the accounting heads from their Indian GAAP values following accounting policies and accounting policy choices (both mandatory exceptions and optional exemptions availed as per Ind AS 101) consistent with that used at the date of transition to Ind AS (April 01, 2020) and as per the presentation, accounting policies and grouping/classifications including revised Schedule III disclosures pursuant to the SEBI Letter.

d) The Audited Ind AS consolidated financial statements referred to in paragraph (a) and (b) above includes Financial statements and other financial information in relation to the Company's subsidiaries, as listed below, which are audited by Other Auditors;

Name of the Entity	Relationship	Name of Audit Firm	Period audited by Other Auditors
Just4Kids Services Private Limited	Subsidiary	Sharp & Tannan	-Three-month period ended June 30, 2023 -Three-month period ended June 30, 2022 -Year ended March 31, 2023 -December 24,2021 (Date of Acquisition) to March 31, 2022
Bhabani Blunt Hairdressing Private Limited	Subsidiary	MM Nissin and Co LLP Sharp & Tannan	-March 16, 2022 (Date of Acquisition) to March 31, 2022 -Three-month period ended June 30, 2023 -Three-month period ended June 30, 2022 Year ended March 31, 2023
B:Blunt-Spratt Hairdressing Private Limited	Subsidiary	Shivarama Iyer & Associates Sharp & Tannan	-March 16, 2022 (Date of Acquisition) to March 31, 2022 -Three-month period ended June 30, 2023 -Three-month period ended June 30, 2022 -Year ended March 31, 2023
Fusion Cosmeceutics Private Limited	Subsidiary	Sharp & Tannan	-Three-month period ended June 30, 2023 -April 06, 2022 (Date of Acquisition) to June 30, 2022 -April 06, 2022 (Date of Acquisition) to March 31, 2023
Honasa Consumer General Trading LLC	Subsidiary	Shah & Alshamali Associates	-Three-month period ended June 30, 2023 -June 23, 2022 (Date of Incorporation) to March 31, 2023

- 6. For the purpose of our examination, we have relied on:
  - a) Auditors' reports issued by us, dated July 25, 2023 and August 31, 2022 on Audited Ind AS Consolidated Financial Statements of the Group as at and for the years ended March 31, 2023 and March 31, 2022 respectively as referred in Paragraph 5(a) above.
  - b) Auditors' report issued by us, dated October 13, 2023 and October 13, 2023 on the Audited Ind AS Interim Consolidated Financial Statements of the Group as at and for the three-month period ended June 30, 2023 and June 30, 2022 respectively as referred in Paragraph 5 (b) above.
  - c) Auditors' report issued by us, dated December 15, 2022 on the Audited Special Purpose Ind AS Standalone Financial Statements of the Company as at and for the year ended March 31, 2021 as referred in Paragraph 5(c) above.
  - d) As indicated in Paragraph 5 (d) above, we did not audit the financial statements of subsidiaries as at and for the year/period ended March 31, 2023, as at and for the period ended March 31, 2022, as at and for the period ended June 30, 2023 and as at and for the period ended June 30, 2022, whose financial statements reflect total assets, total revenues and net cash inflows / (outflows) (without giving effect to elimination of the intercompany transactions), as tabulated below and included in the Restated Ind AS Summary Statements:

			(Rs. in millions)
As at and for the year/period ended	Total assets of subsidiaries	Total revenue of subsidiaries	Net cash inflow/ (outflow) of subsidiaries
March 31, 2023	941.25	1,016.08	(25.35)
March 31, 2022	675.15	119.09	(11.65)
June 30, 2023	891.43	383.49	33.56
June 30, 2022	994.21	203.27	(44.96)

These financial statements have been audited by other firms of Chartered Accountants as listed in Para 5 above, whose reports have been furnished to us and our opinion in so far as it relates to the amounts included in the financial statements referred to in Para 5(a) and 5(b) above are based solely on the report of other auditors. Further, of these subsidiaries, one of the subsidiary is located outside India whose financial statements and other financial information have been prepared in accordance with accounting principles generally accepted in that country and which have been audited by other auditor under generally accepted auditing standards in that country. The Holding Company's management has converted the financial statements of such subsidiary located outside India from accounting principles generally accepted in that country to accounting principles generally accepted in India. We have audited these conversion adjustments made by the Holding Company's management.

7. (a) The audit report on Special purpose Ind AS standalone financial statements of the Company as at and for the year ended March 31, 2021 referred to in paragraph 6(c) above included the following emphasis of matter which did not require any corrections (included in Annexure VII in the attached Restated Ind AS Summary Statements):

"Emphasis of matter - Basis of preparation and restriction of use

We draw attention to Note 1.1 to the Special Purpose Ind AS standalone financial statements, which describes the basis of preparation of these Special Purpose Ind AS standalone financial statements which states that these Special Purpose Ind AS standalone financial statements have been prepared to comply with E-mail dated June 24, 2022 received from BRLMs, which confirms that the Company should prepare these financial statements in accordance with Indian Accounting Standards (Ind AS) and that these are required based on email dated October 28, 2021 from Securities and Exchange Board of India ("SEBI") to Association of Investment Bankers of India ("SEBI Letter"). Accordingly, the Special Purpose Ind AS standalone financial statements may not be suitable for any other purpose and this report should not be used, referred to or distributed for any other purpose. We have no responsibility to update this report for events and circumstances occurring after the date of this report. Our opinion is not modified in respect of this matter.

(b) The auditors' report on the Indian GAAP financial statements referred to in paragraph 5(c) above included qualifications on matters included in our report on the Companies (Auditor's Report) Order, 2016 issued by the Central Government of India in terms of sub section (11) of section 143 of the Act as at and for the year ended March 31, 2021 which did not require any corrections (included in Annexure VII in the attached Restated Ind AS Summary Statements).

- 8. In respect of examination performed by Other Auditors:
  - a) Examination report received from Other Auditors relates to the audits of the Company's subsidiaries, as mentioned in Annexure A as at and for the year/period ended March 31, 2023, as at and for the period ended March 31, 2022, as at and for the three-month period ended June 30, 2023 and as at and for the period ended June 30, 2022 and accordingly reliance has been placed on the examination report on the restated Ind AS summary statement of assets and liabilities and the restated Ind AS summary statements of profit and loss (including other comprehensive income/(loss)), restated Ind AS summary statements of changes in equity and restated Ind AS summary statement of cash flow, the summary statement of material accounting policy information, and other explanatory information (the "Restated Financial Information") examined by them for the said year/periods. Our opinion on the Restated Ind AS summary Statements, in so far as it relates to the amounts and disclosures included in respect of these subsidiaries, is based solely on the examination reports of the Other Auditors. The Other Auditors have confirmed that the Restated Financial Information:
    - (i) have been prepared after incorporating adjustments for the changes in accounting policies, material errors and regrouping/reclassifications retrospectively for the year/period ended March 31, 2023, period ended March 31, 2022 and three-month period ended June 30, 2022 to reflect the same accounting treatment as per the accounting policies and grouping/classifications followed as at and for the three -month period ended June 30, 2023.
    - (ii) do not contain any qualifications requiring adjustments; and
    - (iii) have been prepared in accordance with the Act, ICDR Regulations and the Guidance Note.

- 9. Based on our examination and according to the information and explanations given to us as at and for the years ended March 31, 2023, March 31, 2022 and March 31, 2021 and as at and for the three-month period ended June 30, 2023 and three-month period ended June 30, 2022 and also as per the reliance placed on the examination reports submitted by Other Auditors as at and for the year/period ended March 31, 2023, as at and for the period ended March 31, 2022, as at and for the three-month period ended June 30, 2023 and as at and for the three-month period ended June 30, 2023 and as at and for the three-month period ended June 30, 2022 in respect of the Company's subsidiaries, we report that Restated Ind AS Summary Statements:
  - have been prepared after incorporating adjustments for the changes in accounting policies, material errors and regrouping/reclassifications retrospectively in the financial years ended March 31, 2023, March 31, 2022 and March 31, 2021 and three-month period ended June 30, 2022 to reflect the same accounting treatment as per the accounting policies and grouping/classifications followed as at and for the three-month period ended June 30, 2023;
  - ii. There are no qualifications in the auditors' reports on the Audited Ind AS consolidated financial statements of the Group as at and for the year ended March 31, 2023, March 31, 2022 and on the Audited special purpose Ind AS standalone financial statements of the Company as at and for the year ended March 31, 2021 and Audited Ind AS interim consolidated financial statements of the Group as at and for the three-month period ended June 30, 2023 and as at and for the three-month period ended June 30, 2022, which require any adjustments to the Restated Ind AS Summary Statements.

However, items relating to emphasis of matter, as referred to in paragraph 7(a) above and those qualifications on matters included in our report on the Companies (Auditor's Report) Order, 2016 issued by the Central Government of India in terms of sub section (11) of section 143 of the Act as at and for the year ended March 31, 2021, as referred to in paragraph 7(a) above, which do not require any corrective adjustments in the Restated Ind AS Summary Statements, have been disclosed in Annexure VII to the Restated Ind AS Summary Statements; and

- iii. Have been prepared in accordance with the Act, ICDR Regulations, the Guidance Note and the SEBI Letter.
- 10. We have not audited any financial statements of the Group as of any date or for any period subsequent to June 30, 2023. Accordingly, we express no opinion on the financial position, results of operations, cash flows and statement of changes in equity of the Group as of any date or for any period subsequent to June 30, 2023.
- 11. This report should not in any way be construed as a reissuance or re-dating of any of the previous audit reports issued by us, nor should this report be construed as a new opinion on any of the financial statements referred to herein.
- 12. The Restated Ind AS Summary Statements do not reflect the effects of events that occurred subsequent to the audited Ind AS interim consolidated financial statements mentioned in paragraph 5(b) above.
- 13. We have no responsibility to update our report for events and circumstances occurring after the date of the report.

14. Our report is intended solely for use of the Board of Directors for inclusion in the offer documents to be filed with the Registrar of Companies, National Capital Territory of Delhi and Haryana, India, Securities and Exchange Board of India, National Stock Exchange of India Limited and BSE Limited, in connection with the Offer. Our report should not be used, referred to, or distributed for any other purpose. Accordingly, we do not accept or assume any liability or any duty of care for any other purpose or to any other person to whom this report is shown or into whose hands it may come.

For S.R. Batliboi & Associates, LLP Chartered Accountants ICAI Firm Registration Number: 101049W/E300004

per Rajeev Kumar Partner Membership Number: 213803 UDIN: 23213803BGXAOC8255

Place: Bengaluru Date: October 13, 2023

## Annexure A

List of subsidiaries where Other Auditors have issued their examination reports

Name of the subsidiary	Subsidiaries not audited by us     Name of the subsidiary     Name of the other     Period covered								
Name of the subsidiary	Name of the other auditor	Period covered							
Just4Kids Services Private Limited	Sharp & Tannan	- Year ended March 31, 2023							
		-Three-month period ended June 30, 2023							
		-Three-month period ended June 30, 2022							
		-December 24, 2021 (Date of Acquisition) to March 31, 2022							
Bhabani Blunt Hairdressing Private	Sharp & Tannan	-Year ended March 31, 2023							
Limited		-Three-month period ended June 30, 2023							
		-Three-month period ended June 30, 2022							
		-March 16, 2022 (Date of Acquisition) to March 31, 2022,							
B:Blunt-Spratt Hairdressing Private	Sharp & Tannan	-Year ended March 31, 2023							
Limited		-Three-month period ended June 30, 2023							
		-Three-month period ended June 30, 2022							
		-March 16,2022 (Date of Acquisition) to March 31, 2022,							
Fusion Cosmeceutics Private Limited	Sharp & Tannan	-Period ended March 31, 2023							
		-Three-month period ended June 30, 2023							
		-April 06, 2022 (Date of Acquisition) to June 30, 2022							
Honasa Consumer General Trading LLC	Shah & Alshamali Associates	-June 23, 2022 (Date of Incorporation) to March 31, 2023							
		-Three-month period ended June 30, 2023							
	Bhabani Blunt Hairdressing Private Limited         B:Blunt-Spratt Hairdressing Private Limited         Fusion Cosmeceutics Private Limited         Honasa Consumer General Trading	Just4Kids Services Private Limited       Sharp & Tannan         Bhabani Blunt Hairdressing Private       Sharp & Tannan         Bhabani Blunt Hairdressing Private       Sharp & Tannan         B:Blunt-Spratt Hairdressing Private       Sharp & Tannan         B:Blunt-Spratt Hairdressing Private       Sharp & Tannan         Fusion Cosmeceutics Private Limited       Sharp & Tannan         Honasa Consumer General Trading       Shah & Alshamali							

# Subsidiaries not audited by us

#### Honasa Consumer Limited (formerly known as Honasa Consumer Private Limited) CIN: U74999DL2016PLC306016

Annexure I - Restated Ind AS Summary Statement of Assets and Liabilities (All amounts in Rs. million, except as otherwise stated)

				Standalone		
	Notes	As at	As at	solidated As at	As at	As at
		June 30, 2023	June 30, 2022	March 31, 2023	March 31, 2022	March 31, 2021
Assets Non-current assets						
Property, plant and equipment	3(a)	131.77	53.96	134.25	43.71	11.26
	3(a) 3(b)	131.//	0.90		45./1	11.20
Capital work in progress	· · ·				1 722 00	-
Goodwill Other intangible assets	4(a) & 7	527.75 1,031.87	1,888.38	527.75 1,036.72	1,732.90 1,107.28	-
Right-of-use assets	4(b) 6	579.52	1,275.29 670.39	825.91	532.14	199.60
Intangible assets under development	5	-	-		18.83	-
Financial assets	2				10:00	
i. Other financial assets	9	1,014.06	1,207.68	790.00	846.16	60.61
Income tax assets (net)	10	37.66	48.18	40.87	48.61	1.52
Deferred tax assets (net)	24	5.18	-	-	-	-
Other non-current assets	15	1.20	3.18	4.27	-	-
Total non-current assets	_	3,329.01	5,147.96	3,359.77	4,329.63	272.99
Current assets						
Inventories	11	1,413.57	1,017.58	1,139.27	658.52	413.47
Financial assets	11	1,415.57	1,017.56	1,159.27	058.52	415.47
i. Investments	8	2,817.74	2,881.53	2,600.38	3,385.09	1,644.26
ii. Trade receivables	12	1,385.58	708.80	1,277.04	727.86	338.43
iii. Cash and cash equivalents	13	110.08	244.51	82.55	337.45	97.59
iv. Bank balances other than cash and cash equivalents	14	659.62	639.20	598.02	539.40	109.95
v. Other financial assets	9	275.81	54.29	264.85	46.32	4.48
Other current assets	15 _	488.86 7,151.26	352.89 5,898.80	<u>342.27</u> 6,304.38	325.85 6,020.49	145.22 2,753.40
Total current assets	-	7,151.26	5,898.80	6,304.38	6,020.49	2,/53.40
Total assets	-	10,480.27	11,046.76	9,664.15	10,350.12	3,026.39
Equity and liabilities						
Equity						
Equity share capital	16	1,363.36	1,360.46	1,363.36	0.13	0.13
Instruments entirely in the nature of equity	17	17,929.36	17,929.36	17,929.36	17,929.36	-
Other equity	18	(12,910.09)	(12,280.12)	(13,233.71)	(10,873.25)	(17,651.56)
Equity attributable to equity holders of the parent	-	6,382.63	7,009.70	6,059.01	7,056.24	(17,651.43)
Non-controlling interest Total equity	-	6,382.63	116.33 7,126.03	6,059.01	7,056.24	(17,651.43)
Total equity	-	0,562.05	7,120.05	0,037.01	7,030.24	(17,051.45)
Non-current liabilities						
Financial liabilities	10					
i. Borrowings	19	-	-	-	-	19,539.99
ii. Lease liabilities iii. Other financial liabilities	6	470.22	623.36	739.38	497.96	185.88
	20	-	607.71	-	598.81	-
Provisions Deferred tax liabilities (net)	21 24(b)	59.47 26.87	43.89 56.55	60.61 14.10	35.54 85.60	9.55 14.20
Total non-current liabilities	24(0) -	556.56	1,331.51	814.09	1,217.91	19,749.62
	-					
Current liabilities						
Financial liabilities i. Borrowings	19	67.90	59.24	36.09	35.86	
ii. Lease liabilities	6	141.31	83.53	146.43	62.47	17.43
iii. Trade payables	23	141.51	05.55	140.45	02.47	17.45
(a) Total outstanding due of micro enterprises and small enterprises		110.83	106.34	86.59	34.99	121.27
(b) Total outstanding due of creditors other than micro enterprises		2,579.25	2,077.38	1,880.13	1,668.53	682.15
and small enterprises		_,	_,	-,	-,	
iv. Other financial liabilities	20	282.96	131.43	373.33	129.53	45.13
Provisions	21	50.29	28.47	40.34	23.89	9.46
Other current liabilities	22	253.50	101.34	188.76	120.70	52.76
Income tax liability (net)	24(a) _	55.04	1.49	39.38	-	-
Total current liabilities	-	3,541.08	2,589.22	2,791.05	2,075.97	928.20
Total liabilities Total equity and liabilities	-	4,097.64 10,480.27	<u>3,920.73</u> 11,046.76	3,605.14 9,664.15	3,293.88 10,350.12	20,677.82 3,026.39
rotar cyurty and natinities	=	10,400.27	11,040.70	9,004.15	10,000.12	3,020.39

The above statement should be read with Annexure V, Annexure VI and Annexure VII to the Restated Ind AS Summary Statements.

As per our report of even date For S.R. Batliboi & Associates LLP For and on behalf of the Board of Directors of Chartered Accountants ICAI firm registration number: 101049W/E300004 per Rajeev Kumar

Partner Membership no.: 213803

Place: Bengaluru Date: October 13, 2023 Honasa Consumer Limited (formerly known as Honasa Consumer Private Limited)

Varun Alagh Director & Chief Executive Officer DIN: 07597289

Ghazal Alagh Director DIN: 07608292 Raman Preet Sohi Chief Financial Officer

Dhanraj Dagar Company Secretary Membership no.: ACS33308

Place: Gurugram Date: October 13, 2023

# Honasa Consumer Limited (formerly known as Honasa Consumer Private Limited) CIN: U74999DL2016PLC306016

Annexure II - Restated Ind AS Summary Statement of Profit and Loss (All amounts in Rs. million, except as otherwise stated)

(In anothis in its. million, except as other wise stated)		Consolidated			Standalone	
	Notes	For the three months period ended June 30, 2023	For the three months period ended June 30, 2022	For the year ended March 31, 2023	For the year ended March 31, 2022	For the year ended March 31, 2021
Income						
Revenue from operations	25	4,644.87	3,122.45	14,927.48	9,434.65	4,599.90
Other income Total income (I)	26	4,770.97	43.13 3,165.58	225.20 15,152.68	208.80 9,643.45	<u>121.11</u> 4,721.01
Expenses						
Purchases of traded goods	27	1,618.94	1,225.22	5,024.23	3,047.68	1,607.77
Increase in inventories of traded goods	28	(273.26)	(368.66)	(556.90)	(213.29)	(280.71)
Employee benefits expenses	29	445.06	387.48	1,648.80	788.46	277.59
Depreciation and amortization expenses Finance costs	30 31	64.92 14.75	48.15 10.94	249.64 66.63	68.95 30.05	17.12 9.75
Other expenses	32	2,561.03	2,002.76	8,583.71	5,697.21	2,723.15
Change in fair valuation of preference shares	19	-	-	-	-	13,612.43
Total expenses (II)		4,431.44	3,305.89	15,016.11	9,419.06	17,967.10
Restated Profit/(loss) before exceptional items and taxes (III=I-II) Exceptional items (IV)		339.53	(140.31)	136.57	224.39	(13,246.09)
Impairment loss on goodwill and other intangible assets	4&7		-	(1,546.97)	-	-
Restated Profit/(loss) before tax (V=III+IV)		339.53	(140.31)	(1,410.40)	224.39	(13,246.09)
Tax expenses Current tax	24(b)	83.67	4.06	171.78	64.11	61.89
Deferred tax charge/(credit)	24(b)	8.71	(29.11)	(72.52)	15.85	14.17
Total tax expenses (VI)		92.38	(25.05)	99.26	79.96	76.06
Restated Profit/(loss) (VII=V-VI)		247.15	(115.26)	(1,509.66)	144.43	(13,322.15)
Other comprehensive income/(loss) (OCI)						
Items that will not be reclassified to profit or loss in subsequent periods: Re-measurement gains/(losses) on defined benefit plans Income tax effect on above	24(b)	(4.51) 1.12	0.23 (0.06)	4.36 (1.02)	1.38 (0.34)	0.11 (0.03)
Items that will be reclassified to profit or loss in subsequent years:		(0.13)		(0.55)		
Net exchange loss on translation of foreign operations Other comprehensive (loss)/income, net of tax (VIII)		(0.13)	0.17	(0.55) 2.79	1.04	0.08
Restated Total comprehensive income/(loss) (IX=VII+VIII)		243.63	(115.09)	(1,506.87)	145.47	(13,322.07)
Restated Profit/(Loss) Attributable to:		247.15	(115.26)	(1,509.66)	144.43	(13,322.15)
Equity holders of the parent Non-controlling interests		259.62 (12.47)	(92.96) (22.30)	(1,428.09) (81.57)	157.15 (12.72)	(13,322.15)
Other comprehensive (loss)/income		(3.52)	0.17	2.79	1.04	0.08
Attributable to: Equity holders of the parent		(3.52)	0.17	2.77	1.03	0.08
Non-controlling interests		-	-	0.02	0.01	-
Restated total comprehensive income/(loss) Attributable to:		243.63	(115.09)	(1,506.87)	145.47	(13,322.07)
Equity holders of the parent Non-controlling interests		256.10 (12.47)	(92.79) (22.30)	(1,425.32) (81.55)	158.18 (12.71)	(13,322.07)
Restated Earnings/(loss) per equity share *	33					
Basic, computed on the basis of Restated Profit/(loss) attributable to equity						
holders of the parent Equity shares, Nominal value of Rs 10 each		0.85	(0.30)	(4.66)	0.53	(98.35)
Equity shares, Nominal value of Rs 90 each** Equity shares, Nominal value of Rs 100 each ** Diluted, computed on the basis of Restated Profit/(loss) attributable to		-	(0.30)	-	0.53	(98.35)
equity holders of the parent Equity shares, Nominal value of Rs 10 each		0.83	(0.30)	(4.66)	0.52	(98.35)
Equity shares, Nominal value of Rs 90 each** Equity shares, Nominal value of Rs 90 each **		-	(0.30)		0.53	(98.35)
* Not annualised for June 30, 2023 and June 30, 2022						

\* Not annualised for June 30, 2023 and June 30, 2022 \*\* Each equity share of face value of Rs.100 per share, with effect from April 28, 2022. Equity shares of face value of Rs.10 per share and one equity share of face value of Rs.90 per share, with effect from April 28, 2022. Equity shares of face value of Rs.10 per share and one equity share of face value of Rs.90 per share, with effect from April 28, 2022. Rs.90 per share were bought back on September 22, 2022 for Rs.90 per share. Hence there is no basic and diluted EPS for equity shares of face value of Rs. 100 each. (Refer note 33)

The above statement should be read with Annexure V, Annexure VI and Annexure VII to the Restated Ind AS Summary Statements.

As per our report of even date For S.R. Batliboi & Associates LLP Chartered Accountants ICAI firm registration number: 101049W/E300004 For and on behalf of the Board of Directors of Honasa Consumer Limited (formerly known as Honasa Consumer Private Limited)

per Rajeev Kumar Partner Membership no.: 213803

Place: Bengaluru Date: October 13, 2023 Varun Alagh Director & Chief Executive Officer DIN: 07597289

Ghazal Alagh Director DIN: 07608292 Raman Preet Sohi Chief Financial Officer

Dhanraj Dagar Company Secretary Membership no.: ACS33308

Place: Gurugram Date: October 13, 2023

# Honasa Consumer Limited (formerly known as Honasa Consumer Private Limited) CIN: U74999DL2016PLC306016 Annexure III - Restated Ind AS Summary Statement of Cash flows (All amounts in Rs. millions , except as otherwise stated)

(All amounts in Rs. millions, except as otherwise stated)	Consolidated			Standalone	
	For the three months period ended June 30, 2023	For the three months period ended June 30, 2022	For the year ended March 31, 2023	For the year ended March 31, 2022	For the year ended March 31, 2021
A Operating activities					
<ol> <li>Restated Profit/(loss) before tax</li> <li>Non-cash adjustments to reconcile Profit/(loss) before tax to net cash flows:</li> </ol>	339.53	(140.31)	(1,410.40)	224.39	(13,246.09)
Depreciation of property, plant and equipment	11.09	3.37	25.72	7.56	2.97
Amortisation of intangible assets	4.85	19.31	71.54	10.52	0.01
Depreciation of right-of-use-assets Expected credit loss allowance (allowance for bad and doubtful debts)	48.98 20.60	25.47 10.74	152.38 48.09	50.87 5.34	14.14 2.98
Provision for slow moving inventory	13.96	19.78	79.33	8.91	3.95
Loss on disposal of property, plant and equipment (net)	11.00	-	-	0.40	0.12
Provision for doubtful advances	-	8.00	-	-	-
Share based payments expenses (equity settled)	56.79	60.65	273.91	167.75	41.54
Share based payments expenses (cash settled) Impairment loss on goodwill and other intangible assets	-	7.59	7.59 1,546.97	20.15	-
Fair value (gain)/loss on investments	(48.08)	28.71	(17.12)	(88.84)	(76.64)
Change in fair valuation of preference shares	-	-	-	-	13,612.43
Gain on sale of investments	(1.70)	(16.18)	(77.41)	(43.46)	(22.21)
Foreign exchange fluctuation gain (net)	1.44	1.54	-	-	-
Gain on lease modification Interest income	(24.14) (33.29)	(23.42)	(110.02)	(66.59)	(19.38)
Finance costs	(33.29) 14.75	(23.42) 10.94	(110.02) 66.63	(66.59) 30.05	(19.38) 9.75
3 Operating cash flow before working capital changes [1+2]	415.78	16.19	657.21	327.05	323.57
4 Movement in working capital:					
(Increase)/decrease in trade receivables	(130.58)	12.83	(592.85)	(331.17)	(235.35)
Increase in other financial assets	(27.48)	(27.80)	(264.44)	(10.05)	(10.45)
Increase in trade payables	723.35	463.69	246.43	874.39	584.41
(Decrease)/increase in financial liabilities	(63.45)	30.92	22.71	4.69	34.41
Increase in provisions Increase in inventories	4.30 (288.26)	10.22 (370.14)	42.94 (549.90)	27.20 (212.70)	13.31 (280.71)
Increase/(decrease) in other liabilities	(288.20) 64.75	(28.04)	(349.90) 61.95	9.43	37.86
Increase in other current assets	(146.99)	(27.00)	(14.94)	(148.33)	(106.94)
5 Cash flow generated from/(used in) operating activities [3+4]	551.42	80.87	(390.89)	540.51	360.11
6 Income tax paid 7 Net cash flow generated from/(used in) operating activities [5-6]	(64.80) 486.62	(2.08)	(124.65) (515.54)	(94.63) 445.88	(62.85) 297.26
	480.02	/8.//	(515.54)	445.88	237.20
B Investing activities Purchase of property, plant and equipment (including capital work in progress, capital					
advances and payable for capital goods)	(24.42)	(14.79)	(117.19)	(14.08)	(10.20)
Purchase of other intangible assets	-	-	-	(12.20)	-
Proceeds from sale of property, plant and equipment and intangible assets	16.62	-	-	-	-
Payment of initial direct costs on leases	-	-	(8.13)	-	-
(Investment in)/Redemption of bank deposits	(262.10)	(431.40)	49.94	(1,195.95)	81.77 (749.87)
Purchase of current investment Redemption of current investment	(374.61) 207.03	(170.25) 661.27	(1,545.72) 2,424.95	(6,104.47) 4,496.65	(749.87) 447.73
Interest received	10.38	13.06	89.11	28.07	24.51
Acquisition of subsidiaries, net of cash acquired	-	(139.17)	(139.17)	(1,633.06)	-
Acquisition of business, net of cash acquired	-	-		(562.53)	-
Settlement of consideration payable	-	(20.53)	(20.53)	-	-
Settlement of NCI Liability Acquisition of NCI	-	-	(4.63) (300.00)	-	-
Net cash flow generated from/(used in) investing activities	(427.10)	(101.81)	428.63	(4,997.57)	(206.06)
C Financing activities					
Repayment of current borrowings	-	(18.90)	(24.70)	-	-
Proceeds from issuance of NCCCPS	-		-	4,863.87	-
Proceeds from issuance of equity shares, net of share issue expenses	(40.05)	(12.74)	49.01	1.39	0.90
Principal repayment of lease liabilities Interest on lease liabilities	(49.05) (12.23)	(17.26) (9.27)	(98.23) (55.65)	(27.24) (25.75)	(3.92) (8.05)
Finance cost paid	(12.23)	(1.67)	(10.99)	(4.30)	(1.70)
Net cash flows (used in)/generated from financing activities	(63.80)	(59.84)	(140.56)	4,807.97	(12.77)
D Net (decrease)/increase in cash and cash equivalents [A+B+C]	(4.28)	(82.86)	(227.47)	256.28	78.43
D Act (decrease) increase in cash and cash equivalents [A+D+C]	(4.20)		(227.47)	250.20	/0.45
E Cash and cash equivalents at the beginning of the period/year	46.46	303.88	303.88	97.59	19.16
Less: Bank overdraft on date of acquisition during the period/year (Refer note - 44)	-	(29.95)	(29.95)	(49.99)	-
Cash and cash equivalents at the end of the period/year [D+E]	42.18	191.07	46.46	303.88	97.59
Components of cash and cash equivalents (Refer note 13)					
Balance with banks					
- on current accounts	109.12	243.39	80.22	336.43	97.24
- Cash in hand Less: Bank overdraft (Refer note 19)	0.96 (67.90)	1.12 (53.44)	2.33 (36.09)	1.02 (33.57)	0.35
Total cash and cash equivalents	42.18	191.07	46.46	303.88	97.59

(This space has been intentionally left blank.)

# Honasa Consumer Limited (formerly known as Honasa Consumer Private Limited) CIN: U74999DL2016PLC306016 Annexure III - Restated Ind AS Summary Statement of Cash flows (All amounts in Rs. millions, except as otherwise stated)

#### Explanatory note on Restated Ind AS Summary Statement of Cash Flows

Reconciliation between opening and closing Restated Ind AS Summary Statement of Assets and Liabilities for liabilities arising from financing activities:

	Opening balance	Additions due to acquisition	Cash flows	Non- cash movement	Closing balance
June 30, 2023					
Short-term borrowings (excluding bank overdraft facilities)	-	-	-	-	-
Net movement in bank overdraft facilities	36.09	-	31.81	-	67.90
Lease liabilities (including interest)	885.81	-	(61.28)	(213.00)	611.53
Total liabilities from financing activities	921.90	-	(29.47)	(213.00)	679.43
June 30, 2022					
Short-term borrowings (excluding bank overdraft facilities)	2.29	22.41	(18.90)	-	5.80
Net movement in bank overdraft facilities	33.57	29.95	(10.08)	-	53.44
Lease liabilities (including interest)	560.43	-	(26.53)	172.99	706.89
Total liabilities from financing activities	596.29	52.36	(55.51)	172.99	766.13

	Opening balance	Additions due to acquisition	Cash flows	Non- cash movement	Closing balance
March 31, 2023					
Short-term borrowings (excluding bank overdraft facilities)	2.29	22.41	(24.70)	-	-
Net movement in bank overdraft facilities	33.57	29.95	(27.43)	-	36.09
Lease liabilities (including interest)	560.43	-	(153.88)	479.26	885.81
Total liabilities from financing activities	596.29	52.36	(206.01)	479.26	921.90
	Opening balance	Additions due to acquisition	Cash flows	Non- cash movement	Closing balance
March 31, 2022					
Borrowings - NCCCPS	19,539.99	-	-	(19,539.99)	-
Short-term borrowings (excluding bank overdraft facilities)	-	2.29	-	-	2.29
Net movement in bank overdraft facilities	-	49.99	(16.42)	-	33.57
Lease liabilities (including interest)	203.31	119.88	(52.99)	290.23	560.43

	Opening balance	Additions due to acquisition	Cash flows	Non- cash movement	Closing balance
March 31, 2021					
Borrowings - NCCCPS	5,927.56	-	-	13,612.43	19,539.99
Lease liabilities (including interest)	0.32	-	(11.97)	214.96	203.31
Total liabilities from financing activities	5,927.88	-	(11.97)	13,827.39	19,743.30

The above statement should be read with Annexure V, Annexure VI and Annexure VII to the Restated Ind AS Summary Statements.

As per our report of even date For S.R. Batliboi & Associates LLP Chartered Accountants ICAI firm registration number: 101049W/E300004

per Rajeev Kumar Partner Membership no.: 213803 Place: Bengaluru Date: October 13, 2023

Varun Alagh Director & Chief Executive Officer DIN: 07597289

Ghazal Alagh Director

DIN: 07608292

Raman Preet Sohi Chief Financial Officer

Dhanraj Dagar Company Secretary

Membership no.: ACS33308

Place: Gurugram Date: October 13, 2023

#### Honasa Consumer Limited (formerly known as Honasa Consumer Private Limited) CIN: U74999DL2016PLC306016 Annexure IV - Restated Ind AS Summary Statement of Changes in equity

(All amounts in Rs. million, except as otherwise stated)

a) Equity share capital		Consolidated					
Particulars			As at				
		June 30, 2022	March 31, 2023	March 31, 2022	March 31, 2021		
i) Equity shares of Rs. 10 each issued, subscribed and fully paid							
Opening balance	1,363.36	0.10	0.10	0.10	0.10		
Add: Issued during the period / year [Refer note (a) to (c) below]	-	1,360.33	1,363.26	0.00	0.00		
Closing balance	1,363.36	1,360.43	1,363.36	0.10	0.10		

(a) During the year ended March 31, 2023, March 31, 2022 and March 31, 2021, the Holding Company has issued 33,476, 31 and 18 equity shares respectively, to the employees on exercise of employee stock options

(b) During the year ended March 31, 2023, the Holding Company issued 259,460 equity shares of Rs. 10 each other than shares issued in accordance with Section 63 of the Act in the ratio of 12,899:1 to all equity shareholders with equity shares of face value of Rs 10 each on May 11, 2022. Also Refer note - 16.

(c) Represents Rs. 310 and Rs 180 for year ended March 31, 2022 and March 31, 2021 respectively.

	Consolidated				Standalone
Particulars			As at		
	June 30, 2023	June 30, 2022	March 31, 2023	March 31, 2022	March 31, 2021
ii) Equity shares of Rs. 100 each issued, subscribed and fully paid					
Opening balance	-	0.03	0.03	0.03	0.03
Less: Share split during the period / year (refer note (a) below)	-	(0.03)	(0.03)	-	-
Closing balance	-	-	-	0.03	0.03

(a) Pursuant to the approval of the shareholders accorded in the Extraordinary General Meeting (EGM) of the Holding Company held on April 28, 2022, each equity share of face value of Rs.100 per share was split into one equity share of face value of Rs.10 per share. with effect from April 28, 2022.

	Conso	lidated		Standalone
		As at		
June 30, 2023	June 30, 2022	March 31, 2023	March 31, 2022	March 31, 2021
-	-	-	-	-
-	0.03	0.03	-	-
-	-	(0.03)	-	-
-	0.03	-	-	-
	June 30, 2023 - - - -	June 30, 2023 June 30, 2022	June 30, 2023 June 30, 2022 March 31, 2023 	As at           June 30, 2023         June 30, 2022         March 31, 2023         March 31, 2022           -         -         -         -         -           -         0.03         0.03         -         -           -         -         (0.03)         -         -

(a) Pursuant to the approval of the shareholders accorded in the Extraordinary General Meeting (EGM) of the Holding Company held on April 28, 2022, each equity share of face value of Rs.10 per share was split into one equity share of face value of Rs.10 per share. with effect from April 28, 2022.

(b) Pursuant to the approval of the Board of directors on September 13, 2022, equity share of face value of Rs.90 per share were bought back on September 22, 2022 for Rs.90 per share.

#### b) Instruments entirely in the nature of equity

		Conso	lidated		Standalone		
Particulars		As at					
rarucuars	June 30, 2023	June 30, 2022	March 31, 2023	March 31, 2022	March 31, 2021		
i) 0.001% Non-Cumulative Compulsorily Convertible Preference Shares (NCCCPS) of Rs. 10 each, fully paid							
Opening balance	17,929.36	17,929.36	17,929.36	-	-		
Add: Issued during the period / year [refer note (ii)]	-	-	-	0.02	-		
Add: Reclassified to equity during the period / year [refer note (i)]	-	-	-	19,539.99	-		
Less: Reclassified to securities premium as per Companies Act, 2013 [refer note (i)]	-	-	-	(1,610.65)	-		
Closing balance	17,929.36	17,929.36	17,929.36	17,929.36	-		

Note (i): In respect of Non-Cumulative Compulsorily convertible preference shares ('NCCCPS'), the NCCCPS holders of the Holding Company, in terms of the shareholders agreement, had exit rights including requiring the Holding Company to buy back shares held by them. Accordingly, on transition to Ind AS, since the redemption feature is conditional upon an event not under the control of the issuer, and may require entity to deliver cash, which issuer cannot avoid, NCCCPS are classified as liability at fair value of Rs. 19,539.99 million as at March 31, 2021 and the change in fair value of Itability of Rs. 13,612.43 million has been recognized as an expense in the Restated Ind AS Summary Statement of Profit and Loss for the year ended March 31, 2021. Further, subsequently on April 01, 2021, the Holding Company and the NCCCPS holders have agreed to waive the buy-back rights granted to the NCCCPS holders under the shareholders agreement. Hence, the fair value of NCCCPS liability amounting to Rs. 19,539.99 million has been classified from borrowings to instruments entirely in the nature of equity to the extent of Rs. 17,929.34 million and Rs. 1,610.65 million representing securities premium on the NCCCPS has been reclassified to other equity. Also, Refer note 17, 19 and 47.

Note (ii): The Company has issued 902 Class E NCCCPS of Rs 10 each during the year ended March 31, 2022, at a premium of Rs 2.24 million per share and 839 Class F NCCCPS of Rs 10 each during the year ended March 31, 2022 at a premium of Rs 3.39 million per share.

#### Honasa Consumer Limited (formerly known as Honasa Consumer Private Limited) CIN: U74999DL2016PLC306016

Annexure IV - Restated Ind AS Summary Statement of Changes in equity (All amounts in Rs. million, except as otherwise stated)

c) Other equity

		Reserve and Surplus			Other comprehensive income	- Attributable to the	Non-controlling interest	
	Retained earnings (Note 18)	Securities premium (Note 18)	Employee stock option outstanding reserve (Note 18)	Capital redemption reserve (Note 18)	Foreign currency translation reserve (Note 18)	owners of the parent	('NCI')	Total
At April 01, 2023 (Consolidated)	(18,932.66)	5,194.55	504.92	0.03	(0.55)	(13,233.71)	-	(13,233.71)
Restated Profit/(Loss) for the period	259.62	-	-	-	-	259.62	(12.47)	247.15
Other comprehensive income/(loss)								
- Remeasurement gain/(loss) on defined benefit plans, net of tax effect	(3.39)	-	-	-	-	(3.39)	-	(3.39)
- Net exchange loss on translation of foreign operations	-	-	-	-	(0.13)	(0.13)	-	(0.13)
Total comprehensive income/(loss)	256.23	-	-	-	(0.13)	256.10	(12.47)	243.63
Add: Share based payment expense for the period (Refer note 39)	-	-	56.79	-	-	56.79	-	56.79
Less: Transferred to securities premium on exercise of stock options	-	-	-	-	-	-	-	-
Add: Premium received on issue of equity shares	-	-	-	-	-	-	-	-
Less: Transaction cost on issue of equity shares	-	-	-	-	-	-	-	-
Less: Change in fair value of non-controlling interest liability (Refer note 20)	23.20	-	-	-	-	23.20	-	23.20
Less: Utilised on issue of bonus share	-	-	-	-	-	-	-	-
Add/(less): Reclass for Non-controlling interest (Refer note 20 and 44)	(12.47)	-	-	-	-	(12.47)	12.47	-
Add/ (less): Transfer to Capital redemption reserve on buyback of equity shares		-	-	-	-	-	-	-
As at June 30, 2023	(18,665.70)	5,194.55	561.71	0.03	(0.68)	) (12,910.09)		(12,910.09)
At April 01, 2022 (Consolidated)	(17,585.30)	6,504,71	207.34	_	_	(10.873.25)	_	(10,873.25)
Restated loss for the period	(17,505.50) (92.96)		207.54	_		(10,075.25)	(22.30)	(115.26
Other comprehensive income/(loss)	()=:>0)					()2:)0)	(22:00)	(115.20)
- Remeasurement gain/(loss) on defined benefit plans, net of tax effect	0.17	-	-	-	-	0.17	-	0.17
Total comprehensive income/(loss)	(92.79)	-	-	-	-	(92.79)	(22.30)	(115.09)
Add: Share based payment expense for the year (Refer note 39)	-	-	60.65	-	-	60.65	-	60.65
Add: Modification of Stock appreciation rights from cash settled to equity settled (Refer note 39)	-	-	27.74	-	-	27.74	-	27.74
Add: NCI portion on acquisition of subsidiary (Refer note 44)	-	-	-	-	-	-	127.12	127.12
Less: Transaction cost on issue of equity shares	-	(12.71)	-	-	-	(12.71)	-	(12.71)
Less: Change in fair value of non-controlling interest liability (Refer note 20)	(17.92)		-	-	-	(17.92)	-	(17.92)
Less: Utilised on issue of bonus share	-	(1,360.33)	-	-	-	(1,360.33)	-	(1,360.33)
Add/(less): Reclass for Non-controlling interest (Refer note 20 and 44)	(11.51)	-	-	-	-	(11.51)	11.51	-
As at June 30, 2022	(17,707.52)	5,131.67	295.73	-	-	(12,280.12)	116.33	(12,163.79)
At April 01, 2022 (Consolidated)	(17,585.30)	6,504.71	207.34	-	_	(10.873.25)		(10,873.25)
Restated Loss for the year	(1,428.09)	-	-	-	-	(1,428.09)	(81.57)	(1,509.66)
Other comprehensive income/(loss)								
- Remeasurement gain/(loss) on defined benefit plans, net of tax effect	3.32	-	-	-	-	3.32	0.02	3.34
<ul> <li>Net exchange loss on translation of foreign operations</li> </ul>	-	-	-	-	(0.55)		-	(0.55)
Total comprehensive income/(loss)	(1,424.77)	-	-	-	(0.55)		(81.55)	(1,506.87)
Add: Premium received on issue of equity shares	-	58.81	-	-	-	58.81	-	58.81
Less: Transaction cost on issue of equity shares	-	(12.71)	-	-	-	(12.71)	-	(12.71)
Add: Share based payment expense for the year (Refer note 39)	-	-	273.91	-	-	273.91	-	273.91
Add: Modification of Stock appreciation rights from cash settled to equity settled (Refer note 39)	-	-	27.74	-	-	27.74	-	27.74
Less: Transferred to securities premium on exercise of stock options	-	4.07	(4.07)	-	-	-	-	-
Add/(less): Reclass for Non-controlling interest (Refer note 20 and 44)	(47.91)	-	-	-		(47.91) 331.87	47.91	-
Less: Change in fair value of non-controlling interest liability (Refer note 20) Less: Utilised on issue of bonus share	331.87	(1,360.33)	-	-	-	(1,360.33)	-	331.87 (1,360.33)
Add: NCI portion on acquisition of subsidiary (Refer note 44)	-	(1,500.55)	-	-	-	(1,360.33)	127.12	(1,360.33)
Less: Acquisition of NCI (Refer note 44)	(206.52)	-	-	-	-	(206.52)	(93.48)	(300.00)
Add/ (less): Transfer to Capital redemption reserve on buyback of equity shares	(206.32) (0.03)	-	-	0.03	-	(200.52)	(95.48)	(300.00
Add (less). Hanslet to Capital redemption reserve on ouyback of equity shares At March 31, 2023 (Consolidated)	(18.932.66)	5,194,55	504.92	0.03	(0.55)	(13.233.71)		(13,233.71)

#### Honasa Consumer Limited (formerly known as Honasa Consumer Private Limited) CIN: U74999DL2016PLC306016

Annexure IV - Restated Ind AS Summary Statement of Changes in equity (All amounts in Rs. million, except as otherwise stated)

#### (in anomis in its: minor, except as one)

) Other equity (continued)								
		Reserv	e and Surplus					
	Retained earnings (Note 18)	Securities premium (Note 18)	Employee stock option outstanding reserve (Note 18)	Capital redemption reserve (Note 18)	Attributable to the owners of the parent	Non-controlling interest ('NCI')	Total	
At April 01, 2021 (Standalone)	(17,719.98)	20.08	48.34	-	(17,651.56)	-	(17,651.56)	
Restated Profit/(loss) for the year	157.15	-	-	-	157.15	(12.72)	144.43	
Other comprehensive income								
- Remeasurement gain on defined benefit plans, net of tax effect	1.03	-	-	-	1.03	0.01	1.04	
Total comprehensive income/(loss)	158.18	-	-	-	158.18	(12.71)	145.47	
Add: Premium towards NCCCPS on reclassification from liability to equity (refer note 17)	-	1,610.65	-	-	1,610.65	-	1,610.65	
Add: Premium on issue of NCCCPS	-	4,863.85	-	-	4,863.85	-	4,863.85	
Add: Share based payment expense for the year (refer note 39)	-	-	167.74	-	167.74	-	167.74	
Less: Transferred to securities premium on exercise of stock options	-	8.74	(8.74)	-	-	-	-	
Add: Premium received on issue of equity shares	-	6.26	-	-	6.26	-	6.26	
Less: Transaction cost on issue of shares	-	(4.87)	-	-	(4.87)	-	(4.87)	
Less: Change in fair value of non-controlling interest liability (refer note 20)	(10.79)	-	-	-	(10.79)	-	(10.79)	
Add/(less): Reclass for Non-controlling interest (Refer note 20 and 44)	(12.71)	-	-	-	(12.71)	12.71	-	
At March 31, 2022 (Consolidated)	(17,585.30)	6,504.71	207.34	-	(10,873.25)	-	(10,873.25)	

		Reserve	and Surplus				
	Retained earnings (Note 18)	Securities premium (Note 18)	Employee stock option outstanding reserve (Note 18)	Capital redemption reserve (Note 18)	Attributable to the owners of the parent	Non-controlling interest ('NCI')	Total
At April 01, 2020 (Standalone)	(4,397.91)	18.76	7.22	-	(4,371.93)	-	(4,371.93)
Restated Loss for the year	(13,322.15)	-	-	-	(13,322.15)	-	(13,322.15)
Other comprehensive income							
- Remeasurement gain on defined benefit plans, net of tax effect	0.08	-	-	-	0.08	-	0.08
Total comprehensive income/(loss)	(13,322.07)	-	-	-	(13,322.07)	-	(13,322.07)
Add: Share based payment expense for the year (refer note 39)	-	-	41.54	-	41.54	-	41.54
Less: Transferred to securities premium on exercise of stock options		0.42	(0.42)	-	-	-	-
Add: Premium received on issue of equity shares	-	0.90	-	-	0.90	-	0.90
At March 31, 2021 (Standalone)	(17,719.98)	20.08	48.34	-	(17,651.56)	-	(17,651.56)

The above statement should be read with Annexure V, Annexure VI and Annexure VII to the Restated Ind AS Summary Statements.

#### For S.R. Batliboi & Associates LLP

Chartered Accountants ICAI firm registration number: 101049W/E300004

per **Rajeev Kumar** Partner Membership no.: 213803

Place: Bengaluru Date: October 13, 2023 For and on behalf of the Board of Directors of Honasa Consumer Limited (formerly known as Honasa Consumer Private Limited)

Varun Alagh Director & Chief Executive Officer DIN: 07597289 
 Ghazal Alagh
 Raman Preet Sohi

 Director
 Chief Financial Officer

 DIN: 07608292

Dhanraj Dagar Company Secretary Membership no.: ACS33308

Place: Gurugram Date: October 13, 2023

CIN: U74999DL2016PLC306016

Annexure V - Summary of Material accounting policies and explanatory notes forming part of Restated Ind AS Summary Statements

(All amounts in Rs. million, except as otherwise stated)

#### 1 (a) Corporate Information

Honasa Consumer Limited (formerly known as Honasa Consumer Private Limited) ("the Company" or "Holding Company" or "Parent Company"), together with its subsidiaries (collectively, the Group), is principally engaged in trading of variety of beauty and personal care products and related services with products across baby care, skin care, hair and other related personal care categories, which are manufactured through third party contract manufacturers under the brand name of "Mamaearth," The Derma Co', 'BBlunt', 'Aqualogica', 'Ayuga' and 'Dr.Sheth's' and services comprises of beauty salon and hair styling services (under the trademark 'BBlunt') as well as content development and influencer marketing (with its online platform 'Momspresso.com'). The Company, together with its subsidiaries, sells its products and services primarily in India. The Company is a public limited company domiciled in India and is incorporated under the provisions of the Companies Act. The registered office of the Company is located at Unit N0 - 404, 4th floor, City Centre, Plot No 05, Sector-12, Dwarka, New Delhi - 110075.

The Company has converted from Private Limited Company to Public Limited Company, pursuant to a special resolution passed in the extraordinary general meeting of the shareholders of the Company held on October 26, 2022 and consequently the name of the Company has changed to Honasa Consumer Limited pursuant to a fresh certificate of incorporation by the Registrar of Companies on November 11, 2022.

The Group's Restated Ind AS summary statements for the three months period ended June 30, 2023 and June 30, 2022 and year ended March 31, 2023, March 31, 2022 and March 31, 2021 were approved for issue in the meeting of the Board of directors held on October 13, 2023.

#### 1 (b) Group Information

Information about subsidiaries

The restated Ind AS summary statements of the Group includes subsidiaries listed in the table below:

Name of Company (Nature of Business)	CIN No.	Country of incorporation	Ownership interest as on June 30, 2023	Ownership interest as on June 30, 2022	Ownership interest as on March 31, 2023	Ownership interest as March 31, 2022	Ownership interest as March 31, 2021
Fusion Cosmeceutics Private Limited (acquired w.e.f. April 06, 2022) (skin care products)	U24230MH2003PTC141101	India	100.00%	65.49%	100.00%	-	-
Just4Kids Services Private Limited (acquired w.e.f. December 24, 2021) (content development and Influencer marketing services)*		India	77.19%	77.19%	77.19%	74.32%	-
PT Honasa Consumer Indonesia (incorporated on February 18, 2022)**	Not Applicable	Indonesia	100.00%	100.00%	100.00%	100.00%	-
Honasa Consumer General Trading L.L.C. (incorporated on June 23, 2022)	Not Applicable	UAE	100.00%	100.00%	100.00%	-	-
<b>Bhabani Blunt Hairdressing Private Limited</b> (acquired w.e.f. March 16, 2022) (hair styling salon and academy)	U93020MH2004PTC148187	India	100.00%	100.00%	100.00%	100.00%	-
B:Blunt Spratt Hairdressing Private Limited (acquired w.e.f. March 16, 2022) (hair styling salon and academy) (100% subsidiary of Bhabani Blunt Hairdressing Private Limited) (hair styling salon and academy)	U93000KA2011PTC058323	India	100.00%	100.00%	100.00%	100.00%	-

\*The Holding Company has a commitment to purchase the remaining shares from the minority shareholders, the commitment is accounted as liability, Refer Note 44.

\*\* This subsidiary is not operational and have no transactions and infusion of capital has not yet been completed.

#### 1.1 Basis of preparation

The restated Ind AS Summary Statements comprises of:

(a) Restated Ind AS Summary Statement of Assets and Liabilities of the Company and its subsidiaries, (the Company together with its subsidiaries hereinafter referred to as "the Group") as at June 30, 2023, June 30, 2022, March 31, 2023 and March 31, 2022, the Restated Ind AS Summary Statement of Profit and Loss (including Other Comprehensive Income/Loss), Restated Ind AS Summary Statement of Changes in Equity and the Restated Ind AS Summary Statement of Cash Flows for the period ended June 30, 2023, June 30, 2022 and year ended March 31, 2023, March 31, 2022 and the summary of material accounting policies and explanatory notes ('Restated Ind AS Consolidated Summary Statements');

(b) Restated Standalone Ind AS Summary Statement of Assets and Liabilities as at March 31, 2021, Restated Standalone Ind AS Summary Statement of Profit and Loss (including Other Comprehensive Income/Loss), Restated Standalone Ind AS Summary Statement of Cash Flows for the year ended March 31, 2021 and the summary of material significant accounting policies and explanatory notes ('Restated Ind AS Standalone Summary Statements).

The paragraph (a) and (b) above are collectively referred to as the "Restated Ind AS Summary Statements".

These Restated Ind AS Summary Statements have been prepared by the management as required under the Securities and Exchange Board of India (Issue of Capital and Disclosure Requirements) Regulations, 2018, as amended ("ICDR Regulations") issued by the Securities and Exchange Board of India (SEBI'), in pursuance of the Securities and Exchange Board of India Act, 1992, in connection with the proposed initial public offering of equity shares of face value of Rs. 10 each of the Holding Company (the "Offer"), in terms of the requirements of:

(a)Section 26 of Part I of Chapter III of the Companies Act, 2013 (the "Act");

(b) the SEBI ICDR Regulations; and

(c) The Guidance Note on Reports in Company Prospectuses (Revised 2019) issued by the Institute of Chartered Accountants of India (ICAI) (the "Guidance Note").

(d) E-mail dated June 24, 2022 received from Book Running Lead Managers, which confirms that the Company should prepare financial statements in accordance with Indian Accounting Standards (Ind AS) and that these financial statements are required for all the three years including stub period, based on email dated October 28, 2021 from Securities and Exchange Board of India ("SEBI") to Association of Investment Bankers of India ("SEBI Letter").

#### Honasa Consumer Limited (formerly known as Honasa Consumer Private Limited) CIN: U74999DL2016PLC306016

Annexure V - Summary of Material accounting policies and explanatory notes forming part of Restated Ind AS Summary Statements (All amounts in Rs. million, except as otherwise stated)

## 1.1 Basis of preparation (continued)

The Restated Ind AS Summary Statements has been compiled from:

(a) Audited Ind AS interim consolidated financial statements of the Group as at and for the three-month period ended June 30, 2023 prepared in accordance with Ind AS 34 as prescribed under Section 133 of the Act read with Companies (Indian Accounting Standards) Rules 2015, (as amended from time to time) and other accounting principles generally accepted in India, along with the presentation requirements of Division II of Schedule III to the Companies Act, 2013, (Ind-AS compliant Schedule III), as applicable which have been approved by the Board of Directors at their meeting held on October 13, 2023;

(b) Audited Ind AS interim consolidated financial statements of the Group as at and for the three-month period ended June 30, 2022 prepared in accordance with Ind AS 34 as prescribed under Section 133 of the Act read with Companies (Indian Accounting Standards) Rules 2015, (as amended from time to time) and other accounting principles generally accepted in India, along with the presentation requirements of Division II of Schedule III to the Companies Act, 2013, (Ind-AS compliant Schedule III), as applicable which have been approved by the Board of Directors at their meeting held on October 13, 2023;

(c) Audited Ind AS consolidated financial statements of the Group as at and for the year ended March 31, 2023 prepared in accordance with Indian Accounting Standards (Ind-AS) notified under the Companies (Indian Accounting Standards) Rules, 2015 (as amended from time to time) and other accounting principles generally accepted in India, along with the presentation requirements of Division II of Schedule III to the Companies Act, 2013, (Ind-AS compliant Schedule III), as applicable which was approved by the Board of Directors at their meeting held on July 25, 2023;

(d) Audited Ind AS consolidated financial statements of the Group as at and for the year ended March 31, 2022 prepared in accordance with Indian Accounting Standards (Ind-AS) notified under the Companies (Indian Accounting Standards) Rules, 2015 (as amended from time to time) and other accounting principles generally accepted in India, along with the presentation requirements of Division II of Schedule III to the Companies Act, 2013, (Ind-AS compliant Schedule III), as applicable which was approved by the Board of Directors at their meeting held on August 31, 2022;

(e) Audited Special Purpose Ind AS standalone financial statements of the Company as at and for the year ended March 31, 2021, which were prepared by the Company after taking into the consideration the requirements of the SEBI Letter and were approved by the Board of Directors at their meeting held on December 15, 2022.

Pursuant to the Companies (Indian Accounting Standard) Second Amendment Rules, 2015, the Group voluntarily adopted March 31, 2022 as reporting date for first time adoption of Indian Accounting Standard (Ind-AS) - notified under the Companies (Indian Accounting Standards) Rules, 2015 (as amended from time to time) and consequently April 1, 2020 as the transition date for preparation of its statutory financial statements as at and for the year ended March 31, 2022. The financial statements as at and for the year ended March 31, 2022, were the first financial statements, prepared in accordance with Ind-AS. Upto the Financial year ended March 31, 2021, the Company prepared its financial statements in accordance with accounting standards notified under the section 133 of the Companies Act 2013, read together with paragraph 7 of the Companies (Accounts) Rules, 2014 ("Indian GAAP" or "Previous GAAP") due to which the Special purpose Ind AS standalone financial statements are not the statutory financial statements under the Companies Act, 2013.

The Special Purpose Ind AS Standalone Financial Statements as at and for the year ended March 31, 2021 have been prepared after making suitable adjustments to the accounting heads from their Indian GAAP values following accounting policies and accounting policy choices (both mandatory exceptions and optional exemptions availed as per Ind AS 101) consistent with that used at the date of transition to Ind AS (April 1, 2020) and as per the presentation, accounting policies and grouping/classifications including the revised Schedule III disclosures pursuant to the SEBI Letter.

The Audited Ind AS consolidated financial statements referred to in paragraph (c) & (d) above and the Audited Ind AS interim consolidated financial statements referred to in paragraph (a) & (b) above includes Financial statements and other financial information in relation to the Company's subsidiaries, as listed below, which are audited by Other Auditors:

Name of the Entity	Relationship	Name of Audit Firm	Period audited by Other Auditors
Just4Kids Services Private Limited [CIN No.: U80302HR2010PTC107239]	Subsidiary	Sharp & Tannan	Three months period ended June 30, 2023, Three months period ended June 30, 2022, Year ended March 31, 2023 December 24, 2021 (Date of Acquisition) to March 31, 2022
Bhabani Blunt Hairdressing Private Limited [CIN No.: U93020MH2004PTC148187]	Subsidiary	MM Nissin and Co LLP	March 16, 2022 (Date of Acquisition) to March 31, 2022
Bhabani Blunt Hairdressing Private Limited [CIN No.: U93020MH2004PTC148187]	Subsidiary	Sharp & Tannan	Three months period ended June 30, 2023, Three months period ended June 30, 2022, Year ended March 31, 2023
B:Blunt-Spratt Hairdressing Private Limited [CIN No.: U93000KA2011PTC058323]	Subsidiary	Shivarama Iyer & Associates	March 16, 2022 (Date of Acquisition) to March 31, 2022
B:Blunt-Spratt Hairdressing Private Limited [CIN No.: U93000KA2011PTC058323]	Subsidiary	Sharp & Tannan	Three months period ended June 30, 2023, Three months period ended June 30, 2022, Year ended March 31, 2023
Fusion Cosmeceutics Private Limited [CIN No.: U24230MH2003PTC141101]	Subsidiary	Sharp & Tannan	Three months period ended June 30, 2023, Three months period ended June 30, 2022, April 06, 2022 (Date of Acquisition) to March 30, 2023
Honasa Consumer General Trading L.L.C.	Subsidiary	Shah & Alshamali Associates	Three months period ended June 30, 2023, June 23, 2022 (Date of Incorporation) to March 31, 2023

#### 1.2 Basis of Consolidation

The restated Ind AS summary statements comprises of the financial information of the Company and its subsidiaries as at June 30, 2023, June 30, 2022, March 31, 2023 and March 31, 2022. There is no consolidation for the year ended March 31, 2021 as the Company did not have any subsidiaries, joint venture or associates. Control is achieved when the Group is exposed, or has rights, to variable returns from its involvement with the investee and has the ability to affect those returns through its power over the investee. Specifically, the Group controls an investee if and only if the Group has:

- Power over the investee (i.e. existing rights that give it the current ability to direct the relevant activities of the investee)

- Exposure, or rights, to variable returns from its involvement with the investee, and

- the ability to use its power over the investee to affect its returns

#### Honasa Consumer Limited (formerly known as Honasa Consumer Private Limited) CIN: U74999DL2016PLC306016

Annexure V - Summary of Material accounting policies and explanatory notes forming part of Restated Ind AS Summary Statements

(All amounts in Rs. million, except as otherwise stated)

#### 1.2 Basis of Consolidation (continued)

Generally, there is a presumption that a majority of voting rights result in control. To support this presumption and when the Group has less than a majority of the voting or similar rights of an investee, the Group considers all relevant facts and circumstances in assessing whether it has power over an investee, including:

- The contractual arrangement with the other vote holders of the investee
- Rights arising from other contractual arrangements
- The Group's voting rights and potential voting rights

- The size of the group's holding of voting rights relative to the size and dispersion of the holdings of the other voting rights holders

The Group re-assesses whether or not it controls an investee if facts and circumstances indicate that there are changes to one or more of the three elements of control. Consolidation of a subsidiary begins when the Group obtains control over the subsidiary and ceases when the Group loses control of the subsidiary. Assets, liabilities, income and expenses of a subsidiary acquired or disposed of during the year are included in the restated Ind AS summary statements from the date the Group gains control until the date the Group ceases to control the subsidiary.

The restated Ind AS summary statements are prepared using uniform accounting policies for like transactions and other events in similar circumstances. If a member of the group uses accounting policies other than those adopted in the restated Ind AS summary statements for like transactions and events in similar circumstances, appropriate adjustments are made to restated Ind AS summary statements in preparing the restated Ind AS summary statements to ensure conformity with the group's accounting policies.

#### Consolidation procedure:

(a) Combine like items of assets, liabilities, equity, income, expenses and cash flows of the Holding Company with those of its subsidiaries. For this purpose, income and expenses of the subsidiary are based on the amounts of the assets and liabilities recognised in the restated Ind AS summary statements at the acquisition date.

(b) Offset (eliminate) the carrying amount of the parent's investment in each subsidiary and the parent's portion of equity of each subsidiary. Business combinations policy explains how to account for any related goodwill.

(c) Eliminate in full intragroup assets and liabilities, equity, income, expenses and cash flows relating to transactions between entities of the group (profits or losses resulting from intragroup transactions that are recognised in assets, such as inventory and property, plant and equipment are eliminated in full). Intragroup losses may indicate an impairment that requires recognition in the restated Ind AS summary statements. Ind AS 12 Income Taxes applies to temporary differences that arise from the elimination of Profit and Loss resulting from intragroup transactions.

Profit or loss and each component of other comprehensive income (OCI) are attributed to the equity holders of the parent of the Group and to the non-controlling interests, even if this results in the noncontrolling interests having a deficit balance. When necessary, adjustments are made to the summary statements of subsidiaries to bring their accounting policies into line with the Group's accounting policies. All intra-group assets and liabilities, equity, income, expenses and cash flows relating to transactions between members of the Group are eliminated in full on consolidation.

A change in the ownership interest of a subsidiary, without a loss of control, is accounted for as an equity transaction. If the Group loses control over a subsidiary, it:

- Derecognises the assets (including goodwill) and liabilities of the subsidiary at their carrying amounts at the date when control is lost

- Derecognises the carrying amount of any non-controlling interests

- Derecognises the cumulative translation differences recorded in equity

- Recognises the fair value of the consideration received

- Recognises the fair value of any investment retained

- Recognises any surplus or deficit in profit or loss

- Reclassifies the parent's share of components previously recognised in OCI to profit or loss or retained earnings, as appropriate, as would be required if the Group had directly disposed of the related assets or liabilities

- Recognise that distribution of shares of subsidiary to Group in Group's capacity as owners

#### 2 Material accounting policies

2.1 Current versus non-current classification

The Group presents assets and liabilities in the Restated Ind AS Summary Statements of Assets and Liabilities based on current/non-current classification. An asset is treated as current when it is: •expected to be realized or intended to be sold or consumed in normal operating cycle;

held primarily for the purpose of trading;

•expected to be realized within twelve months after the reporting period; or

•cash or cash equivalent unless restricted from being exchanged or used to settle a liability for at least twelve months after the reporting period.

All other assets are classified as non-current.

A liability is current when:

expected to be settled in normal operating cycle;

held primarily for the purpose of trading;

•due to be settled within twelve months after the reporting period; or

•there is no unconditional right to defer the settlement of the liability for at least twelve months after the reporting period.

The terms of the liability that could, at the option of the counterparty, result in its settlement by the issue of equity instruments do not affect its classification.

The Group classifies all other liabilities as non-current.

Deferred tax liabilities are classified as non-current liabilities.

The operating cycle is the time between the acquisition of assets for processing and their realisation in cash and cash equivalents. The Group has identified twelve months as its operating cycle.

#### 2.2 Foreign currency translation

(i) Functional and presentation currency:

Items included in the restated Ind AS summary statements of the Group are measured using the currency of the primary economic environment in which the entity operates (the functional currency). The restated Ind AS summary statements are presented in Indian Rupee (Rs.). For each entity the Group determines the functional currency and items included in the restated Ind AS summary statements of each entity are measured using that functional currency.

ii) Transactions and balances:

Foreign currency transactions are translated into the functional currency using the exchange rates at the dates of the transactions. Exchange differences arising on monetary items that forms part of a reporting entity's net investment in a foreign operation are recognised in profit or loss in the separate financial statements of the reporting entity or the individual financial statements of the foreign operation, as appropriate. In the financial statements that include the foreign operation and the reporting entity, such exchange differences are recognised initially in OCI. These exchange differences are reclassified from equity to profit or loss on disposal of the net investment.

iii) Non-monetary items that are measured in terms of historical cost in a foreign currency are translated using the exchange rates at the dates of the initial transactions. Non-monetary items measured at fair value in a foreign currency are translated using the exchange rates at the date when the fair value is determined. The gain or loss arising on translation of non-monetary items measured at fair value is treated in line with the recognition of the gain or loss on the change in fair value of the item (i.e., translation differences on items whose fair value gain or loss is recognised in OCI or profit or loss are also recognised in OCI or profit or loss, respectively).

## CIN: U74999DL2016PLC306016

Annexure V - Summary of Material accounting policies and explanatory notes forming part of Restated Ind AS Summary Statements (All amounts in Rs. million, except as otherwise stated)

#### 2.3 Fair value measurement

'Fair value' is the price that would be received to sell an asset or paid to transfer a liability in an orderly transaction between market participants at the measurement date in the principal market or, in its absence, the most advantageous market to which the Group has access at that date. The fair value of a liability reflects its non-performance risk.

The fair value of an asset or a liability is measured using the assumptions that market participants would use when pricing the asset or liability, assuming that market participants act in their economic best interest.

A fair value measurement of a non-financial asset takes into account a market participant's ability to generate economic benefits by using the asset in its highest and best use or by selling it to another market participant that would use the asset in its highest and best use.

All assets and liabilities for which fair value is measured or disclosed in the restated summary statements are categorised within the fair value hierarchy, described as follows, based on the lowest level input that is significant to the fair value measurement as a whole:

• Level 1 - Quoted (unadjusted) market prices in active markets for identical assets or liabilities

• Level 2 — Valuation techniques for which the lowest level input that is significant to the fair value measurement is directly or indirectly observable

• Level 3 - Valuation techniques for which the lowest level input that is significant to the fair value measurement is unobservable

For assets and liabilities that are recognised in the restated Ind AS summary statements on a recurring basis, the Group determines whether transfers have occurred between levels in the hierarchy by reassessing categorisation (based on the lowest level input that is significant to the fair value measurement as a whole) at the end of each reporting period.

#### 2.4 **Business combination and Goodwill**

Business combinations are accounted for using the acquisition method. The cost of an acquisition is measured as the aggregate of the consideration transferred measured at acquisition date fair value and the amount of any non controlling interests in the acquiree. For each business combination, the Group elects whether to measure the non controlling interests in the acquiree at fair value or at the proportionate share of the acquiree's identifiable net assets. Acquisition- related costs are expensed as incurred.

At the acquisition date, the identifiable assets acquired and the liabilities assumed are recognised at their acquisition date fair values. For this purpose, the liabilities assumed include contingent liabilities representing present obligation and they are measured at their acquisition fair values irrespective of the fact that outflow of resources embodying economic benefits is not probable. However, the following assets and liabilities acquired in a business combination are measured at the basis indicated below:

- Deferred tax assets or liabilities, and the assets or liabilities related to employee benefit arrangements are recognised and measured in accordance with Ind AS 12 Income Tax and Ind AS 19 Employee Benefits respectively.

- Potential tax effects of temporary differences and carry forwards of an acquiree that exist at the acquisition date or arise as a result of the acquisition are accounted in accordance with Ind AS 12.

- Liabilities or equity instruments related to share based payment arrangements of the acquiree or share - based payments arrangements of the Group entered into to replace share-based payment arrangements of the acquiree are measured in accordance with Ind AS 102 Share-based Payments at the acquisition date.

- Assets (or disposal groups) that are classified as held for sale in accordance with Ind AS 105 Non-current Assets Held for Sale and Discontinued Operations are measured in accordance with that standard.

- Reacquired rights are measured at a value determined on the basis of the remaining contractual term of the related contract. Such valuation does not consider potential renewal of the reacquired right. When the Group acquires a business, it assesses the financial assets and liabilities assumed for appropriate classification and designation in accordance with the contractual terms, economic circumstances and

pertinent conditions as at the acquisition date. This includes the separation of embedded derivatives in host contracts by the acquiree.

If the business combination is achieved in stages, any previously held equity interest is re-measured at its acquisition date fair value and any resulting gain or loss is recognised in Restated Ind AS summary statement of profit or loss or OCI, as appropriate.

Any contingent consideration to be transferred by the acquirer is recognised at fair value at the acquisition date. Contingent consideration classified as an asset or liability that is a financial instrument and within the scope of Ind AS 109 Financial Instruments, is measured at fair value with changes in fair value recognised in Restated Ind AS summary statement of profit or loss.

If the contingent consideration is not within the scope of Ind AS 109, it is measured in accordance with the appropriate Ind AS and shall be recognised in profit or loss.

Contingent consideration that is classified as equity is not re-measured at subsequent reporting dates and subsequent its settlement is accounted for within equity.

Goodwill is initially measured at cost, being the excess of the aggregate of the consideration transferred and the amount recognised for non-controlling interests, and any previous interest held, over the net identifiable assets acquired and liabilities assumed.

If the fair value of the net assets acquired is in excess of the aggregate consideration transferred, the Group reassesses whether it has correctly identified all of the assets acquired and all of the liabilities assumed and reviews the procedures used to measure the amounts to be recognised at the acquisition date. If the reassessment still results in an excess of the fair value of net assets acquired over the aggregate consideration transferred, then the gain is recognised in OCI and accumulated in equity as capital reserve. However, if there is no clear evidence of bargain purchase, the entity recognises the gain directly in equity as capital reserve, without routing the same through OCI.

After initial recognition, goodwill is measured at cost less any accumulated impairment losses. For the purpose of impairment testing, goodwill acquired in a business combination is, from the acquisition date, allocated to each of the Group's cash-generating units that are expected to benefit from the combination, irrespective of whether other assets or liabilities of the acquiree are assigned to those units.

A cash generating unit to which goodwill has been allocated is tested for impairment annually, or more frequently when there is an indication that the unit may be impaired. If the recoverable amount of the cash generating unit is less than its carrying amount, the impairment loss is allocated first to reduce the carrying amount of any goodwill allocated to the unit and then to the other assets of the unit pro rata based on the carrying amount of each asset in the unit. Any impairment loss for goodwill is recognised in restated Ind AS summary statement of profit or loss. An impairment loss recognised for goodwill is not reversed in subsequent periods. If the initial accounting for a business combination is incomplete by the end of the reporting period in which the combination occurs, the Group reports provisional amounts for the items for which the accounting is incomplete.

Those provisional amounts are adjusted through goodwill during the measurement period, or additional assets or liabilities are recognised, to reflect new information obtained about facts and circumstances that existed at the acquisition date that, if known, would have affected the amounts recognized at that date. These adjustments are called as measurement period adjustments. The measurement period does not exceed one year from the acquisition date.

#### Liability for Non-Controlling Interests

Liability for put option issued to non-controlling interests which do not grant present access to ownership interest to the Group is recognised at present value of the redemption amount and is reclassified from equity. At the end of each reporting period, the non-controlling interests subject to put option is derecognised and the difference between the derecognised and present value of the redemption based on the valuation, which is recorded as a financial liability, is accounted for as an equity transaction.

#### Property, plant and equipment

Under the previous GAAP (Indian GAAP), property, plant and equipment were carried in the balance sheet on the basis of historical cost. For the transition to Ind AS, the Group has elected to continue with the carrying value for all of its property, plant and equipment recognised as of April 01, 2020 (date of transition to Ind AS as per statutory financial statements) measured as per the previous GAAP and use that carrying value as its deemed cost as at the date of transition.

Property, plant and equipment is stated at cost, net of accumulated depreciation and accumulated impairment losses, if any. Capital work-in-progress is stated at cost, net accumulated impairment losses, if any. Such cost comprises of the purchase price and any directly attributable cost of bringing the asset to its working condition for its intended use. Any trade discounts and rebates are deducted in arriving at the purchase price. Such cost includes the cost of replacing part of the property, plant and equipment.

When significant parts of property, plant and equipment are required to be replaced at intervals, the Group depreciates them separately based on their specific useful lives. All other repair and maintenance costs are recognised in the Restated Ind AS Summary Statement of Profit and Loss as incurred.

The Group identifies and determines cost of each component/ part of the asset separately, if the component/ part has a cost which is significant to the total cost of the asset and has useful life that is materially different from that of the remaining asset. Items of stores and spares that meet the definition of property, plant and equipment are capitalized at cost and depreciated over their useful life. Otherwise, such items are classified as inventories.

CIN: U74999DL2016PLC306016

Annexure V - Summary of Material accounting policies and explanatory notes forming part of Restated Ind AS Summary Statements

(All amounts in Rs. million, except as otherwise stated)

#### 2.5 Property, plant and equipment

Depreciation on property, plant and equipment is calculated on a written down value over the useful lives of assets estimated by the management, as below:

Asset category	Useful lives estimated by the management (years)	Useful lives as per schedule II of the Act (years)
Office equipments	5	5
Plant and machinery	3 to 8	15
Furniture and fixtures	10	10
Computer & peripherals	3 to 6	3 to 6

Leasehold improvements are amortized on a straight line basis over the period of the lease or estimated useful life of the assets, whichever is lower.

An item of property, plant and equipment and any significant part initially recognised is derecognised upon disposal or when no future economic benefits are expected from its use or disposal. Any gain or loss arising on de-recognition of the asset (calculated as the difference between the net disposal proceeds and the carrying amount of the asset) is included in the Restated Ind AS Summary Statement of Profit and Loss when the asset is derecognized.

The useful lives have been determined based on managements' internal technical evaluation which in certain instances are different from those specified by Schedule II to the Companies Act, 2013, in order to reflect the actual usage of the assets. The assets residual values, method of depreciation and useful life are reviewed and adjusted if appropriate, prospectively at the end of each reporting period. An asset's carrying amount is written down immediately to its recoverable amount if the asset's carrying amount is greater than its estimated recoverable amount.

#### 2.6 Intangible assets

Under the previous GAAP (Indian GAAP), intangible assets were carried in the balance sheet on the basis of historical cost. For the transition to Ind AS, the Group has elected to continue with the carrying value for all of its intangible assets recognised as of April 01, 2020 (date of transition to Ind AS as per statutory financial statements) measured as per the previous GAAP and use that carrying value as its deemed cost as at the date of transition.

Intangible assets acquired separately are measured on initial recognition at cost. The cost of intangible assets acquired in a business combination is their fair value at the date of acquisition. Following initial recognition, intangible assets are carried at cost less any accumulated amortisation and accumulated impairment losses. Internally generated intangibles are not capitalised and the related expenditure is reflected in restated Ind AS summary statement of profit or loss in the period in which the expenditure is incurred.

The useful lives of intangible assets are assessed as either finite or indefinite.

Intangible assets with indefinite useful lives are not amortised, but are tested for impairment annually, either individually or at the cash-generating unit level. The assessment of indefinite life is reviewed annually to determine whether the indefinite life continues to be supportable. If not, the change in useful life from indefinite to finite is made on a prospective basis.

Intangible assets with finite lives are amortised over the useful economic life and assessed for impairment whenever there is an indication that the intangible asset may be impaired. The amortisation period and the amortisation method for an intangible asset with a finite useful life are reviewed at least at the end of each reporting period. Changes in the expected useful life or the expected pattern of consumption of future economic benefits embodied in the asset are considered to modify the amortisation period or method, as appropriate, and are treated as changes in accounting estimates. The amortisation expense on intangible assets with finite lives is recognised in the restated Ind AS summary statement of profit and loss unless such expenditure forms part of carrying value of another asset.

An intangible asset is derecognised upon disposal (i.e., at the date the recipient obtains control) or when no future economic benefits are expected from its use or disposal. Any gain or loss arising upon derecognition of the asset (calculated as the difference between the net disposal proceeds and the carrying amount of the asset) is included in the Restated Ind AS Summary Statement of Profit and Loss when the asset is derecognised.

The depreciation methodology applied to the Group's intangible assets is, as follows:

Intangible assets	Useful lives	Amortisation method used	Internally generated or acquired
Franchise agreements	5 years	Straight Line	Acquired
Non-compete agreement	3 years	Straight Line	Acquired
Trademark	5-7 years	Straight Line	Acquired
Brand	Indefinite *	No Amortisation	Acquired
Design and Formulation	0.5-1 year	Straight Line	Acquired
Software	1-10 years	Straight Line	Acquired
Goodwill	Indefinite *	No Amortisation	Acquired

\* Tested for impairment annually or when circumstances indicate that the carrying value may be impaired.

#### 2.7 Impairment of non-financial assets

The Group assesses, at each reporting date, whether there is an indication that an asset may be impaired. If any indication exists, or when annual impairment testing for an asset is required, the Group estimates the asset's recoverable amount. An asset's recoverable amount is the higher of an asset's or cash-generating unit's (CGU) fair value less costs of disposal and its value in use. The recoverable amount is determined for an individual asset, unless the asset does not generate cash inflows that are largely independent of those from other assets or groups of assets. When the carrying amount of an asset or CGU exceeds its recoverable amount, the asset is considered impaired and is written down to its recoverable amount.

In assessing value in use, the estimated future cash flows are discounted to their present value using a pre-tax discount rate that reflects current market assessments of the time value of money and the risks specific to the asset. In determining fair value less costs of disposal, recent market transactions are taken into account. If no such transactions can be identified, an appropriate valuation model is used. These calculations are corroborated by valuation multiples, quoted share prices for publicly traded companies or other available fair value indicators.

The Group bases its impairment calculation on detailed budgets and forecast calculations, which are prepared separately for each of the Group's CGUs to which the individual assets are allocated. These budgets and forecast calculations generally cover a period of five years. For longer periods, a long-term growth rate is calculated and applied to project future cash flows after the fifth year. To estimate cash flow projections beyond periods covered by the most recent budgets/forecasts, the Group extrapolates cash flow projections in the budget using a steady or declining growth rate for subsequent years, unless an increasing rate can be justified. In any case, this growth rate does not exceed the long-term average growth rate for the products, industries, or country or countries in which the Group operates, or for the market in which the asset is used.

Impairment losses of continuing operations, including impairment on inventories, are recognised in the Restated Summary Statement of Profit and Loss, except for properties previously revalued with the revaluation surplus taken to OCI. For such properties, the impairment is recognised in OCI up to the amount of any previous revaluation surplus.

For assets excluding goodwill, an assessment is made at each reporting date to determine whether there is an indication that previously recognised impairment losses no longer exist or have decreased. If such indication exists, the Group estimates the asset's or CGU's recoverable amount. A previously recognised impairment loss is reversed only if there has been a change in the assumptions used to determine the asset's recoverable amount since the last impairment loss was recognised. The reversal is limited so that the carrying amount of the asset does not exceed its recoverable amount, nor exceed the carrying amount that would have been determined, net of depreciation, had no impairment loss been recognised for the asset is carried at a revalued amount, in which case, the reversal is treated as a revaluation increase.

Goodwill and brand are tested for impairment annually and when circumstances indicate that the carrying value may be impaired.

Impairment is determined for goodwill and brand by assessing the recoverable amount of each CGU (or group of CGUs) to which the goodwill and brand relate to. When the recoverable amount of the CGU is less than it's carrying amount, an impairment loss is recognised. Impairment losses relating to goodwill cannot be reversed in future periods.

Intangible assets with indefinite useful lives are tested for impairment annually at the CGU level, as appropriate, and when circumstances indicate that the carrying value may be impaired.

CIN: U74999DL2016PLC306016

Annexure V - Summary of Material accounting policies and explanatory notes forming part of Restated Ind AS Summary Statements (All amounts in Rs. million, except as otherwise stated)

(All amounts in Ks. million, except as otherwise stated)

#### 2.8 Inventories

Traded goods are valued at lower of cost and net realizable value. Cost includes cost of purchase and other costs incurred in bringing the inventories to their present location and condition. Cost is determined on a weighted average basis.

Net realizable value is the estimated selling price in the ordinary course of business, less estimated costs necessary to make the sale.

#### 2.9 Revenue recognition

Revenues are recognised when, or as, control of a promised goods or services transfers to customers, in an amount that reflects the consideration to which the Group expects to be entitled in exchange for transferring those goods or services. To recognise revenues the following five step approach is applied: (i) identify the contract with a customer, (ii) identify the performance obligation in the contract, (iii) determine the transaction price, (iv) allocate the transaction price to the performance obligations in the contract, and (v) recognise revenues when a performance obligations is satisfied.

The following specific recognition criteria must also be met before revenue is recognized:

#### Revenue from sale of products

Revenue from the sale of products is recognised at a point in time when control of the products is transferred to the customer and there is no unfulfilled obligation that could affect the customer's acceptance of the products. Revenue from the sale of products is measured at the amount of "Transaction Price" as per Ind AS 115, net of returns and allowances, discounts and incentives.

#### Revenue from sale of services

Revenue from Hair Styling services is recognised on rendering services. Revenue from franchises is recognised as per the terms of the agreements. The amount recognised is at the predetermined price, the collection of which is reasonably certain. Revenue from educating students in hair styling is recognised on a time proportion basis. Revenue from listing services is received in the form of fees which is recognized prorate over the subscription / advertising agreement, usually ranging between one to twelve months.

#### Variable consideration

If the consideration in a contract includes a variable amount (discounts and incentives), the Group estimates the amount of consideration to which it will be entitled in exchange for transferring the goods/services to the customer and such discounts and incentives are estimated at contract inception and constrained until it is highly probable that a significant revenue reversal in the amount of cumulative revenue recognised will not occur when the associated uncertainty with the variable consideration is subsequently resolved. The rights of return and volume rebates give rise to variable consideration. Rights of return

The Group uses the expected value method to estimate the variable consideration given the large number of contracts that have similar characteristics. The Group then applies the requirements on constraining estimates of variable consideration in order to determine the amount of variable consideration that can be included in the transaction price. A refund liability is recognized for the goods that are expected to be returned (i.e., the amount not included in the transaction price). A right of return asset (and corresponding adjustment to cost of sales) is also recognised for the right to recover the goods from a customer. Volume rebates

The Group applies the most likely amount method or the expected value method to estimate the variable consideration in the contract. The selected method that best predicts the amount of variable consideration is primarily driven by the number of volume thresholds contained in the contract. The most likely amount is used for those contracts with a single volume threshold, while the expected value method is used for those with more than one volume threshold. The Group then applies the requirements on constraining estimates in order to determine the amount of variable consideration that can be included in the transaction price and recognised as revenue.

#### Customer wallet points

The Group has a wallet points programme, which allows customers to accumulate points that can be redeemed for subsequent purchase. The wallet points give rise to a separate performance obligation as they provide a material right to the customer.

A portion of the transaction price is allocated to the loyalty points awarded to customers based on relative stand-alone selling price and recognised as a contract liability until the points are redeemed. Revenue is recognised upon redemption of points by the customer.

When estimating the stand-alone selling price of the loyalty points, the Group considers the likelihood that the customer will redeem the points. The Group updates its estimates of the points that will be redeemed on each reporting date and any adjustments to the contract liability balance are charged against revenue.

#### Interest income

Interest income is recognized on a time proportion basis taking into account the amount outstanding and the applicable interest rate. Interest income is included under the head "other income" in the Restated Ind AS Summary Statement of Profit and Loss. Contract balances

#### contract builded

#### Contract assets

A contract asset is the right to consideration in exchange for goods or services transferred to the customer. If the Group performs by transferring goods or services to a customer before the customer pays consideration or before payment is due, a contract asset is recognised for the earned consideration that is conditional. Contract assets are subject to impairment assessment. Refer to accounting policies on impairment of financial assets in section 2.13 Financial instruments – initial recognition and subsequent measurement.

#### Trade receivables

A trade receivable is recognised if an amount of consideration is unconditional (i.e., only the passage of time is required before payment of the consideration is due). Refer to section 2.13 for accounting policies of financial assets.

#### **Contract liabilities**

A contract liability is recognised if a payment is received or a payment is due (whichever is earlier) from the customer before the Group transfers the related goods or services. Contract liabilities are recognised as revenue when the Group performs under the contract (i.e., transfers control of the related goods or services to the customer).

#### 2.10 Leases

The Group assesses at contract inception whether a contract is, or contains, a lease. That is, if the contract conveys the right to control the use of an identified asset for a period of time in exchange for consideration.

#### The Group as a lessee

The Group applies a single recognition and measurement approach for all leases, except for short-term leases and leases of low-value assets. The Group recognises lease liabilities to make lease payments and right-of-use assets representing the right to use the underlying assets.

#### Right-of-use assets

The Group recognises right-of-use assets at the commencement date of the lease (i.e., the date the underlying asset is available for use). Right-of-use assets are measured at cost, less any accumulated depreciation and impairment losses, and adjusted for any remeasurement of lease liabilities. The cost of right-of-use assets includes the amount of lease liabilities recognised, initial direct costs incurred, and lease payments made at or before the commencement date less any lease incentives received.

Right-of-use assets are depreciated on a straight-line basis over the shorter of the lease term and the estimated useful lives of the assets as follows:

	Useful lives (years)
Buildings	2 - 9 years
Computer & Peripherals	3 years

If ownership of the leased asset is transferred to the Group at the end of the lease term or the cost reflects the exercise of a purchase option, depreciation is calculated using the estimated useful life of the asset. The right-of-use assets are also subject to impairment. Refer to the accounting policy on impairment of non-financial assets.

CIN: U74999DL2016PLC306016

Annexure V - Summary of Material accounting policies and explanatory notes forming part of Restated Ind AS Summary Statements

(All amounts in Rs. million, except as otherwise stated)

#### Lease liabilities

At the commencement date of the lease, the Group recognises lease liabilities measured at the present value of lease payments to be made over the lease term. The lease payments include fixed payments (including in substance fixed payments) less any lease incentives receivable, variable lease payments that depend on an index or a rate, and amounts expected to be paid under residual value guarantees. The lease payments also include the exercise price of a purchase option reasonably certain to be exercised by the Group and payments of penalties for terminating the lease, if the lease term reflects exercising of the option to terminate. Variable lease payments that do not depend on an index or a rate are recognised as expenses in the period in which the event or condition that triggers the payment occurs.

In calculating the present value of lease payments, the Group uses internal rate of return for the assets which were earlier classified under finance lease and incremental borrowing rate for Right of use assets at the lease commencement date. After the commencement date, the amount of lease liabilities is increased to reflect the accretion of interest and reduced for the lease payments made. In addition, the carrying amount of lease liabilities is remeasured if there is a modification, a change in the lease term, a change in the lease payments (e.g., changes to future payments resulting from a change in an index or rate used to determine such lease payments) or a change in the assessment of an option to purchase the underlying asset.

The Group has adopted Ind AS 116 based on modified retrospective approach, wherein the Present Value of remaining lease payments as on the date of transition is recognised as the lease liability and rightof-use asset is considered equal to the amount of lease liability.

#### Short-term leases and leases of low-value assets

The Group applies the short-term lease recognition exemption to its short-term leases (i.e., those leases that have a lease term of 12 months or less from the commencement date and do not contain a purchase option). It also applies the lease of low-value assets recognition exemption to leases that are considered to be low value. Lease payments on short-term leases and leases of low-value assets are recognised as expense on a straight-line basis over the lease term.

#### 2.11 Employee Benefits Short-term obligations

Liabilities for wages and salaries, including non-monetary benefits that are expected to be settled wholly within 12 months after the end of the period in which the employees render the related service are recognised in respect of employee's services up to the end of the reporting period and are measured at the amounts expected to be paid when the liabilities are settled. The liabilities are presented as current financial liabilities in the Restated Ind AS Summary Statement of Assets and Liabilities.

Accumulated leave, which is expected to be utilized within the next 12 months, is treated as short-term employee benefit. The Group measures the expected cost of such absences as the additional amount that it expects to pay as a result of the unused entitlement that has accumulated at the reporting date. The Group treats accumulated leave expected to be carried forward beyond twelve months, as long-term employee benefit for measurement purposes. Such long-term compensated absences are provided for based on the actuarial valuation using the projected unit credit method at the year-end. Actuarial gains/losses are immediately taken to the Restated Ind AS Summary statement of profit and loss and are not deferred. The Group presents the accumulated leave liability as a current liability in the Restated Ind AS Summary Statement for twelve months after the reporting date.

#### Post-employment obligations

The Group operates the following post-employment schemes:

(a) defined benefit plans - gratuity, and

(b) defined contribution plans such as provident fund.

#### Defined benefit plans - Gratuity obligations

The liability or asset recognised in the Restated Ind AS Summary Statement of Assets and Liabilities in respect of defined benefit gratuity plan is the present value of the defined benefit obligation at the end of the reporting period less the fair value of plan assets. The defined benefit obligation is calculated annually by an independent actuary using the projected unit credit method.

The present value of the defined benefit obligation is determined by discounting the estimated future cash outflows by reference to market yields at the end of the reporting period on government bonds that have term approximating the term of the related obligation. The net interest cost is calculated by applying the discount rate to the net balance of the defined benefit obligation and the fair value of plan assets.

Remeasurement gains and losses arising from experience adjustments and changes in actuarial assumptions are recognised in the period in which they occur, directly in other comprehensive income. They are included in retained earnings in the Restated Ind AS Summary statement of changes in equity and in the Restated Ind AS Summary Statement of Assets and Liabilities. Such accumulated re-measurement balances are never reclassified into the Restated Ind AS Summary statement of profit and loss subsequently.

Changes in the present value of the defined benefit obligation resulting from plan amendments or curtailments are recognised immediately in Restated Ind AS Summary Profit or Loss as past service costs.

#### Defined contribution plan

Retirement benefit in the form of provident fund scheme is the defined contribution plans. The Group has no obligation, other than the contribution payable. The Group recognizes contribution payable to these schemes as an expenditure, when an employee renders the related service.

#### 2.12 Employee share based payments

The Stock option plan of the Group is classified as equity settled transaction based on the constructive obligation for settlement of option in equity.

The cost of equity-settled transactions is determined by the fair value at the date when the grant is made using Black Scholes model.

That cost is recognised, together with a corresponding increase in employee stock option outstanding reserve in equity, over the period in which the performance and/or service conditions are fulfilled in employee benefits expense. The cumulative expense recognised for equity-settled transactions at each reporting date until the vesting date reflects the extent to which the vesting period has expired and the Group's best estimate of the number of equity instruments that will ultimately vest. The expense or credit in the Restated Ind AS Summary statement of profit and loss for a period represents the movement in cumulative expense recognised as at the beginning and end of that period and is recognised in employee benefits expense.

When the terms of an equity-settled award are modified, the minimum expense recognised is the grant date fair value of the unmodified award, provided the original vesting terms of the award are met. An additional expense, measured as at the date of modification, is recognised for any modification that increases the total fair value of the share-based payment transaction, or is otherwise beneficial to the employee. Where an award is cancelled by the entity or by the counterparty, any remaining element of the fair value of the award is expensed immediately through restated profit or loss.

The Company's employees are granted share appreciation rights (SAR) settled in cash upto May 30, 2022 and w.e.f. May 31, 2022 the scheme is modified as equity settled scheme. The liability for the share appreciation rights is measured, initially and at the end of each reporting period until settled, at the fair value of the SAR by applying an option pricing model, taking into account the terms and conditions on which the SAR were granted, and the extent to which the employees have rendered services to date.

When the terms of a cash-settled award are modified, the equity-settled share-based payment transaction is measured by reference to the fair value of the equity instruments granted at the modification date, the liability for the cash-settled share-based payment transaction as at the modification date is derecognised on that date and the difference between the carrying amount of the liability derecognised and the amount of equity recognised on the modification date is recognised immediately in restated Ind AS summary statement of profit and loss.

Subsequently w.e.f December 15, 2022, SAR Scheme was further amended and rechristened by the Holding Company to Employee stock options plan 2021 (ESOP scheme 2021) ("December 2022 Amendment") to redesignate the erstwhile SAR as ESOP with a fixed conversion ratio. When the terms the equity-settled share-based payment transaction are modified, pre-modification valuation and post modification valuation is compared and if the value of post modification is lower than pre-modification, then the cost would be recognised based on original plan, however if the value of post modification is higher than pre-modification, then the original cost would continue to be accounted and for the additional fair value to the extent of vested options, additional fair value is accounted over the remaining vesting period.

The dilutive effect of outstanding employee stock options is reflected as additional share dilution in the computation of diluted earnings per share.

#### Honasa Consumer Limited (formerly known as Honasa Consumer Private Limited) CIN: U74999DL2016PLC306016

Annexure V - Summary of Material accounting policies and explanatory notes forming part of Restated Ind AS Summary Statements

(All amounts in Rs. million, except as otherwise stated)

#### 2.13 Financial instruments

A financial instrument is any contract that gives rise to a financial asset of one entity and a financial liability or equity instrument of another entity.

#### **Financial assets**

Initial recognition and measurement

All financial assets are recognised initially at fair value plus, in the case of financial assets not recorded at fair value through profit or loss, transaction costs that are attributable to the acquisition of the financial asset. Purchases or sales of financial assets that require delivery of assets within a time frame established by regulation or convention in the market place (regular way trades) are recognised on the trade date, i.e. the date that the Group commits to purchase or sell the asset.

Subsequent measurement

For purposes of subsequent measurement, financial assets are classified in four categories:

Debt instruments at amortised cost

Debt instruments at Fair Value Through Other Comprehensive income (FVTOCI)

Debt instruments and equity instruments at Fair Value Through Profit and Loss (FVTPL)

Equity instruments measured at Fair Value Through Other Comprehensive Income (FVTOCI)

A 'debt instrument' is measured at the amortised cost, if both of the following conditions are met:

(i)The asset is held within a business model whose objective is to hold assets for collecting contractual cash flows; and

(ii)Contractual terms of the asset give rise on specified dates to cash flows that are solely payments of principal and interest (SPPI) on the principal amount outstanding.

After initial measurement, such financial assets are subsequently measured at amortised cost using the effective interest rate (EIR) method. Amortised cost is calculated by taking into account any discount or premium on acquisition and fees or costs that are an integral part of the EIR. The EIR amortisation is included in finance income in the Restated Ind AS Summary statement of profit and loss. The losses arising from impairment are recognised in the Restated Ind AS Summary statement of profit and loss. This category generally applies to trade and other receivables.

A 'debt instrument' is classified as FVTOCI, if both of the following criteria are met:

(i) The objective of the business model is achieved both by collecting contractual cash flows and selling the financial assets; and

(ii) The asset's contractual cash flows represent SPPI.

Debt instruments included within the FVTOCI category are measured initially as well as at each reporting date at fair value. Fair value movements are recognized in OCI. However, the Group recognizes interest income, impairment losses and foreign exchange gain or loss in the Restated Ind AS Summary statement of profit and loss. On de-recognition of the asset, cumulative gain or loss previously recognised in OCI is reclassified from the equity to the Restated Ind AS Summary statement of profit and loss. Interest earned whilst holding FVTOCI debt instrument is reported as interest income using the EIR method.

FVTPL is a residual category for debt instruments. Any debt instrument, which does not meet the criteria for categorization as at amortized cost or as FVTOCI, is classified as at FVTPL. Debt instruments included within the FVTPL category are measured at fair value with all changes recognized in the Restated Ind AS Summary statement of profit and loss.

All equity investments in scope of Ind AS 109 are measured at fair value. Equity instruments which are held for trading are classified as at FVTPL. If the Group decides to classify an equity instrument as at FVTOCI, then all fair value changes on the instrument, excluding dividends, are recognized in the OCI. There is no recycling of the amounts from OCI to the Restated Ind AS Summary statement of profit and loss, even on sale of the investments. Equity instruments included within the FVTPL category are measured at fair value with all changes recognized in the Restated Ind AS Summary statement of profit and loss.

#### De-recognition

A financial asset (or, where applicable, a part of a financial asset or part of a group of similar financial assets) is primarily derecognised (i.e. removed from the Restated Ind AS Summary Statement of Assets and Liabilities) when:

•The rights to receive cash flows from the asset have expired; or

•The Group has transferred its rights to receive cash flows from the asset and either (a) the Group has transferred substantially all the risks and rewards of the asset, or (b) the Group has neither transferred nor retained substantially all the risks and rewards of the asset, but has transferred control of the asset.

Impairment of financial assets

In accordance with Ind AS 109, the Group applies expected credit loss (ECL) model for measurement and recognition of impairment loss on the financial assets and credit risk exposure. The Group follows 'simplified approach' for recognition of impairment loss allowance on Trade receivables. The application of simplified approach does not require the Group to track changes in credit risk. Rather, it recognises impairment loss allowance based on lifetime ECLs at each reporting date, right from its initial recognition.

For recognition of impairment loss on other financial assets and risk exposure, lifetime ECL is used. If, in a subsequent period, credit quality of the instrument improves such that there is no longer a significant increase in credit risk since initial recognition, then the entity reverts to recognising impairment loss allowance based on twelve-month ECL.

Lifetime ECL are the expected credit losses resulting from all possible default events over the expected life of a financial instrument. The twelve-month ECL is a portion of the lifetime ECL which results from default events that are possible within twelve months after the reporting date. ECL is the difference between all contractual cash flows that are due to the Group in accordance with the contract and all the cash flows that the Group expects to receive (i.e., all cash shortfalls), discounted at the original EIR. ECL impairment loss allowance (or reversal) recognized during the year is recognized as income/ expense in the Restated Ind AS Summary Statement of Profit and Loss.

For assessing increase in credit risk and impairment loss, the Group combines financial instruments on the basis of shared credit risk characteristics with the objective of facilitating an analysis that is designed to enable significant increases in credit risk to be identified on a timely basis.

#### **Financial liabilities**

Initial recognition and measurement

All financial liabilities are recognised initially at fair value. The Group's financial liabilities include trade and other payables, and lease liabilities.

#### Subsequent measurement

The measurement of financial liabilities depends on their classification. Financial liabilities at fair value through profit or loss include financial liabilities held for trading and financial liabilities designated upon initial recognition as fair value through profit or loss. Financial liabilities are classified as held for trading if they are incurred for the purpose of repurchasing in the near term. Separated embedded derivatives are also classified as held for trading, unless they are designated as effective hedging instruments. Gains or losses on liabilities held for trading are recognised in the Restated Ind AS Summary Statement of Profit and Loss.

Financial liabilities designated upon initial recognition at fair value through profit or loss are designated as such at the initial date of recognition, and only if the criteria in Ind AS 109 are satisfied. For liabilities designated as FVTPL, fair value gains/losses attributable to changes in own credit risk are recognized in OCI. These gains/losses are not subsequently transferred to the Restated Ind AS Summary Statement of Profit and Loss. However, the Group may transfer the cumulative gain or loss within equity. All other changes in fair value of such liability are recognised in the Restated Ind AS Summary Statement of Profit and Loss.

After initial recognition, gains and losses are recognised in the Restated Ind AS Summary Statement of Profit and Loss when the liabilities are derecognised as well as through the EIR amortization process. Amortized cost is calculated by taking into account any discount or premium on acquisition and fees or costs that are an integral part of the EIR. The EIR amortisation is included as finance costs in the Restated Ind AS Summary Statement of Profit and Loss.

#### De-recognition

A financial liability is derecognised when the obligation under the liability is discharged or cancelled or expired. When an existing financial liability is replaced by another from the same lender on substantially different terms, or the terms of an existing liability are substantially modified, such an exchange or modification is treated as the de-recognition of the original liability and the recognition of a new liability. The difference in the respective carrying amounts is recognised in the Restated Ind AS Summary Statement of Profit and Loss.

CIN: U74999DL2016PLC306016

Annexure V - Summary of Material accounting policies and explanatory notes forming part of Restated Ind AS Summary Statements (All amounts in Rs. million, except as otherwise stated)

#### Reclassification of financial assets and liabilities

The Group determines classification of financial assets and liabilities on initial recognition. After initial recognition, no re-classification is made for financial assets which are equity instruments and financial liabilities.

For financial assets which are debt instruments, a re-classification is made only if there is a change in the business model for managing those assets. A change in the business model occurs when the Group either begins or ceases to perform an activity that is significant to its operations. If the Group reclassifies financial assets, it applies the re-classification prospectively from the re-classification date, which is the first day of the immediately next reporting period following the change in business model. The Group does not restate any previously recognised gains, losses (including impairment gains or losses) or interest

#### Offsetting of financial instruments

Financial assets and financial liabilities are offset, and the net amount is reported in the Restated Ind AS Summary Statement of Assets and Liabilities, if there is a currently enforceable legal right to offset the recognised amounts and there is an intention to settle on a net basis, to realize the assets and settle the liabilities simultaneously.

#### 2.14 Income taxes

Income tax

Income tax assets and liabilities are measured at the amount expected to be recovered from or paid to the taxation authorities. The tax rates and tax laws used to compute the amount are those that are enacted or substantively enacted, at the reporting date in the countries where the Group operates and generates taxable income.

Current income tax relating to items recognised outside the restated Ind AS summary statement of profit and loss is recognised outside the restated Ind AS summary statement of profit and loss (either in OCI or in equity in correlation to the underlying transaction). Management periodically evaluates whether it is probable that the relevant taxation authority would accept an uncertain tax treatment that the Group has used or plan to use in its income tax filings, including with respect to situations in which applicable tax regulations are subject to interpretation and establishes provisions, where appropriate. The Group shall reflect the effect of uncertainty for each uncertaint tax treatment by using either most likely method or expected value method, depending on which method predicts better resolution of the treatment.

#### Deferred tax

Deferred tax is provided on temporary differences between the tax bases of assets and liabilities and their carrying amounts for financial reporting purposes at the reporting date. Deferred tax liabilities and assets are recognized for all taxable temporary differences and deductible temporary differences, except;

· when the deferred tax liability or asset arises from the initial recognition of goodwill or an asset or liability in a transaction that is not a business combination and, at the time of the transaction, affects neither the accounting profit nor taxable profit or loss; and

· in respect of taxable temporary differences and deductible temporary differences associated with investments in subsidiary and associate, when the timing of the reversal of the temporary differences can be controlled and it is probable that the temporary differences will not reverse in the foreseeable future.

Deferred tax assets are recognised to the extent that it is probable that taxable profit will be available against which the deductible temporary differences, and the carry forward of unused tax credits and unused tax losses can be utilized. The carrying amount of deferred tax assets is reviewed at each reporting date and reduced to the extent that it is no longer probable that sufficient taxable profit will be available to allow all or part of the deferred tax asset to be utilised. Unrecognised deferred tax assets are re-assessed at each reporting date and are recognised to the extent it has become probable that future taxable profits will allow the deferred tax asset to be recovered.

Deferred tax assets and liabilities are measured at the tax rates that are expected to apply in the year when the asset is realised or the liability is settled, based on tax rates (and tax laws) that have been enacted or substantively enacted at the reporting date. Deferred tax relating to items recognised outside the restated Ind AS summary statement of profit and loss is recognised outside the restated Ind AS summary statement of profit and loss (either in OCI or in equity in correlation to the underlying transaction).

Deferred tax assets and deferred tax liabilities are offset if a legally enforceable right exists to set off current tax assets against current tax liabilities and the deferred taxes relate to the same taxable entity and the same taxation authority.

#### 2.15 Segment reporting

Identification of segments

An operating segment is a component of the Group that engages in business activities from which it may earn revenues and incur expenses (including revenues and expenses relating to transactions with other components of the Group), whose operating results are regularly reviewed by the Group's chief operating decision maker to make decisions about resources to be allocated to the segment and assess its performance, and for which discrete financial information is available. Operating segments of the Group are reported in a manner consistent with the internal reporting provided to the chief operating decision maker.

The Group's operating businesses are organized and managed on a single segment considering the entire beauty and personal care products and related services as one single operating segment. The analysis of geographical segments is based on the location in which the customers are situated.

#### Segment accounting policies

The Group prepares its segment information in conformity with the accounting policies adopted for preparing and presenting the restated Ind AS summary statements of the Group as a whole. The Board of directors is the Chief Operating Decision Maker (CODM) and monitors the operating results of Group as a whole for the purpose of making decisions about resource allocation and performance assessment.

#### 2.16 Earnings/(Loss) per share

Basic earnings per share are calculated by dividing the restated net profit or loss for the period attributable to equity shareholders (after deducting attributable taxes) by the weighted average number of equity shares outstanding during the period. The weighted average number of equity shares outstanding during the period is adjusted for events such as bonus issue, bonus element in a rights issue, share split, and reverse share split (consolidation of shares) that have changed the number of equity shares outstanding, without a corresponding change in resources. For the purpose of calculating diluted earnings per share, the restated net profit or loss for the period attributable to equity shareholders and the weighted average number of shares outstanding during the period are adjusted for the effects of all dilutive potential equity shares.

#### 2.17 Provisions

Provisions are recognized when the Group has a present obligation (legal or constructive) as a result of a past event, it is probable that an outflow of resources embodying economic benefits will be required to settle the obligation and a reliable estimate can be made of the amount of the obligation. When the Group expects some or all of a provision to be reimbursed, the reimbursement is recognised as a separate asset, but only when the reimbursement is virtually certain. The expense relating to a provision is presented in the Restated Ind AS Summary statement of profit and loss, net of any reimbursement. If the effect of the time value of money is material, provisions are discounted using a current pre-tax rate that reflects, when appropriate, the risks specific to the liability. When discounting is used, the increase in the provision due to the passage of time is recognised as a finance cost.

These estimates are reviewed at each reporting date and adjusted prospectively to reflect the current best estimates.

#### 2.18 Contingent liabilities

A contingent liability is a possible obligation that arises from past events whose existence will be confirmed by the occurrence or non-occurrence of one or more uncertain future events beyond the control of the Group or a present obligation that is not recognized because it is not probable that an outflow of resources will be required to settle the obligation. A contingent liability also arises in extremely rare cases where there is a liability that cannot be recognized because it cannot be measured reliably. The Group does not recognize a contingent liability but discloses its existence in the restated Ind AS summary statements.

#### CIN: U74999DL2016PLC306016

Annexure V - Summary of Material accounting policies and explanatory notes forming part of Restated Ind AS Summary Statements (All amounts in Rs. million, except as otherwise stated)

#### 2.19 Cash and cash equivalents

Cash and cash equivalents in the Restated Ind AS Summary Statement of Assets and Liabilities and Restated Ind AS Summary Statement of Cash Flows comprise cash at banks and in hand and short-term deposits with an original maturity of three months or less that are readily convertible to a known amount of cash, which are subject to an insignificant risk of changes in value For the purpose of the Restated Ind AS Summary Statement of Cash Flows, cash and cash equivalents consist of cash and short-term deposits, as defined above, net of outstanding bank overdrafts as they are considered an integral part of the Group's cash management.

#### 2.20 Borrowing costs

Borrowing costs directly attributable to the acquisition, construction or production of an asset that necessarily takes a substantial period of time to get ready for its intended use or sale are capitalised as part of the cost of the asset. All other borrowing costs are expensed in the period in which they occur. Borrowing costs consist of interest and other costs that an entity incurs in connection with the borrowing of funds. Borrowing cost also includes exchange differences to the extent regarded as an adjustment to the borrowing costs.

#### 2.21 Significant accounting judgements, estimates and assumptions

The preparation of the restated Ind AS summary statements requires management to make judgements, estimates and assumptions that affect the reported amounts of revenues, expenses, assets and liabilities, and the accompanying disclosures, and the disclosure of contingent liabilities. Uncertainty about these assumptions and estimates could result in outcomes that require a material adjustment to the carrying amount of assets or liabilities affected in future periods.

Other disclosures relating to the Group's exposure to risks and uncertainties includes:

- · Capital management (Note 43)
- · Financial risk management objectives and policies (Note 42)
- · Sensitivity analysis disclosures (Notes 35 and 42)

The Group bases its assumptions and estimates on parameters available when the restated Ind AS summary statements are prepared. Existing circumstances and assumptions about future developments, however, may change due to market changes or circumstances arising that are beyond the control of the Group. Such changes are reflected in the assumptions when they occur. The judgements, estimates and assumptions management has made which have the most significant effect on the amounts recognized in the Restated Ind AS summary statements are as below.

#### Revenue from contracts with customers

Sale of goods includes expected discounts and incentives that give rise to variable consideration. In estimating the variable consideration, the Group is required to use either the expected value method or the most likely amount method based on which method better predicts the amount of consideration to which it will be entitled. The Group uses the most likely amount methodology to determine the variable consideration.

The Group determines and updates its assessment of expected discounts and incentives periodically and the accruals are adjusted accordingly. Estimates of expected discount and incentives are sensitive to changes in circumstances and the Group's past experience regarding these amounts may not be representative of actual amounts in the future.

#### Leases

The Group determines the lease term as non-cancellable term of the lease, together with any periods covered by an option to extend the lease if it is reasonably certain to be exercised, or any periods covered by an option to terminate the lease, if it is reasonably certain not to be exercised. The Group applies judgement and considers all relevant factors that create an economic incentive in evaluating whether it is reasonably certain to exercise the option to renew or terminate the lease. After the commencement date, the Group reassesses the lease term if there is a significant event or change in circumstances that is within its control and affects its ability to exercise or not to exercise the option to renew or terminate. In calculating the present value of lease payments, the Group uses internal rate of return for the assets which were earlier classified under finance lease and incremental borrowing rate (IBR) for Right of use assets at the lease commencement date.

The IBR is the rate of interest that the Group would have to pay to borrow over a similar term, and with a similar security, the funds necessary to obtain an asset of a similar value to the right-of-use asset in a similar economic environment.

The IBR requires estimation when no observable rates are available or when they need to be adjusted to reflect the terms and conditions of the lease. The Group estimates the IBR using observable inputs (such as market interest rates), when available and makes entity-specific estimates, wherever required.

#### Impairment of financial assets

#### Provision for expected credit loss on trade receivables

The measurement of expected credit loss reflects a probability-weighted outcome, the time value of money and the best available forward-looking information. The correlation between historical observed default rates, forecast economic conditions and expected credit loss is a significant estimate. The amount of expected credit loss is sensitive to changes in circumstances and forecasted economic conditions. The Group's historical credit loss experience and forecast of economic conditions may not be representative of the actual default in the future.

#### Impairment of non financial assets

Impairment exists when the carrying value of an asset or cash generating unit ("CGU") exceeds its recoverable amount, which is the higher of its fair value less costs of disposal and its value in use. The fair value less costs of disposal calculation is based on available data from binding sales transactions, conducted at arm's length, for similar assets or observable market prices less incremental costs for disposing of the asset. The value in use calculation is based on a discounted cash flow ("DCF") model. The cash flows are derived from the budget for future years and do not include restructuring activities that the Group is not yet committed to or significant future investments that will enhance the asset's performance of the CGU being tested. The recoverable amount is sensitive to the discount rate used for the DCF model as well as the expected future cash-inflows and the growth rate used for extrapolation purposes. These estimates are most relevant to goodwill recognised by the Group.

#### Defined benefit plans

The cost of the defined benefit plan and the present value of the obligation are determined using actuarial valuation. An actuarial valuation involves various assumptions that may differ from actual developments in the future. These include the determination of the discount rate, expected return, future salary increases and mortality rates. Due to the complexities involved in the valuation and its long-term nature, a defined benefit obligation is highly sensitive to changes in these assumptions. All assumptions are reviewed at each reporting date.

The parameter most subject to change is the discount rate. In determining the appropriate discount rate for plans operated in India, the management considers the interest rates of government bonds where remaining maturity of such bond correspond to expected term of defined benefit obligation. The mortality rate is based on publicly available mortality tables. Those mortality tables tend to change only at interval in response to demographic changes. Future salary increases are based on expected future inflation rates.

#### Share-based payments

Estimating fair value for share-based payment transactions requires determination of the most appropriate valuation model, which is dependent on the terms and conditions of the grant. This estimate also requires determination of the most appropriate inputs to the valuation model including the expected life of the share option, volatility and dividend yield and making assumptions about them. For cash-settled share-based payment transactions, the liability needs to be remeasured at the end of each reporting period up to the date of settlement, with any changes in fair value recognised in the restated profit or loss. This requires a reassessment of the estimates used at the end of each reporting period. The assumptions and models used for estimating fair value for share-based payment transactions are disclosed in Note 39

#### Business combination

In accounting for business combinations, judgment is required in identifying whether an identifiable intangible asset is to be recorded separately from goodwill. Additionally, estimating the acquisition date fair value of the identifiable assets acquired (including useful life estimates), liabilities assumed, and contingent consideration assumed involves management judgment. These measurements are based on information available at the acquisition date and are based on expectations and assumptions that have been deemed reasonable by management. Changes in these judgments, estimates, and assumptions can materially affect the results of operations

Estimates and judgments are continually evaluated. They are based on historical experience and other factors, including expectations of future events that may have a financial impact on the group and that are believed to be reasonable under the circumstances.

#### Fair value measurement of financial instruments

When the fair values of financial assets and financial liabilities recorded in the Restated Ind AS Summary Statements cannot be measured based on quoted prices in active markets, their fair value is measured using internal valuation techniques. The inputs to these models are taken from observable markets where possible, but where this is not feasible, a degree of judgement is required in establishing fair values. Judgements include considerations of inputs such as liquidity risk, credit risk and volatility. Changes in assumptions about these factors could affect the reported fair value of financial instruments.

CIN: U74999DL2016PLC306016

Annexure V - Summary of Material accounting policies and explanatory notes forming part of Restated Ind AS Summary Statements (All amounts in Rs. million, except as otherwise stated)

#### 2.22 New and amended standards adopted by the group

The Ministry of Corporate Affairs has notified Companies (Indian Accounting Standards) Amendment Rules, 2023 dated March 31, 2023 to amend the following Ind AS which are effective from April 01, 2023:

#### (i) Definition of Accounting Estimates - Amendments to Ind AS 8

The amendments clarify the distinction between changes in accounting estimates and changes in accounting policies and the correction of errors. It has also been clarified how entities use measurement techniques and inputs to develop accounting estimates.

#### (ii) Disclosure of Accounting Policies - Amendments to Ind AS 1

The amendments aim to help entities provide accounting policy disclosures that are more useful by replacing the requirement for entities to disclose their 'significant' accounting policies with a requirement to disclose their 'material' accounting policies and adding guidance on how entities apply the concept of materiality in making decisions about accounting policy disclosures.

#### (iii) Deferred Tax related to Assets and Liabilities arising from a Single Transaction - Amendments to Ind AS 12

The amendments narrow the scope of the initial recognition exception under Ind AS 12, so that it no longer applies to transactions that give rise to equal taxable and deductible temporary differences. The amendments should be applied to transactions that occur on or after the beginning of the earliest comparative period presented. In addition, at the beginning of the earliest comparative period presented. In addition, at the beginning of the earliest comparative period presented, a deferred tax asset (provided that sufficient taxable profit is available) and a deferred tax liability should also be recognised for all deductible and taxable temporary differences associated with leases and decommissioning obligations.

The amendments listed above did not have any impact on the amounts recognised in prior periods presented or current period.

#### Recent pronouncements

Ministry of Corporate Affairs ("MCA") notifies new standards or amendments to the existing standards under Companies (Indian Accounting Standards) Rules as issued from time to time. During three month period ended June 30, 2023, MCA has not notified any new standards or amendments to the existing standards applicable to the Company.

(This space has been intentionally left blank.)

#### Honasa Consumer Limited (formerly known as Honasa Consumer Private Limited) CIN: U74999DL2016PLC306016 Annexure VI - Notes to Restated Ind AS Summary Statements

(All amounts in Rs. million, except as otherwise stated)

## 3(a) Property, plant and equipment ('PPE')

	Leasehold Improvements	Computer and peripherals	Furniture and fixtures Off	ïce equipments Plant	and machinery	Total
Gross Block						
Cost or valuation						
Standalone - At April 01, 2020	-	<b>1.72</b> 0.74	<b>1.43</b> 2.33	<b>0.83</b> 2.41	0.17 5.33	<b>4.15</b> 10.81
Additions Disposals	-	(0.73)	2.33	2.41	5.55	(0.73)
Standalone - At March 31, 2021	-	1.73	3.76	3.24	5.50	14.23
Additions	-	0.19	7.00	2.75	4.13	14.07
Additions through Acquisition (Refer note-44)	-	0.39	20.71	4.67	0.57	26.34
Disposals		-	(1.03)	(0.39)	-	(1.42)
Consolidated - At March 31, 2022		2.31	30.44	10.27	10.20	53.22
Additions	4.73	0.31	4.69	3.33	0.41	13.47
Additions through Acquisition (Refer note-44)	-	0.10	-	0.01	0.04	0.15
Disposals Consolidated - At June 30, 2022	4.73	2.72	35.13		- 10.65	- 66.84
Consondated - At June 30, 2022		2.12	55.15	15.01	10.05	00.04
Consolidated - At April 01, 2022	-	2.31	30.44	10.27	10.20	53.22
Additions	45.22	1.80	53.14	14.83	1.12	116.11
Additions through Acquisition (Refer note-44) Disposals	-	0.09	-	0.02	0.04	0.15
Consolidated - At March 31, 2023	45.22	4.20	83.58	25.12	11.36	169.48
Additions	4.73	17.12	3.20	0.77	0.89	26.71
Disposals	-	(18.10)	(0.08)	(0.80)	-	(18.98)
Consolidated - At June 30, 2023	49.95	3.22	86.70	25.09	12.25	177.21
Accumulated Depreciation						
Standalone - At April 01, 2020	-	-	-	-	-	-
Charge for the year	-	0.69	0.61	0.89	0.78	2.97
Disposals	-	-	-	-		-
Standalone - At March 31, 2021		0.69	0.61	0.89	0.78	2.97
Charge for the year	-	0.69	2.00	1.87	3.00	7.56
Disposals		-	(0.77)	(0.25)	-	(1.02)
Consolidated - At March 31, 2022		1.38	1.84	2.51	3.78	9.51
Charge for the period	0.85	0.17	0.93	0.51	0.91	3.37
Disposals Consolidated - At June 30, 2022	0.85	1.55	2.77	3.02	4.69	12.88
Consolidated - At April 01, 2022	-	1.38	1.84	2.51	3.78	9.51
Charge for the year	4.13	1.07	11.77	5.03	3.72	25.72
Disposals	-	-	-	-	-	
Consolidated - At March 31, 2023	4.13	2.45	13.61	7.54	7.50	35.23
Charge for the period	5.62	0.12	3.26	1.67	0.42	11.09
Disposals	-	(0.52)	(0.02)	(0.34)	-	(0.88)
Consolidated - At June 30, 2023	9.75	2.05	16.85	8.87	7.92	45.44
Net book value						
Standalone - As at March 31, 2021		1.04	3.15	2.35	4.72	11.26
Consolidated - As at March 31, 2022	-	0.93	28.60	7.76	6.42	43.71
Consolidated - As at June 30, 2022	3.88	1.17	32.36	10.59	5.96	53.96
Consolidated - As at March 31, 2023	41.09	1.75	69.97	17.58	3.86	134.25
Consolidated - As at June 30, 2023	40.20	1.17	69.85	16.22	4.33	131.77

The above statement should be read with Annexure V, Annexure VI and Annexure VII to the Restated Ind AS Summary Statements.

(This space has been intentionally left blank.)

(All amounts in Rs. million, except as otherwise stated)

## 3(b) Capital work in progress

	Amount
Standalone - At April 01, 2020	-
- Additions	-
- Capitalised during the year	-
Standalone - At March 31, 2021	
- Additions	-
- Capitalised during the year	
Consolidated - At March 31, 2022	
- Additions	5.39
- Capitalised during the period	(4.49)
Consolidated - At June 30, 2022	0.90
Consolidated - At April 01, 2022	-
- Additions	54.64
- Capitalised during the year	(54.64)
Consolidated - At March 31, 2023	
- Additions	2.53
- Capitalised during the period	(2.53)
Consolidated - At June 30, 2023	

	Amount in Capital work in progress for a period of						
	Less than 1 year	1-2 years	2-3 years	More than 3 years	Total		
Standalone - At April 01, 2020 Projects in progress Projects temporarily suspended Total	- 	- - -	- - -		- - -		
Standalone - As at March 31, 2021 Projects in progress Projects temporarily suspended Total	- 	-	-	- - -			
Consolidated - As at March 31, 2022 Projects in progress Projects temporarily suspended Total	- 	- - -	-		-		
Consolidated - As at June 30, 2022 Projects in progress # Projects temporarily suspended Total	0.90		-		0.90 - <b>0.90</b>		
<b>Consolidated - As at March 31, 2023</b> Projects in progress Projects temporarily suspended <b>Total</b>	- 		- -		-		
Consolidated - As at June 30, 2023 Projects in progress Projects temporarily suspended Total					- - -		

There are no overdue or cost overrun projects compared to its original plan and no capital work in progress which are temporarily suspended, on the above mentioned reporting dates. #Projects in progress represents costs incurred for exclusive brand outlets stores.

The above statement should be read with Annexure V, Annexure VI and Annexure VII to the Restated Ind AS Summary Statements.

## Annexure VI - Notes to Restated Ind AS Summary Statements

(All amounts in Rs. million, except as otherwise stated)

## 4(a) Goodwill \*

Goodwill acquired pertains to the following:		Standalone			
	As at June 30, 2023	As at June 30, 2022	As at March 31, 2023	As at March 31, 2022	As at March 31, 2021
Acquisition of business					
B Blunt - Product business (Refer note-44)	8.89	8.89	8.89	8.89	-
Acquisition of subsidiary					
Just4Kids Services Private Limited (Refer note-44)	1,360.63	1,360.63	1,360.63	1,360.63	-
Bhabani Blunt Hairdressing Private Limited (Refer note-44)	363.38	363.38	363.38	363.38	-
Fusion Cosmeceutics Private Limited (Refer note-44)	155.48	155.48	155.48	-	-
Less: Provision for impairment on Just4Kids Services Private Limited (Refer note 7)*	(1,360.63)	-	(1,360.63)	-	-
- , , , , , , , , , , , , , , , , , , ,	527.75	1,888.38	527.75	1,732.90	-

\* Refer note 7 for impairment testing of Goodwill.

## 4(b) Other intangible assets

	Franchise agreements	Non-compete agreement	Brand**	Design and Formulation	Software	Trademarks	Total intangible assets
Cost or valuation							
Standalone - At April 01, 2020	-	-	-	-	-	0.01	0.01
Additions Disposals	-	-	-	-	-	-	-
	-	-	-	-	-	- 0.01	
Standalone - At March 31, 2021 Additions		-		-	0.55	0.01	0.55
Acquisition (Refer note-44)	4.40	43.20	820.80	20.50	22.17	206.18	1,117.25
Disposals	-	-	-	-	-	-	-
Consolidated - At March 31, 2022	4.40	43.20	820.80	20.50	22.72	206.19	1,117.81
Additions Acquisition (Refer note-44)	-	-	- 168.49	-	18.83	-	18.83 168.49
Disposals	-	-	-	-	-	-	-
Consolidated - At June 30, 2022	4.40	43.20	989.29	20.50	41.55	206.19	1,305.13
Consolidated - At April 01, 2022 Additions	4.40	43.20	820.80	20.50	<b>22.72</b> 18.83	206.19	<b>1,117.81</b> 18.83
Acquisition (Refer note-44)	-	-	168.49	-	-	-	168.49
Disposals Consolidated - At March 31, 2023	4.40	43.20	989.29	20.50	41.55	206.19	1,305.13
Additions Acquisition (Refer note-44)	-	-	-	-	-	- -	-
Disposals Consolidated - At June 30, 2023	4.40	43.20	- 989.29	20.50	41.55	206.19	- 1,305.13
Accumulated Amortisation and impairment							
Standalone - At April 01, 2020	-	-	-	-	-	-	-
Amortisation	-	-	-	-	-	0.01	0.01
Disposals	-	-	-	-	-	-	-
Standalone - At March 31, 2021	-	-	-	-	-	0.01	0.01
Amortisation	0.04	0.63	-	1.01	0.62	8.22	10.52
Disposals Consolidated - At March 31, 2022	- 0.04	- 0.63	-	- 1.01	0.62	8.23	- 10.53
Consolitated - At Warth 51, 2022	0.04	0.05		1.01	0.02	0.25	10.55
Amortisation	0.26	4.18	-	6.10	1.25	7.52	19.31
Disposals Consolidated - At June 30, 2022	0.30	- 4.81		- 7.11	- 1.87	- 15.75	- 29.84
		1101			1107	10110	20101
Consolidated - At April 01, 2022	0.04	0.63	-	1.01	0.62	8.23	10.53
Amortisation Disposals	0.88	14.39	-	19.49	6.27	30.51	71.54
Impairment (Refer note 7)	-	-	-	-	19.14	167.20	186.34
Consolidated - At March 31, 2023	0.92	15.02	-	20.50	26.03	205.94	268.41
Amortisation Disposals	0.22	3.55	-	-	1.04	0.04	4.85
Consolidated - At June 30, 2023	1.14	18.57	-	20.50	27.07	205.98	273.26
Net book value							
Standalone - At March 31, 2021	-	-	-	-	-	-	-
Consolidated - At March 31, 2022	4.36	42.57	820.80	19.49	22.10	197.96	1,107.28
Consolidated - At June 30, 2022	4.10	38.39	989.29	13.39	39.68	190.44	1,275.29
Consolidated - At March 31, 2023 Consolidated - At June 30, 2023	3.48	28.18 24.63	<u>989.29</u> 989.29	-	15.52	0.25	1,036.72 1,031.87
	5.20	24.00	767.27		14.40	5.21	1,001.07

\*\* Refer note 7 for impairment testing of brand.

## Honasa Consumer Limited (formerly known as Honasa Consumer Private Limited)

## CIN: U74999DL2016PLC306016

Annexure VI - Notes to Restated Ind AS Summary Statements (All amounts in Rs. million, except as otherwise stated)

## 5 Intangible assets under development

-
-
-
18.83
-
18.83
(18.83)
-
18.83
-
(18.83)
-
-

	Α	Amount in Intangible assets under development for a period of						
Intangible assets under development	Less than 1 year	1-2 years	2-3 years	More than 3 years	Total			
Standalone - At March 31, 2021								
Projects in progress	-	-	-	-	-			
Projects temporarily suspended		-	-	-	-			
Total		-	-	-	-			
Consolidated - At March 31, 2022								
Projects in progress *	18.83	-	-	-	18.83			
Projects temporarily suspended	-	-	-	-	-			
Total	18.83	-	-	-	18.83			
Consolidated - At June 30, 2022								
Projects in progress	-	-	-	-	-			
Projects temporarily suspended	-	-	-	-	-			
Total	<u> </u>	-	-	-				
Consolidated - At March 31, 2023								
Projects in progress	-	-	-	-	-			
Projects temporarily suspended		-	-	-	-			
Total		-	-	-				
Consolidated - At June 30, 2023								
Projects in progress	-	-	-	-	-			
Projects temporarily suspended Total		-	-	-				
1 (141		-	-	-	-			

There are no overdue or cost overrun projects compared to its original plan and no Intangible assets under development which are temporarily suspended, on the above mentioned reporting dates.

\* Projects in progress represents costs incurred for ERP implementation.

The above statement should be read with Annexure V, Annexure VI and Annexure VII to the Restated Ind AS Summary Statements.

**Annexure VI - Notes to Restated Ind AS Summary Statements** (All amounts in Rs. million, except as otherwise stated)

## 6 Right-of-use assets and lease liabilities

## (a) Group as a lessee

The Group has lease contracts for office premises, warehouses, retail stores, computer and peripherals used in its operations. The lease term of the lease contracts are ranging from 1.25 years to 9 years. The Group's obligations under its leases are secured by the lessor's title to the leased assets. Generally, the Group is restricted from assigning and subleasing the leased assets.

The Group has applied exemptions as per paragraph 6 of Ind AS 116 with respect to short term leases.

## (b) Set out below are the carrying amounts of right-of-use assets recognised and the movements during the period / year:

	Buildings	Computer and Peripherals	Total
<u>Cost</u> Standalone - At April 1, 2020	2.34		2.34
Additions	200.10	11.30	211.40
Disposals	-	-	-
Standalone - At March 31, 2021	202.44	11.30	213.74
Additions	249.78	18.56	268.34
Addition on acquisition (Refer note-44)	115.07	-	115.07
Disposals		-	-
Consolidated - At March 31, 2022	567.29	29.86	597.15
Additions	131.78	31.94	163.72
Disposals	-	-	-
Consolidated - At June 30, 2022	699.07	61.80	760.87
Consolidated - At April 01, 2022	567.29	29.86	597.15
Additions	396.66	49.49	446.15
Disposals		-	-
Consolidated - At March 31, 2023	963.95	79.35	1,043.30
Additions	32.38	-	32.38
Modifications (refer note below)	(202.62)	-	(202.62)
Disposals	-	-	-
Adjustments	(14.69)	(20.38)	(35.07)
Consolidated - At June 30, 2023	779.02	58.97	837.99
Accumulated Depreciation			
Standalone - At April 1, 2020	-	-	-
Charge for the year	12.40	1.74	14.14
Disposal	-	-	-
Standalone - At March 31, 2021	12.40	1.74	14.14
Charge for the year Disposal	43.05	7.82	50.87
Consolidated - At March 31, 2022	55.45	9.56	65.01
Charge for the period	21.26	4.21	25.47
Disposal	-	-	-
Consolidated - At June 30, 2022	76.71	13.77	90.48
Consolidated - At April 01, 2022	55.45	9.56	65.01
Charge for the year	129.65	22.73	152.38
Disposal	-	-	-
Consolidated - At March 31, 2023	185.10	32.29	217.39
Charge for the period	42.53	6.45	48.98
Disposal		-	-
Adjustments	-	(7.90)	(7.90)
Consolidated - At June 30, 2023	227.63	30.84	258.47
Net book value			
Standalone - At March 31, 2021	190.04	9.56	199.60
Consolidated - At March 31, 2022	511.84	20.30	532.14
Consolidated - At June 30, 2022	622.36	48.03	670.39
Consolidated - At March 31, 2023	778.85	47.06	825.91
Consolidated - At June 30, 2023	551.39	28.13	579.52

The above statement should be read with Annexure V, Annexure VI and Annexure VII to the Restated Ind AS Summary Statements.

Annexure VI - Notes to Restated Ind AS Summary Statements (All amounts in Rs. million, except as otherwise stated)

## 6 Right-of-use assets and lease liabilities (continued)

## (c) Set out below are the carrying amounts of lease liabilities and the movements during the period / year:

Carried at amortised cost		Consolidated				
	As at June 30, 2023	As at June 30, 2022	As at March 31, 2023	As at March 31, 2022	As at March 31, 2021	
Non current						
Lease liabilities	470.22	623.36	739.38	497.96	185.88	
Total non-current lease liabilities (A)	470.22	623.36	739.38	497.96	185.88	
Current						
Lease liabilities	141.31	83.53	146.43	62.47	17.43	
Total current lease liabilities (B)	141.31	83.53	146.43	62.47	17.43	
Total lease liabilities (C=A+B)	611.53	706.89	885.81	560.43	203.31	

## (d) Following are the amounts recognised in Restated Ind AS Summary Statement of Profit and Loss:

		Consolidated				
	For the three months ended June 30, 2023	For the three months ended June 30, 2022	For the year ended March 31, 2023	For the year ended March 31, 2022	For the year ended March 31, 2021	
Depreciation of right-of-use-assets	48.98	25.47	152.38	50.87	14.14	
Interest expense on lease liability	12.23	9.27	55.65	25.75	8.05	
Rent expenses for short term leases (included in other expenses)	11.42	8.97	34.87	8.28	8.29	
	72.63	43.71	242.90	84.90	30.48	

## (e) Movement in lease liabilities:

		Standalone			
	For the three months ended June 30, 2023	For the three months ended June 30, 2022	For the year ended March 31, 2023	For the year ended March 31, 2022	For the year ended March 31, 2021
Balance at beginning of the period / year	885.81	560.43	560.43	203.31	0.32
Add: Additions	16.44	163.72	423.92	264.84	206.91
Add: On account of acquisition (Refer note - 44)	-	-	-	119.54	-
Add: Interest on lease liabilities	12.23	9.27	55.65	25.75	8.05
Less: Adjustments	(14.91)	-	-	-	-
Less: Modification*	(226.76)	-	-	-	-
Less: Payment of lease liabilities	(61.28)	(26.53)	(153.88)	(52.99)	(11.97)
Less: Reduction in liability on account of rent concession			(0.31)	(0.02)	-
Balance at the end of the period / year	611.53	706.89	885.81	560.43	203.31

\*During the period ended June 30, 2023, the Holding company issued a termination notice on April 5, 2023, indicating the intention to vacate certain office premises and accounted for lease modification reflecting such arrangement leading to reversal of lease liability and ROU asset in the relevant period. Further, the Holding company has entered into a new lease deed dated May 11, 2023 for new corporate office premises. However, the possession of the premises would be made available post the period ended June 30, 2023. Hence, the Holding Company would account for lease in line with Ind AS 116, when the asset is available for use (lease commencement date). The lease term for the new corporate office premises is 9 years and the company has committed undiscounted rentals of Rs. 682.38 million over the lease term.

## (f) Impact on Restated Ind AS Summary Statement of cash flow(decrease)

		Consolidated			
	For the three months ended June 30, 2023	For the three months ended June 30, 2022	For the year ended March 31, 2023	For the year ended March 31, 2022	For the year ended March 31, 2021
Lease payments (Including interest portion)	61.28	26.53	153.88	52.99	11.97
	61.28	26.53	153.88	52.99	11.97
Payment of principal portion of lease liabilities	49.05	17.26	98.23	27.24	3.92
Payment of interest portion of lease liabilities	12.23	9.27	55.65	25.75	8.05
	61.28	26.53	153.88	52.99	11.97

## (g) The table below provides details regarding the contractual maturities of lease liabilities on undiscounted basis:

		Consolidated			
	As at	As at	As at	As at	As at
	June 30, 2023	June 30, 2022	March 31, 2023	March 31, 2022	March 31, 2021
Less than one year	169.94	101.75	201.42	98.81	31.38
One to five years	412.47	423.83	621.75	393.18	142.38
More than five years	133.66	263.21	248.73	238.40	153.31
Total	716.07	788.79	1,071.90	730.39	327.07

**Annexure VI - Notes to Restated Ind AS Summary Statements** (All amounts in Rs. million, except as otherwise stated)

## 7 Impairment testing of goodwill and brand

Carrying amount of goodwill and brand allocated to each of the CGUs:

As at June 30, 2023	Fusion Cosmeceutics <u>Private Limited</u>	Just4Kids Services Private Limited	B Blunt	Total
Intangible assets	155.40	1.260.62	252.25	1 000 20
Goodwill (Also refer note 44)	155.48 168.49	1,360.63	372.27	1,888.38 989.29
Brand (Also refer note 44) Less: Provision for impairment*	168.49	(1360.63)	820.80	(1360.63)
Net carrying value	323.97	(1500.05)	1,193.07	1,517.04
Net callying value	525.71		1,195.07	1,517.04
As at June 30, 2022	Fusion Cosmeceutics Private Limited	Just4Kids Services Private Limited	B Blunt	Total
Intangible assets				
Goodwill (Also refer note 44)	155.48	1,360.63	372.27	1,888.38
Brand (Also refer note 44)	168.49	-	820.80	989.29
Less: Provision for impairment	323.97	-	1 102 07	-
Net carrying value	323.97	1,360.63	1,193.07	2,877.67
As at March 31, 2023	Fusion Cosmeceutics	Just4Kids Services Private Limited	B Blunt	Total
	Private Limited			
Intangible assets	Private Limited			
Goodwill (Also refer note 44)	155.48	1,360.63	372.27	1,888.38
Goodwill (Also refer note 44) Brand (Also refer note 44)		-	372.27 820.80	989.29
Goodwill (Also refer note 44) Brand (Also refer note 44) Less: Provision for impairment*	155.48 168.49	1,360.63 (1360.63)	820.80	989.29 (1360.63)
Goodwill (Also refer note 44) Brand (Also refer note 44)	155.48	-	820.80	989.29
Goodwill (Also refer note 44) Brand (Also refer note 44) Less: Provision for impairment*	155.48 168.49	(1360.63)	820.80	989.29 (1360.63)
Goodwill (Also refer note 44) Brand (Also refer note 44) Less: Provision for impairment* Net carrying value	155.48 168.49 323.97 Fusion Cosmeceutics	(1360.63) Just4Kids Services	820.80 - 1,193.07	989.29 (1360.63) <b>1,517.04</b>
Goodwill (Also refer note 44) Brand (Also refer note 44) Less: Provision for impairment* Net carrying value As at March 31, 2022 Intangible assets Goodwill (Also refer note 44)	155.48 168.49 323.97 Fusion Cosmeceutics	(1360.63) Just4Kids Services	820.80 	989.29 (1360.63) <b>1,517.04</b> <b>Total</b> 1,732.90
Goodwill (Also refer note 44) Brand (Also refer note 44) Less: Provision for impairment* Net carrying value As at March 31, 2022 Intangible assets Goodwill (Also refer note 44) Brand (Also refer note 44)	155.48 168.49 323.97 Fusion Cosmeceutics	(1360.63) Just4Kids Services Private Limited	820.80 	989.29 (1360.63) <b>1,517.04</b> Total
Goodwill (Also refer note 44) Brand (Also refer note 44) Less: Provision for impairment* Net carrying value As at March 31, 2022 Intangible assets Goodwill (Also refer note 44)	155.48 168.49 323.97 Fusion Cosmeceutics	(1360.63) Just4Kids Services Private Limited	820.80 	989.29 (1360.63) <b>1,517.04</b> <b>Total</b> 1,732.90

E

The Group tests whether goodwill and indefinite life brand has suffered any impairment on an annual basis or more frequently when there is an indication that the unit may be impaired. The recoverable amount of a CGU is determined based on value-in-use calculations which require the use of assumptions. The calculations uses cash flow projections based on financial budgets approved by the management.

The Group assessed the carrying value of its goodwill and indefinite life brand at CGU level to which they are attributable, based on future operational plan, projected cash flows and carried out valuation. Considering the aforesaid valuation, the management is of the view that, the carrying value of its goodwill and indefinite life brand is appropriate.

As at June 30, 2023	Fusion Cosmeceutics Private Limited	Just4Kids Services Private Limited	B Blunt
Terminal growth rate	5%	5%	5%
Discount rate	16.00%	15.50%	16.40%
As at June 30, 2022	Fusion Cosmeceutics Private Limited	Just4Kids Services Private Limited	B Blunt
Terminal growth rate	5%	5%	5%
Discount rate	16.40%	18.20%	16.60%
As at March 31, 2023	Fusion Cosmeceutics Private Limited	Just4Kids Services Private Limited	B Blunt
Terminal growth rate	5%	5%	5%
Discount rate	16.00%	15.50%	16.40%
As at March 31, 2022		Just4Kids Services Private Limited	B Blunt
Terminal growth rate		5%	5%
Discount rate		19.70%	17.70%

Annexure VI - Notes to Restated Ind AS Summary Statements

(All amounts in Rs. million, except as otherwise stated)

## 7 Impairment testing of goodwill and brand (continued)

## Sensitivity change in assumptions

Except for Just4Kids Services Private Limited above, no impairment was identified as the recoverable value of the CGUs exceeded the carrying value. A sensitivity analysis to a change in the key parameters (revenue growth and discount rate) based on reasonably probable assumptions, did not identify any probable scenarios where the CGUs recoverable amount would fall below their carrying amount.

## Impairment (CGU-Just4Kids Services Private Limited):

\*In the meeting of Board of Directors held on March 06, 2023, the Management informed and briefed the Board that the business of Just4kids Services Private Limited ("Momspresso") was acquired to expand content and influencer management capabilities and to strengthen content creation capabilities by enabling the access to a large and ready library of the relevant content of Momspresso. However, the performance and profitability of the Company was deteriorating with the business significantly underperforming (vis-å-vis business plan FY 22-23) during Q4 of FY 22-23. Further the business synergies envisaged from the investment could not be realized despite best efforts of the management. The management also presented multiple scenarios with medium term to long term estimates for the acquired business but none of the scenarios demonstrated considerable improvement in profitability profile and any sight of realizing synergies for the core product business. Consequently, the Board of Directors have decided to perform impairment analysis by an independent expert.

Basis, such valuation report, impairment loss attributable to Goodwill is Rs.1,360.63 million, attributable to software Rs.19.14 million and attributable to trademarks Rs.167.20 million respectively has been provided and disclosed as an exceptional item for the year ended March 31, 2023. [Refer note 4(a) and 4(b)]

#### Computation of impairment :

Particulars	Carrying value	Fair value	Impairment
Assets			
Non-current assets			
Property, plant and equipment	1.11	1.11	-
Goodwill	1,360.63	-	1,360.63
Trademark	167.20	-	167.20
Software	19.14	-	19.14
Total (A)	1,548.08	1.11	1,546.97
Current assets			
Cash & Cash Equivalents	172.14	172.14	-
Trade receivables	110.19	110.19	-
Other current assets	16.33	16.33	-
Loans(TDS Receivable)	14.27	14.27	-
Total (B)	312.93	312.93	-
Current Liabilities			-
Trade Payables	23.35	23.35	-
Other Liabilities	3.24	3.24	-
Provisions	24.45	24.45	- 1
Total (C)	51.04	51.04	-
Enterprise Value(A+B-C)	1,809.97	263.00	1,546.97

The above statement should be read with Annexure V, Annexure VI and Annexure VII to the Restated Ind AS Summary Statements.

		Conso	lidated		Standalone		Consol	idated		Standalone
			No of units					Amount		
	As at June 30, 2023	As at June 30, 2022	As at March 31, 2023	As at March 31, 2022	As at March 31, 2021	As at June 30, 2023	As at June 30, 2022	As at March 31, 2023	As at March 31, 2022	As at March 31, 2021
8 Investments										
Current										
(valued at amortised cost) Quoted Bonds and Debentures HDFC Bank Limited Series-1, 8.85%, BD Perpetual State Bank Of India Series-1, 9.56%, NCD Perpetual Total quoted bonds and debentures valued at amortised cost [A]	- 100	- 100	- 100	200 100	- -	111.82 111.82		111.82 111.82	208.65 111.82 <b>320.47</b>	
(valued at fair value through profit and loss)										
Quoted Mutual Funds										
Kotak Money Market Fund Direct-Growth UTI MMMF Direct - Growth Aditva Birla SL Savings Direct - Ultra Short term	1,675	1,675	1,675	14,946 1,675	12,005 1,675 1,43,477	4.50	4.21	4.41	54.11 4.17	41.82 4.01 61.24
SBI Magnum Ultra Short Duration Direct - Growth IDFC Banking and PSU Debt Fund - Direct Plan - Growth*	16,781	16,781 2,46,308	16,781	16,781 60,89,294	16,781 60,89,294	88.17	82.72 5.03	86.57	82.18 124.22	79.19 118.99
HDFC Corporate Bond Direct - Growth ICICI Prudential Corporate Bond Direct - Growth* DSP Short Term Direct - Growth	62,98,078 82,53,324 36,85,984	52,09,120 70,98,408 36,85,984	62,98,078 82,53,324 36,85,984	52,09,120 70,98,408 36,85,984	44,46,937 70,98,408 36,85,984	177.88 219.49 159.31	136.62 175.12 149.05	173.95 214.82 155.86	137.94 174.52 149.44	111.99 166.86 143.18
HDFC Short Term Debt Direct - Growth IDFC Bond ShortTerm Direct - Growth IDFC Dynamic Bond Fund- Direct - Growth	35,50,981	35,50,981	35,50,981	35,50,981 23,54,846 33,27,510	20,11,797 23,54,846	99.75 - -	92.87	97.63	93.10 115.38 101.12	50.19 110.35
Kotak Bond Short-term Direct - Growth Tata Short Term Bond Direct-Growth HDFC Money Market Direct-Growth HDFC Floating Rate Debt Direct-Growth	32,13,016 	32,13,016 - 29,601 11,14,277	32,13,016 - 24,238 5,91,244	32,13,016 6,35,243 24,238 17,90,652	25,50,009 11,14,192 24,238	156.64 - 121.60 25.57	146.04 - 138.88 44.75	153.34 - 119.29 25.05	146.82 26.86 112.82 71.80	110.87 45.07 108.44
HDFC Ultra Short Term Fund Direct-Growth Axis Banking & PSU Debt Direct-Growth Axis Strategic Bond Fund Direct-Growth Kotak Banking and PSU Debt Direct-Growth	12,250 37,96,366	12,06,494 12,250 42,18,184 9,60,450	12,250 37,96,366	12,250 42,18,184 9,60,450	43,41,031 12,250 - 7,74,560	28.58 98.21	15.09 26.91 100.81 51.89	28.04 95.86	26.79 101.21 52.13	51.83 25.70 - 39.91
Kotak Corporate Bond Direct-Growth L&T Triple Ace Bond Direct-Growth Axis Treasury Advantage Direct-Growth	29,390	29,390	29,390 11,31,887 -	29,390 24,51,157 816	10,038 13,30,969 816	98.34	91.85	96.29 73.64	92.08 154.08 2.11	29.96 79.38 2.03
ICICI Pru Short Term Direct-Growth ICICI Pru Medium Term Bond Direct-Growth ICICI Prudential Overnight Fund Growth ICICI Pru Long Short Fund II	7,65,761	11,94,439 - -	7,65,761	11,94,439 7,87,544 120	2,06,717	42.56 - - 82.42	61.14	41.63 - - 81.53	60.97 30.28 0.01	10.05
Bharat Bond FOF - April 2025 Direct-Growth Bharat Bond FOF - April 2030 Direct-Growth Bharat Bond FOF - April 2031 Direct-Growth	24,19,384	93,79,196 26,41,690 19,78,826	24,19,384	93,79,196 46,20,515	47,10,982 46,20,515	31.09	99.57 31.02 20.73	30.28	101.51 53.01	48.21 50.08
India Grid Trust Invit Fund - Perpetual Powergrid Infrastructure Investment Trust Nippon India Money Market Direct-Growth	1,46,286 3,22,385	1,46,286	1,46,286 3,22,385	1,46,286 3,22,385 30,178	1,46,286	20.20 37.06	20.82 41.60	19.60 39.53	21.53 43.17 101.11	20.51
Nippon India Corporate Bond Direct-Growth Nippon India ETF Nifty SDL - 2026 Maturity-Growth HSBC Ultra Short Duration Fund Direct-Growth	3,16,628 5,00,000	3,16,628 5,00,000	3,16,628 5,00,000	3,16,628 5,00,000 73,319	- - -	16.89 56.87	15.66 52.92	16.50 55.93	15.69 54.03 80.82	-
Edelweiss NIFTY PSU Bond Plus SDL Index Fund - 2026 Direct-Growth	-	-	-	1,31,46,157	-	-	-	-	141.20	-

Annexure VI - Notes to Restated Ind AS Summary Statements (All amounts in Rs. million, except as otherwise stated)

		Conso	lidatad		Standalone		Conso	idated		Standalone
		Conso	No of units		standalone		Conso	Amount		stanuatone
	As at June 30, 2023	As at June 30, 2022	As at March 31, 2023	As at March 31, 2022	As at March 31, 2021	As at June 30, 2023	As at June 30, 2022	As at March 31, 2023	As at March 31, 2022	As at March 31, 2021
8 Investments (continued)										
Current										
Edelweiss NIFTY PSU Bond Plus SDL Index Fund - 2027 Direct-Growth	-	-	-	49,61,989	-	-	-	-	50.65	-
Edelweiss Credit Plus Fund AIF	2,399	2,700	2,275	1,500	-	23.99	27.00	30.77	15.00	-
Aditya Birla SL Nifty SDL Plus PSU Bond Sep 2026 60:40 Index Fund Direct-Growth	-	-	-	49,58,594	-	-	-	-	50.46	-
Aditya Birla SL Floating rate Direct-Growth Aditya Birla Sun Life Money Manager Fund	66,889	2,69,167	66,889 3,538	2,51,530	-	20.44	76.73	20.04 6.09	71.32 1.06	-
Kotak Savings Fund-Direct Plan - Growth	-	8,00,570	3,538	3,538	-	-	25.17	6.09	1.06	-
HDFC low duration fund	-		-	13,238	_	-		-	0.62	-
HDFC overnight fund	-		707	28,850	-		_	2.58	91.09	-
Aditya Birla SL Savings Direct-G	-	44,876	-	- 20,050	-	-	20.14	-	-	-
SBI Corporate Bond Fund Direct-G	30,08,137	-	30,08,137	_	-	40.93	_	40.09	-	-
SBI CPSE Bond Plus SDL Sep 2026 50:50 Index Fund Direct-G	28,87,580	-	28,87,580	-	-	30.65	-	30.08	_	-
HDFC Nifty G-sec Dec 2026 Index Direct-G	28,87,580 38,89,834	-	28,87,580 38,89,834			30.65 40.89	_	40.06	_	_
HDFC Nifty G-Sec Jun 2027 Index Direct-G		-								
Kotak Equity Arbitrage Direct-G	29,36,222	-	29,36,222	-	-	30.62	-	30.00	-	-
Kotak Equity Afoliage Direct-G Kotak Nifty SDL Apr 2027 Top 12 Equal Weight Index Fund Direct-G	9,03,463	-	9,03,463	-	-	30.92	-	30.31	-	-
• • • • •	19,53,657		19,53,657		-	20.66		20.26	-	-
ICICI Prudential Corporate Credit Opportunities AIF I	3,63,850	99,995	1,72,765	99,995	-	39.39	10.25	38.44	10.00	-
ICICI Pru Floating Interest Direct-G	65,359	-	65,359	-	-	25.60	-	25.05	-	-
Edelweiss Arbitrage Direct-G	11,57,725	-	11,57,725	-	-	20.60	-	20.20	-	-
Aditya Birla SL Overnight Fund Direct-G	-	-	25,240	-	-	-	-	30.60	-	-
Aditya Birla SL Corporate Bond Direct-G	3,14,491	-	3,14,491	-	-	30.68	-	30.07	-	
Aditya Birla SL CRISIL IBX Gilt - April 2026 Index Fund Direct-G	48,33,724	-	48,33,724	-	-	51.19	-	50.20	-	
Bandhan Corporate Bond Direct-G	6,07,706	-	6,07,706	-	-	10.29	-	10.09	-	
Bandhan Dynamic Bond Direct-G	9,72,065	33,27,510	9,72,065	-	-	31.04	98.80	30.40	-	
Bandhan Bond Short Term Direct-G	23,54,846	23,54,846	23,54,846	-	-	122.55	114.46	120.17	-	
Bandhan Bank	-	-	1,492	-	-	-	-	4.05	-	
Axis Overnight Fund	-	-	30	-	-	-	-	0.04	-	
SBI Over Night Fund	-	-	775	-	-	-	-	2.58	-	
SBI Liquid Direct-G	7,157	-	-	-	-	25.65	-	-	-	
HDFC Overnight Direct-G	8,882	-	-	-	-	30.04	-	-	-	
ICICI Pru Liquid Direct-G	1,35,756	-	-	-	-	46.01	-	_	-	
HDFC Liquid Direct-G	3,436	-	_	-	-	15.46	-	_	-	
HSBC Corporate Bond Direct-G	11,31,887	24,51,157	_	-	-	75.33	151.08	_	-	
Aditya Birla SL Liquid Direct-G	84,244	24,51,157		_	-	31.12	151.00		-	
Aditya Birla SL Money Manager Direct-G	1,24,187	-	-	-	-	40.03	-	-	_	
Aditya Birla SL Mutual Fund	6,222	-	-		_	2.01	-	-		
Axis Mutual Fund		-	-	-	-		-	-	-	
SBI Mutual Fund	4,364	-	-	-	-	5.26	-	-	-	
SBI Mutual Fund Tata Short Term Bond Direct - Growth	607	-	-	-	-	2.25	-	-	-	
	-	6,35,243	-	-	-	-	26.83	-	-	
Axis Treasury Advantage Direct - Growth	-	816	-	-	-	-	2.12	-	-	
HSBC Overnight Fund Direct-Growth	-	53,989	-	-	-	-	60.31	-	-	
Edelweiss NIFTY PSU Bond Plus - 2026 Direct - Growth	-	1,31,46,157	-	-	-	-	138.29	-	-	
Edelweiss NIFTY PSU Bond Plus - 2027 Direct - Growth	-	49,61,989	-	-	-	-	49.38	-	-	
Aditya Birla SL Nifty SDL Plus PSU Bond Sep 2026	-	49,58,594	-	-	-	-	49.37	-	-	-
Bandhan Banking & PSU Debt Direct-G	-	60,89,295	-	-	-	-	124.27	-	-	-
Total [B]						2,408.73	2,579.50	2,221.92	2,816.41	1,509.8

Annexure VI - Notes to Restated Ind AS Summary Staten (All amounts in Rs. million, except as otherwise stated)

		Conso	lidated		Standalone		Consol	idated		Standalone
			No of units					Amount		
	As at June 30, 2023	As at June 30, 2022	As at March 31, 2023	As at March 31, 2022	As at March 31, 2021	As at June 30, 2023	As at June 30, 2022	As at March 31, 2023	As at March 31, 2022	As at March 31, 2021
8 Investments (continued)										
Current										
Quoted Bonds and Debentures										
Muthoot Fincorp Limited - Market Linked Debenture - Non Convertible	-	30	-	130	130	-	33.49	-	145.12	134.40
Asirvad Microfin Limited MLD	20	20	20	20	-	23.56	21.50	22.86	21.02	-
Shriram City Union MLD	80	80	80	80	-	89.38	83.93	87.09	81.97	-
Vivriti Capital Pvt Ltd	50	50	50	-	-	55.55	51.19	53.81	-	-
Aditya Birla Sun Life Money Manager Fund - Direct - Growth	7,781	-	-	-	-	8.72	-	-	-	-
HDFC Overnight Fund - Direct - Growth	7,127	-	-	-	-	1.00	-	-	-	-
IDFC Cash Fund - Growth - Direct Plan	402	-	-	-	-	1.11	-	-	-	-
HDFC LIQUID FUND	1,680	_	-	_	-	2.56	_	-	_	-
ICICI PRUDENTIAL	14,948	_		_	_	5.07	_		_	_
SBI LIQUID FUND	1,264	-		_	_	4.53				
SBI OVERNIGHT FUND	3,605		-			4.55	-	-	-	-
Mahindra & Mahindra Financial Services Ltd NCD TR II 19DEC24 (INE774D07UO2)	5,603 100	-	- 100	-	-	103.84	-	102.78	-	-
Total [C]	100	-	100	-		297.09	- 190.11	266.54	248.11	- 134.40
1 otal (C)						297.09	190.11	266.54	248.11	134.40
Total quoted investments at fair value [D=B+C]						2,705.82	2,769.61	2,488.46	3,064.52	1,644.26
Total Quoted investments [E=D+A]						2,817.64	2,881.43	2,600.28	3,384.99	1,644.26
(valued at amortised cost)										
Unquoted other investments Beauty Wellness Association India						0.10	0.10	0.10	0.10	-
Total Unquoted investments [F]						0.10	0.10	0.10	0.10	-
Total Investments [E+F]					-	2,817.74	2,881.53	2,600.38	3,385.09	1,644.26
Aggregate book value of quoted investments [E]					-	2,817.64	2,881.43	2,600.28	3,384.99	1,644.26
Aggregate market value of quoted investments [E]						2,817.64	2,881.43	2,600.28	3,384.99	1,644.26
Aggregate value of unquoted investments [F]						0.10	0.10	0.10	0.10	

\*Includes an amount of Rs 294.12 million as at June 30, 2023 (June 30, 2022: Rs 294.12 million; March 31, 2023 : Rs 294.12 million, March 31, 2022: Rs 294.12 million; March 31, 2021: Nil) secured against bank guarantees issued.

(All amounts in Rs. million, except as otherwise stated)

		Consol	idated		Standalone
	As at	As at	As at	As at	As at
	June 30, 2023	June 30, 2022	March 31, 2023	March 31, 2022	March 31, 2021
9 Other financial assets					
(Unsecured, considered good)					
Carried at amortised cost					
Non-current					
Security deposits	85.98	32.59	64.59	22.91	7.34
Fixed deposit with maturity of more than 12 months*#	913.78	1,153.44	713.28	821.84	53.27
Interest accrued	14.30	21.65	12.13	1.41	-
	1,014.06	1,207.68	790.00	846.16	60.61
Current					
Unbilled revenue	2.23	20.54	14.84	-	-
Security deposits	9.34	4.68	7.22	7.58	3.37
Expense recoverable from shareholders **	203.94	-	197.06	-	-
Interest accrued	59.54	27.65	45.73	37.80	1.11
Advance to employees	0.76	1.42	-	0.94	-
	275.81	54.29	264.85	46.32	4.48

\*Includes an amount of Rs 65.26 million as at June 30, 2023 (June 30, 2022: Rs 16.67 million; March 31, 2023: Rs. 65.26 million; March 31, 2022: Rs 56.47 million; March 31, 2021: Rs 14.27 million) secured against bank guarantees issued.

# Includes an amount of Rs 243.85 million as at June 30, 2023 (June 30, 2022: Rs 113.85 million; March 31, 2023: Rs 193.85 million, March 31, 2022: Rs 113.85 million; March 31, 2021: Nil) secured against overdraft facility with banks.

\*\* Expense recoverable from shareholders of Rs 203.94 million (June 30, 2022: Nil; March 31, 2023: Rs 197.06 million; March 31, 2022: Nil; March 31, 2021: Nil) incurred by the Holding Company is towards proposed Initial Public Offering (IPO) of the equity shareholders. As per the offer agreement with the selling shareholders, these expenses are recoverable in proportion to the shares that are expected to be offered to the public in the offering.

	Less than 6 months	6 months to 1 year	1-2 Years	2-3 Years	More than 3 years	Total
June 30, 2023 (Consolidated)						
Undisputed unbilled revenue- considered good	2.23	-	-	-	-	2.23
Total	2.23	-	-	-	-	2.23
June 30, 2022 (Consolidated)						
Undisputed unbilled revenue- considered good	20.54	-	-	-	-	20.54
Total	20.54	-	-	-	-	20.54
March 31, 2023 (Consolidated)						
Undisputed unbilled revenue- considered good	14.84	-	-	-	-	14.84
Total	14.84	-	-	-	-	14.84
March 31, 2022 (Consolidated)						
Undisputed unbilled revenue- considered good	-	-	-	-	-	-
Total	-	-	-	-	-	-
March 31, 2021 (Standalone)						
Undisputed unbilled revenue- considered good	-	-	-	-	-	-
Total	-	-	-	-	-	-

There are no disputed dues for the period ended June 30, 2023 and June 30, 2022 and year ended March 31, 2023, March 31, 2022 and March 31, 2021.

The above statement should be read with Annexure V, Annexure VI and Annexure VII to the Restated Ind AS Summary Statements.

		Consol	idated		Standalone
10 Income tax assets (net)	As at June 30, 2023	As at June 30, 2022	As at March 31, 2023	As at March 31, 2022	As at March 31, 2021
Non-current Advance tax (net)	37.66	48.18	40.87	48.61	1.52
	37.66	48.18	40.87	48.61	1.52
		Consol	idated		Standalone
11 Inventories	As at June 30, 2023	As at June 30, 2022	As at March 31, 2023	As at March 31, 2022	As at March 31, 2021
(valued at lower of cost and net realizable value)					
Traded goods*	1,511.72	1,050.22	1,238.46	671.38	417.42
Less: Provision for slow moving inventories**	(98.15)	(32.64)	(99.19)	(12.86)	(3.95)
	1,413.57	1.017.58	1,139,27	658.52	413.47

\*Traded goods includes goods in transit of Rs 27.94 million as at June 30, 2023 (June 30, 2022: 42.21 million; March 31, 2023: Rs 17.68 million; March 31, 2022: Rs. 4.96 million; March 31, 2021: Rs. 8.33 million).

\*\*For the year ended March 31, 2023 and March 31, 2022, provision for slow moving inventories includes Rs. 7 million of provision acquired through business transfer agreement with Godrej Consumer Private Limited on March 16, 2022 to acquire its product business under the brand name Bblunt (refer note 44). During the period ended June 30, 2023 and June 30, 2022, Rs. 15.00 million and Rs. 7.00 million has been reclassified from provision for slow moving inventories to provision for doubtful advances respectively.

		Consol	idated		Standalone
	As at June 30, 2023	As at June 30, 2022	As at March 31, 2023	As at March 31, 2022	As at March 31, 2021
12 Trade receivables					
Carried at amortised cost					
Trade receivables	1,385.58	708.80	1.277.04	727.86	338.43
	1,385.58	708.80	1,277.04	727.86	338.43
Break-up for security details					
Trade receivables					
Unsecured, considered good	1,385.58	708.80	1,277.04	727.86	338.43
Trade receivables - credit impaired	76.65	27.08	56.54	16.34	5.02
·	1,462.23	735.88	1,333.58	744.20	343.45
Impairment allowance (allowance for bad and doubtful debts)					
Trade receivables - credit impaired	(76.65)	(27.08)	(56.54)	(16.34)	(5.02)
	(76.65)	(27.08)	(56.54)	(16.34)	(5.02)
Total trade receivables	1,385.58	708.80	1,277.04	727.86	338.43
Movement in impairment allowance (allowance for bad and doubtful debts)					
Opening balance	56.54	16.34	16.34	5.02	2.04
Add: Acquisition (Refer note 44)	-	-	-	5.98	-
Add: Charge for the period / year	20.60	10.74	48.09	5.34	2.98
Less: Utilization for the period/ year	(0.49)	-	(7.89)	-	-
Closing balance	76.65	27.08	56.54	16.34	5.02

## As at June 30, 2023 (Consolidated)

			Outstanding for follo	wing periods from du	e date of payment		
	Current but not due	0 - 6 months	6 months - 1 year	1-2 years	2-3 years	More than 3 years	Total
Undisputed Trade Receivables - considered good	1,112.37	265.29	7.92	-	-	-	1,385.58
Undisputed Trade receivable - credit impaired	-	16.36	42.94	17.35	-	-	76.65
Disputed Trade receivables - considered good	-	-	-	-	-	-	-
Disputed Trade receivables - credit impaired	-	-	-	-	-	-	-
	1,112.37	281.65	50.86	17.35	-	-	1,462.23
Less: Allowance for bad and doubtful debts	-	(16.36)	(42.94)	(17.35)	-	-	(76.65)
Total trade receivables	1,112.37	265.29	7.92	-	-	-	1,385.58

## As at June 30, 2022 (Consolidated)

			Outstanding for follo	wing periods from du	e date of payment		
	Current but not due	0 - 6 months	6 months - 1 year	1-2 years	2-3 years	More than 3 years	Total
Undisputed Trade Receivables - considered good	487.22	206.25	15.33	-	-	-	708.80
Undisputed Trade receivable - credit impaired	-	7.53	11.44	8.11	-	-	27.08
Disputed Trade receivables - considered good	-	-	-	-	-	-	-
Disputed Trade receivables - credit impaired	-	-	-	-	-	-	-
	487.22	213.78	26.77	8.11	-	-	735.88
Less: Allowance for bad and doubtful debts	-	(7.53)	(11.44)	(8.11)	-	-	(27.08)
Total trade receivables	487.22	206.25	15.33	-	-	-	708.80

## As at March 31, 2023 (Consolidated)

		Outstanding for following periods from due date of payment						
	Current but not due	0 - 6 months	6 months - 1 year	1-2 years	2-3 years	More than 3 years	Total	
Undisputed Trade Receivables - considered good	1,022.91	254.13	-	-	-	-	1,277.04	
Undisputed Trade receivable - credit impaired		18.82	30.22	6.76	0.74	-	56.54	
Disputed Trade receivables - considered good		-	-	-	-	-	-	
Disputed Trade receivables - credit impaired	-	-	-	-	-	-	-	
	1,022.91	272.95	30.22	6.76	0.74	-	1,333.58	
Less: Allowance for bad and doubtful debts	-	(18.82)	(30.22)	(6.76)	(0.74)	-	(56.54)	
Total trade receivables	1,022.91	254.13	-	-	-	-	1,277.04	

## As at March 31, 2022 (Consolidated)

		Outstanding for following periods from due date of payment					
	Current but not due	0 - 6 months	6 months - 1 year	1-2 years	2-3 years	More than 3 years	Total
Undisputed Trade Receivables - considered good	352.46	373.80	1.60	-	-	-	727.86
Undisputed Trade receivable - credit impaired	-	2.10	7.49	6.75	-	-	16.34
Disputed Trade receivables - considered good	-	-	-	-	-	-	-
Disputed Trade receivables - credit impaired	-	-	-	-	-	-	-
	352.46	375.90	9.09	6.75	-	-	744.20
Less: Allowance for bad and doubtful debts	-	(2.10)	(7.49)	(6.75)	-	-	(16.34)
Total trade receivables	352.46	373.80	1.60	-	-	-	727.86

(All amounts in Rs. million, except as otherwise stated)

## As at March 31, 2021 (Standalone)

	Current but not due	Outstanding for following periods from due date of payment						
	Current but not due	0 - 6 months	6 months - 1 year	1-2 years	2-3 years	More than 3 years	Total	
Undisputed Trade Receivables - considered good	126.27	212.16	-	-	-	-	338.43	
Undisputed Trade receivable - credit impaired	-	-	5.02	-	-	-	5.02	
Disputed Trade receivables - considered good	-	-	-	-	-	-	-	
Disputed Trade receivables - credit impaired	-	-	-	-	-	-	-	
	126.27	212.16	5.02	-	-	-	343.45	
Less: Allowance for bad and doubtful debts	-	-	(5.02)	-	-	-	(5.02)	
Total trade receivables	126.27	212.16	-	-	-	-	338.43	

- There are no non-current trade receivables as on June 30, 2023, June 30, 2022, March 31, 2023, March 31, 2022 and March 31, 2021.

- No trade or other receivable are due from directors or other officers of the company either severally or jointly with any other person, other than those disclosed in Note 34. Nor any trade or other receivable are due from firms or private companies respectively in which any director is a partner, a director or a member.

- Trade receivables are non-interest bearing and are generally on terms of 30-60 days.

The above statement should be read with Annexure V, Annexure VI and Annexure VII to the Restated Ind AS Summary Statements.

		Standalone			
13 Cash and cash equivalents	As at June 30, 2023	As at June 30, 2022	As at March 31, 2023	As at March 31, 2022	As at March 31, 2021
Cash and cash equivalents					
Cash in hand	0.96	1.12	2.33	1.02	0.35
Balance with banks					
- on current accounts	109.12	243.39	80.22	336.43	97.24
	110.08	244.51	82.55	337.45	97.59
For the purpose of the statement of cash flows, cash and cash equivalents comprise the following:					
Cash in hand	0.96	1.12	2.33	1.02	0.35
Balance with banks					
- on current accounts	109.12	243.39	80.22	336.43	97.24
Less - Bank overdraft (note 19)	(67.90)	(53.44)	(36.09)	(33.57)	-
	42.18	191.07	46.46	303.88	97.59

As at

June 30, 2023

659.62

659.62

Consolidated

639.20

639.20

As at

March 31, 2023

598.02

598.02

As at

June 30, 2022

Standalone As at March 31, 2021

109.95

109.95

As at

March 31, 2022

539.40

539.40

## 14 Bank balances other than cash and cash equivalents

1

Deposits with remaining maturity of more than three months but less than or equal to twelve months

		Consol	idated		Standalone
5 Other assets	As at June 30, 2023	As at June 30, 2022	As at March 31, 2023	As at March 31, 2022	As at March 31, 2021
Non-current					
Capital advances	1.20	3.18	4.27	-	-
	1.20	3.18	4.27	-	-
Current					
Balance with government authorities	344.57	230.05	212.52	242.22	51.74
Advance to employees	4.55	1.62	3.17	0.88	6.50
Prepaid expenses*	81.97	80.90	74.83	30.82	18.63
Advance to suppliers	69.44	53.06	51.24	51.93	68.35
Other receivables	3.33	2.26	0.51	-	-
	503.86	367.89	342.27	325.85	145.22
Less: Provision for doubtful advances to suppliers	(15.00)	(15.00)	-	-	-
**	488.86	352.89	342.27	325.85	145.22

\*includes IPO expense of Rs 33.20 million as at June 30, 2023 (June 30, 2022: Nil; March 31, 2023: Rs 32.08 million; March 31, 2022: Nil; March 31, 2021: Nil)) carried forward as prepaid expenses pertaining to Company' share and the aforesaid amount will be adjusted with securities premium at the time of issue of shares in accordance with requirement of Section 52 of the Companies Act, 2013.

## 16 Share Capital

## Equity share capital

(a) Authorised share capital	Equity Share	
Equity share capital of Rs 10 each	Numbers	Amount
As at April 01, 2020 (Standalone) Increase during the year	40,000	0.40
As at March 31, 2021 (Standalone)	40,000	0.40
Increase during the year		-
As at March 31, 2022 (Consolidated)	40,000	0.40
Increase during the period As at June 30, 2022 (Consolidated)	<u>13,99,60,000</u> <b>14,00,00,000</b>	1,399.60 1,400.00
As at April 01, 2022 Increase during the year	<b>40,000</b> 33,99,60,000	<b>0.40</b> 3,399.60
As at March 31, 2023 (Consolidated)	34,00,000	3,400.00
Increase during the period	34,00,00,000	3,400.00
As at June 30, 2023 (Consolidated)		
Equity share capital of Rs 100 each		
As at April 01, 2020 (Standalone)	580	0.06
Increase during the year As at March 31, 2021 (Standalone)	580	- 0.06
Increase during the year	-	-
As at March 31, 2022 (Consolidated)	580	0.06
Increase during the period As at June 30, 2022 (Consolidated)	580	0.06
As at April 01, 2022 Increase during the year	580 -	0.06
As at March 31, 2023 (Consolidated)	580	0.06
Increase during the period As at June 30, 2023 (Consolidated)	580	- 0.06
Equity share capital of Rs 90 each		
As at April 01, 2020 (Standalone) Increase during the year	-	-
As at March 31, 2021 (Standalone)	<u>_</u>	-
Increase during the year	<u> </u>	-
As at March 31, 2022 (Consolidated) Increase during the period	- 290	0.03
As at June 30, 2022 (Consolidated)	290	0.03
As at April 01, 2022	<u>_</u>	_
Increase during the year	290	0.03
As at March 31, 2023 (Consolidated)	290	0.03
Increase during the period As at June 30, 2023 (Consolidated)	290	0.03
(b) Issued, subscribed and fully paid up Equity share capital		
(b) issued, subscribed and funy part up Equity share capital	Numbers	Amount
Equity share capital of Rs 10 each, fully paid up		
As at April 01, 2020 (Standalone)	10,207	0.10
Issued during the year - Refer note (i) below**	18	0.00
As at March 31, 2021 (Standalone)	10,225	0.10
Issued during the year - Refer note (i) below*** As at March 31, 2022 (Consolidated)	<u> </u>	0.00
Bonus Issue during the period - Refer note (ii) below	13,60,32,854	1,360.33
Shares split during the year - Refer note (iii) below**** As at June 30, 2022 (Consolidated)	<u> </u>	0.00
As at April 01, 2022 Issued during the year - Refer note (i) below	<b>10,256</b> 2.92,936	0.10 2.93
Bonus Issue during the year - Refer note (ii) below	13,60,32,854	1,360.33
Shares split during the year - Refer note (iii) below****	<u> </u>	0.00
As at March 31, 2023 (Consolidated) Issued during the period	13,03,30,330	1,363.36 -
As at June 30, 2023 (Consolidated)	13,63,36,336	1,363.36

\*\* Represents amount of Rs 180. \*\*\* Represents amount of Rs 310. \*\*\*\* Represents amount of Rs 2,900.

(All amounts in Rs. million, except as otherwise stated)

## 16 Share Capital (continued)

	Numbers	Amount
Equity share capital of Rs 100 each, fully paid up		
As at April 01, 2020 (Standalone) Issued during the year	290	0.03
	- 290	0.03
As at March 31, 2021 (Standalone)	290	0.03
Issued during the year	-	-
As at March 31, 2022 (Consolidated)	290	0.03
Issued during the period		
Share split during the period - Refer note (iii) below	(290)	(0.03)
As at June 30, 2022 (Consolidated)	-	-
As at April 01, 2022	290	0.03
Issued during the year		
Share split during the year - Refer note (iii) below	(290)	(0.03)
As at March 31, 2023 (Consolidated)	-	-
Issued during the period	-	-
Share split during the period		
As at June 30, 2023 (Consolidated)	-	-

The above statement should be read with Annexure V, Annexure VI and Annexure VII to the Restated Ind AS Summary Statements.

Equity share capital of Rs 90 each, fully paid up	Numbers	Amount
As at April 01, 2020 (Standalone)	-	-
Issued during the year	-	-
As at March 31, 2021 (Standalone)	-	-
Issued during the year	<u>-</u>	-
As at March 31, 2022 (Consolidated)	-	-
Issued during the period	-	-
Share split during the period - Refer note (iii) below	290	0.03
As at June 30, 2022 (Consolidated)	290	0.03
As at April 01, 2022	<u>-</u>	-
Share split during the year - Refer note (iii) below	290	0.03
Bought back during the year - Refer note (iv) below	(290)	(0.03)
Issued during the year	- · · · ·	-
As at March 31, 2023 (Consolidated)	-	-
Issued during the period	-	-
As at June 30, 2023 (Consolidated)	-	-

Notes:

- (i) During the year ended March 31, 2023, March 31, 2022 and March 31, 2021, the Holding Company has issued 33,476, 31 and 18 equity shares respectively, to the employees on exercise of employee stock options. Other than shares issued under the employee stock options schemes, the company issued 259,460 shares during the year ended March 31, 2023.
- (ii) The Company has issued bonus shares in accordance with Section 63 of the Companies Act, 2013 in the ratio of 12,899:1 to all equity shareholders with equity shares of face value of Rs 10 each on May 11, 2022.
- (iii) Pursuant to the approval of the shareholders accorded in the Extraordinary General Meeting (EGM) of the Holding Company held on April 28, 2022, each equity share of face value of Rs. 100 per share was split into one equity share of face value of Rs.10 per share and one equity share of face value of Rs.90 per share, with effect from April 28, 2022.
- (iv) Pursuant to the approval of the Board of directors on September 13, 2022, equity share of face value of Rs.90 per share was bought back on September 22, 2022 for Rs.90 per share.

## (c) Terms/rights attached to equity shares

(i) The Holding Company has equity shares having par value of Rs 10 and Rs 100 per share. Each shareholder of equity shares is entitled to have one vote per share. The Holding Company declares and pays dividend in Indian Rupees. The dividend proposed by Board of Directors is subject to approval in the ensuing Annual General Meeting, except in case of interim dividend. The repayment of equity share capital in the event of liquidation and buyback of shares is possible subject to prevalent regulations. In the event of liquidation, normally the equity shareholders are eligible to receive the remaining assets of the Holding Company after distribution of all preferential amounts, as proportion to their holdings.

Pursuant to the approval of the shareholders accorded in the Extraordinary General Meeting (EGM) of the Holding Company held on April 28, 2022, each equity share of face value of Rs. 100 per share was split into one equity share of face value of Rs.10 per share and one equity share of face value of Rs.90 per share, with effect from April 28, 2022. Further, pursuant to the approval of the Board of directors on September 13, 2022, equity share of face value of Rs.90 per share was bought back on September 22, 2022 for Rs.90 per share.

(ii) Nil (June 30, 2022: Nil, March 31, 2023: Nil; March 31, 2022: Nil and March 31, 2021: 916) equity shares of Rs. 10 each were redeemable at the option of the holder and therefore they are considered as a puttable instrument. These equity shares meet the condition of equity classification as per Ind AS 32 and are therefore, classified and accounted for as equity.

Annexure VI - Notes to Restated Ind AS Summary Statements (All amounts in Rs. million, except as otherwise stated)

#### 16 Share Capital (continued)

(d) Details of shareholders holding more than 5% shares in the Holding Company:

			Conso	lidated				Standa	alone
As at		As at		As a	ıt	А	s at	As	at
June 30, 2	2023	June 30, 2	2022	March 31	1, 2023	March	31, 2022	March 3	1, 2021
Nos.	Holding %	Nos.	Holding %	Nos.	Holding %	Nos.	Holding %	Nos.	Holding %
10,67,37,650	78%	10,68,37,800	79%	10,67,37,650	78%	8,282	81%	8,514	82%
1,00,65,200	7%	1,01,65,200	7%	1,00,65,200	7%	788	8%	788	8%
11,68,02,850		11,70,03,000		11,68,02,850		9,070		9,302	
-	-	-	-	-	-	108	37%	290	100%
-	-	-	-	-	-	102	35%	-	-
-	-	-	-	-	-	68	23%	-	-
-		-		-		278		290	
-	-	108	37%	-	-	-	-	-	-
-	-	102	35%	-	-	-	-	-	-
-	-	68	23%	-	-	-	-	-	-
-		278		-		-		-	
	June 30, 2 Nos. 10,67,37,650 1,00,65,200 11,68,02,850	June 30, 2023           Nos.         Holding %           10,67,37,650         78%           1,00,65,200         7%           11,68,02,850         -           -         -           -         -           -         -           -         -           -         -           -         -           -         -           -         -	June 30, 2023         June 30, 2           Nos.         Holding %         Nos.           10,67,37,650         78%         10,68,37,800           1,00,65,200         7%         1,01,65,200           11,68,02,850         11,70,03,000           -         -         -           -         -         -           -         -         -           -         -         -           -         -         -           -         -         -           -         -         -           -         -         102           -         -         68	June 30, 2023         June 30, 2022           Nos.         Holding %         Nos.         Holding %           10,67,37,650         78%         10,68,37,800         79%           1,00,65,200         7%         1,01,65,200         7%           11,68,02,850         11,70,03,000         -           -         -         -           -         -         -           -         -         -           -         -         -           -         -         -           -         -         -           -         -         -           -         -         -           -         -         108         37%           -         -         68         23%	June 30, 2023         June 30, 2022         March 31           Nos.         Holding %         Nos.         Holding %         Nos.           10,67,37,650         78%         10,68,37,800         79%         10,67,37,650           1,00,65,200         7%         1,01,65,200         7%         1,00,65,200           11,68,02,850         11,70,03,000         11,68,02,850           -         -         -         -           -         -         -         -           -         -         -         -           -         -         -         -           -         -         -         -           -         -         -         -           -         -         -         -           -         -         -         -           -         -         -         -           -         -         108         37%         -           -         -         68         23%         -	June 30, 2023         June 30, 2022         March 31, 2023           Nos.         Holding %         Nos.         Holding %         Nos.         Holding %           10,67,37,650         78%         10,68,37,800         79%         10,67,37,650         78%           1,00,65,200         7%         1,01,65,200         7%         1,00,65,200         7%           11,68,02,850         11,70,03,000         11,68,02,850         -         -           -         -         -         -         -           -         -         -         -         -           -         -         -         -         -           -         -         -         -         -           -         -         -         -         -           -         -         108         37%         -         -           -         -         68         23%         -         -	June 30, 2023         June 30, 2022         March 31, 2023         March 31,	June 30, 2023         June 30, 2022         March 31, 2023         March 31, 2022           Nos.         Holding %         Nos.         Holding %         Nos.         Holding %         Nos.         Holding %           10,67,37,650         78%         10,68,37,800         79%         10,67,37,650         78%         8,282         81%           1,00,65,200         7%         1,01,65,200         7%         1,00,65,200         7%         788         8%           11,68,02,850         11,70,03,000         11,68,02,850         9,070         102         35%         23%           -         -         -         -         -         102         35%         -         -         68         23%           -         -         102         35%         -	June 30, 2023         June 30, 2022         March 31, 2023         March 31, March 31,

## (e) Details of shares held by promoters:

Equity shares of Rs 10 each, fully paid

#### As at June 30, 2023 (Consolidated)

Promoter Name	No. of shares at the beginning of the period	Change on account of Bonus issue	Change during the period	No. of shares at the end of the period	% of total shares	% change during the period
Varun Alagh	10,67,37,650	-	-	10,67,37,650	78%	-
Ghazal Alagh	1,00,65,200	-	-	1,00,65,200	7%	-

#### As at June 30, 2022 (Consolidated)

Promoter Name	No. of shares at the beginning of	Change on account of	Change during the	No. of shares at the end of	% of total shares	% change during the
	the period	Bonus issue	period	the period	shares	period
Varun Alagh	8,282	10,68,29,518	-	10,68,37,800	79%	(2)%
Ghazal Alagh	788	1,01,64,412	-	1,01,65,200	7%	1%
As at March 31, 2023 (Consolidated)						

Promoter Name	No. of shares at the beginning of the vear	Change on account of Bonus issue	Change during the year	No. of shares at the end of the year	% of total shares	% change during the year
Varun Alagh	8,282	10,68,29,518	(1,00,150)	10,67,37,650	78%	
Ghazal Alagh	788	1,01,64,412	(1,00,000)	1,00,65,200	7%	

#### As at March 31, 2022 (Consolidated)

Promoter Name	No. of shares at the beginning of the year	Change during the year	No. of shares at the end of the year	% of total shares	% change during the year
Varun Alagh	8,514	(232)	8,282	81%	(3)%
Ghazal Alagh	788	-	788	8%	-

The above statement should be read with Annexure V, Annexure VI and Annexure VII to the Restated Ind AS Summary Statements.

#### As at March 31, 2021 (Standalone)

Promoter Name	No. of shares at the beginning of the year	Change during the year	No. of shares at the end of the year	% of total shares	% change during the year
Varun Alagh	8,514	-	8,514	82%	-
Ghazal Alagh	1,000	(212)	788	8%	(21)%

#### (f) Shares reserved for issue under options

For details of shares reserved for issue on conversion of NCCCPS, Refer note 17. For details of shares reserved for issue against share warrants, Refer note 37.

For details of shares reserved for issue under the employee stock option plan (ESOP) and Share appreciation rights (SARs), Refer note 39.

## (g) Aggregate number of equity shares issued as bonus, shares issued for consideration other than cash and shares bought back during the period of five years immediately preceding the reporting date:

(i) The Company has issued bonus shares aggregating to 136,032,854 in accordance with Section 63 of the Companies Act, 2013 in the ratio of 12,899:1 to all equity shareholders with equity shares of face value of Rs 10 each on May 11, 2022.

(ii) Pursuant to the approval of the Board of directors on September 13, 2022, 290 equity shares of face value of Rs. 90 per share were bought back on September 22, 2022 for Rs 90 per share.

#### 17 Instrument entirely in the nature of equity

	-
Preference	shares

r reference snares		
(a) Authorised share capital	NCCCI	
	Numbers	Amount
0.001% Non-Cumulative Compulsorily Convertible Preference Shares (NCCCPS) of Rs 10 each	16 720	0.17
As at April 01, 2020 (Standalone)	16,730	0.17
Increase during the year	-	
As at March 31, 2021 (Standalone)	16,730	0.17
Increase during the year	10.000	0.10
Class E NCCCPS	10,000	0.10
Reclassed from Class E to Class F	( <b>-</b> 000)	(A. A. P.
Class E NCCCPS	(5,000)	(0.05)
Class F NCCCPS	5,000	0.05
As at March 31, 2022 (Consolidated)	26,730	0.27
Increase during the period	-	-
As at June 30, 2022 (Consolidated)	26,730	0.27
As at April 01, 2022	26,730	0.27
Increase during the year	-	-
As at March 31, 2023 (Consolidated)	26,730	0.27
Increase during the period		-
As at June 30, 2023 (Consolidated)	26,730	0.27
(b) Issued, subscribed and fully paid shares	NCCCI	PS
	Numbers	Amount
NCCCPS of Rs. 10 each		
As at April 01, 2020 (Standalone)	11,472	-
Increase during the year	-	-
As at March 31, 2021 (Standalone)	11,472	-
Reclassified during the year		
Class A NCCCPS - Refer note (i) below	581	989.60
Class B NCCCPS - Refer note (i) below	1,885	3,210.68
Class C NCCCPS - Refer note (i) below	4,845	8,252.38
Class D NCCCPS - Refer note (i) below	4,161	7,087.33
Increase during the year		
Class E NCCCPS - Refer note (ii) below	902	0.01
Class F NCCCPS - Refer note (ii) below	839	0.01
	13,213	19.540.01
Less: Reclass to Securities Premium as per Companies Act, 2013 (Refer note (i) below)	-	(1,610.65)
As at March 31, 2022 (Consolidated)	13,213	17,929.36
Increase during the period	-	´ -
As at June 30, 2022 (Consolidated)	13,213	17,929.36
As at April 01, 2022	13,213	17,929.36
Increase during the year	-	-
As at March 31, 2023 (Consolidated)	13,213	17,929.36
Increase during the period		
As at June 30, 2023 (Consolidated)	13,213	17,929.36

The above statement should be read with Annexure V, Annexure VI and Annexure VII to the Restated Ind AS Summary Statements.

Note (i): In respect of Non-Cumulative Compulsorily Convertible Preference Shares ('NCCCPS'), the NCCCPS holders of the Holding Company, in terms of the shareholders agreement, had exit rights including requiring the Holding Company to buy back shares held by them. Accordingly, on transition to Ind AS, since the redemption feature is conditional upon an event not under the control of the issuer, and may require entity to deliver cash, which issuer cannot avoid, NCCCPS are classified as liability at fair value of Rs. 19,539.99 million as at March 31, 2021 and the change in fair value of liability of Rs. 13,612.43 million has been recognized as an expense in the Restated Ind AS Summary Statement of Profit and Loss for the year ended March 31, 2021. Further, subsequently on April 01, 2021, the Holding Company and the NCCCPS holders have agreed to waive the buy-back rights granted to the NCCCPS holders under the shareholders agreement. Hence, the fair value of NCCCPS liability anounting to Rs. 19,539.99 million has been reclassified from borrowings to instruments entirely in the nature of equity to the extent of Rs. 1,610.65 million representing securities premium on the NCCCPS has been reclassified to other equity.

Note (ii): The Company has issued 902 Class E NCCCPS of Rs.10 at a premium of Rs.2.24 million per share and 839 Class F NCCCPS of Rs.10 at a premium of Rs.3.39 million per share during the year ended March 31, 2022.

#### (c) Terms/rights attached to NCCCPS

The Holding Company has issued NCCCPS - Class A, B, C, D, E & F shares of Rs. 10 each fully paid-up. NCCCPS Class A, B, C, D, E & F shares carry a minimum preferential dividend @ 0.001% p.a. proportionately for the period for which the shares are being held and it shall be paid in preference to any dividend or distribution payable upon shares of any other class. Each holder of NCCCPS Class A, B, C, D, E & F shares is entitled to vote at each meeting of the holders of the Equity shares to the extent of such proportion of the total voting rights, as they would have been entitled assuming full conversion of the NCCCPS Class A, B, C, D, E & F shares. The holders of the NCCCPS shall be entitled to exercise voting rights on an as if converted basis i.e., assuming conversion of the NCCCPS in the manner set out in the shareholders agreement.

Each holder of NCCCPS Class A, B, C, D, E &F shares may convert the shares at the option of the holder into 1 equity share of the Holding Company at the earlier of the following events:

1) Anytime at the option of the holder

2) Immediately upon the expiry of 20 years from the date of allotment; or

3) Qualified Initial Public Offering (IPO) as acceptable to the holder.

In the event of liquidation of the Company before conversion, the holder of NCCCPS Class A, B, C, D, E & F shares would be paid prior and in preference to any payment or distribution to equity share holders.

The Company has issued bonus shares in accordance with Section 63 of the Companies Act, 2013 in the ratio of 12,899:1 to all equity shares of Rs 10 each on May 11, 2022. Consequently, each holder of NCCCPS Class A, B, C, D, E & F shares conversion ratio is changed to 12,900:1.

Also refer Note - 19.

Annexure VI - Notes to Restated Ind AS Summary Statements (All amounts in Rs. million, except as otherwise stated)

17 Instrument entirely in the nature of equity(d) Details of shareholders holding more than 5% shares in the Holding Company:

				Co	nsolidated				Standalo	ne
	As at June 30, 2023				2023	As at March 31, 2022		As at March 31, 2021		
	Nos.	Holding %	Nos.	Holding %	Nos.	Holding %	Nos.	Holding %	Nos.	Holding %
Class A NCCCPS of Rs. 10 each, fully paid										
Kanwaljit Singh (Managing trustee of Fireside Venture	108	19%	108	19%	108	19%	108	19%	141	24%
Trust)										
Suhail Sameer	116	20%	116	20%	116	20%	116	20%	116	20%
SCI Investments VI	209	36%	209	36%	209	36%	209	36%	209	36%
Sofina Ventures S.A.	64	11%	64	11%	64	11%	64	11%	64	11%
Sequoia Capital Global Growth Fund III – U.S./India Annex		6%	33	6%	33	6%	33	6%	-	-
Fund, L.P.	33									
	530		530		530		530		530	
			000							
Class B NCCCPS of Rs. 10 each, fully paid Fireside Ventures Investment Fund-I	100	11%	100	11%	100	11%	199	11%	100	110/
	199		199	24%	199 454		199 454	24%	199	11% 24%
SCI Investments VI Sofina Ventures S.A.	454	24%	454			24%			454	
Solina Ventures S.A.	1,062	56%	1,062	56%	1,062	56%	1,062	56%	1,062	56%
	1,/13		1,/15		1,/13		1,/15		1,/15	
Class C NCCCPS of Rs. 10 each, fully paid										
Fireside Ventures Investment Fund-I	1,780	37%	1,780	37%	1,780	37%	1,780	37%	1,780	37%
Stellaris Venture Partners	1,764	36%	1,764	36%	1,764	36%	1,764	36%	1,764	36%
Rishabh Mariwala	642	13%	642	13%	642	13%	642	13%	642	13%
Sofina Ventures S.A.	252	5%	252	5%	252	5%	252	5%	252	5%
	4,438		4,438		4,438		4,438		4,438	
Class D NCCCPS of Rs. 10 each, fully paid										
SCI Investments VI	3,346	80%	3,346	80%	3,346	80%	3,346	80%	3,346	80%
Fireside Ventures Investment Fund-I	363	9%	363	9%	363	9%	363	9%	363	9%
Stellaris Venture Partners	363	9%	363	9%	363	9%	363	9%	363	9%
	4,072		4,072		4,072		4,072		4,072	
Class E NCCCPS of Rs. 10 each, fully paid										
SCI Investments VI	82	9%	82	9%	82	9%	82	9%	-	-
Sofina Ventures S.A	656	73%	656	73%	656	73%	656	73%	-	-
Evolvence Fund III LTD	164	18%	164	18%	164	18%	164	18%	-	-
	902		902		902		902		-	
Class F NCCCPS of Rs. 10 each, fully paid										
Sequoia Capital Global Growth Fund III –	839	100%	839	100%	839	100%	839	100%		
U.S./India Annex Fund, L.P.	839	10070	639	10070	639	10070	039	10070	-	-
U.S./IIIdia Alliex Fulid, L.F.	839		839		839		839		_	
	839		839		839		839		-	-

(All amounts in Rs. million, except as otherwise stated)

18 Other equity	Consolidated				
	As at June 30, 2023	As at June 30, 2022	As at March 31, 2023	As at March 31, 2022	As at March 31, 2021
Securities premium	5,194.55	5,131.67	5,194.55	6,504.71	20.08
Retained earnings	(18,665.70)	(17,707.52)	(18,932.66)	(17,585.30)	(17,719.98)
Employee stock option outstanding reserve	561.71	295.73	504.92	207.34	48.34
Capital redemption reserve	0.03	-	0.03	-	-
Foreign currency translation reserve	(0.68)	-	(0.55)	-	-
	(12,910.09)	(12,280.12)	(13,233.71)	(10,873.25)	(17,651.56)
a) Securities premium					
Opening Balance	5,194.55	6,504.71	6,504.71	20.08	18.76
Add: Premium on issue of equity shares	-	-	58.81	6.26	0.90
Less: Transaction cost on issue of shares	-	(12.71)	(12.71)	(4.87)	-
Add: Premium on issue of NCCCPS	-	-	-	4.863.85	-
Add: Premium towards NCCCPS reclassification (Refer note 17 (b))	-	-	-	1,610.65	-
Add: Transferred to securities premium on exercise of stock options	_	_	4.07	8.74	0.42
Less: Utilised on issue of bonus shares	_	(1,360.33)	(1,360.33)	0.74	
Closing balance	5,194.55	5,131.67	5,194.55	6,504.71	20.08
·	· · · · · · · · · · · · · · · · · · ·	,	,	,	
b) Retained earnings					
Opening Balance	(18,932.66)	(17,585.30)	(17,585.30)	(17,719.98)	(4,397.91)
Add: Restated Profit/(loss) for the period / year	259.62	(92.96)	(1,428.09)	157.15	(13,322.15)
Add: Other comprehensive income	(3.39)	0.17	3.32	1.03	0.08
Add/ (Less): Change in fair value of non-controlling interest liability (Refer note 44)	23.20	(17.92)	331.87	(10.79)	-
Less: Reclass for Non-controlling interest (Refer note 44)	(12.47)	(11.51)	(47.91)	(12.71)	-
Less: Transfer to capital redemption reserve on buyback of shares	-	-	(0.03)	-	-
Less: Excess of payment over carrying value of non controlling interests		-	(206.52)	-	-
Closing balance	(18,665.70)	(17,707.52)	(18,932.66)	(17,585.30)	(17,719.98)
c) Employee stock option outstanding reserve					
Opening Balance	504.92	207.34	207.34	48.34	7.22
Add: Share based payment expense for the period / year (Refer note 39)	56.79	60.65	273.91	167.74	41.54
Add: On account of modification of stock approciation rights liability to equity (Refer note 39)	-	27.74	27.74	-	-
Less: Transferred to securities premium on exercise of stock options	-	-	(4.07)	(8.74)	(0.42)
Closing balance	561.71	295.73	504.92	207.34	48.34
d) Capital redemption reserve					
Opening Balance	0.03		_		
Add: Transfer from retained earnings	0.05	-	0.03	_	
Closing balance	0.03	-	0.03	-	-
e) Foreign currency translation reserve Opening balance	(0.55)	_	-	_	_
Add: Impact of translation of foreign subsidiary	(0.33)	-	(0.55)	-	-
Closing balance	(0.13)	-	(0.55)	-	
Crosnig balance	(0.08)	-	(0.55)	-	-

## Nature and purpose of reserves

#### a) Securities premium:

Securities premium account has been created consequent to issue of shares at premium. The reserve can be utilised in accordance with the provisions of the Companies Act, 2013.

#### b) Retained earnings :

Retained earnings are the profits/(loss) that the Group has earned/incurred till date, dividends or other distributions paid to shareholders. Retained earnings include re-measurement loss / (gain) on defined benefit plans, net of taxes that will not be reclassified to Restated Ind AS Summary Statement of Profit and Loss.

#### c) Employee stock option outstanding reserve

Employee stock option outstanding reserve is used to recognize the grant date fair value of equity-settled share based payment transactions with employees.

Stock appreciation rights (SAR') were considered as cash settled till May 30, 2022. With effect from May 31, 2022, the Group has removed the cash settlement option and these SARs would be settled through issuance of equity shares, pursuant to this modification the plan is treated as equity settled and hence on the date of modification the differential between fair value as on previous reporting date and as on the date of modification in scheme has been charged to Restated Ind AS Summary Statement of Profit and Loss. The fair value as on the date of modification has been transferred to Employee stock option outstanding reserve. The scheme was further converted to ESOP Scheme 2021 (Refer Note 39)

#### d) Capital redemption reserve

The capital redemption reserve represents the reserve created by the Holding Company on buy back of equity shares.

#### e) Foreign currency translation reserve:

Exchange differences arising on translation of the foreign operations are recognised in other comprehensive income as described in accounting policy and accumulated in a separate reserve within equity. The cumulative amount is reclassified to profit or loss when the net investment is disposed-off.

The above statement should be read with Annexure V, Annexure VI and Annexure VII to the Restated Ind AS Summary Statements.

Annexure VI - Notes to Restated Ind AS Summary Statements

(All amounts in Rs. million, except as otherwise stated)

## 1

19 Borrowings		Consolidated				
	As at June 30, 2023	As at June 30, 2022	As at March 31, 2023	As at March 31, 2022	As at March 31, 2021	
Non Current Carried at fair value Non- Cumulative Compulsorily Convertible Preference Shares (NCCCPS) (Refer Note below)		-	-	-	19,539.99	
	-	-	-	-	19,539.99	

#### Note:

In respect of Non-Cumulative Compulsorily Convertible Preference Shares ('NCCCPS'), the NCCCPS holders of the Holding Company, in terms of the shareholders agreement, had exit rights including requiring the Holding Company to buy back shares held by them. Accordingly, on transition to Ind AS, since the redemption feature is conditional upon an event not under the control of the issuer, and may require entity to deliver cash, which issuer cannot avoid, NCCCPS are classified as liability at fair value of Rs. 19,539.99 million as at March 31, 2021 respectively and the change in fair value of liability of Rs. 13,612.43 million has been recognized as an expense in the Restated Ind AS Summary Statement of Profit and Loss for the year ended March 31, 2021 respectively. Further, subsequently on April 01, 2021, the Holding Company and the NCCCPS holders have agreed to waive the buy-back rights granted to the NCCCPS holders under the shareholders agreement. Hence, the fair value of NCCCPS liability amounting to Rs. 19,539.99 million has been classified from borrowings to instruments entirely in the nature of equity to the extent of Rs. 17,929.34 million and Rs. 1,610.65 million representing securities premium on the NCCCPS has been reclassified to other equity.

		Consolidated				
Current	As at June 30, 2023	As at June 30, 2022	As at March 31, 2023	As at March 31, 2022	As at March 31, 2021	
Carried at amortised cost						
Bank overdraft (secured)* Unsecured loans#	67.90	53.44 5.80	36.09	33.57 2.29	-	
	67.90	59.24	36.09	35.86	-	

\* The aforesaid bank overdraft is secured by Fixed deposits with HDFC bank and Kotak Mahindra bank and is repayable on demand. The facility carries interest rate @ FD rate + 0.25% to 0.50% p.a.

# The unsecured loans are interest free and are repayable on demand.

## 20 Other financial liabilities

			Standalone		
Non-current	As at June 30, 2023	As at June 30, 2022	As at March 31, 2023	As at March 31, 2022	As at March 31, 2021
Carried at fair value					
Non-controlling interest liability*	-	607.71	-	589.79	-
Stock appreciation rights (Refer note 39)**	-	-	-	9.02	-
	-	607.71	-	598.81	-
Current					
Carried at fair value					
Stock appreciation rights (Refer note 39)**	-	-	-	11.13	-
Non-controlling interest liability *	230.09	-	253.29	-	-
	230.09	-	253.29	11.13	-
Carried at amortised cost					
Consideration payable (Refer note 44)	-	-	-	20.53	-
Employee benefits payable	42.53	111.07	101.60	88.86	45.13
Security deposits	1.40	1.24	1.68	-	
Payable for capital goods	2.36	9.86	6.10	7.18	-
Other payables	6.58	9.26	10.66	1.83	-
	52.87	131.43	120.04	118.40	45.13
	282.96	131.43	373.33	129.53	45.13

\*During the year ended March 31, 2022, the Company has acquired 74.32% shareholding in Just4Kids Services Private Limited for a consideration of Rs 944.58 million. Pursuant to the Shareholders Agreement between the Holding Company and existing shareholders of Just4kids Services Private Limited, both the parties have the obligation to purchase and sell the remaining shares of the existing shareholders at a pre-agreed valuation. At the end of each reporting period, the non-controlling interests subject to put option is derecognised and the difference between the derecognised and present value of the redemption based on the valuation, which is recorded as a financial liability, is accounted for as an equity transaction. Accordingly, the Group has recognised the present value of future obligation amounting to Rs 579.00 million as a financial liability as on date of acquisition. The group has fair valued the obligation and has recorded a fair valuation loss of Rs. 17.92 million for the period ended June 30, 2022 and Rs.10.79 million during the year ended March 31, 2022 in equity in respect of the Non-controlling interests liability. Further, the Group has settled NCI liability of Rs 4.63 million during the year ended March 31, 2023.

During the year ended March 31, 2023, the Holding Company has entered into a non binding term sheet with NCI holders to acquire the remaining stake at net cash balance of Just4kids Services Private Limited as at the closing date. Hence, the Group has accounted for the NCI liability as at June 30, 2023 and March 31, 2023 as equivalent to the estimated settlement and has reversed the NCI liability of Rs. 23.20 million for the period ended June 30, 2023 and Rs. 331.87 million for the year ended March 31, 2023 through retained earnings in respect of the Non-controlling interests liability.

\*\* Stock appreciation rights were considered as cash settled till May 30, 2022. However w.e.f. May 31, 2022, the Holding Company has made modifications to the scheme and the scheme is now accounted for as an equity settled share based payments scheme. The differential between fair value as on previous reporting date and as on the date of modification in scheme aggregating to Rs. 7.59 million has been included in the Restated Ind AS Summary Statement of profit and loss. The fair value as on the date of modification has been transferred to Employee stock options outstanding reserve. (Refer note 18)

Annexure VI - Notes to Restated Ind AS Summary Statements (All amounts in Rs. million, except as otherwise stated)

21 Provisions		Consol	lidated		Standalone
	As at June 30, 2023	As at June 30, 2022	As at March 31, 2023	As at March 31, 2022	As at March 31, 2021
Non-current					
Provision for Gratuity - (Refer note 35)	59.47	43.89	60.61	35.54	9.55
	59.47	43.89	60.61	35.54	9.55
Current					
Provision for Gratuity - (Refer note 35)	1.82	1.56	1.99	1.67	0.04
Provision for Leave benefits	48.47	26.91	38.35	22.22	9.42
	50.29	28.47	40.34	23.89	9.46

	Conso	lidated		Standalone
As at June 30, 2023	As at June 30, 2022	As at March 31, 2023	As at March 31, 2022	As at March 31, 2021
193.04	62.64	121.21	61.83	25.63
40.87	12.27	44.91	38.94	15.32
19.59	26.43	22.64	19.93	11.81
253.50	101.34	188.76	120.70	52.76

Movement during the period / year	Advance from customers	Deferred revenue
Balance as at April 01, 2020 (Standalone)	3.03	3.11
Arising during the year	15.32	11.81
Utilised during the year	(3.03)	(3.11)
Balance as at March 31, 2021 (Standalone)	15.32	11.81
Arising during the year	38.94	19.93
Utilised during the year	(15.32)	(11.81)
Balance as at March 31, 2022 (Consolidated)	38.94	19.93
Arising during the period	12.27	26.43
Utilised during the period	(38.94)	(19.93)
Balance as at June 30, 2022 (Consolidated)	12.27	26.43
Balance as at April 01, 2022 (Consolidated)	38.94	19.93
Arising during the year	44.91	22.64
Utilised during the year	(38.94)	(19.93)
Balance as at March 31, 2023 (Consolidated)	44.91	22.64
Arising during the period	40.87	19.59
Utilised during the period	(44.91)	(22.64)
Balance as at June 30, 2023 (Consolidated)	40.87	19.59

The above statement should be read with Annexure V, Annexure VI and Annexure VII to the Restated Ind AS Summary Statements.

23 Trade payables Carried at amortised cost			Standalone		
	As at June 30, 2023	As at June 30, 2022	As at March 31, 2023	As at March 31, 2022	As at March 31, 2021
Total outstanding dues of micro enterprises and small enterprises ('MSME')	110.83	106.34	86.59	34.99	121.27
Total outstanding dues of creditors other than micro enterprises and small enterprises	2,579.25	2,077.38	1,880.13	1,668.53	682.15
	2,690.08	2,183.72	1,966.72	1,703.52	803.42

There are no non-current trade payables as on June 30, 2023 (June 30, 2022: Nil; March 31, 2023: Nil; March 31, 2022: Nil; March 31, 2021: Nil).

**Annexure VI - Notes to Restated Ind AS Summary Statements** (All amounts in Rs. million, except as otherwise stated)

## 23 Trade payables (continued)

The amount due to Micro, small and medium enterprise in the "Micro, Small and Medium Enterprise Development Act, 2006" (MSMED) has been determined to the extent such parties have been identified on the basis of information available with the Group. The disclosure relating to micro, small and medium enterprises are as under:

	Consolidated				Standalone	
Particulars	June 30, 2023	June 30, 2022	March 31, 2023	March 31, 2022	March 31, 2021	
(i) The principal amount and the interest due thereon remaining unpaid to any supplier as at the end of each accounting period / year:						
Principal amount due to micro and small enterprises Interest due on the above <b>Total</b> (ii) The amount of interest paid by the buyer in terms of Section 16 of the MSMED Act, 2006 along with the amounts of the payment made to the supplier beyond the appointed day during each accounting period / year	107.80 3.03 <b>110.83</b>	104.32 2.02 106.34	84.24 2.35 86.59	33.82 1.17 <b>34.99</b>	120.32 0.95 <b>121.27</b>	
(iii) The amount of interest due and payable for the period of delay in making payment (which has been paid but beyond appointed day during the period / year) but without adding the interest specified under the MSMED Act, 2006	-	_	-	-	-	
<ul> <li>(iv) The amount of interest accrued and remaining unpaid at the end of each accounting period / year</li> <li>(v) The amount of further interest remaining due and payable even in the succeeding periods / years, until such date when the interest dues as above are actually paid to the small enterprise for the purpose of disallowance as a deductible expenditure under Section 23 of the MSMED Act,</li> </ul>	0.68	0.85	1.18	0.22	0.86	
2006	3.03	2.02	2.35	1.17	0.95	

The above disclosures are provided by the Group based on the information available with the Group in respect of the registration status of its vendors/ suppliers.

(a) Trade payables are non-interest bearing and are generally settled up to 60 days.

(b) For explanations on the Group's credit risk management processes, Refer note 42.

## Trade payable (outstanding for following periods from the date of transaction) aging schedule:

	Not Due	Less than 1 year	1-2 years	2-3 years	More than 3 years	Total
June 30, 2023 (Consolidated)						
(i) Undisputed dues - MSME	1.17	109.32	0.34	-	-	110.83
(ii) Undisputed dues - Others	1,171.87	1,395.37	12.01	-	-	2,579.25
(iii) Disputed dues - MSME	-	-	· · · ·	-	-	-
(iv) Disputed dues - Others	-	-	-	-	-	-
Total	1,173.04	1,504.69	12.35	-	-	2,690.08
June 30, 2022 (Consolidated)						
(i) Undisputed dues - MSME	2.03	104.26	0.05	-	-	106.34
(ii) Undisputed dues - Others	750.42	1,323.69	2.60	0.67	-	2,077.38
(iii) Disputed dues - MSME	-	-	-	-	-	-
(iv) Disputed dues - Others	-	-	-	-	-	-
Total	752.45	1,427.95	2.65	0.67	-	2,183.72
March 31, 2023 (Consolidated)						
(i) Undisputed dues - MSME	-	86.59	-	-	-	86.59
(ii) Undisputed dues - Others	783.57	1,094.28	2.28	-	-	1,880.13
(iii) Disputed dues - MSME	-	-	-	-	-	-
(iv) Disputed dues - Others	-	-	-	-	-	-
Total	783.57	1,180.87	2.28	-	-	1,966.72
March 31, 2022 (Consolidated)						
(i) Undisputed dues - MSME	-	34.99	-	-	-	34.99
(ii) Undisputed dues - Others	501.87	1,164.13	2.53	-	-	1,668.53
(iii) Disputed dues - MSME	-	-	-	-	-	-
(iv) Disputed dues - Others	-	-	-	-	-	-
Total	501.87	1,199.12	2.53	-	-	1,703.52
March 31, 2021 (Standalone)						
(i) Undisputed dues - MSME	-	121.27	-	-	-	121.27
(ii) Undisputed dues - Others	172.02	508.99	1.14	-	-	682.15
(iii) Disputed dues - MSME	-	-	-	-	-	-
(iv) Disputed dues - Others	-	-	-	-	-	-
Total	172.02	630.26	1.14	-	-	803.42

		Consolidated				
24(a) Income tax Liability (net)	June 30, 2023	June 30, 2022	March 31, 2023	March 31, 2022	March 31, 2021	
Current	55.04	1.40	20.20			
Income tax liability (net of advance tax)	55.04	1.49	39.38	-	-	
	55.04	1.49	39.38	-	-	

Annexure VI - Notes to Restated Ind AS Summary Statements

(All amounts in Rs. million, except as otherwise stated)

## 24(b) Tax expense (net)

The major components of income tax expense for the three months period ended June 30, 2023 and June 30, 2022 and year ended March 31, 2023, March 31, 2022 and March 31, 2021 are as below:

#### a) Restated Ind AS Summary Statement of Profit and Loss

	Standalone			
For the three months period ended June 30, 2023	For the three months period ended June 30, 2022	For the year ended March 31, 2023	For the year ended March 31, 2022	For the year ended March 31, 2021
83.67	4.06	171.78	64.11	61.89
8.71	(29.11)	(72.52)	15.85	14.17
92.38	(25.05)	99.26	79.96	76.06
	Consolid	lated		Standalone
For the three months period ended June 30, 2023	For the three months period ended June 30, 2022	For the year ended March 31, 2023	For the year ended March 31, 2022	For the year ended March 31, 2021
(1.12)	0.06	1.02	0.34	0.03
(1.12)	0.06	1.02	0.34	0.03
	period ended June 30, 2023           83.67           8.71           92.38           For the three months period ended June 30, 2023           (1.12)	For the three months period ended June 30, 2023     For the three months period ended June 30, 2022       83.67     4.06       8.71     (29.11)       92.38     (25.05)       Consolid       For the three months period ended June 30, 2023       For the three months period ended June 30, 2023       (1.12)     0.06	period ended June 30, 2023period ended June 30, 2022For the year ended March 31, 202383.674.06171.788.71(29.11)(72.52)92.38(25.05)99.26ConsolidatedFor the three months period ended June 30, 2023For the three months period ended June 30, 2022(1.12)0.061.02	For the three months period ended June 30, 2023     For the three months period ended June 30, 2022     For the year ended March 31, 2023     For the year ended March 31, 2023       83.67     4.06     171.78     64.11       8.71     (29.11)     (72.52)     15.85       92.38     (25.05)     99.26     79.96       Consolidated       For the three months period ended June 30, 2023     For the three months period ended     For the year ended March 31, 2023     For the year ended       (1.12)     0.06     1.02     0.34

## c) Reconciliation of tax expense and the accounting profit multiplied by India's domestic tax rate:

-		Standalone			
	For the three months period ended June 30, 2023	For the three months period ended June 30, 2022	For the year ended March 31, 2023	For the year ended March 31, 2022	For the year ended March 31, 2021
Restated profit/ (loss) before income tax	339.53	(140.31)	(1,410.40)	224.39	(13,246.09)
Applicable tax rate in India	25.17%	25.17%	25.17%	25.17%	25.17%
Computed tax charge/(credit)	85.46	(35.32)	(355.00)	56.48	(3,334.04)
Impact of income taxable at lower rate	-	-	(2.17)	-	-
Deferred tax asset not recognised in previous years	-	-	-	-	(18.49)
Deferred tax asset not recognised in subsidiaries (refer note (i))	11.45	15.94	103.15	12.79	-
Expenses not deductible under income tax (including change in fair valuation of preference shares)	1.40	-	407.13	7.59	3,426.59
Deferred tax liabilities written back on assets impaired (Refer note 7)	-	-	(55.12)	-	-
Others	(5.93)	(5.67)	1.27	3.10	2.00
Income tax expense reported in the Restated Ind AS Summary Statement of Profit and Loss	92.38	(25.05)	99.26	79.96	76.06

## d) (i) Deferred tax balances:

		Standalone				
	As at	As at	As at	As at	As at	
	June 30, 2023	June 30, 2022	March 31, 2023	March 31, 2022	March 31, 2021	
Deferred tax liabilities after set off	26.87	56.55	14.10	85.60	14.20	
Deferred tax assets after set off	5.18	-	-	-	-	
—	21.69	56.55	14.10	85.60	14.20	
d) (ii) Deferred tax relates to the following:		Consolid	ated		Standalone	
	As at June 30, 2023	As at June 30, 2022	As at March 31, 2023	As at March 31, 2022	As at March 31, 2021	
Deferred tax liability						
Deferred tax liability Investments - Fair value	63.86	43.41	51.74	50.64	25.41	

116.57

91.77

124.67

25.41

112.50

(All amounts in Rs. million, except as otherwise stated)

## 24(b) Tax expense (net) (continued)

		Consolid	ated		Standalone
-	As at	As at	As at	As at	As at
	June 30, 2023	June 30, 2022	March 31, 2023	March 31, 2022	March 31, 2021
Deferred tax asset					
Allowance for bad and doubtful debts	17.73	4.92	12.59	2.22	1.26
Provision for Gratuity	12.78	8.70	15.98	7.18	2.42
Provision for leave encashment	12.10	6.73	9.53	5.59	2.37
Provision for bonus	0.81	0.58	0.66	0.58	0.27
Provision for deferred revenue	2.81	6.65	5.70	5.02	2.97
Brought forward losses and unabsorbed depreciation	-	14.43	35.22	12.46	-
Right of Use Asset, net	6.30	7.03	5.28	2.05	0.92
Provision for slow moving inventory	24.70	7.24	26.66	3.24	-
Interest income on security deposits	8.40	3.74	6.14	0.73	0.03
Property, plant and equipment and Intangible Assets: Impact of difference between tax depreciation allowed under the Income Tax Act and depreciation/amortisation charged for financial reporting	-	-	-	-	0.97
=	85.63	60.02	117.76	39.07	11.21
-	26.87	56.55	(25.99)	85.60	14.20
Less: Deferred tax not recognised	-	-	40.09	-	-
Net Deferred tax liability	26.87	56.55	14.10	85.60	14.20
Deferred tax asset					
Provision for Gratuity Property, plant and equipment and Intangible Assets: Impact of	0.99	-	-	-	-
difference between tax depreciation allowed under the Income Tax Act and depreciation/amortisation charged for financial reporting	6.26	-	-	-	-
Right of Use Asset, net	(2.07)	-	-	-	-
Net Deferred tax asset	5.18	-	-	-	-

The above statement should be read with Annexure V, Annexure VI and Annexure VII to the Restated Ind AS Summary Statements.

## e)

e) R	econciliation of deferred tax liabilities (net):			Standalone		
		For the three months	For the three months	For the year ended	For the year ended	For the year ended
		period ended	period ended	March 31, 2023	March 31, 2022	March 31, 2021
		June 30, 2023	June 30, 2022			
0	pening balance	14.10	85.60	85.60	14.20	-
Т	ax credit/(expense) during the period / year					
-	recognised in Restated Ind AS Summary Statement of Profit and Loss	8.71	(29.11)	(72.52)	15.85	14.17
-	recognised in OCI	(1.12)	0.06	1.02	0.34	0.03
-	Acquisition (Refer Note - 44)	-	-	-	55.21	-
С	losing balance	21.69	56.55	14.10	85.60	14.20

## f) The movement in gross deferred income tax assets and liabilities (before set off) for the period ended June 30, 2023 is as follows:

_	April 01, 2023 (Consolidated)	Additions from acquisition (Refer note 44)	Recognised in profit or loss	Recognised in OCI	June 30, 2023 (Consolidated)
Deferred tax asset/(liability) in relation to					
Investments - Fair value	(51.74)	-	(12.12)	-	(63.86)
Property, plant and equipment and Intangible Assets: Impact of difference between tax depreciation allowed under the Income Tax Act and depreciation/amortisation charged for financial reporting	(40.79)	-	(7.85)	-	(48.64)
Allowance for bad and doubtful debts	12.59	-	5.14	-	17.73
Provision for Gratuity	11.70	-	(0.03)	1.11	12.78
Provision for leave encashment	9.53	-	2.57	-	12.10
Provision for bonus	0.66	-	0.15	-	0.81
Provision for deferred revenue	5.70	-	(2.89)	-	2.81
Right of Use Asset, net	5.78	-	0.52	-	6.30
Provision for slow moving inventory	24.97	-	(0.27)	-	24.70
Interest income on security deposits	6.14	-	2.26	-	8.40
Net deferred tax asset/(liability)	(15.46)	-	(12.52)	1.11	(26.87)

Annexure VI - Notes to Restated Ind AS Summary Statements

(All amounts in Rs. million, except as otherwise stated)

## 24(b) Tax expense (net) (continued)

(o) in capeto (ice) (conduce)	April 01, 2023 (Consolidated)	Additions from acquisition (Refer note 44)	Recognised in profit or loss	Recognised in OCI	June 30, 2023 (Consolidated)
Deferred tax asset/(liability) in relation to					
Provision for Gratuity	0.95	-	0.03	0.01	0.99
Property, plant and equipment and Intangible Assets: Impact of difference between tax depreciation allowed under the Income Tax Act and depreciation/amortisation charged for financial reporting	0.91	-	5.35	-	6.26
Right of Use Asset, net	(0.50)	-	(1.57)	-	(2.07)
Net deferred tax asset/(liability)	1.36		3.81	0.01	5.18
Deferred tax (liability) (net)	(14.10)		(8.71)	1.12	(21.69)
Deferred tax charge/(credit) during the period			(8.71)	1.12	
Deferred tax not recognised (Refer note (i))	40.09	-	11.45	-	51.54

g) The movement in gross deferred income tax assets and liabilities (before set off) for the period ended June 30, 2022 is as follows:

_	April 01, 2022 (Consolidated)	Additions from acquisition (Refer note 44)	Recognised in profit or loss	Recognised in OCI	June 30, 2022 (Consolidated)
Deferred tax liability					
Investments - Fair value	50.64	-	(7.23)	-	43.41
Property, plant and equipment and Intangible Assets: Impact of difference between tax depreciation allowed under the Income Tax Act and depreciation/amortisation charged for financial reporting	74.03	-	(0.87)	-	73.16
	124.67	-	(8.10)	-	116.57
Deferred tax asset					
Allowance for bad and doubtful debts	2.22	-	2.70	-	4.92
Provision for gratuity	7.18	-	1.58	(0.06)	8.70
Provision for leave encashment	5.59	-	1.14	-	6.73
Provision for bonus	0.58	-	-	-	0.58
Provision for deferred revenue	5.02	-	1.63	-	6.65
Brought forward losses and unabsorbed depreciation	12.46	-	1.97	-	14.43
Right-of-use asset, net	2.05	-	4.98	-	7.03
Provision for slow moving inventory	3.24	-	4.00	-	7.24
Interest income on security deposits	0.73	-	3.01	-	3.74
Total	39.07	-	21.01	(0.06)	60.02
Deferred tax	85.60	-	(29.11)	0.06	56.55
Less: Deferred tax not recognised	-	-	-	-	-
Net Deferred tax	85.60	-	(29.11)	0.06	56.55
Deferred tax not recognised (Refer note (i))	-	-	15.94	-	15.94

The above statement should be read with Annexure V, Annexure VI and Annexure VII to the Restated Ind AS Summary Statements.

## h) The movement in gross deferred income tax assets and liabilities (before set off) for the period ended March 31, 2023 is as follows:

-	April 01, 2022 (Consolidated)	Additions from acquisition (Refer note 44)	Recognised in profit or loss	Recognised in OCI	March 31, 2023 (Consolidated)
Deferred tax liability					
Investments - Fair value	50.64	-	1.10	-	51.74
Property, plant and equipment and Intangible Assets: Impact of difference between tax depreciation allowed under the Income Tax Act and depreciation/amortisation charged for financial reporting	74.03	-	(34.00)	-	40.03
	124.67	-	(32.90)	-	91.77
Deferred tax asset					
Allowance for bad and doubtful debts	2.22	=	10.37	-	12.59
Provision for gratuity	7.18	-	9.82	(1.02)	15.98
Provision for leave encashment	5.59	=	3.94	-	9.53
Provision for bonus	0.58	=	0.08	-	0.66
Provision for deferred revenue	5.02	-	0.68	-	5.70
Brought forward losses and unabsorbed depreciation	2.05	=	33.17	-	35.22
Right-of-use asset, net	3.24	=	2.04	-	5.28
Provision for slow moving inventory	0.73	-	25.93	-	26.66
Security Deposits	12.46	=	(6.32)	-	6.14
Total	39.07	-	79.71	(1.02)	117.76
Deferred tax	85.60	-	(112.61)	1.02	(25.99)
Less: Deferred tax not recognised	-	-	40.09	-	40.09
Net Deferred tax	85.60	-	(72.52)	1.02	14.10

Annexure VI - Notes to Restated Ind AS Summary Statem (All amounts in Rs. million, except as otherwise stated)

#### 24(b) Tax expense (net) (continued)

i) The movement in gross deferred income tax assets and liabilities (before set off) for the period ended March 31, 2022 is as follows:

_	April 01, 2021 (Standalone)	Additions from acquisition (Refer note 44)	Recognised in profit or loss	Recognised in OCI	March 31, 2022 (Consolidated)
Deferred tax liability					
Investments - Fair value	25.41	3.06	22.17	-	50.64
Property, plant and equipment and Intangible Assets: Impact of difference between tax depreciation allowed under the Income Tax Act and depreciation/amortisation charged for financial reporting	-	64.68	9.35	-	74.03
—	25.41	67.74	31.52	-	124.67
Deferred tax asset					
Allowance for bad and doubtful debts	1.26	-	0.96	-	2.22
Provision for gratuity	2.41	1.66	3.45	(0.34)	7.18
Provision for leave encashment	2.37	-	3.22	-	5.59
Provision for bonus	0.27	-	0.31	-	0.58
Provision for deferred revenue	2.97	-	2.05	-	5.02
Right-of-use asset, net	0.93	(2.42)	3.54	-	2.05
Provision for slow moving inventory	-	-	3.24	-	3.24
Interest income on security deposits	0.03	0.64	0.06	-	0.73
Property, plant and equipment and Intangible Assets: Impact of difference between tax depreciation allowed under the Income Tax Act and depreciation/amortisation charged for financial reporting	0.97	-	(0.97)	-	_
Brought forward losses and unabsorbed depreciation	-	12.65	(0.19)	-	12.46
Total	11.21	12.53	15.67	(0.34)	39.07
Net Deferred tax liability	14.20	55.21	15.85	0.34	85.60

The above statement should be read with Annexure V, Annexure VI and Annexure VII to the Restated Ind AS Summary Statements.

#### j) The movement in gross deferred income tax assets and liabilities (before set off) for the period ended March 31, 2021 is as follows:

-	April 01, 2020 (Standalone)	Recognised in profit or loss	Recognised in OCI	March 31, 2021 (Standalone)
Deferred tax liability				
Investments - Fair value	6.13	19.28	-	25.41
_	6.13	19.28	-	25.41
Deferred tax asset				
Allowance for bad and doubtful debts	0.51	0.75	-	1.26
Provision for gratuity	0.82	1.63	(0.03)	2.42
Provision for leave encashment	0.65	1.72	-	2.37
Provision for bonus	-	0.27	-	0.27
Provision for deferred revenue	0.78	2.19	-	2.97
Right-of-use asset, net	0.51	0.41	-	0.92
Interest income on security deposits	-	0.03	-	0.03
Property, plant and equipment and Intangible Assets: Impact of difference between tax depreciation allowed under the Income Tax Act and depreciation/amortisation charged for financial reporting	0.55	0.42	-	0.97
Brought forward losses and unabsorbed depreciation	20.80	(20.80)	-	-
Total	24.62	(13.38)	(0.03)	11.21
Deferred tax	(18.49)	32.66	0.03	14.20
Less: Deferred tax not recognised	(18.49)	18.49	-	-
Net Deferred tax	-	14.17	0.03	14.20

#### Notes:

(i) No deferred tax asset has been recognised in certain subsidiaries in the absence of reasonable certainty that sufficient future taxable income will be available in the foreseeable future against which such deferred tax can be utilized.

(ii) The Group offsets tax assets and liabilities if and only if it has a legally enforceable right to set off current tax assets and current tax liabilities and the deferred tax assets and deferred tax liabilities relate to income taxes levied by the same tax authority.

Annexure VI - Notes to Restated Ind AS Summary Statements (All amounts in Rs. million, except as otherwise stated)

#### 25 Rev

Revenue from operations		Consolidated				
	For the three months period ended June 30, 2023	For the three months period ended June 30, 2022	For the year ended March 31, 2023	For the year ended March 31, 2022	For the year ended March 31, 2021	
Sale of products	4,527.94	2,958.85	14,255.12	9,318.74	4,599.90	
Sale of services	116.93	163.60	672.36	115.91	-	
Revenue from operations	4,644.87	3,122.45	14,927.48	9,434.65	4,599.90	
Sale of products (net of Goods and Service Tax)						
Traded goods	4,527.94	2,958.85	14,255.12	9,318.74	4,599.90	
•	4,527.94	2,958.85	14,255.12	9,318.74	4,599.90	
Sale of services						
Content creation and influencer marketing	39.09	84.16	367.80	101.12	-	
Hair care	77.84	79.44	304.56	14.79	-	
	116.93	163.60	672.36	115.91	-	

## 25.1 Details of disaggregation of revenue

The Group derives its major revenue from sale of baby care, skin care, hair care and other related products and services, which is a single line of business.

	Standalone			
As at June 30, 2023	As at June 30, 2022	As at March 31, 2023	As at March 31, 2022	As at March 31, 2021
1,385.58	708.80	1,277.04	727.86	338.43
2.23	20.54	14.84	-	-
40.87	12.27	44.91	38.94	15.32
19.59	26.43	22.64	19.93	11.81
	June 30, 2023 1,385.58 2.23 40.87	As at         As at           June 30, 2023         June 30, 2022           1,385.58         708.80           2.23         20.54           40.87         12.27	June 30, 2023         June 30, 2022         March 31, 2023           1,385.58         708.80         1,277.04           2.23         20.54         14.84           40.87         12.27         44.91	As at         As at         As at         As at         As at           June 30, 2023         June 30, 2022         March 31, 2023         March 31, 2022           1,385.58         708.80         1,277.04         727.86           2.23         20.54         14.84         -           40.87         12.27         44.91         38.94

## 25.3 Timing of revenue recognition

5.3 Timing of revenue recognition		Consolidated					
	For the three months period ended June 30, 2023	For the three months period ended June 30, 2022	For the year ended March 31, 2023	For the year ended March 31, 2022	For the year ended March 31, 2021		
Revenue recognised at a point in time	4,527.94	2,958.85	14,255.12	9,318.74	4,599.90		
Revenue recognised over a period of time	116.93	163.60	672.36	115.91	-		
Revenue from contract with customers	4,644.87	3,122.45	14,927.48	9,434.65	4,599.90		

## 25.4 Reconciling the amount of revenue recognised in the Restated Summary Statement of Profit and Loss with the contracted price

		Consolidated			
	For the three months period ended June 30, 2023	For the three months period ended June 30, 2022	For the year ended March 31, 2023	For the year ended March 31, 2022	For the year ended March 31, 2021
Revenue as per contracted price Adjustments	5,041.97	3,317.54	15,963.87	9,909.50	4,736.70
Claims and rebates	(400.15)	(188.59)	(1,033.67)	(466.73)	(128.10)
Reversal/ (provision) for customer wallets	3.05	(6.50)	(2.72)	(8.12)	(8.70)
Revenue from contract with customers	4,644.87	3,122.45	14,927.48	9,434.65	4,599.90

## 25.5 Performance obligations and remaining performance obligations:

The remaining performance obligation disclosure provides the aggregate amount of the transaction price yet to be recognized as at the end of the reporting period and an explanation as to when the Group expects to recognize these amounts in revenue. Applying the practical expedient as given in Ind AS 115, the Group has not disclosed the remaining performance obligation related disclosures for contracts that have original expected duration of one year or lesser.

26 Other income		Standalone			
	For the three months period ended June 30, 2023	For the three months period ended June 30, 2022	For the year ended March 31, 2023	For the year ended March 31, 2022	For the year ended March 31, 2021
Interest income on:					
Investments	19.05	16.33	72.22	54.41	15.10
Deposits with bank	7.30	6.82	34.19	11.45	4.03
Income tax refund	-	-	1.35	-	-
Unwinding of discount on security deposits	6.94	0.27	2.26	0.73	0.25
Gain on Lease modification	24.14	-	-	-	-
Fair value gain on investments measured at FVTPL	48.08	-	17.12	88.84	76.64
Gain on sale of investments measured at FVTPL	1.70	16.18	77.41	43.46	22.21
Foreign exchange fluctuation gain (net)	-	-	-	-	1.76
Others	18.89	3.53	20.65	9.91	1.12
	126.10	43.13	225.20	208.80	121.11

Annexure VI - Notes to Restated Ind AS Summary Statements

(All amounts in Rs. million, except as otherwise stated) Consolidated 27 Purchases of traded goods For the three months For the three months For the year ended period ended period ended March 31, 2023 June 30, 2023 June 30, 2022 Purchases (traded goods) 1.618.94 1,225.22 5.024.23 1,225.22 1,618.94 5,024.23 28 Increase in inventories of traded goods Consolidated For the three months For the three months For the year ended period ended period ended March 31, 2023 June 30, 2023 June 30, 2022 Inventories at the beginning of the period / year 1,238.46 671.38 671.38 Inventory acquired during the period / year from: - Acquisition (Refer note 44) 10.18 10.18 1,238.46 681.56 681.56

Inventories at the end of the period / year

Increase in inventories

## 29 Employee benefits expenses

period ended June 30, 2023	period ended June 30, 2022	March 31, 2023	For the year ended March 31, 2022	For the year ended March 31, 2021
362.66	298.97	1,278.31	560.61	215.69
5.83	4.19	19.56	10.41	4.88
1.70	8.46	31.03	14.40	6.46
56.79	60.65	273.91	167.75	41.54
-	7.59	7.59	20.15	-
18.08	7.62	38.40	15.14	9.02
445.06	387.48	1,648.80	788.46	277.59
	June 30, 2023 362.66 5.83 1.70 56.79 18.08	June 30, 2023         June 30, 2022           362.66         298.97           5.83         4.19           1.70         8.46           56.79         60.65           -         7.59           18.08         7.62	June 30, 2023         June 30, 2022         March 31, 2023           362.66         298.97         1,278.31           5.83         4.19         19.56           1.70         8.46         31.03           56.79         60.65         273.91           -         7.59         7.59           18.08         7.62         38.40	period ended June 30, 2023         period ended June 30, 2022         March 31, 2023         March 31, 2022           362.66         298.97         1,278.31         560.61           5.83         4.19         19.56         10.41           1.70         8.46         31.03         14.40           56.79         60.65         273.91         167.75           -         7.59         7.59         20.15           18.08         7.62         38.40         15.14

1,511.72

1,511.72

(273.26)

For the three months For the three months

1,050.22

1,050.22

(368.66)

Consolidated

Consolidated

Standalone

For the year ended

March 31, 2021

Standalone

For the year ended

March 31, 2021

1,607.77

1,607.77

136.71

136.71

417.42

417.42

(280.71)

Standalone

For the year ended

Standalone

For the year ended

March 31, 2022

For the year ended

March 31, 2022

1,238.46

1,238.46

For the year ended

(556.90)

3,047.68

3,047.68

417.42

40.67

458.09

671.38

671.38

(213.29)

For the year ended

## 30 Depreciation and amortisation expense

	For the three months period ended June 30, 2023	For the three months period ended June 30, 2022	For the year ended March 31, 2023	For the year ended March 31, 2022	For the year ended March 31, 2021
Depreciation of property, plant and equipment	11.09	3.37	25.72	7.56	2.97
Depreciation of right-of-use-assets	48.98	25.47	152.38	50.87	14.14
Amortisation of intangible assets	4.85	19.31	71.54	10.52	0.01
	64.92	48.15	249.64	68.95	17.12

#### 31 Finance costs

B1 Finance costs		Consolidated				
	For the three months period ended June 30, 2023	For the three months period ended June 30, 2022	For the year ended March 31, 2023	For the year ended March 31, 2022	For the year ended March 31, 2021	
Interest on						
Lease liabilities	12.23	9.27	55.65	25.75	8.05	
Borrowings from bank	-	0.38	5.37	0.49	-	
Others	1.59	0.95	-	0.56	1.16	
Bank charges	0.93	0.34	5.61	3.25	0.54	
-	14.75	10.94	66.63	30.05	9.75	

The above statement should be read with Annexure V, Annexure VI and Annexure VII to the Restated Ind AS Summary Statements.

Annexure VI - Notes to Restated Ind AS Summary Statements (All amounts in Rs. million, except as otherwise stated)

32 Other expenses		Standalone			
	For the three months period ended June 30, 2023	For the three months period ended June 30, 2022	For the year ended March 31, 2023	For the year ended March 31, 2022	For the year ended March 31, 2021
Advertisement expense	1,625.12	1,290.49	5,302.78	3,914.74	1,779.38
Freight and forwarding charges	443.53	286.75	1,442.41	919.07	543.53
Sales Commission	110.39	95.64	442.28	286.88	134.29
Software support expenses	80.93	47.21	260.93	128.22	48.28
Packaging materials and other consumables	48.95	52.87	219.14	137.71	83.73
Legal and professional charges (Refer note (i) below)	51.48	51.42	231.76	94.57	30.45
Influencer expense	20.05	19.91	104.72	25.58	-
Contract Labour charges	43.17	25.07	106.11	62.97	59.41
Travelling and conveyance	26.52	13.83	78.13	26.51	9.07
Provision for slow moving inventory	13.96	19.78	79.33	8.91	3.95
Content creation expense	4.33	8.61	53.39	17.20	-
Activation expenses	5.28	3.92	39.35	-	-
Research and insights expense	2.41	8.68	35.34	7.69	-
Rent (Refer note 6)	11.42	8.97	34.87	8.28	8.29
Payment gateway charges	5.93	4.23	16.44	16.84	11.37
Allowance for bad and doubtful debts	20.60	10.74	48.09	5.34	2.98
Rates and taxes	0.88	0.64	5.16	12.03	0.93
Provision for doubtful advances	-	8.00	-	-	-
Repairs and maintenance - Other	7.40	3.19	23.42	6.06	3.56
Bad Debts	-	-	-	3.85	-
Power and fuel	2.01	1.60	8.35	1.83	0.80
Insurance	2.46	1.08	5.99	2.77	1.00
Corporate social responsibility expenses - Refer note (ii) below	1.92	0.79	3.15	1.44	-
Communication costs	1.20	0.99	3.43	1.89	1.04
Printing and stationery	0.88	1.03	3.49	0.36	0.77
Loss on sale/disposal of PPE	11.00	-	-	0.40	0.12
Foreign exchange fluctuation (gains)/loss (net)	1.44	1.54	0.45	3.03	-
Directors sitting fees	1.85	1.52	7.40	-	-
Fair value loss on investments measured at FVTPL	-	28.71	-	-	-
Miscellaneous expenses	15.92	5.55	27.80	3.04	0.20
	2,561.03	2,002.76	8,583.71	5,697.21	2,723.15
Notes:					
(i) Payment to auditor (included under legal and professional charges)*			5 F0	2.50	2.22
Audit fee paid to statutory auditors of Standalone and Consolidated financial statements Audit fees relating to subsidiary companies	-	-	5.50 1.10	3.50 1.10	2.20
Other services fees relating to subsidiary companies	1.25	1.25	0.07	0.04	-
Reimbursement of expenses	-	-	-	0.04	0.01
Other services (Certification fees and other IPO related services)	3.75	3.75	20.00	-	-
Other adjustments *	(3.75)	(3.75)	(20.00)	-	
	1.25	1.25	6.67	4.66	2.21

\* Refer note 9 and 15 for share issue expenses.

## (ii) Details of CSR Expenditure

Consequent to the requirements of section 135 and Schedule VII of the Companies Act, 2013 the Company is required to contribute 2% of its average net profits during the immediately three preceding financial years in pursuance of its Corporate Social Responsibility ('CSR') policy.

The Group has incurred/provided Rs 1.92 million and 0.79 million in the three months period ended June 30, 2023 and June 30, 2022 (March 31, 2023: Rs. 3.15 million; March 31, 2022: Rs 1.44 million; March 31, 2021: Nil) towards various schemes of corporate social responsibility as prescribed under Section 135 of the Companies Act, 2013.

## Disclosures in accordance with Guidance Note on Accounting for Expenditure on Corporate Social Responsibility Activities

			Standalone		
Particulars	For the three months period ended June 30, 2023	For the three month period ended June 30, 2022	<sup>18</sup> For the year ended March 31, 2023	For the year ended March 31, 2022	For the year ended March 31, 2021
a) Gross amount required to be spent by the Group during the period / year	1.92	0.7	9 3.15	1.44	-
b) Amount approved by the Board to be spent during the period / year	-	-	3.15	1.44	-
c) Amount spent during the three months period ended June 30, 2023	In c	ash	Yet to be J	oaid in cash	Total
i) Construction/acquisition of assets				-	-
ii) On purposes other than above	1.	12	0	.80	1.92
d) Amount spent during the three months period ended June 30, 2022	In c	ash	Yet to be r	oaid in cash	Total
i) Construction/acquisition of assets				-	-
ii) On purposes other than above	0.	79		-	0.79
e) Amount spent during the year ended March 31, 2023	In c	ash	Yet to be	oaid in cash	Total
i) Construction/acquisition of assets	•			-	-
ii) On purposes other than above	3.	15		-	3.15
f) Amount spent during the year ended March 31, 2022	In c	ash	Yet to be	oaid in cash	Total
i) Construction/acquisition of assets				-	-
ii) On purposes other than above	1.	44		-	1.44
g) Amount spent during the year ended March 31, 2021	In c	ash	Yet to be	oaid in cash	Total
i) Construction/acquisition of assets				-	-
ii) On purposes other than above				-	-

Annexure VI - Notes to Restated Ind AS Summary Statements (All amounts in Rs. million, except as otherwise stated)

## 32 Other expenses (continued)

Details of ongoing project and other than ongoing project for the period ended June 3	0, 2023 (Consolidated)				
In case	e of Section 135(6) (Ongo	ing project)			
Opening balance		Amount required	Amount spent during the period		Closing balance
With Company	In separate CSR Unspent A/C	to be spent during the period	From Company's bank A/C	From separate CSR unspent A/C	With Company/In separate CSR unspent A/C
With Company	In separate CSR Unspent A/C	-	From Company's bank A/C	From separate CSR unspent A/C	With Company/In separate CSR unspent A/C
-	-	-	-	-	-
In case of Section 135(5	5) (Other than ongoing p	roject)			1
· · · ·	Amount deposited in				
Opening balance		Amount required to be spent during the period	Amount spent during the period	Closing Balance	

In case of Section 135(6) (Ongoing project)						
Opening balance		Amount required	Amount spent during the period		Closing balance	
With Company	In separate CSR Unspent A/C	to be spent during the period	From Company's bank A/C	From separate CSR unspent A/C	With Company/In separate CSR unspent A/C	
With Company	In separate CSR Unspent A/C	-	From Company's bank A/C	From separate CSR unspent A/C	With Company/In separate CSR unspent A/C	
-	-	-	-	-	-	

1.92

0.80

1.12

In case of Section 135(5) (Other than ongoing project)						
	Amount deposited in					
	Specified	Amount required				
Opening balance	Fund of Schedule VII	to be spent	Amount spent during	Closing Balance		
	within 6	during the period	the period			
	months	_				
-	-	0.79	0.79	-		

months

## Details of ongoing project and other than ongoing project for the period ended March 31, 2023 (Consolidated)

In case of Section 135(6) (Ongoing project)						
Opening balance	Amount required	Amount spent during the period		Closing balance		
With Company	In separate CSR Unspent A/C	to be spent during the period	From Company's bank A/C	From separate CSR unspent A/C	With Company/In separate CSR unspent A/C	
-	-	-	-	-	-	

In case of Section 135(5) (Other than ongoing project)						
Opening balance		Amount required to be spent during the period	Amount spent during the period	Closing Balance		
-	-	3.15	3.15	-		

## Details of ongoing project and other than ongoing project for the year ended March 31, 2022 (Consolidated)

In case of Section 135(6) (Ongoing project)						
Opening balance	Amount required	Amount spent during the period		Closing balance		
With Company	In separate CSR Unspent A/C	to be spent during the period	From Company's bank A/C	From separate CSR unspent A/C	With Company/In separate CSR unspent A/C	
-	-	-	-	-	-	

In case of Section 135(5) (Other than ongoing project)						
Opening balance		Amount required to be spent during the period	Amount spent during the period	Closing Balance		
-	-	1.44	1.44	-		

No amount is required to be spent by the Company towards corporate social responsibility under section 135 of the Companies Act, 2013 on account of losses during the year ended March 31, 2021.

The above statement should be read with Annexure V, Annexure VI and Annexure VII to the Restated Ind AS Summary Statements.

Annexure VI - Notes to Restated Ind AS Summary Statements (All amounts in Rs. million, except as otherwise stated)

#### 33 Earnings/(loss) per share

Basic Earnings/(loss) per share ('EPS') amounts are calculated by dividing the Restated Profit/(loss) for the period / year attributable to equity holders of the Holding Company by the weighted average number of equity shares outstanding during the period / year.

Diluted EPS amounts are calculated by dividing the Restated Profit/(loss) attributable to equity holders of the Holding Company by the weighted average number of equity shares outstanding during the period / year plus the weighted average number of equity shares that would be issued on conversion of all the dilutive potential equity shares into equity shares. The following reflects the income and share data used in the basic and diluted EPS computations:

		Consoli	dated		Standalone
	For the three months period ended June 30, 2023*	For the three months period ended June 30, 2022*	For the year ended March 31, 2023	For the year ended March 31, 2022	For the year ended March 31, 2021
Restated Profit/(loss) after tax attributable to equity holders of the Parent (a)	259.62	(92.96)	(1,428.09)	157.15	(13,322.15)
Equity shares of Rs. 10 each	259.62	(92.96)	(1,428.09)	155.16	(12,954.20)
Equity shares of Rs. 90 each#	-	(0.00)	-	-	-
Equity shares of Rs. 100 each	-	-	-	1.99	(367.95)
Weighted average number of shares outstanding during the period / year for basic	EPS (b)				
Equity shares of Rs. 10 each	30,67,84,036	30,64,91,100	30,66,44,272	29,18,25,532	13,17,09,000
Equity shares of Rs. 90 each	-	290	-	-	-
Equity shares of Rs. 100 each	-	-	-	37,41,000	37,41,000
Weighted average number of shares outstanding during the period / year for dilute	ed EPS (c)				
Equity shares of Rs. 10 each	31,45,02,074	31,42,23,454	31,44,47,560	29,75,40,878	28,18,71,922
Equity shares of Rs. 90 each	-	290	-	-	-
Equity shares of Rs. 100 each	-	-	-	37,41,000	37,41,000
Basic EPS (in Rs.) (a/b)					
Equity shares of Rs. 10 each	0.85	(0.30)	(4.66)	0.53	(98.35)
Equity shares of Rs. 90 each	-	(0.30)	-	-	-
Equity shares of Rs. 100 each	-	-	-	0.53	(98.35)
Diluted EPS (in Rs.) (a/c)					
Equity shares of Rs. 10 each	0.83	(0.30)	(4.66)	0.52	(98.35)
Equity shares of Rs. 90 each	-	(0.30)	-	-	-
Equity shares of Rs. 100 each	-	-	-	0.53	(98.35)
Equity share reconciliation for EPS - Face value Rs. 10					
Equity shares of Rs. 10 each	13,63,36,336	13,60,43,400	13,61,96,572	13,19,94,532	13,17,09,000
NCCCPS as equity	17,04,47,700	17,04,47,700	17,04,47,700	15,98,31,000	-
Total considered for basic EPS	30,67,84,036	30,64,91,100	30,66,44,272	29,18,25,532	13,17,09,000
Add: Employee stock options	77,18,038	77,32,354	78,03,288	57,15,346	21,74,122
Add: NCCCPS	-	-	-	-	14,79,88,800
Total considered for diluted EPS	31,45,02,074	31,42,23,454	31,44,47,560	29,75,40,878	28,18,71,922
Equity share reconciliation for EPS - Face value Rs. 90					
Equity shares of Rs. 90 each	-	290	-	-	-
Equity share reconciliation for EPS - Face value Rs. 100					
Equity shares of Rs. 100 each	-	-	-	37,41,000	37,41,000
* Not annualised					

\* Not annualised

# represents (Rs.87)

Notes

a) The Holding Company has issued bonus shares to the shareholders at conversion ratio of 12,899: 1 w.e.f. May 11, 2022. The weighted average number of shares for the year ended March 31, 2022 and March 31, 2021 have been adjusted to reflect the impact of bonus issue as per Ind AS 33. Equity shares with face value of Rs.10 and Rs.100 rank pari passu and does not have differential voting rights.

b) Employee stock options and NCCCPS are anti-dilutive in nature during the period ended June 30, 2022 and year ended March 31, 2023 and March 31, 2021.

c) The Holding Company has split Rs.100 face value equity share to Rs.10 each and Rs.90 each on April 28, 2022. The Holding Company has issued bonus shares to the shareholders at same conversion ratio of 12,899: 1, considering they rank pari passu to the Rs.10 face value equity shares. The Equity shares of Rs.90 each are non-voting shares and the Holding Company has subsequently bought back the same on September 22, 2022.

(All amounts in Rs. million, except as otherwise stated)

## 34 Related party disclosures

Note 1(b) in Annexure V - material accounting policies forming part of Restated Ind AS Summary Statements provides the information about the Group's structure including the details of the subsidiaries. Names of related parties and related party relationship, irrespective of whether transaction have occurred or not is given below:

Entities where control exists	Nature of relationship
Just4Kids Services Private Limited (w.e.f. December 24, 2021)	Subsidiary
Bhabani Blunt Hairdressing Private Limited (w.e.f. March 16, 2022)	Subsidiary
B:Blunt Spratt Hairdressing Private Limited (w.e.f. March 16, 2022)	Subsidiary of subsidiary
PT Honasa Consumer Indonesia (w.e.f. February 18, 2022)	Subsidiary
Honasa Consumer General Trading L.L.C. (w.e.f. June 23, 2022)	Subsidiary
Fusion Cosmeceutics Private Limited (w.e.f. April 06, 2022)	Subsidiary
Key management personnel (KMP) of Holding company	
Directors	
Varun Alagh	Director and Chief Executive Officer
Ghazal Alagh	Director
Ishaan Mittal	Director
Vivek Gambhir (w.e.f. March 24, 2021)	Independent Director
Namita Gupta (w.e.f. June 08, 2022)	Independent Director
Rahul Chowdhri (Resigned w.e.f. June 08, 2022)	Director
Subramaniam Somasundaram (w.e.f. February 11, 2022)	Independent Director
Vettakkorumakankav Siva Subramaniam Sitaram (Resigned w.e.f. October 20, 2022)	Director
Relatives of KMP	Mukesh Alagh
Other KMP	
Raman Preet Sohi (w.e.f. July 26, 2022)	Chief Financial Officer
Dhanraj Dagar (w.e.f. May 11, 2022)	Company Secretary
	1 5 5

#### Transactions with related parties

Transactions with related parties are made on terms equivalent to those that prevail in arm's length transactions. Outstanding balances at the period-end are unsecured and interest free and settlement occurs in ransations with related particles are made on terms equivalent to most map provin many sequences in the provident of most map provident or most map provident or most map provident or most map related party receivables. The Group has not recorded any impairment of receivables relating to amount of the sequences at June 30, 2023, June 30, 2022, March 31, 2023, March 31, 2022 and March 31, 2021. This assessment is undertaken at each financial period through examining the financial position of the related party and the market in which the related party operates. There are no commitments with related parties.

The following table provides the total amount of transactions that have been entered into with related parties for the relevant period:

		Consol	idated		Standalone
Nature of transactions	For the three months period ended June 30, 2023	For the three months period ended June 30, 2022	For the year ended March 31, 2023	For the year ended March 31, 2022	For the year ended March 31, 2021
<u>Sale of products (net)</u> Varun Alagh** Ghazal Alagh		-	-	-	0.00 0.01 <b>0.01</b>
<u>Reimbursement of expenses</u> Varun Alagh Ghazal Alagh	0.21 0.05 <b>0.26</b>		0.78 0.17 <b>0.95</b>	0.06	0.15 0.13 0.28
<u>Remuneration paid*</u> Varun Alagh Ghazal Alagh Ramanpreet Sohi Dhanraj Dagar	4.99 3.59 4.13 0.70 13.41	3.74 2.49 0.35 6.58	14.98 9.98 10.94 2.09 <b>37.99</b>	11.31 7.43 - - 18.74	6.39 3.94 - - 10.33
<u>Sitting fees</u> Vivek Gambhir Namita Gupta Subramaniam Somasundaram	0.55 0.55 0.75 <b>1.85</b>	0.55 0.22 0.75 <b>1.52</b>	2.20 2.20 <u>3.00</u> <b>7.40</b>	-	-
<u>Share based payments expenses</u> Raman Preet Sohi Dhanraj Dagar	0.14 0.14 0.28	0.33 0.09 <b>0.42</b>	1.02 0.62 <b>1.64</b>	-	-

\*\*Represents Rs 999 for the year ended March 31, 2021

\*The remuneration to the Key Management Personnel does not include provision made for gratuity and leave benefits as they are determined on an actuarial basis for the Group as a whole.

## 34 Related party disclosures (continued)

The following table provides the closing balances of related parties for the relevant period / year:

		Consoli	dated		Standalone
	As at	As at	As at	As at	As at
	June 30, 2023	June 30, 2022	March 31, 2023	March 31, 2022	March 31, 2021
Expense payable					
Varun Alagh	0.20	-	0.02	-	0.04
Ghazal Alagh	0.05	-	-	-	-
-	0.25	-	0.02	-	0.04
Trade receivables					
Ghazal Alagh	-	-	0.07	-	0.02
	-	-	0.07	-	0.02
Employee Benefits Payable					
Varun Alagh	-	-	-	-	0.54
Ghazal Alagh		-	-	-	0.40
	-	-	-	-	0.94
No. of Employee Stock Options Outstanding					
Ramanpreet Sohi	4,38,600	4,38,600	4,38,600	-	-
Dhanraj Dagar	4,955	4,955	4,955	-	-
	4,43,555	4,43,555	4,43,555	-	-

The following are the details of the transactions eliminated during the three months period ended June 30, 2023 and June 30, 2022 and year ended March 31, 2023, March 31, 2022 and March 31, 2021:

		Consolidated				Standalone
Related party name	Nature of transactions	For the three months period ended June 30, 2023	For the three months period ended June 30, 2022	For the year ended March 31, 2023	For the year ended March 31, 2022	For the year ended March 31, 2021
(i) Honasa Consumer Limited (formerly known as Honasa Consumer Privat Limited)	e					
Just4Kids Services Private Limited	Advertisement expense	-	10.31	37.09	-	-
Bhabani Blunt Hairdressing Private Limited	Legal and professional charges	3.84	2.17	8.69	-	-
Fusion Cosmeceutics Private Limited	Expense incurred on behalf of related party	2.23	2.23	8.91	-	-
Honasa Consumer General Trading L.L.C	Expense incurred on behalf of related party	-	-	1.29	-	-
Fusion Cosmeceutics Private Limited	Interest income on loan	1.76	-	2.00	-	-
Honasa Consumer General Trading L.L.C	Interest income on loan	0.54	-	0.22	-	-
(ii) Just4Kids Services Private Limited Honasa Consumer Limited (formerly known as Honasa Consumer Private Limited)	Advertisement income	-	10.31	37.09	-	-
(iii) Bhabani Blunt Hairdressing Private Honasa Consumer Limited (formerly known as Honasa Consumer Private Limited)	Other Income	3.84	2.17	8.69	-	-
B:Blunt Spratt Hairdressing Private Limited	Other Income	3.61	-	11.67	-	-
(iv) Fusion Cosmeceutics Private Limited Honasa Consumer Limited (formerly known as Honasa Consumer Private Limited) Honasa Consumer Limited (formerly known as	Expense incurred by holding company Interest expense on loan	2.23	2.23	8.91 2.00	-	-
Honasa Consumer Private Limited)	interest expense on roun	11/0		2100		
(v) Honasa Consumer General Trading L.L.C Honasa Consumer Limited (formerly known as Honasa Consumer Private Limited) Honasa Consumer Limited (formerly known as Honasa Consumer Private Limited)	Expense incurred by holding company Interest expense on loan	- 0.54	-	1.29 0.22	-	-
(vi) <b>B:Blunt Spratt Hairdressing Private</b> Bhabani Blunt Hairdressing Private Limited	Expense incurred by holding company	3.61		11.67	-	-

## 34 Related party disclosures (continued)

The following are the details of the balances eliminated during the three months period ended June 30, 2023 and June 30, 2022 and year ended March 31, 2023, March 31, 2022 and March 31, 2021:

			Consol	Standalone		
Related party name	Nature of transactions	For the three months period ended June 30, 2023	For the three months period ended June 30, 2022	For the year ended March 31, 2023	For the year ended March 31, 2022	For the year ended March 31, 2021
(i) Honasa Consumer Limited (formerly known as Honasa Consumer Privat Limited)	e					
Just4Kids Services Private Limited	Receivable towards share based payment cross charge	47.47	13.23	44.16	10.58	-
Bhabani Blunt Hairdressing Private Limited	Receivable towards share based payment cross charge	6.99	2.13	6.36	0.72	-
Bhabani Blunt Hairdressing Private Limited	Payable towards royalty charges	14.58	2.17	8.70	-	-
Fusion Cosmeceutics Private Limited	Receivable towards cross charge for common expenses	12.74	2.23	8.91	-	-
Fusion Cosmeceutics Private Limited Honasa Consumer General Trading L.L.C	Loan receivable Loan receivable	75.00 25.00	-	80.00 25.00	-	-
Honasa Consumer General Trading L.L.C	Receivable towards cross charge	1.29	-	1.29	-	-
(ii) Just4Kids Services Private Limited						
Honasa Consumer Limited (formerly known as Honasa Consumer Private Limited)	Payable towards share based payment cross charge	47.47	13.23	44.16	10.58	-
(iii) Fusion Cosmeceutics Private Limited						
Honasa Consumer Limited (formerly known as Honasa Consumer Private Limited)	Payable towards cross charge for common expenses	12.74	2.23	8.91	-	-
Honasa Consumer Limited (formerly known as Honasa Consumer Private Limited)	Loan payable	75.00	-	80.00	-	-
(iv) Bhabani Blunt Hairdressing Private Limi	ted					
Honasa Consumer Limited (formerly known as Honasa Consumer Private Limited)	Payable towards share based payment cross charge	6.99	2.13	6.36	0.72	-
B:Blunt Spratt Hairdressing Private Limited	Receivable towards cross charge for common expenses	3.61	-	11.67	-	-
Honasa Consumer Limited (formerly known as Honasa Consumer Private Limited)	Receivable towards royalty charges	14.58	2.17	8.70	-	-
(v) B:Blunt Spratt Hairdressing Private Limit	ed					
Bhabani Blunt Hairdressing Private Limited	Payable towards cross charge for common expenses	3.61	-	11.67	-	-
(vi) Honasa Consumer General Trading L.L.C	2					
Honasa Consumer Limited (formerly known as Honasa Consumer Private Limited)	Loan payable	25.00	-	25.00	-	-
Honasa Consumer Limited (formerly known as Honasa Consumer Private Limited)	Payable towards cross charge	1.29	-	1.29	-	-

#### 34 Related party disclosures (continued)

The following are the details of the balances eliminated during the three months period ended June 30, 2023 and June 30, 2022 and year ended March 31, 2023, March 31, 2022 and March 31, 2021:

		Consolidated			Standalone	
Related party name	Nature of transactions	For the three months period ended June 30, 2023	For the three months period ended June 30, 2022	For the year ended March 31, 2023	For the year ended March 31, 2022	For the year ended March 31, 2021
(i) Honasa Consumer Limited (formerly known as Honasa Consumer Privat Limited)	e					
Fusion Cosmeceutics Private Limited	Investment in shares	100.00	100.00	100.00	-	-
Just4Kids Services Private Limited	Investment in shares	500.00	500.00	500.00	250.00	-
Bhabani Blunt Hairdressing Private Limited	Investment in shares	90.00	90.00	90.00	90.00	-
(ii) Just4Kids Services Private Limited Honasa Consumer Limited (formerly known as Honasa Consumer Private Limited)	Investment in shares	500.00	500.00	500.00	250.00	
(iii) Bhabani Blunt Hairdressing Private Honasa Consumer Limited (formerly known as Honasa Consumer Private Limited)	Investment in shares	90.00	90.00	90.00	90.00	-
(iv) Fusion Cosmeceutics Private Limited Honasa Consumer Limited (formerly known as Honasa Consumer Private Limited)	Investment in shares	100.00	100.00	100.00		-

The above statement should be read with Annexure V, Annexure VI and Annexure VII to the Restated Ind AS Summary Statements.

Annexure VI - Notes to Restated Ind AS Summary Statements (All amounts in Rs. million, except as otherwise stated)

## 35 Employee benefits plan

## (i) Defined contribution plans - Provident Fund, ESI and labour welfare fund

The Group makes Provident Fund and Employee State Insurance Scheme contributions which are defined contribution plans, for qualifying employees. Under the Schemes, the Group is required to contribute a specified percentage of the payroll costs to fund the benefits. During the three months period ended June 30, 2023 the Group recognised Rs. 5.83 million (three months period ended June 30, 2022 Rs. 4.19 millions, year ended March 31, 2023 Rs.19.56 million, year ended March 31, 2022 Rs. 4.18 million) towards such contribution in the Restated Ind AS Summary Statement of Profit and Loss. The contributions payable to these plans by the Group are at rates specified in the rules of the schemes.

#### (ii) Defined benefit plans (unfunded):

The Group has a defined benefit gratuity plan. Every employee who has completed five years or more of service gets a gratuity on departure at 15 days basic salary (last drawn salary) for each completed year of service. The plan is unfunded benefit plan for qualifying employee.

Gratuity is a defined benefit plan and company is exposed to the following risks:

Interest risk The plan exposes the Group to the risk of fall in interest rates. A fall in interest rates will result in an increase in the ultimate cost of providing the above benefit and will thus result in an increase in the value of the liability.

Liquidity risk This is the risk that the Group is not able to meet the short-term gratuity payouts. This may arise due to non availability of enough cash / cash equivalent to meet the liabilities.

Salary escalation The present value of the defined benefit plan is calculated with the assumption of salary increase rate of plan participants in future. Deviation in the rate of increase of salary in future for plan participants from the rate of increase in salary used to determine the present value of obligation will have a bearing on the plan's liability.

Demographic risk The Group has used certain mortality and attrition assumptions in valuation of the liability. The Group is exposed to the risk of actual experience turning out to be worse compared to the assumptions made.

Regulatory risk Gratuity benefit is paid in accordance with the requirements of the Payment of Gratuity Act, 1972 (as amended from time to time). There is a risk of change in regulations requiring higher gratuity payouts.

	Consolidated			Standalone	
	As at	As at As at As at As at		As at	
	June 30, 2023	June 30, 2022	March 31, 2023	March 31, 2022	March 31, 2021
Current	1.82	1.56	1.99	1.67	0.04
Non-current	59.47	43.89	60.61	35.54	9.55
	61.29	45.45	62.60	37.21	9.59

## The following table sets out movement in defined benefits liability and the amount recognised in the financial statements:

	Defined benefit obligation (A)	Fair value of plan assets (B)	Net amount (A-B)
Changes in the defined benefit obligation and fair value of plan assets for the period ended June 30, 2023:			
As at April 01, 2023 (Consolidated) Gratuity is a defined benefit plan and company is exposed to the following risks:	62.60	-	62.60
Current Service cost	0.80	-	0.80
Interest cost on benefit obligation	0.90	-	0.90
Total amount recognised in statement of profit and loss	1.70	-	1.70
Benefits paid	(7.52)	-	(7.52)
Remeasurement			
Actuarial changes arising from changes in demographic assumptions	-	-	-
Actuarial changes arising from changes in financial assumptions	1.53	-	1.53
Experience adjustments	2.98	-	2.98
Total amount recognised in other comprehensive income	4.51	-	4.51
Contributions by employer	-	-	-
As at June 30, 2023 (Consolidated)	61.29	-	61.29

Changes in the defined benefit obligation and fair value of plan assets for the period ended June 30, 2022:

As at April 01, 2022 (Consolidated)	37.22	-	37.22
Acquisition related obligation(Refer note 44)	0.49	-	0.49
Current Service cost	8.08	-	8.08
Interest cost on benefit obligation	0.38	-	0.38
Total amount recognised in statement of profit and loss	8.46	-	8.46
Benefits paid	(0.49)	-	(0.49)
Remeasurement			
Actuarial changes arising from changes in demographic assumptions	-	-	-
Actuarial changes arising from changes in financial assumptions	(2.95)	-	(2.95)
Experience adjustments	2.72	-	2.72
Total amount recognised in other comprehensive income	(0.23)	-	(0.23)
Contributions by employer	-	-	-
As at June 30, 2022 (Consolidated)	45.45	-	45.45

Defined benefit

obligation (A)

Fair value of

plan assets (B)

Net amount

(A-B)

# Honasa Consumer Limited (formerly known as Honasa Consumer Private Limited) CIN: U74999DL2016PLC306016 Annexure VI - Notes to Restated Ind AS Summary Statements

(All amounts in Rs. million, except as otherwise stated)

## 35 Employee benefits plan (continued)

Changes in the defined benefit obligation and fair value of plan assets for the year ended March 31, 2023:	Defined benefit obligation (A)	Fair value of plan assets (B)	Net amount (A-B)
As at April 01, 2022	37.22	-	37.22
Acquisition related obligation(Refer note 44)	0.49	-	0.49
Current service cost	28.40	-	28.40
Interest cost on benefit obligation	2.63	-	2.63
Total amount recognised in statement of profit and loss	31.03	-	31.03
Benefits paid	(1.78)	-	(1.78)
Remeasurement			
Actuarial changes arising from changes in demographic assumptions	-	-	-
Actuarial changes arising from changes in financial assumptions	9.99	-	9.99
Experience adjustments	(14.35)	-	(14.35)
Total amount recognised in other comprehensive income	(4.36)	-	(4.36)
Contributions by employer	-	-	-
As at March 31, 2023	62.60	-	62.60
Changes in the defined benefit obligation and fair value of plan assets for the year ended March 31, 2022:	Defined benefit obligation (A)	Fair value of plan assets (B)	Net amount (A-B)
A			
As at April 01, 2021 (Standalone)	9.59	-	9.59
Acquisition related obligation(Refer note 44)	14.60	-	14.60
Amount recognised in Restated Ind AS Summary Statement of Profit and Loss Current service cost	13.65		13.65
Interest cost on benefit obligation	0.75	-	0.75
Total amount recognised in Restated Ind AS Summary Statement of Profit and Loss	14.40		14.40
Benefits paid	-	-	-
Remeasurement			
Actuarial changes arising from changes in demographic assumptions	-	-	-
Actuarial changes arising from changes in financial assumptions	(1.52)	-	(1.52)
Experience adjustments	0.14	-	0.14
Total amount recognised in other comprehensive income	(1.38)	-	(1.38)
Contributions by employer	-	-	-
As at March 31, 2022 (Consolidated)	37.21	-	37.21
	D.C. 11	E f	National
Changes in the defined benefit obligation and fair value of plan assets for the year ended March 31, 2021:	Defined benefit obligation (A)	Fair value of plan assets (B)	Net amount (A-B)
As at April 01, 2020 (Standalone)	3.24	-	3.24
Amount recognised in Restated Ind AS Summary Statement of Profit and Loss			
Current Service cost	6.24	-	6.24
Interest cost on benefit obligation	0.22	-	0.22
Total amount recognised in Restated Ind AS Summary Statement of Profit and Loss	6.46	-	6.46
Benefits paid	-	-	-
Remeasurement			
Actuarial changes arising from changes in demographic assumptions	-	-	-
Actuarial changes arising from changes in financial assumptions	-	-	-
Experience adjustments	(0.11)		(0.11)
Total amount recognised in other comprehensive income	(0.11)	-	(0.11)
	-	-	-
Contributions by employer			
As at March 31, 2021 (Standalone)	9.59		9.59

#### 35 Employee benefits plan (continued)

#### The principal assumptions used in determining gratuity benefit obligations for the Group's plans are shown below:

	Conso	lidated		Standalone
For the three	For the three	For the year	For the year	For the year ended
months period	months period	ended	ended	March 31, 2021
ended	ended	March 31, 2023	March 31, 2022	
June 30, 2023	June 30, 2022			
7.08% - 7.35%	6.76%-7.22%	7.20% - 7.50%	5.66% - 7.22%	6.76%
5% - 10%	7% - 10%	7% - 10%	7% - 10%	10%
58-60 years	58-60 years	58-60 years	58-60 years	60 years
1% - 10%	1% - 10%	1% - 10%	1% - 10%	10%
Indian Assured	Indian Assured	Indian Assured	Indian Assured	Indian Assured Lives
Lives Mortality	Lives Mortality	Lives Mortality	Lives Mortality	Mortality
(2012-14)	(2012-14)	(2012-14)	(2012-14)	(2012-14)

#### A quantitative sensitivity analysis for significant assumptions are as shown below:

					Stand	alone						
	Sensitivity Level For the three months period ended June 30, 2023		1	For the three mon June 30	1	For the year ended March 31, 2023		For the year March 31		For the year ended March 31, 2021		
	-		Defined benefit obligation on increase/decrease in assumptions									
	-	Increase	Decrease	Increase	Decrease	Increase	Decrease	Increase	Decrease	Increase	Decrease	
Discount rate	0.5% increase / decrease	(4.98)	5.67	(6.07)	7.50	(2.46)	6.50	(6.25)	7.73	(0.90)	1.01	
Future salary increase	0.5% increase / decrease	3.92	(3.60)	7.09	(5.77)	5.30	(1.66)	7.30	(5.94)	0.84	(0.78)	
Attrition rate	0.5% increase / decrease	(1.25)	1.30	(1.28)	1.33	(0.82)	2.73	(1.32)	1.37	(0.26)	0.28	

The above sensitivity analysis is based on a change in an assumption while holding all other assumptions constant. In practice, this is unlikely to occur, and changes in some of the assumptions may be correlated. When calculating the sensitivity of the defined benefit obligation to significant actuarial assumptions the same method (present value of the defined benefit liability recognised in the Restated Ind AS Summary Statement of Assets and Liabilities.

#### The following payments are expected cash flows to the defined benefit plan in future years:

The weighted average duration of the defined benefit plan obligation as at three months period ended June 30, 2023 is 4 to 20 years (June 30, 2022: 4 years to 16.92 years; March 31, 2023: 4 years to 20 years; March 31, 2022: 4 years to 16.92 years; March 31, 2022: 4 years; Ma

	Conso	lidated		Standalone
As at June 30, 2023	As at June 30, 2022	As at March 31, 2023	As at March 31, 2022	As at March 31, 2021
1.82	1.56	1.99	1.68	0.04
9.53	9.43	9.29	8.37	0.69
264.04	170.50	230.76	27.17	9.54

The above statement should be read with Annexure V, Annexure VI and Annexure VII to the Restated Ind AS Summary Statements.

#### Honasa Consumer Limited (formerly known as Honasa Consumer Private Limited) CIN: U74999DL2016PLC306016 Annexure VI - Notes to Restated Ind AS Summary Statements

(All amounts in Rs. million, except as otherwise stated)

## 36 Segment information

The Group is principally engaged in trading of variety of beauty and personal care products and related services with products across baby care, skin care, hair and other personal care categories, which are manufactured through third party contract manufacturers under the brand name of 'Mamaearth', 'The Derma Co', 'BBlunt', 'Aqualogica', 'Ayuga' and 'Dr.Sheth's' and services comprises of beauty salon and hair styling services (under the trademark 'BBlunt') as well as content development and influencer marketing (with its online platform 'Momspresso.com'). The Company, together with its subsidiaries, sells its products and services primarily in India. The Board of Directors being the Chief Operating Decision Maker (CODM) evaluates the Group's performance and allocates resources based on an analysis of various performance indicators by industry classes. All operating segment results are reviewed regularly by CODM to make decisions about resources to be allocated to the segments and assess their performance. CODM believes that these are governed by same set of risks and rewards. The revenues, total expenses and net restated profit/(loss) as per the Restated Ind AS Summary Statement of Profit and Loss represents the revenue, total expenses and net restated profit/(loss) of the sole reportable segment.

### (a) Geographical Information

The operations of the Group are primarily in India and accordingly, geographical information is presented for India and rest of the world. The following table describes the segment information of the Group.

The Group's revenue from operations from external customers by location of operations and information about its non-current assets by location of assets are detailed below:

		Consol	idated		Standalone
	For the three months period ended June 30, 2023	period ended period ended For the ye		For the year ended March 31, 2022	For the year ended March 31, 2021
(i) The amount of revenue from external customers broken	down by location of custome	ers is shown below:			
India	4,561.93	3,039.96	14,611.14	9,155.35	4,517.63
Outside India	82.94	82.49	316.34	279.30	82.27
	4,644.87	3,122.45	14,927.48	9,434.65	4,599.90

(ii) The non-current assets of the Group are located in the country of domicile i.e. India. Hence no specific disclosures have been made. The overseas subsidiaries do not have any non current assets outside India as at the reporting date.

#### 37 Commitments

a) The Holding Company has entered into a celebrity endorsement agreement ('Agreement') dated April 04, 2018 with Shilpa Shetty Kundra ('Celebrity') and an addendum to the Agreement dated May 30, 2020. As per the first addendum, the Holding Company is obliged to issue a warrant certificate of Rs 10 million to the celebrity against the services to be provided by the celebrity. The celebrity at her sole discretion shall be entitled to exercise the warrant on expiry of the term of the agreement or on earlier termination of the agreement. The warrant subscription price is based on the price equivalent to the fair value of the equity share of the Holding Company as on the date of exercise of the warrant. Basis further negotiation, the Celebrity and the Holding Company have agreed to issue additional share warrants certificate of Rs 20.47 million with respect to agreement dated May 30, 2020 with similar terms as per the earlier warrant certificate. The Holding Company has also entered into a second addendum in the financial year ended March 31, 2022. As per the addendum, the Holding Company is obliged to issue the shares worth Rs 30 million against the services to be provided by the celebrity. The share subscription price is based on the price equivalent to the fair value of the company as on the date of exercise. The Holding Company has also entered into a second addendum in the financial year ended March 31, 2022. As per the addendum, the Holding Company as on the date of exercise. The Holding Company has settled the said commitment by issuing the equity shares during the year ended March 31, 2023 (Refer note 16) and there are no outstanding share warrants as at June 30, 2023 and March 31, 2023.

#### b) Refer note 17 and 19 for NCCCPS related committeents

c) Refer note 20 for Non-controlling interest commitment

### d) Refer note 6 for lease commitments

## 38 Contingent liabilities

8 Contingent liabilities		Consolio	lated	Standalone	
	As at	As at	As at	As at	As at
	June 30, 2023	June 30, 2022	March 31, 2023	March 31, 2022	March 31, 2021
- Claims against the Group not acknowledged as debts*	-	-	-	-	-
Bank guarantee**	201.99	269.60	201.99	279.40	14.27
Disputed statutory demands pending before the Appellate	8.83	9.05	9.05	9.05	
Authorities *#	0.05	2.05	9.05	9.05	

\*The Group has certain disputes, lawsuits and claims, which arise in from time to time in the ordinary course of business. The Group believes these matters are not expected to have material impact on the Restated Ind AS Summary Statements.

\*RSM General Trading LLC ('RSM'), an overseas distributor of the Company has filed a case against the Company during FY 23 on the ground that the Distributorship Agreement between RSM and the Company has been terminated illegally by the Company without complying with provisions of the Distributorship Agreement and RSM has claimed damages to the tune of AED 45,000,000 (equivalent to Rs 1,001.25 million) citing various reasons such as loss of future business opportunities, moral damage, recovery towards damaged inventory etc. The matter is in the court of UAE for hearing. The management, based on litigating counsel's legal confirmation, is of the view that there are no merits in the aforesaid case and is hopeful of a favourable decision. Accordingly, no provision has been made in this regard against the claim as at March 31, 2023 and June 30, 2023.

\*\*Includes Bank Guarantees issued in favour of Hewlett Packard Financial Services (India) Pvt Ltd against laptops taken on lease amounting to Rs 48.79 million as at June 30, 2023 (June 30, 2022: 31.20 million; March 31, 2023: 48.79 million; March 31, 2022: 31.20 million and March 31, 2021: Rs 14.27 million), performance guarantees issued in favour of The Deputy General Manager - Canteen Stores Department amounting to Rs 153.20 million as at June 30, 2023 (June 30, 2022: 63.40 million; March 31, 2023: IS3.20 million; March 31, 2022: Rs 33.40 million and March 31, 2021: Nil), performance guarantees issued in favour of TLG India Pvt. Ltd. Nil as at June 30, 2023 (June 30, 2022: Rs 175 million; March 31, 2023: Nil million; March 31, 2022: Rs 214.80 million and March 31, 2021: Nil).

# Represents demands raised by Income tax and service tax authorities pending before appellate authorities

The above statement should be read with Annexure V, Annexure VI and Annexure VII to the Restated Ind AS Summary Statements.

#### Annexure VI - Notes to Restated Ind AS Summary Statements

(All amounts in Rs. million, except as otherwise stated)

#### 39 Share based payments

#### [A] Employee Share Option Plan (ESOP) of the Holding Company

#### **Employees Stock Option Plan 2018**

On August 02, 2018, the Board of Directors approved the equity settled "Honasa Consumer Private Limited Employees Stock Option Plan 2018" for issue of stock options to various employees of the holding company. According to the scheme, the employees will be entitled to options, subject to their continued employment with the Group. There would be graded vesting on annual basis for the next 4 years. The contractual life (comprising the vesting period and the exercise period) of options granted is from the date of such grant till the resignation of the employee. The other relevant terms of the grant are as below:

Class of Share	Equity Shares Rs. 10 each (as amended vide board meeting held on August 02, 2018).
Ownership	Legal and Beneficial Ownership
Vesting Pattern	Four-year vesting term and vest at the rate of 25% in the first year and 6.25% each quarter from the first quarter of the second year and become fully exercisable, subject to employee being in the employment of the Holding Company.
Exercise Price *	Exercisable at an exercise price of Rs 25,788, Rs 54,512 and Rs 263,566 per option. During the period ended June 30, 2022, the Company has issued bonus shares (Refer note 16), pursuant to bonus issue, exercise price has been reduced to Rs. 2.00, Rs. 4.23 and Rs. 20.43 respectively. Exercise price for the grant made during the period ended June 30, 2023 is Rs. 262.41.
	* Pursuant to the aforesaid bonus issue, the exercise price of the stock options has reduced below the face value of equity shares i.e. Rs 10 in respect of certain stock options. Accordingly, the Company, vide meeting of the Board of Directors dated October 10, 2023, has adjusted the number of stock options in lieu of bonus issue and exercise price thereon to the eligible employees.
Economic Benefits / Voting Rights	The holders of the equity shares will be entitled to the economic benefits of holding these shares only after the completion of the various vesting terms mentioned above and shall acquire voting rights as a shareholder of the Holding Company (as approved by the shareholders at the meeting held on August 13, 2018).

#### Movements during the period

The following are the number and weighted average exercise prices (WAEP) of, and movements in, share options during the period / year:

				Standalone						
Particulars	For the three months period ended June 30, 2023		For the three months period ended June 30, 2022		For the year ended March 31, 2023		For the year ended March 31, 2022		For the year ended March 31, 2021	
	No. of options	WAEP	No. of options*	WAEP *	No. of options*	WAEP *	No. of options	WAEP	No. of options	WAEP
Outstanding at the beginning of the period / year	80,50,965	34.00	75,33,600	15.74	75,33,600	15.74	429	1,76,661.96	279	1,16,143.23
Granted during the period / year	3,23,112	262.41	3,98,037	101.52	10,60,424	163.01	193	2,63,565.86	168	2,63,565.86
Forfeited during the period / year	(1,50,574)	203.24	(40,248)	20.43	(4,80,558)	34.10	(7)	2,63,565.86	-	-
Exercised during the period / year	-	-	-	-	(62,501)	20.43	(31)	2,01,946.23	(18)	49,724.80
Outstanding at the end of the period / year	82,23,503	39.88	78,91,389	20.04	80,50,965	34.00	584	2,02,985.66	429	1,76,661.96
Exercisable at the end of the period / year	51,95,435	15.27	32,55,638	12.04	47,61,713	13.20	204	1,42,427.36	102	1,03,271.93
Weighted average remaining contractual life	4.24 y	ears	5.02	years	4.42	2 years	5.17 y	ears	5.62 y	ears

The weighted average fair value of the options granted during period ended June 30, 2023: Rs 82.39, June 30, 2022: Rs 66.48 and year ended March 31, 2023: Rs 78.41, March 31, 2022: Rs 0.76 million, March 31, 2021: Rs 0.28 million. \* Change in opening number of options and WAEP on account of bonus issue [Refer note 16].

### Share appreciation rights ('SAR') [equity settled effective May 31, 2022 and cash settled upto May 30, 2022]

On September 30, 2021 the board of directors approved the Honasa Consumer Private Limited Share Appreciation Rights Plan 2021 for issue of appreciation rights to the permanent employees of the Company. The Company's employees are granted share appreciation rights (SARs), to be settled in cash. The liability for the share appreciation rights is measured, initially and at the end of each reporting period until settled, at the fair value of the SARs by applying an option pricing model, taking into account the terms and conditions on which the SARs were granted, and the extent to which the employees have rendered services to date.

Stock appreciation rights were considered as cash settled till May 30, 2022. With effect from May 31, 2022, the Group has removed the cash settlement option and these SARs would be settled through issuance of equity shares, pursuant to this modification the plan is treated as equity settled and hence on the date of modification the differential between fair value as on previous reporting date and as on the date of modification in scheme has been charged to Restated Ind AS Summary statement of profit and loss. The fair value of Rs 27.74 million as on the date of modification has been transferred to employee stock option outstanding reserve.

Pursuant to the resolutions passed by the board of directors and the shareholders of the Company on December 15, 2022 and December 17, 2022, respectively, the share appreciation rights (SARs) Scheme was amended and rechristened by the Company to Employee stock options plan 2021 (ESOP scheme 2021) ("December 2022 Amendment"). Except for the adjustments made to the number of stock options and the ratio for conversion of the ESOPs into Equity Shares on account of the December 2022 Amendment and the bonus shares issuance dated May 11, 2022, all other terms of the SARs granted under the SAR Scheme (now rechristened as ESOP scheme 2021), including date of grant, vesting schedule, and the exercise price remained the same.

The carrying amount of the liability relating to the SARs as at June 30, 2023 is Nil (June 30, 2022: Nil; March 31, 2023: Rs Nil; March 31, 2022: Rs 20.15 million; March 31, 2021: Nil). The number of SARs vested as at June 30, 2023 was Nil (June 30, 2022: Nil; March 31, 2022: Rs 20.15 million; March 31, 2021: Nil).

#### Annexure VI - Notes to Restated Ind AS Summary Statements

(All amounts in Rs. million, except as otherwise stated)

### 39 Share based payments (continued)

#### Movements during the period

				Standalone						
Particulars	For the three months period ended June 30, 2023		For the three months period ended June 30, 2022		For the year ended March 31, 2023		For the year ended March 31, 2022		For the year ended March 31, 2021	
	No. of options	WAEP	No. of options	WAEP	No. of options	WAEP	No. of options	WAEP	No. of options	WAEP
Outstanding at the beginning of the period/year	-	-	-	-	-	-	-	-	-	-
Transferred during the period/year*	-	-	5,97,915	10.00	5,97,915	10.00	-	-	-	-
Forfeited during the period/year	-	-	(6,064)	10.00	(1,05,846)	10.00	-	-	-	-
Exercised during the period/year	-	-	-	-	-	-	-	-	-	-
Less: transferred to ESOP scheme 2021	-	-	-	-	(4,92,069)	10.00	-	-	-	-
Outstanding at the end of the period/year	-	-	5,91,851	10.00	-	-	-	-	-	-
Exercisable at the end of the period/year	-	-	-	-	-	-	-	-	-	-
Weighted Average Remaining Contractual Life			0.65	years	0.58	years	-		-	

\*on account of SAR scheme modification from cash settled to equity settled.

#### **Employees Stock Option Plan 2021**

Pursuant to the resolutions passed by the board of directors and the shareholders of the Company on December 15, 2022 and December 17, 2022, respectively, the share appreciation rights (SARs) Scheme was amended and rechristened by the Company to Employee stock options plan 2021 (ESOP scheme 2021) ("December 2022 Amendment"). Except for the adjustments made to the number of stock options and the ratio for conversion of the ESOPs into Equity Shares on account of the December 2022 Amendment and the bonus shares issuance dated May 11, 2022, all other terms of the SARs granted under the SAR Scheme (now rechristened as ESOP scheme 2021), including date of grant, vesting schedule, and the exercise price remained the same. The contractual life (comprising the vesting period and the exercise period) of options granted is from the date of such grant till the resignation of the employee. The other relevant terms of the grant are as below:

Class of Share Ownership	Equity Shares (as amended vide board meeting held on December 17, 2022). Legal and beneficial Ownership
Vesting Pattern	Two-year vesting term and vest at the rate of 40% in the first year and 60% in second year and become fully exercisable, subject to employee being in the employment of the Company.
Exercise Price	Exercisable at an exercise price of Rs 10 per option.
Economic Benefits / Voting Rights	The holders of the equity shares will be entitled to the economic benefits of holding these shares only after the completion of the various vesting terms mentioned above and shall acquire voting rights as a shareholder of the Company (as approved by the shareholders at the meeting held on December 17, 2022).

#### Movements during the period

The following are the number and weighted average exercise prices (WAEP) of, and movements in, share options during the period / year:

				Standalone						
Particulars	June 30, 2023		1 1		For the year ended March 31, 2023		For the year ended March 31, 2022		For the year ended March 31, 2021	
	No. of options *	WAEP *	No. of options *	WAEP *	No. of options *	WAEP *	No. of options	WAEP	No. of options	WAEP
Outstanding at the beginning of the period/year*	2,47,311	10.00	-	-	-	-	-	-	-	-
Transfer from SAR scheme	-	-	-	-	4,92,069	10.00	-	-	-	-
Modification*	-	-	-	-	(2,33,585)	10.00	-	-	-	-
Forfeited during the period/year	(9,349)	10.00	-	-	(11,173)	10.00	-	-	-	-
Exercised during the period/year	-	-	-	-	-	-	-	-	-	-
Outstanding at the end of the period/year	2,37,962	10.00	-	-	2,47,311	10.00	-	-	-	-
Exercisable at the end of the period/year	1,08,526	10.00	-	-	98,924	10.00	-	-	-	-
Weighted Average Remaining Contractual Life	0.25	years		-	0.5	8 years	-			-

\* Modified during the year represents the change of SAR scheme to ESOP scheme 2021

#### Annexure VI - Notes to Restated Ind AS Summary Statements

(All amounts in Rs. million, except as otherwise stated)

#### 39 Share based payments (continued)

The fair value of the stock options and equity settled SAR are estimated using Black Scholes valuation model and Monte Carlo simulation model respectively considering the following inputs:

				Standalone						
Particulars	For the three mor June 3	nths period ended 0, 2023	For the three months period ended June 30, 2022		For the year ended March 31, 2023		For the year ended March 31, 2022		For the year ended March 31, 2021	
	ESOP scheme 2018	ESOP scheme 2021	ESOP scheme 2018	SAR*	ESOP scheme 2018	ESOP scheme 2021	ESOP scheme 2018	SAR*	ESOP	SAR
Weighted average fair values at the measurement date in Rs.	82.39	327.87	66.48	74.60	78.41	327.87	0.76	1.42	0.28	-
Dividend yield (%)	0.00%	0.00%	0.00%	0.00%	0.00%	0.00%	0.00%	0.00%	0.00%	-
Expected volatility (%)	45.00%	45.00%	45.00%	45.00%	45.00%	45.00%	45.00%	45.00%	45.00%	-
Risk-free interest rate (%)	6.97%-7.22%	6.80%	7.37%-7.38%	6.72%-7.38%	7.06%-7.50%	6.80%	6.21% - 6.72%	4.37% - 4.98%	6.23% - 5.69%	-
Expected life of the options/SARs granted (in years)	6.76	0.25	6.92	1.15	6.35	0.60	7.00	1.15	7.00	-
Weighted average share price	337.21	337.21	262.39	291.86	297.71	337.21	1.92	2.13	0.24	-

\*Further, SAR has been modified to ESOP 2021 as described above

The expected life of the stock options and SARs is based on historical data and current expectations and is not necessarily indicative of exercise patterns that may occur. The expected volatility reflects the assumption that the historical volatility over a period similar to the life of the options is indicative of future trends, which may not necessarily be the actual outcome.

#### [B] The promotors of Just4Kids Services Private Limited are entitled to retention bonus from the Holding Company in the following manner:

Particulars	Total Options	Vesting period
- Three equity shares to each Promoters of Just4Kids Services Private Limited*	1,16,100	2 years
- Equity shares equity shares worth Rs 10.83 million to each Promoters of Just4Kids Services Private Limited**	38,700	4 years

\* Pre bonus entitled for 9 equity shares of Rs.10 each, adjusted for bonus issue.

\*\* Pre bonus entitled for 3 equity shares of Rs.10 each, adjusted for bonus issue.

#### Movements during the period / year

The following are the movements in share options during the period / year:

			Standalone		
Particulars		For the three months period ended June 30, 2022	For the year ended March 31, 2023	For the year ended March 31, 2022	For the year ended March 31, 2021
	No. of shares*	No. of shares*	No. of shares*	No. of shares	No. of shares
Outstanding at the beginning of the period / year*	1,80,837	1,54,800	154,800	-	-
Granted during the period / year	-	-	-	12	-
Forfeited during the period / year	-	-	-	-	-
Exercised during the period / year	-	-	-	-	-
Modification during the period/year**	-	-	26,037	-	-
Outstanding at the end of the period / year	1,80,837	1,54,800	1,80,837	12	-
Exercisable at the end of the period / year	-	-	-	-	-
Weighted Average Remaining Contractual Life	2.25 years	3.25 years	2.5 years	3 years	-

\* The Holding Company has issued bonus shares in accordance with Section 63 of the Companies Act, 2013 in the ratio of 12,899:1 to all equity shares of Rs 10 each on May 11, 2022, consequently there has been a corresponding increase in the number of shares entitlement.

\*\* Amended via Memorandum of Understanding (MOU) executed at 20th October, 2022, wherein rights to retention bonus granted previously via share subscription and purchase agreement have been removed and fresh grants of 60,279 options each have been agreed, with exercise price of Rs. 10 per share.

#### Annexure VI - Notes to Restated Ind AS Summary Statements

(All amounts in Rs. million, except as otherwise stated)

### 39 Share based payments (continued)

[C] The Promoters of Bhabani Blunt Private Limited is entitled to stock options from the Holding Company in the following manner:

Particulars	<b>Total Options</b>	Vesting period	<b>Exercise Price</b>
- Two equity shares to CEO of Bhabani Blunt Private Limited	25,800	2 years	20.39
- Three Equity shares to CEO of Bhabani Blunt Private Limited	38,700	4 years	20.39

#### Movements during the period / year

The following are the movements in share options during the period / year:

	Consolidated								
Particulars	For the three mon	nths period ended 0, 2023		onths period ended 30, 2022*	For the yes March 31		For the ye March 3		
r ar ucuars		WAEP	No. of Shares	WAEP	No. of Shares	WAEP	No. of Shares	WAEP	
Outstanding at the beginning of the period / year	64,500	20.39	64,500	20.39	64,500	20.39	-	-	
Granted during the period / year	-	-	-	-	-	-	5	2,63,000.00	
Forfeited during the period / year	-	-	-	-	-	-	-	-	
Exercised during the period / year	-	-	-	-	-	-	-	-	
Outstanding at the end of the period / year	64,500	20.39	64,500	20.39	64,500	20.39	5	2,63,000.00	
Exercisable at the end of the period / year	-	-	-	-	-	-	-	-	
Weighted Average Remaining Contractual Life	1.75	years	2.75	5 years	2 ye	ars	3 ye	ars	

\* The Holding Company has issued bonus shares in accordance with Section 63 of the Companies Act, 2013 in the ratio of 12,899:1 to all equity shares of Rs 10 each on May 11, 2022, consequently there has been a corresponding change in the number of shares entitlement and the WAEP.

#### The expense recognised for employee services received by the Holding company during the period is shown in the following table:

	Consolidated				Standalone
-			For the three For the year		For the year
	months period	months period	ended	ended	ended March 31, 2021
	ended	ended	March 31, 2023	March 31, 2022	
	June 30, 2023	June 30, 2022			
se arising from equity-settled share-based payment transactions	56.79	60.65	273.91	167.75	41.54
rom cash-settled share-based payment transactions	-	7.59	7.59	20.15	-
ment transactions	56.79	68.24	281.50	187.90	41.54

The above statement should be read with Annexure V, Annexure VI and Annexure VII to the Restated Ind AS Summary Statements.

#### 40 Employee Share Option Plan (ESOP) of the Subsidiary Company

#### Just4Kids Services Private Limited

The Subsidiary Company instituted the Employee Stock Option and Share Plan 2012 to grant equity - based incentives to its eligible employees. According to the Scheme 2012, the employee selected by the Committee headed by the Managing Director from time to time will be entitled to stock options, subject to satisfaction of the prescribed vesting conditions, viz. continuing employment up to date of vesting. The equity shares covered under the scheme shall vest over a period of three years; vesting shall vary based on the meeting of the performance criteria. The Option holder may exercise their vested options at any moment after the earliest applicable vesting date and prior to the completion of Seven years from the date of vesting of options. The contractual life (comprising the vesting period and the exercise period) of options granted is 10-11 years.

The relevant terms of the grants are below:

#### Scheme 1

Class of Share Vesting terms

vesting term

Exercise Price

Equity Share Three-year vesting term and vest at the rate of 33% in the first year, 33% in the second year and 33% in the third year, subject to employee being in the employment of the Company. Exercisable at an exercise price of Rs.10 per option.

#### Honasa Consumer Limited (formerly known as Honasa Consumer Private Limited) CIN: U74999DL2016PLC306016 Annexure VI - Notes to Restated Ind AS Summary Statements (All amounts in Rs. million, except as otherwise stated)

#### 40 Employee Share Option Plan (ESOP) of the Subsidiary Company (Continued)

Scheme 2

Class of Share Vesting terms

Exercise Price

## Movement during the period / year

The following are the number, weighted average exercise prices (WAEP) and movements in Share option post acquisition:

		Consolidated														
		June 30, 2023 June 30, 2022 March 31, :					31, 2023	1, 2023 March 31, 2022								
	Sche	me I	Sche	me II	Sche	eme I	Sche	me II	Sche	eme I	Sche	me II	Sche	Scheme I Scheme II		me II
Particulars	No. of options	WAEP (Rs.)	No. of options	WAEP (Rs.)	No. of options	WAEP (Rs.)	No. of options	WAEP (Rs.)	No. of options	WAEP (Rs.)	No. of options	WAEP (Rs.)	No. of options	WAEP (Rs.)	No. of options	WAEP (Rs.)
Outstanding at the date of acquisition / beginning	335	10	301	2,787	335	10	301	2,787	335	10	301	2,787	335	10	301	2,787
of the period / year																
Granted during the period / year	-	Not Applicable	-	Not Applicable	-	Not Applicable	-	Not Applicable	-	Not Applicable	-	Not Applicable	-	Not Applicable	-	Not Applicable
Forfeited during the period / year	-	-	-	-	-	-	-	-	-	-	-	-	-	-	-	-
Exercised during the period / year	-	Not Applicable	-	Not Applicable	-	Not Applicable	-	Not Applicable	-	Not Applicable	-	Not Applicable	-	Not Applicable	-	Not Applicable
Outstanding at the end of the period / year	335	10	301	2,787	335	10	301		335	10	301	2,787	335	10	301	
								2,787								2,787
Exercisable at the end of the period / year	335	10	301	2,787	335	10	301	2,787	335	10	301	2,787	335	10	301	2,787
Weighted average remaining contractual life	0.002	Years	0.002	Years	0.002	Years	0.002	Years	0.002	Years	0.002	Years	0.002	Years	0.002	Years

Equity Share

Four-year vesting term and vest at the rate of 10% in the first year, 30% in the second year, 30% in the third year and

Consolidated

March 31,

2023

-

-

-

-

-

-

March 31,

2022

0.00%

0.01%

5.85%

10.00

16,926.46

5-10 Years

5-11 Years

June 30,

2022

-

-

-

June 30,

2023

-

-

30% in the fourth year subject to employee being in the employment of the Company.

Exercisable at an exercise price of Rs. 10 per option.

The Black Scholes valuation model has been used for computing the weighted average fair value considering the following inputs:

Expected dividend yield Expected Annual Volatility of Shares Risk-free interest rate (%) Exercise price (Rs.) - Scheme I Exercise price (Rs.) - Scheme II Expected life of the options granted (in years) -Scheme I Expected life of the options granted (in years) -Scheme II

\* There are no new grants during the three months period ended June 30, 2023 , June 30, 2022 and year ended March 31, 2023.

The above statement should be read with Annexure V, Annexure VI and Annexure VII to the Restated Ind AS Summary Statements.

Annexure VI - Notes to Restated Ind AS Summary Statements (All amounts in Rs. million, except as otherwise stated)

## 41 Financial instruments- accounting classification and fair value measurement ia) The carrying value of financial assets by categories is as follows:

		Carrying Value					
		Consolidated					
	As at June 30, 2023	As at June 30, 2022	As at March 31, 2023	As at March 31, 2022	As at March 31, 2021		
Measured at fair value through profit or loss (FVTPL)							
Investment in mutual funds - Level 1	2,705.82	2,769.61	2,488.46	3,064.52	1,644.26		
Total financial assets measured at FVTPL	2,705.82	2,769.61	2,488.46	3,064.52	1,644.26		
Measured at amortised cost							
Investment in bonds and commercial paper	111.92	111.92	111.92	320.57	-		
Trade receivables	1,385.58	708.80	1,277.04	727.86	338.43		
Cash and cash equivalents	110.08	244.51	82.55	337.45	97.59		
Bank balances other than cash and cash equivalents	659.62	639.20	598.02	539.40	109.95		
Other financial assets	1,289.87	1,261.97	1,054.85	892.48	65.09		
Total financial assets measured at amortised cost	3,557.07	2,966.40	3,124.38	2,817.76	611.06		
Total financial assets	6,262.89	5,736.01	5,612.84	5,882.28	2,255.32		

ib) The fair value of financial assets by categories is as follows:

			Fair Value				
		Consolidated					
	As at June 30, 2023	As at June 30, 2022	As at March 31, 2023	As at March 31, 2022	As at March 31, 2021		
Measured at fair value through profit or loss (FVTPL)							
Investment in mutual funds - Level 1	2,705.82	2,769.61	2,488.46	3,064.52	1,644.26		
Total financial assets measured at FVTPL	2,705.82	2,769.61	2,488.46	3,064.52	1,644.26		
Measured at amortised cost							
Investment in bonds and commercial paper	111.92	111.92	111.92	320.57	-		
Trade receivables	1,385.58	708.80	1,277.04	727.86	338.43		
Cash and cash equivalents	110.08	244.51	82.55	337.45	97.59		
Bank balances other than cash and cash equivalents	659.62	639.20	598.02	539.40	109.95		
Other financial assets	1,289.87	1,261.97	1,054.85	892.48	65.09		
Total financial assets measured at amortised cost	3,557.07	2,966.40	3,124.38	2,817.76	611.06		
Total financial assets	6,262.89	5,736.01	5,612.84	5,882.28	2,255.32		

iia) The carrying value of financial liabilities by categories is as follows:

,		Carrying Value					
		Consolidated					
	As at June 30, 2023	As at June 30, 2022	As at March 31, 2023	As at March 31, 2022	As at March 31, 2021		
Measured at fair value through profit or loss (FVTPL)							
Borrowings(NCCCPS) - Level 3	-	-	-	-	19,539.99		
Other financial liabilities	230.09	607.71	253.29	609.94	-		
Total financial liabilities measured at FVTPL	230.09	607.71	253.29	609.94	19,539.99		
Measured at amortised cost							
Lease liabilities	611.53	706.89	885.81	560.43	203.31		
Borrowings	67.90	59.24	36.09	35.86	-		
Trade payables	2,690.08	2,183.72	1,966.72	1,703.52	803.42		
Other financial liabilities	52.87	131.43	120.04	118.40	45.13		
Total financial liabilities measured at amortised cost	3,422.38	3,081.28	3,008.66	2,418.21	1,051.86		
Total financial liabilities	3,652.47	3,688.99	3,261.95	3,028.15	20,591.85		

Annexure VI - Notes to Restated Ind AS Summary Statements (All amounts in Rs. million, except as otherwise stated)

In anounts in its. million, except as other wise statedy

### 41 Financial instruments- accounting classification and fair value measurement (continued) iib) The fair value of financial liabilities by categories is as follows:

,			Fair Value		
		Standalone			
	As at June 30, 2023	As at June 30, 2022	As at March 31, 2023	As at March 31, 2022	As at March 31, 2021
Measured at fair value through profit or loss (FVTPL)					
Borrowings(NCCCPS) - Level 3	-	-	-	-	19,539.99
Other financial liabilities	230.09	607.71	253.29	609.94	-
Total financial liabilities measured at FVTPL	230.09	607.71	253.29	609.94	19,539.99
Measured at amortised cost					
Lease liabilities	611.53	706.89	885.81	560.43	203.31
Borrowings	67.90	59.24	36.09	35.86	-
Trade payables	2,690.08	2,183.72	1,966.72	1,703.52	803.42
Other financial liabilities	52.87	131.43	120.04	118.40	45.13
Total financial liabilities measured at amortised cost	3,422.38	3,081.28	3,008.66	2,418.21	1,051.86
Total financial liabilities	3,652.47	3,688.99	3,261.95	3,028.15	20,591.85

iii) Fair value hierarchy

The following table provides the fair value measurement hierarchy of the Group's assets and liabilities:

	Quoted prices in active Sign market (Level 1)	ificant observable inputs (Level 2)	Significant Unobservable inputs (Level 3)	Total
		June 30, 2023 (	Consolidated)	
Financial assets and liabilities measured at fair values				
Investment in mutual funds	2,705.82	-	-	2,705.82
Total financial asset measured at fair value	2,705.82	-	-	2,705.82
Non-controlling interests liability*	-	-	-	-
Total financial liabilities measured at fair value	-	-	-	-
		June 30, 2022 (	Canadida (a)	
Financial assets and liabilities measured at fair values		June 30, 2022 (	Consolidated)	
Investment in mutual funds	2,769.61	-	-	2,769.61
Total financial asset measured at fair value	2,769.61	-	-	2,769.61
Non-controlling interests liability	_	-	607.71	607.71
Total financial liabilities measured at fair value		-	607.71	607.71
		March 31, 2023	(Consolidated)	
Financial assets and liabilities measured at fair values		March 31, 2023	(Consonuateu)	
Investment in mutual funds	2,488.46	-	-	2,488.46
Total financial asset measured at fair value	2,488.46	-	-	2,488.46
Non-controlling interests liability	<u> </u>	-	253.29	253.29
Total financial liabilities measured at fair value	-	-	253.29	253.29
		March 31, 2022	(Consolidated)	
Financial assets and liabilities measured at fair values			(000000000)	
Investment in mutual funds	3,064.52	-	-	3,064.52
Total financial asset measured at fair value	3,064.52	-	-	3,064.52
Non-controlling interests liability	-	-	589.79	589.79
Stock Appreciation Rights	-	-	20.15	20.15
Total financial liabilities measured at fair value	-	-	609.94	609.94

\* Pursuant to ongoing discussion, subsequent to June 30, 2023, the group has agreed the consideration amount w.r.t. the acquisition of non-controlling interest pertaining to Just4Kids Services Private Limited. Hence, there are no unobservable inputs effecting it's valuation as at June 30, 2023.

		March 31, 2021 (Sta	indalone)	
Financial assets and liabilities measured at fair values				
Investment in mutual funds	1,644.26	-	-	1,644.26
Total financial asset measured at fair value	1,644.26	-	-	1,644.26
Borrowings - NCCCPS	-	-	19,539.99	19,539.99
Total financial liability measured at fair value		-	19,539.99	19,539.99

Annexure VI - Notes to Restated Ind AS Summary Statements (All amounts in Rs. million, except as otherwise stated)

## 41 Financial instruments- accounting classification and fair value measurement (continued)

#### Notes:

The fair value of the financial assets and liabilities is included at the amount at which the instrument could be exchanged in a current transaction between willing parties, other than in a forced or liquidation sale.

The Group categorises fair value measurements using a fair value hierarchy that is dependent on the valuation inputs used as follows:

a. Level 1 - Quoted prices (unadjusted) in an active market for identical assets or liabilities that the Group can assess at the measurement date

b. Level 2 - Inputs other than quoted prices included in Level 1 that are observable for the asset or liability, either directly or indirectly

c. Level 3 - Unobservable inputs for the assets or liabilities.

Fair value measurements that use inputs of different hierarchy levels are categorized in its entirety in the same level of the fair value hierarchy as the lowest level input that is significant to the entire management.

The management assessed that cash and cash equivalent, trade receivables, Investment in bonds and commercial paper, trade payables, other financial assets(current), other financial liability (current), lease liabilities (current) and advance to employees approximates their fair value largely due to short-term maturities of these instruments.

The fair value of remaining financial instruments are determined on transaction date based on discounted cash flows calculated using lending/ borrowing rate. Subsequently, these are carried at amortized cost. There is no significant change in fair value of such liabilities and assets. There have been no transfers between levels during the period / year.

#### Valuation techniques and significant unobservable inputs - Level 3

June 30, 2022 (Consolidated)			
Туре	Valuation technique	Significant unobservable inputs	Sensitivity analysis
Non-controlling interests liability	Estimated Revenue multiple	Estimated revenue	Increase/(decrease) in revenue by 5% would result in increase/(decrease) in
			NCI liability by Rs 17.15 million/(Rs 17.15 million).
March 31, 2023 (Consolidated)			
Туре	Valuation technique	Significant unobservable inputs	Sensitivity analysis
Non-controlling interests liability	Estimated settlement based on revised term sheet	Estimated settlement based on revised term sheet	t Increase/(decrease) in estimated settlement by 5% would result in increase/(decrease) in NCI liability by Rs 12.66 million/(Rs 12.66 million).
March 31, 2022 (Consolidated) Type	Valuation technique	Significant unobservable inputs	Sensitivity analysis
Non-controlling interests liability	Estimated revenue multiple	Estimated revenue	Increase/(decrease) in revenue by 5% would result in increase/(decrease) in NCI liability by Rs 28.72 million/(Rs 28.72 million).
March 31, 2021 (Standalone)			
Туре	Valuation technique	Significant unobservable inputs	Sensitivity analysis
Borrowings - NCCCPS	Discounted cash flow method	Growth rate - 5%	Year on year Growth rate - increase/(decrease) in growth rate by 1% would
		Cost of equity - 16.4%	result in increase/(decrease) in NCCCPS liability by Rs 1,615 million/(Rs 1,354 million).
			Cost of equity - increase/(decrease) in Cost of equity by 0.5% would result in (decrease)/increase in NCCCPS liability by Rs (966 million)/Rs 1,058 million.

\* Pursuant to ongoing discussion, subsequent to June 30, 2023, the group has agreed the consideration amount w.r.t. the acquisition of non-controlling interest pertaining to Just4Kids Services Private Limited. Hence, there are no unobservable inputs effecting it's valuation as at June 30, 2023.

External valuers are involved for valuation of Level 3 valuation as described above. The Group management decides, after discussions with the Group's external valuers, which valuation techniques and inputs to use for each case.

Below is the reconciliation of fair value measurements categorised within level 3 of the fair value hierarchy.

	Stock Appreciation Rights	Borrowings - NCCCPS	Non-controlling interests liability
As at April 01, 2020	-	5,927.56	-
Charge to Restated Ind AS Summary Statement of Profit and Loss	-	13,612.43	-
As at March 31, 2021 (Standalone)	-	19,539.99	-
Charge to Restated Ind AS Summary Statement of Profit and Loss	20.15	-	-
Additions (Refer note 20)	-	-	579.00
Reclassification to equity (refer note 19)	-	(19,539.99)	10.79
As at March 31, 2022 (Consolidated)	20.15	-	589.79
Charge to Restated Ind AS Summary Statement of Profit and Loss	7.59	-	-
Accounted in equity (Refer note 39)	(27.74	) -	-
Paid during the period	-	-	-
As at June 30, 2022 (Consolidated)		-	589.79
As at April 01, 2022	20.15	-	589.79
Charge to Restated Ind AS Summary Statement of Profit and Loss	7.59	-	-
Accounted in equity (Refer note 39)	(27.74	) -	(331.87)
Paid during the year	-	-	(4.63)
As at March 31, 2023 (Consolidated)	-	-	253.29
Charge to Restated Ind AS Summary Statement of Profit and Loss	-	-	-
Accounted in equity (Refer note 39)	-	-	(23.20)
Paid during the period	-	-	-
As at June 30, 2023 (Consolidated)		-	230.09

The above statement should be read with Annexure V, Annexure VI and Annexure VII to the Restated Ind AS Summary Statements.

Annexure VI - Notes to Restated Ind AS Summary Statements (All amounts in Rs. million, except as otherwise stated)

## 42 Financial risk management

### **Objective and policies**

The Group's principal financial liabilities comprise of borrowings, lease obligation, trade and other payables. The main purpose of these financial liabilities is to finance the Group's operations. The Group's principal financial assets include security deposits, investments, trade and other receivables and cash and cash equivalents that is derived directly from its operations.

The Group's activities exposes it to market risk, credit risk and liquidity risk. The Group's senior management overseas the management of these risks. The senior management ensures that the Group's financial risk activities are governed by appropriate policies and procedures and that financials risks are identified, measured and managed in accordance with Group's policies and risk objectives. The Group reviews and agrees on policies for managing each of these risks which are summarised below:

#### a) Market risk

Market risk is the risk that the fair value of future cash flows of a financial instrument will fluctuate because of changes in market prices. Market risk comprises three types of risk: interest rate risk, currency risk and price risk. Financial instruments affected by market risk include investments, loans and borrowings, trade receivables, trade payables and lease liabilities.

#### i. Interest rate risk

Interest rate risk is the risk that the fair value or future cash flows of a financial instrument will fluctuate because of changes in market interest rates. As the Group does not have any floating interest rate borrowings or deposits, it is not exposed to interest rate risk.

#### ii. Foreign Currency risk

Foreign currency risk is the risk that the fair value or future cash flows of an exposure will fluctuate because of changes in foreign exchange rates. The Group's exchange risk arises from its foreign currency assets and liabilities. The Group's exposure to the risk of changes in foreign exchange rates arises on account of purchases from foreign countries and export sales. The Group has not taken any derivative instrument during the period / year and there is no derivative instrument outstanding as at the period / year end.

## Honasa Consumer Limited (formerly known as Honasa Consumer Private Limited) CIN: U74999DL2016PLC306016 Annexure VI - Notes to Restated Ind AS Summary Statements (All amounts in Rs. million, except as otherwise stated)

## 42 Financial risk management (continued)

The Group's exposure in foreign currency at the end of reporting period :

The Group's exposure in foreign currency		81		Consolida	ited				Standalo	ne
	As at June 30, 2	023	As at June 30, 2		As at March 31,		As at March 31,		As at March 31,	
Particulars	FC	Rs	FC	Rs	FC	Rs	FC	Rs	FC	Rs
AED										
Liability										
Trade payables	(0.14)	(3.13)	(0.02)	(0.35)	(0.15)	(3.29)	(0.01)	(0.47)	(1.21)	(24.14)
Assets										
Trade receivables	-	-	0.58	11.96	-	-	0.80	20.50	1.12	22.43
Advance to suppliers	-	-	-	-	-	-	-	-	0.04	0.80
Cash in hand	-	-	-	-	-	-	-	-	0.01	0.01
Net exposure on foreign currency	(0.1.0)	(2.12)			(0.4.5)	(2.40)			(0.0.0)	(0.00)
risk	(0.14)	(3.13)	0.56	11.61	(0.15)	(3.29)	0.79	20.03	(0.04)	(0.90)
EUR Liability										
Trade payables	(0.04)	(3.32)	(0.05)	(3.90)	(0.01)	(0.74)	-	-	-	-
	(0.04)	(3.32)	(0.05)	(3.90)	(0.01)	(0.74)	-	-	-	-
QAR Assets										
Trade receivables	0.88	19.18	-	-	0.42	9.40	-	-	-	-
	0.88	19.18	-	-	0.42	9.40	-	-	-	-
GBP Liability Trade payables	0.00	0.00	-	-	-	-	-	-	(0.03)	(0.27)
Assets										
Trade receivables	0.00	0.01	0.01	0.49	-	0.01	-	-	-	-
risk	0.00	0.01	0.01	0.49	-	0.01	-	-	(0.03)	(0.27)
USD Liability										
Trade Payables	(0.22)	(18.11)	(0.06)	(4.28)	(0.16)	(13.01)	-	-	(0.01)	(0.05)
Assets Trade receivables	0.10	7.98	0.39	30.13	0.23	18.95	0.26	19.42	0.22	16.12
Net exposure on foreign currency	(0.12)	(10.12)	0.33	25.85	0.23	5.94	0.26	19.42	0.22	16.07
risk	(0.12)	(10.12)	0.55	23.03	0.07	5.74	0.20	17.42	0.21	10.07

## 42 Financial risk management (continued)

	Consolidated							Standa	lone	
	As at	222	As a		As at		As		As	
	June 30, 2	023	June 30,	2022	March 31, 2023 March 31, 2022		1, 2022	March 31, 2021		
Particulars	FC	Rs	FC	Rs	FC	Rs	FC	Rs	FC	Rs
CAD										
Assets										
Trade receivables	0.05	2.75	-	-	0.01	0.87	-	-	-	
— Net exposure on foreign currency risk	0.05	2.75	-	_	0.01	0.87	-	-	_	

Sensitivity: (impacting profit/ loss before tax)			Impact on Restated Profit/(Loss) before tax					
			Consolidated					
		As at	As at	As at	As at	As at		
		June 30, 2023	June 30, 2022	March 31, 2023	March 31, 2022	March 31, 2021		
AED	Increases by 5%	(0.16)	0.58	(0.16)	1.00	(0.04)		
	Decreases by 5%	0.16	(0.58)	0.16	(1.00)	0.04		
EUR	Increases by 5%	(0.17)	(0.19)	(0.04)	-	-		
	Decreases by 5%	0.17	0.19	0.04	-	-		
QAR	Increases by 5%	0.96	-	0.47	-	-		
	Decreases by 5%	(0.96)	-	(0.47)	-	-		
GBP	Increases by 5%	0.00	0.02	-	-	(0.01)		
	Decreases by 5%	(0.00)	(0.02)	-	-	0.01		
USD	Increases by 5%	(0.51)	1.29	0.30	0.97	0.80		
	Decreases by 5%	0.51	(1.29)	(0.30)	(0.97)	(0.80)		
CAD	Increases by 5%	0.14	-	0.04	-	-		
	Decreases by 5%	(0.14)	-	(0.04)	-	-		

iii. Price risk

The Group invests surplus funds in liquid mutual funds. The Group is exposed to market price risk arising from uncertainties about future values of the investment. The Group manages the equity price risk through investing surplus funds in liquid mutual funds on a short term basis.

b) Credit risk

Credit risk is the risk that counter party will not meet its obligations under a financial instruments or customer contract leading to a financial loss. The Group is exposed to credit risk from its operating activities (primarily trade receivables) and from its investing activities (primarily deposits with banks). Further, other significant assets for the Group include security deposits for leased assets.

The Group monitors the exposure to credit risk on an ongoing basis through ageing analysis and historical collection experience. Outstanding customer receivables are regularly monitored by the senior management.

## 42 Financial risk management (continued)

The maximum credit risks is represented by the total carrying amount of these financial assets in the Restated Ind AS Summary Statement of Assets and Liabilities.

		Consolidated				
	As at As at As at As at		As at	As at		
	June 30, 2023	June 30, 2022	March 31, 2023	March 31, 2022	March 31, 2021	
Trade receivables (refer note (i) below)	1,385.58	708.80	1,277.04	727.86	338.43	
Cash and cash equivalents	110.08	244.51	82.55	337.45	97.59	
Bank balances other than cash and cash equivalents Other financial assets (refer note (ii) below)	659.62 1,289.87	639.20 1,261.97	598.02 1,054.85	539.40 892.48	109.95 65.09	

#### i) Trade receivables

Customer credit risk is managed by the Group subject to the Group's established policy, procedures and control relating to customer credit risk management. Outstanding customer receivables are regularly monitored. To manage this, the company periodically assesses the financial reliability of customers, taking into account the financial condition, current economic trends, and analysis of historical bad debts and ageing of trade receivable. The Group creates allowance for all trade receivables based on lifetime expected credit loss model (ECL). The maximum exposure to credit risk at the reporting date is the carrying value of each class of financial assets. The Group does not hold collateral as security.

The following table summarises the change in the loss allowance:

		Consolidated				
	For the three months period ended June 30, 2023	For the three months period ended June 30, 2022	For the year ended March 31, 2023	For the year ended March 31, 2022	For the year ended March 31, 2021	
Opening balance	56.54	16.34	16.34	5.02	2.04	
Add: Charge for the period / year	20.60	10.74	48.09	5.34	2.98	
Less: Utilization for the period/ year	(0.49)	-	(7.89)	-	-	
Arising on acquisition (Refer note - 44)		-	-	5.98	-	
Closing balance	76.65	27.08	56.54	16.34	5.02	

#### ii) Other financial assets

Other financial assets includes security deposits and deposits with banks. Cash and cash equivalents and interest receivable are placed with a reputable financial institution with high credit ratings and no history of default.

#### 3. Liquidity risk

Liquidity risk is the risk that the Group will encounter difficulty in meeting financial obligations due to shortage of funds. The Group's financing activities are managed centrally by maintaining an adequate level of cash and cash equivalents to finance the Group's operations. Typically the Group ensures that it has sufficient cash on demand to meet expected short term operational expenses. The Group manages its surplus funds centrally by placing them with reputable financial institution with high credit rating and no history of default.

The table below summarises the maturity profile of the Group's financial liabilities at the reporting date. The amounts are based on contractual undiscounted payments.

Particulars	On demand	Less than 1 year	1 to 5 years	More than 5 years	Total
As at June 30, 2023 (Consolidated)					
Borrowings	67.90	-	-	-	67.90
Lease liabilities	-	169.94	412.47	133.66	716.07
Trade payables	-	2,690.08	-	-	2,690.08
Other financial liabilities	-	282.96	-	-	282.96
	67.90	3,142.98	412.47	133.66	3,757.01
As at June 30, 2022 (Consolidated)					
Borrowings	59.24	-	-	-	59.24
Lease liabilities	-	101.75	423.83	263.21	788.79
Trade payables	-	2,183.72	-	-	2,183.72
Other financial liabilities	-	131.43	607.71	-	739.14
	59.24	2,416.90	1,031.54	263.21	3,770.89
As at March 31, 2023 (Consolidated)					
Borrowings	36.09	-	-	-	36.09
Lease liabilities	-	201.42	621.75	248.73	1,071.90
Trade payables	-	1,966.72	-	-	1,966.72
Other financial liabilities	-	373.33	-	-	373.33
	36.09	2,541.47	621.75	248.73	3,448.04
As at March 31, 2022 (Consolidated)					
Borrowings	35.86	-	-	-	35.86
Lease liabilities	-	98.81	393.18	238.40	730.39
Trade payables	-	1,703.52	-	-	1,703.52
Other financial liabilities		129.53	598.81	-	728.34
	35.86	1,931.86	991.99	238.40	3,198.11
As at March 31, 2021 (Standalone)					
Borrowings *	-	-	19,539.99	-	19,539.99
Lease liabilities	-	31.38	142.38	153.31	327.07
Trade payables	-	803.42	-	-	803.42
Other financial liabilities		45.13	-	-	45.13
		879.93	19,682.37	153.31	20,715.61

\* Represents NCCCPS.

The above statement should be read with Annexure V, Annexure VI and Annexure VII to the Restated Ind AS Summary Statements.

#### Honasa Consumer Limited (formerly known as Honasa Consumer Private Limited) CIN: U74999DL2016PLC306016 Annexure VI - Notes to Restated Ind AS Summary Statements

(All amounts in Rs. million, except as otherwise stated)

## 43 Capital management

For the purpose of the Group's capital management, capital includes issued equity capital, Non-Cumulative Compulsorily Convertible Preference Shares, securities premium, all other equity reserves attributable to the shareholders of the Group and borrowings. The primary objective of the Group's capital management is to maintain a strong capital base to ensure sustained growth in business and to maximize the shareholders value.

The Group manages its capital structure and makes adjustments in light of changes in economic conditions and the requirements of the financial covenants. To maintain or adjust the capital structure, the Group may adjust the dividend payment to shareholders, return capital to shareholders or issue new shares.

The Group monitors capital using a gearing ratio, which is net debt divided by total capital plus net debt. The group includes within net debt, interest bearing borrowings, trade and other payables, other financials liabilities, lease liabilities less cash and cash equivalents, bank balances other than cash and cash equivalents, fixed deposits and current investments.

		Consoli	dated		Standalone
Particulars	As at	As at	As at	As at	As at
	June 30, 2023	June 30, 2022	March 31, 2023	March 31, 2022	March 31, 2021
Borrowings*	67.90	59.24	36.09	35.86	-
Trade Payables	2,690.08	2,183.72	1,966.72	1,703.52	803.43
Other financial liability	282.96	739.14	373.33	728.34	45.13
Lease liability	611.53	706.89	885.81	560.43	203.31
Less : Cash and cash equivalents	(110.08)	(244.51)	(82.55)	(337.45)	(97.59)
Less : Bank balances other than cash and cash equivalents	(659.62)	(639.20)	(598.02)	(539.40)	(109.95)
Less: Fixed deposit with maturity of more than 12 months	(913.78)	(1,153.44)	(713.28)	(821.84)	(53.27)
Less: Current investments	(2,817.74)	(2,881.53)	(2,600.38)	(3,385.09)	(1,644.26)
Net adjusted debt (A)	(848.75)	(1,229.68)	(732.28)	(2,055.62)	(853.21)
Equity**	6,382.63	7,009.70	6,059.01	7,056.24	1,888.56
Total equity (B)	6,382.63	7,009.70	6,059.01	7,056.24	1,888.56
Total debt and equity (C)=(A)+(B)	5,533.88	5,780.02	5,326.73	5,000.62	1,035.35
Gearing ratio (A)/(C) ***	-	-	-	-	-

\* Excludes non-current borrowings on NCCCPS which are classified as liability from equity on transition to Ind AS. Refer note 19.

\*\* Includes NCCCPS amounting to Rs. 19,539.99 million as on March 31, 2021.

\*\*\* Disclosed as nil for period ended June 30, 2023 and June 30, 2022 and year ended March 31, 2023, March 31, 2022 and March 31, 2021 since the same is negative as the Group is funded majorly through own funds and equity investments.

In order to achieve this overall objective, the Group's capital management, amongst other things, aims to ensure that it meets terms and conditions attached to the interest-bearing loans and borrowings that define capital structure requirements.

No changes were made in the objectives, policies or processes for managing capital for the period ended June 30, 2023 and June 30, 2022 and year ended March 31, 2023, March 31, 2022 and March 31, 2021.

The above statement should be read with Annexure V, Annexure VI and Annexure VII to the Restated Ind AS Summary Statements.

Annexure VI - Notes to Restated Ind AS Summary Statements (All amounts in Rs. million, except as otherwise stated)

## 44 Business combinations and Business Acquisition

## Acquisitions during the year ended March 31, 2023

### A. Acquisition of Subsidiary - Fusion Cosmeceutics Private Limited

On April 06, 2022, the Holding Company acquired 65.49% of the voting shares of Fusion Cosmeceutics Private Limited ('Fusion'), a company based in India, with the strategic objective of acquiring the brand Dr.Sheth's. The Holding Company acquired this business for achieving inorganic growth through the brand Dr. Sheth's owned by Fusion, and hence the management concluded this transaction to be a business combination as per Ind AS 103.

### (i) The Group had conducted the fair valuation on the date of acquisition and accordingly have recognised the following assets and liabilities on the acquisition date: \_\_\_\_\_

	Purchase price
	allocated
Property, plant and equipment	0.15
Intangible assets	168.49
Cash and cash equivalents	2.06
Trade receivables	4.42
Inventories	10.18
Other assets	5.75
Total assets (a)	191.05
Trade payables	16.77
Borrowings	52.36
Provisions	2.94
Other liabilities	6.11
Total liabilities (b)	78.18
Net assets acquired (a-b)	112.87
(ii) Goodwill arising on acquisition:	
Particulars	Amount
Purchase consideration	141.23
Non-controlling Interest	127.12
Less: Carrying amount of net assets acquired	(112.87)
Goodwill arising on acquisition	155.48

(iii) Nature of consideration and terms of payment:

The fair value of purchase consideration is Rs. 141.23 million. The details are as follows:

### Nature of consideration and terms of payment

Cash consideration

On December 9, 2022, the Company further acquired balance 34.51% stake of 650,534 shares for a consideration of Rs.300 million in accordance with the share purchase agreement and hence the loss on acquisition of NCI has been adjusted in other equity as below:

Amount

141.23 141.23

Particulars	Amount
Non-Controlling Interest on acquisition	127.12
Less: Non-Controlling Interest loss for the period till the date of balance acquisition	(33.64)
Net Non-Controlling Interest as on the date	93.48
Consideration paid	300.00
Loss on acquisition of NCI	(206.52)

(iv) From the date of acquisition, Fusion contributed Rs. 270.54 million of revenue from operations and loss of Rs.153.01 million to consolidated profit/loss of the Group. The impact on the Group's revenue from operations and the consolidated profit before tax is not considered material if the combination had taken place at the beginning of year ended March 31, 2023 considering the acquisition date of April 06, 2022.

The goodwill of Rs.155.48 million comprises the fair value of expected synergies arising from acquisition. Goodwill is allocated entirely to the CGU of business owned under the brand 'Dr. Sheth's'. None of the goodwill and intangible assets recognized on business combination are deductible for income tax purposes.

### B. Incorporation of Subsidiary - Honasa Consumer General Trading L.L.C.

On June 23, 2022, the Holding Company incorporated Honasa Consumer General Trading L.L.C., a company based in UAE. The Holding company subscribed to the share capital and invested an amount of Rs. 2.34 million during FY 23.

Annexure VI - Notes to Restated Ind AS Summary Statements (All amounts in Rs. million, except as otherwise stated)

## 44 Business combinations and Business Acquisition (continued)

## Acquisitions during the year ended March 31, 2022

## C. Acquisition of Subsidiary - Just4Kids Services Private Limited

On December 24, 2021, the Holding Company acquired 74.32% of the voting shares of Just4Kids Services Private Limited, a company based in India, with the strategic objective of increasing the presence of "content to commerce" platforms. The company owns mymoney.com which is the largest platforms for nano influencers & momspresso.com which is one of India's largest women content platform. The Holding Company acquired this business to gain the synergies and the customers base of Just4Kids Services Private Limited, and hence the management concluded this transaction to be a business combination as per Ind AS 103.

### (i) The Group had conducted the fair valuation on the date of acquisition and accordingly have recognised the following assets and liabilities on the acquisition date:

	Purchase price allocated
Property, plant and equipment	0.30
Intangible assets	227.80
Cash and cash equivalents	31.18
Trade receivables	60.62
Investments	0.61
Other assets	18.43
Total assets (a)	338.94
Trade payables	12.76
Borrowings	52.27
Provisions	8.02
Other liabilities	45.61
	118.66
Deferred tax liability	57.33
Total liabilities (b)	175.99
Net assets acquired (a-b)	162.95
(ii) Goodwill arising on acquisition:	
Particulars	Amount
Purchase consideration	1,523.58
Less: Carrying amount of net assets acquired	(162.95)
Goodwill arising on acquisition	1,360.63
(iii) Nature of consideration and terms of payment:	
The fair value of purchase consideration is Rs 1,523.59 million. The details are as follows:	
Nature of consideration and terms of payment	Amount

Nature of consideration and terms of payment

Cash consideration	
Financial liability [refer note below]	

Note:

The obligation to acquire remaining stake in Just4Kids Services Private Limited has been recorded as financial liability amounting to Rs 579.00 million. The Group recorded transferred identifiable assets (tangible and intangible) basis a fair valuation. Consequent to this business acquisition, Just4kids Services Private Limited results were consolidated effective December 24, 2021. Pending acquisition of remaining stake, the Group has attributed the profit and each component of OCI (if any) to Non Controlling Interest, which is included in financial liability for future acquisition. This financial liability has been measured at the date of acquisition, basis a fair valuation report, in accordance with Ind AS 109. At the end of each reporting period, the non-controlling interests subject to put option is derecognised and the difference between the derecognised and present value of the redemption based on the valuation, which is recorded as a financial liability, is accounted for as an equity transaction.

944 58 579.00

1.523.58

Based on discussion of the Board of Directors during the year, the Holding company has entered into a non binding term sheet with NCI holders to acquire the remaining stake at net cash balance of Just4kids Services Private Limited as at the closing date, subsequent to the year ended March 31, 2023. Hence, the Group has accounted for the NCI liability as at June 30, 2023 and March 31, 2023 as equivalent to the estimated settlement and has reversed the NCI liability of Rs. 23.20 million for the period ended June 30, 2023 and Rs. 331.87 million for the year ended March 31, 2023 through retained earnings in respect of the Non-controlling interests liability.

(iv) From the date of acquisition, Just4Kids Services Private Limited contributed Rs 101.12 million of revenue and Rs 49.14 million to loss from continuing operations of the Group. If the combination had taken place at the beginning of year ended March 31, 2022, the Group's revenue would have been Rs 9,646.20 million and the profit before tax would have been Rs 153.76 million.

The goodwill of Rs 1,360.63 million comprises the fair value of expected synergies arising from acquisition. Goodwill is allocated entirely to the content development CGU. None of the goodwill and intangible assets recognized on business combination are deductible for income tax purposes.

Annexure VI - Notes to Restated Ind AS Summary Statements

(All amounts in Rs. million, except as otherwise stated)

## 44 Business combinations and Business Acquisition (continued)

## D. Acquisition of Subsidiary - Bhabani Blunt Hairdressing Private Limited and Acquisition of Business - Godrej Consumer Private Limited

On March 16, 2022, the Holding Company acquired 100% of the voting shares of Bhabani Blunt Hairdressing Private Limited, a company based in India, which is India's premier hair styling salon and academy ("Service Business"). The Holding Company acquired this business to have presence in salon market and develop adjacent product categories, and hence the management concluded this transaction to be a business combination as per Ind AS 103. Bhabani Blunt Hairdressing Private Limited has a subsidiary called B:Blunt-Spratt Hairdressing Private Limited.

The Holding Company had also entered into Business Transfer agreement with Godrej Consumer Private Limited on March 16, 2022 to acquire its "Product Business" under the brand name B-Blunt which constitutes a business together with acquisition of aforementioned service business.

(i) The Holding Company had conducted the fair valuation on the date of acquisition and accordingly have recognised the following assets and liabilities on the acquisition date:

	Purchase price allocated
Property, plant and equipment	26.03
Intangible assets	889.46
Right of use asset	115.07
Loans	12.97
Tax assets	16.57
Inventories	40.67
Advance to suppliers	15.53
Cash and cash equivalents	64.36
Trade receivables	2.95
Investments	0.10
Other assets	2.68
Deferred tax assets	14.10
Total assets (a)	1,200.49
Lease liabilities	119.54
Provisions	6.58
Trade payables	6.69
Other liabilities	60.94
	193.75
Deferred tax liability	11.98
Total liabilities (b)	205.73
Net assets acquired (a-b)	994.76
(ii) Goodwill arising on acquisition:	
Particulars	Amount
Purchase consideration	1,367.03
Less: Carrying amount of net assets acquired	(994.76)
Goodwill arising on acquisition	372.27
(iii) Nature of consideration and terms of payment:	
The fair value of purchase consideration is Rs 1,367.03 million. The details are as follows:	
Nature of consideration and terms of payment	Amount
Cash consideration	
- Service business	783.97
- Product business*	583.06
	1,367.03

(iv) From the date of acquisition upto March 31, 2022, Bhabani Blunt Hairdressing Private Limited and B:Blunt Spratt Hairdressing Private Limited contributed Rs. 15.97 million of revenue and Rs. 4.20 million to loss of the Group. If the combination had taken place at the beginning of year ended March 31, 2022, the Group's revenue would have been Rs. 9,655.23 million and the restated profit before tax would have been Rs. 166.40 million.

The goodwill of Rs. 372.27 million comprises the fair value of expected synergies arising from acquisition. Goodwill is allocated entirely to the CGU of business under the brand Bblunt. None of the goodwill and intangible assets recognized on business combination are deductible for income tax purposes. The intangible assets recognized pertaining to Product Business are tax deductible.

\*Consideration to the extent of Rs. 20.53 million which was outstanding as on March 31, 2022 has been settled during the year ended March 31, 2023.

## E. Incorporation of Subsidiary - PT Honasa Consumer Indonesia

On February 18, 2022, the Group incorporated PT Honasa Consumer Indonesia, a company based in Indonesia. The total cost incurred for incorporation amounts to Rs. 1.03 million. There are no other material transactions incurred during the period ended June 30, 2023, June 30, 2022 and for the year ended March 31, 2023 and March 31, 2022.

The above statement should be read with Annexure V, Annexure VI and Annexure VII to the Restated Ind AS Summary Statements.

#### Honasa Consumer Limited (formerly known as Honasa Consumer Private Limited) CIN: U74999DL2016PLC306016 Announcy VI Notes to Portoted Ind AS Summary Statements

Annexure VI - Notes to Restated Ind AS Summary Statements (All amounts in Rs. million, except as otherwise stated)

#### 45. Statutory Group Information

## As at June 30, 2023 (Consolidated)

Co		Relationship	Net Asset (Total assets minus total liabilities)		Share in profit or (loss)		Share in other comprehensive income or (loss)		Share in total comprehensive income or (loss)	
Name of the Entity in the Group	Incorporation	as at June 30, 2023	% of consolidated net assets	Amount	% of consolidated profit and loss	Amount	% of consolidated other comprehensive income	Amount	% of total comprehensive income	Amount
Parent										
Honasa Consumer Limited (formerly known as Honasa Consumer Private Limited)	India	-	103.38%	6,598.63	106.33%	276.03	84.00%	(2.96)	106.62%	273.07
Indian subsidiaries										
Fusion Cosmeceutics Private Limited	India	Subsidiary	(1.27)%	(80.94)	3.53%	9.18	1.90%	(0.07)	3.56%	9.11
Just4Kids Services Private Limited	India	Subsidiary	3.31%	211.14	(21.05)%	(54.66)	-	-	(21.34)%	(54.66)
Bhabani Blunt Hairdressing Private Limited	India	Subsidiary	2.47%	157.55	5.12%	13.30	9.60%	(0.34)	5.06%	12.96
B:Blunt Spratt Hairdressing Private Limited	India	Subsidiary	1.02%	64.96	3.99%	10.35	0.62%	(0.02)	4.03%	10.33
Foreign subsidiaries										
PT Honasa Consumer Indonesia	Indonesia	Subsidiary	-	-	-	-	-	-	-	-
Honasa Consumer General Trading L.L.C.	UAE	Subsidiary	(0.17)%	(10.78)	(1.62)%	(4.20)	3.79%	(0.13)	(1.69)%	(4.33)
Non controlling interests in all subsidiaries			-	-	4.80%	12.47	-	-	4.87%	12.47
Adjustment arising on consolidation			(8.74)%	(557.93)	(1.10)%	(2.85)	0.09%	(0.00)		(2.85)
TOTAL			100.00%	6,382.63	100.00%	259.62	100.00%	(3.52)	100.00%	256.10

### As at June 30, 2022 (Consolidated)

Name of the Entity in the Group	Country of Relationship		Net Asset (Total assets minus total liabilities)		Share in profit or (loss)		Share in other comprehensive income or (loss)		Share in total comprehensive income or (loss)	
Name of the Entry in the Oroup	Incorporation	June 30, 2022	% of consolidated net assets	Amount	% of consolidated profit and loss	Amount	% of consolidated other comprehensive income	Amount	% of total comprehensive income	Amount
Parent										
Honasa Consumer Limited (formerly known as Honasa Consumer Private Limited)	India	-	101.83%	7,138.22	67.35%	(62.61)	94.12%	0.16	67.30%	(62.45)
Indian subsidiaries										
Fusion Cosmeceutics Private Limited	India	Subsidiary	0.45%	31.49	33.64%	(31.27)	-	-	33.70%	(31.27)
Just4Kids Services Private Limited	India	Subsidiary	5.61%	393.20	54.27%	(50.45)	-	-	54.37%	(50.45)
Bhabani Blunt Hairdressing Private Limited	India	Subsidiary	2.24%	156.71	(9.07)%	8.43	-	-	(9.09)%	8.43
B:Blunt Spratt Hairdressing Private Limited	India	Subsidiary	0.62%	43.67	(10.25)%	9.53	-	-	(10.27)%	9.53
Foreign subsidiaries										
PT Honasa Consumer Indonesia	Indonesia	Subsidiary	-	-	-	-	-	-	-	-
Honasa Consumer General Trading L.L.C.	UAE	Subsidiary	-	-	-	-	-	-	-	-
Non controlling interests in all subsidiaries		-	(1.66)%	(116.33)	(23.99)%	22.30	-	-	(24.03)%	22.30
Adjustment arising on consolidation			(9.09)%	(637.26)	(11.95)%	11.11	5.88%	0.01	(11.98)%	11.12
TOTAL			100.00%	7,009.70	100.00%	(92.96)	100.00%	0.17	100.00%	(92.79)

#### Honasa Consumer Limited (formerly known as Honasa Consumer Private Limited) CIN: U74999DL2016PLC306016 Annexure VL > Notes to Restated Ind AS Summary Statements

Annexure VI - Notes to Restated Ind AS Summary Statements (All amounts in Rs. million, except as otherwise stated)

## 45. Statutory Group Information (Continued)

#### As at March 31, 2023 (Consolidated)

Name of the Entity in the Group	Country of Relationship		Net Asset (Total assets minus total liabilities)		Share in profit or (loss)		Share in other comprehensive income or (loss)		Share in total comprehensive income or (loss)	
	Incorporation	March 31, 2023	% of consolidated net assets	Amount	% of consolidated profit and loss	Amount	% of consolidated other comprehensive income	Amount	% of total comprehensive income	Amount
Parent										
Honasa Consumer Limited (formerly known as Honasa Consumer Private Limited)	India	-	103.46%	6,268.78	84.42%	(1205.56)	84.48%	2.34	84.42%	(1203.22)
Indian subsidiaries										
Fusion Cosmeceutics Private Limited	India	Subsidiary	(1.49)%	(90.04)	10.71%	(153.01)	8.66%	0.24	10.72%	(152.77)
Just4Kids Services Private Limited	India	Subsidiary	4.33%	262.47	14.71%	(210.09)	2.89%	0.08	14.73%	(210.01)
Bhabani Blunt Hairdressing Private Limited	India	Subsidiary	2.38%	143.97	0.61%	(8.73)	6.86%	0.19	0.60%	(8.54)
B:Blunt Spratt Hairdressing Private Limited	India	Subsidiary	0.90%	54.46	(1.39)%	19.83	17.69%	0.49	(1.43)%	20.32
Foreign subsidiaries										
PT Honasa Consumer Indonesia	Indonesia	Subsidiary	-	-	-	-	-	-	-	-
Honasa Consumer General Trading L.L.C.	UAE	Subsidiary	(0.11)%	(6.86)	0.61%	(8.66)	-	-	0.61%	(8.66)
Non controlling interests in all subsidiaries			-	-	(5.71)%	81.57	(0.72)%	(0.02)	(5.72)%	81.55
Adjustment arising on consolidation			(9.47)%	(573.77)	(3.96)%	56.56	(19.86)%	(0.55)	(3.93)%	56.01
TOTAL			100.00%	6,059.01	100.00%	(1428.09)	100.00%	2.77	100.00%	(1425.32)

#### As at March 31, 2022 (Consolidated)

	Country of Relationship		Net Asset (Total assets minus total liabilities)		Share in profit or (loss)		Share in other comprehensive income or (loss)		Share in total comprehensive income or (loss)	
Name of the Entity in the Group	Incorporation		% of consolidated net assets	Amount	% of consolidated profit and loss	Amount	% of consolidated other comprehensive income	Amount	% of total comprehensive income	Amount
Parent										
Honasa Consumer Limited (formerly known as Honasa Consumer Private Limited)	India	-	100.93 %	7,121.35	126.43 %	198.68	107.78%	1.11	126.30%	199.79
Indian subsidiaries										
Just4Kids Services Private Limited	India	Subsidiary	2.75 %	194.36	(31.30)%	(49.19)	4.37%	0.05	(31.06)%	(49.14)
Bhabani Blunt Hairdressing Private Limited	India	Subsidiary	2.08 %	146.87	(1.39)%	(2.18)	(0.68)%	(0.01)	(1.39)%	(2.19)
B:Blunt Spratt Hairdressing Private Limited	India	Subsidiary	0.48 %	34.14	(1.29)%	(2.02)	(11.26)%	(0.12)	(1.35)%	(2.14)
Foreign subsidiaries										
PT Honasa Consumer Indonesia	Indonesia	Subsidiary	-	-	-	-	-	-	-	-
Non controlling interests in all subsidiaries			-	-	8.09 %	12.72	(0.97)%	(0.01)	8.03%	12.71
Adjustment arising on consolidation			(6.24)%	(440.48)	(0.54)%	(0.86)	0.76 %	0.01	(0.53)%	(0.85)
TOTAL			100.00%	7,056.24	100.00%	157.15	100.00%	1.03	100.00%	158.18

The Company did not have any subsidiaries, joint venture or associates as at March 31, 2021.

The above statement should be read with Annexure V, Annexure VI and Annexure VII to the Restated Ind AS Summary Statements.

Annexure VI - Notes to Restated Ind AS Summary Statements (All amounts in Rs. million, except as otherwise stated)

## 46 Material partly-owned subsidiary

Financial information of subsidiaries that have material non-controlling interests is provided below:

## Proportion of equity interest held by non-controlling interests:

Name	Country of incorporation and operation	June 30, 2023	June 30, 2022	March 31, 2023	March 31, 2022	March 31, 2021
Fusion Cosmeceutics Private Limited	India	-	34.51%	-	-	-
Information regarding non-controlling interest:						
	-	June 30, 2023	June 30, 2022	March 31, 2023	March 31, 2022	March 31, 2021
Accumulated balances of material non-controlling interest:						
Fusion Cosmeceutics Private Limited		-	116.33	-	-	-
Restated Profit/(loss) allocated to material non-controlling interest:						
Fusion Cosmeceutics Private Limited		-	(10.79)	-	-	-

The summarised financial information of this subsidiary is provided below. This information is based on amounts before inter-company eliminations:

## Summarised Restated Ind AS Summary Statement of Profit and Loss for the period ended June 30, 2022:

	Fusion
	Cosmeceutics
	Private Limited
Revenue from operations	20.08
Other income	<u> </u>
Total income (I)	20.08
Purchase of traded goods	11.94
Changes in inventory of finished goods	(5.93)
Employee benefit expenses	4.33
Depreciation Expense	0.04
Finance Cost	0.10
Other expenses	22.48
Total expenses (II)	32.96
Profit/(loss) before tax (III=I-II)	(12.88)
Total tax expenses (IV)	18.39
Profit/(loss) (V=III-IV)	(31.27)
Total comprehensive income/(loss)	(31.27)
Attributable to non-controlling interests	(10.79)
Dividends paid to non-controlling interests	-

## Summarised Restated Ind AS Summary Statement of Assets and Liabilities as at June 30, 2022:

Summarised Restated ind AS Summary Statement of Assets and Liabilities as at june 50, 2022.	
	Fusion
	Cosmeceutics
	Private Limited
Inventories and cash and cash equivalents (current)	45.61
Trade receivables (current)	11.82
Other assets (current)	23.82
Property, plant and equipment (non-current)	0.27
Total (A)	81.52
Trade payables (current)	15.22
Other liabilities	34.81
Total (B)	50.03
Total equity(A-B)	31.49
Attributable to:	
Equity holders of parent	20.62
Non-controlling interest	10.87
Summarised Restated Ind AS Summary Statement of Cash Flows for the year ended June 30, 2022:	
	Fusion

	1 451011
	Cosmeceutics
	Private Limited
Operating	(234.51)
Investing	(1.59)
Financing	510.49
Net increase/(decrease) in cash and cash equivalents	274.39

The above statement should be read with Annexure V, Annexure VI and Annexure VII to the Restated Ind AS Summary Statements.

Annexure VI - Notes to Restated Ind AS Summary Statements (All amounts in Rs. million, except as otherwise stated)

#### (All amounts in As. million, except as other wise stated)

## 47 First time adoption of Ind AS ('FTA')

#### A. First time adoption

For periods up to and including the year ended March 31, 2021, the Group prepared its financial statements in accordance with accounting standards notified under section 133 of the Companies Act 2013, read together with paragraph 7 of the Companies (Accounts) Rules, 2014 (Previous GAAP- Indian GAAP).

The consolidated financial statements, for the year ended March 31, 2022, were the first statutory financial statements of the Group prepared in accordance with Ind AS. In preparing the first Ind AS financial statements, the Group's Ind AS opening balance sheet was prepared as at April 01, 2020, the Group's Statutory date of transition to Ind AS.

The Special purpose Ind AS standalone financial statements as at and for the year ended March 31, 2021 have been prepared after making suitable adjustments to the accounting heads from their Indian GAAP values following accounting policies and accounting policy choices (both mandatory exceptions and optional exemptions availed as per Ind AS 101) consistent with that used at the date of transition to Ind AS (April 01, 2020) and as per the presentation, accounting policies and grouping/classifications including revised Schedule III disclosures followed as at and for the six months period ended June 30, 2023 pursuant to the SEBI letter.

#### Note below explains exemptions availed by the Holding Company in restating its Previous GAAP financial statements and the GAAP adjustments which includes:

a) Reconciliation of Equity and Total Comprehensive Income for the year end March 31, 2021 with the Audited Indian GAAP financial statements for year end March 31, 2021 as presented in Statutory Ind AS financial statements for year end March 31, 2022.

#### B. Exemptions applied

Ind AS - 101 allows first-time adopters certain exemptions and certain optional exemptions from the retrospective application of certain requirements under Ind AS. The Group has applied the following exemptions and optional exemptions :

#### Deemed cost for Property, plant and equipment and intangible assets

Ind AS - 101 permits a first-time adopter to elect to continue with the carrying value for all its property, plant and equipment as recognised in the Consolidated financial statements as at the date of the transition to Ind AS, measured as per the Previous GAAP and use that as its deemed cost as at the date of transition. This exemption can also be used for intangible assets covered by Ind AS - 38 'Intangible assets'.

Accordingly the Group has elected to measure all its property, plant and equipment and intangible assets at their previous GAAP carrying value.

The Group has adopted Ind AS 116 based on modified retrospective approach, wherein the Present Value of remaining lease payment as on the date of transition is recognised as the lease liability and right-to-use asset is considered equal to the amount of lease liability.

#### C. Mandatory Exceptions

#### Classification and measurement of financial assets

Ind AS - 101 requires Group to assess classification and measurement of financial assets on the basis of facts and circumstances that exist at the date of transition to Ind AS. Further, the standard permits measurement of financial assets accounted at amortised cost based on facts and circumstances existing at the date of transition if retrospective application is impracticable. Accordingly, the Group has determined the classification of financial assets based on the facts and circumstances that exist on the date of transition.

#### Estimates

The Group estimates in accordance with Ind AS at the date of transition to Ind AS shall be consistent with the estimates made for the same date in accordance with previous GAAP (after adjustments to reflect any difference in accounting policies), unless there is an objective evidence that those estimates were in error.

Ind AS estimates as at April 01, 2020, are consistent with the estimates as at the same date made in conformity with previous GAAP. The Group made estimates for following items in accordance with Ind AS at the date of transition as these were not required under previous GAAP :

- Impairment of financial assets based on expected credit loss method (simplified approach).

# D. Reconciliation of total equity between previous GAAP and Ind AS

		Standalone
		As at
	Notes	March 31, 2021
Equity as reported under previous GAAP		1,820.48
Ind AS adjustments		
Fair value adjustments:		
Security deposits	a	0.25
Investments at FVTPL	b	102.09
Non-Cumulative Compulsorily Convertible Preference Shares (NCCCPS)	с	(19,539.99)
Share based payment	d	
Employee stock option outstanding reserve		4.08
Retained earnings (fair value impact)		(4.08)
Leases	e	(8.91)
Deferred tax impact on the aforesaid adjustments	g	(25.35)
Equity as per Ind AS		(17,651.43)

#### 2. Total comprehensive income reconciliation for the year ended March 31, 2021

		Standalone
	Notes	March 31, 2021
Profit/(loss) after tax as per previous GAAP		245.91
Ind AS adjustments		
Fair value adjustments:		
Security deposits	а	0.23
Investments at fair value through profit and loss account	b	77.75
Non-Cumulative Compulsorily Convertible Preference Shares (NCCCPS)	с	(13,612.43)
Share based payments expenses	d	0.70
Leases	e	(8.88)
Remeasurement of employee benefit obligation (net of tax)	f	(0.08)
Deferred tax impact on the aforesaid adjustments	g	(25.35)
Net Profit/(loss) after tax as per Ind AS		(13,322.15)
Other comprehensive income (net of tax)	f	0.08
Total comprehensive income/(loss) as per Ind AS		(13,322.07)

Annexure VI - Notes to Restated Ind AS Summary Statements (All amounts in Rs. million, except as otherwise stated)

### 47 FTA (continued)

Ne Ne Ne Ca Ca

3. Cash flow reconciliation for the year ended March 31, 2021

		Standalone			
	_	As per previous	Ind AS adjustments	As per Ind AS	
		GAAP	-		
let cash flows from operating activities	_	287.17	10.09	297.26	
let cash flows used in investing activities		(208.41)	2.35	(206.06)	
let cash flows used in financing activities		(0.33)	(12.44)	(12.77)	
ash and cash equivalents at the beginning of the year		19.16	-	19.16	
ash and cash equivalents at the end of the year	_	97.59	-	97.59	
	-				

### E Notes to reconciliations between previous GAAP and Ind AS

#### a) Security deposits

Under previous GAAP, interest free security deposits are recognised at their transaction value. Under Ind AS - 109, these deposits are initially recognised at fair value and subsequently measured at amortised cost at the end of each reporting period. Accordingly, the difference between transaction value and fair value of these deposits is recognised as Right-of-use assets and is amortised over the period of the lease term or agreement of deposit respectively. Further, interest is accrued on the present value of these security deposits. During the year ended March 31, 2021, the Group has adjusted Rs 0.23 million to profit and loss towards increase in fair value of security deposit.

### b) Investments

Under previous GAAP, the Group were carrying their current investments at the lower of carrying amount and face value. Under Ind AS, these investments are required to be measured at fair value. The resulting change in fair value is recognised in retained earnings at the date of transition i.e. April 01, 2020 and subsequently in the statement of profit and loss. The Group has recorded a fair market value adjustment during the year ended March 31, 2021 under other income of Rs 77.75 million on account of fair valuation of investments.

## c) NCCCPS

Under the previous GAAP, Non-cumulative compulsorily convertible preference shares (NCCCPS) issued to the investors were classified as equity and carried at transaction value. The terms of the instrument provided the holder an option to convert the instrument at any time and also a right to put back the instrument to the Group on non completion of an 'Initial Public Offering'. On such occurrence, the Group will be obliged to buyback NCCCPS at a price equal the fair value of equity shares at redemption. The instrument is assessed to be a financial liability with an embedded derivative liability in the form of settlement option. In the year March 31, 2021 the Group has accounted fair value loss of Rs. 13,612.43 million on account of fair valuation loss of NCCCPS.

#### d) Share based payment

Under Indian GAAP accounting for Employee Share-based Payments, the cost of equity-settled transactions is measured using the intrinsic value method. Under Ind AS 102, the cost of equity-settled transactions is determined by the fair value at the date when the grant is made based on Black Scholes valuation determined by independent valuer.

## e) Lease

Under previous GAAP, lessee classified a lease as an operating or a finance lease based on whether or not the lease transferred substantially all risk and rewards incidental to the ownership of an asset. Operating lease were expensed in the statement of profit and loss. Pursuant to application of Ind AS - 116, for operating leases other than those for which the Group has opted for short-term or low value exemption, the Group has recorded a right-of-use assets and lease liabilities. Right-of-use asset is amortised over the lease term or useful life of the leased assets whichever is lower and lease liabilities is subsequently measured at amortised cost and interest expense is recognised. As the Group has opted the modified retrospective approach (i.e., lease liabilities = ROU) and the lease liability is measured at present value of the remaining lease payments as at the date of transition. Accordingly on adoption of Ind AS - 116, on transition date there is no impact against retained earning and during the year ended March 31, 2021 the Group has recognised Rs 8.88 million in the Restated Statement of Profit and loss.

On adoption of Ind AS, the laptops taken on finance lease which were previously classified under Computers and peripherals asset class of Property, plant and equipment are derecognised and recorded under Right of use assets, as Ind AS 116 required the underlying assets on account of any lease including finance lease to be recognised as ROU.

## f) Remeasurement of defined benefit obligation

Under previous GAAP, actuarial gains and losses were recognised in the statement of profit and loss. Under Ind AS, the actuarial gains and losses form part of remeasurement of net defined benefit liability which is recognised in other comprehensive income in the respective periods.

#### g) Deferred Tax Liabilities

Indian GAAP requires deferred tax accounting using the income statement approach, which focuses on differences between taxable profits and accounting profits for the period. Ind-AS 12 requires entities to account for deferred taxes using the balance sheet approach, which focuses on temporary differences between the carrying amount of an asset or liability in the balance sheet and its tax base. The application of Ind-AS 12 approach has resulted in recognition of deferred tax on new temporary differences which was not required under Indian GAAP. In addition, the various transitional adjustments lead to temporary differences.

#### F) Material regrouping

Appropriate adjustments have been made in these Restated Ind AS Summary Statement, wherever required, by reclassification of the corresponding items of income, expenses, assets and liabilities, in order to bring them in line with the requirements of the Ind AS.

The above statement should be read with Annexure V, Annexure VI and Annexure VII to the Restated Ind AS Summary Statements.

Annexure VI - Notes to Restated Ind AS Summary Statements

(All amounts in Rs. million, except as otherwise stated)

## 48. Other statutory information

(i) The Group does not have any Benami property, where any proceeding has been initiated or pending against the Group for holding any Benami property.

 $(\mathrm{ii})$  The Group does not have any transactions with companies struck off.

(iii) The Group does not have any charges or satisfaction which is yet to be registered with the Registrar of Companies ("ROC") beyond the statutory period.

(iv) The Group has not traded or invested in Crypto currency or Virtual Currency.

(v) The Group has not advanced or loaned or invested funds to any other person(s) or entity(ies), including foreign entities (Intermediaries) with the understanding (whether recorded in writing or otherwise) that the Intermediary shall:

(a) directly or indirectly lend or invest in other persons or entities identified in any manner whatsoever by or on behalf of the company (Ultimate Beneficiaries) or (b) provide any guarantee, security or the like to or on behalf of the Ultimate Beneficiaries, except as disclosed below:

Name of the intermediary in which the	Year of funds	Amount of funds invested	Year in which funds	Amount of fund	Ultimate Beneficiary
funds are invested	invested	(In Rs. million)	are further invested	further invested by such	
			by Intermediaries to	Intermediaries to	
			Ultimate Beneficiaries	Ultimate Beneficiaries	
				(In Rs. million)	
Bhabani Blunt Hairdressing Private	2021-2022	89.97	2021-2022	89.97	Gauri Meghan Spratt, Shauna Mekhla
Limited					Spratt and Robert Spratt (Erstwhile
					shareholders of B:Blunt-Spratt
					Hairdressing Private Limited)

(vi) The Group has not received any fund from any person(s) or entity(ies), including foreign entities (Funding Party) with the understanding (whether recorded in writing or otherwise) that the Group shall:

(a) directly or indirectly lend or invest in other persons or entities identified in any manner whatsoever by or on behalf of the Funding Party (Ultimate Beneficiaries) or

(b) provide any guarantee, security or the like on behalf of the Ultimate Beneficiaries,

(vii) The Group has not entered into any such transaction which is not recorded in the books of accounts that has been surrendered or disclosed as income during the period in the tax assessments under the Income Tax Act, 1961 (such as, search or survey or any other relevant provisions of the Income Tax Act, 1961).

(viii) The Group is in compliance with number of layers of companies, as prescribed under clause (87) of Section 2 of the Act read with the Companies (Restriction on number of Layers) Rules, 2017.

49. The Code on Social Security, 2020 ('Code') relating to employee benefits during employment and post-employment benefits received Presidential assent in September 2020. The Code has been published in the Gazette of India. However, the date on which the Code will come into effect has not been notified and the final rules/interpretation have not yet been issued. The Group will assess the impact of the Code when it comes into effect and will record any related impact in the period the Code becomes effective.

## 50. Events after the reporting period

a) The Holding Company has acquired the remaining 22.81% stake in Just4Kids Services Private Limited on September 12, 2023 based on the Share Purchase Agreement entered on August 25, 2023 for a consideration of Rs. 230.08 million vide share purchase agreement dated August 31, 2023. The Holding Company previously signed a share purchase agreement dated December 22, 2021, where in Holding Company and the promoter shareholders of Just4Kids Service Private Limited had the obligation to purchase and sell the remaining shares of the existing shareholders at a pre-agreed valuation.

b) Pursuant to conversion of 13,213 Class-A to Class-F, 0.001% Non- Cumulative Compulsorily Convertible Preference Shares ("NCCCPS") in the conversion ratio of 1:12900, 17,04,47,700 equity shares having face value of Rs. 10/- have been allotted by Holding Company as on October 3, 2023.

51. Absolute amounts less than Rs.5,000 are appearing in the Restated Ind AS Summary Statements as "0.00" due to presentation in millions.

 As per our report of even date
 For S.R. Batliboi & Associates LLP
 For and on behalf of the Board of Directors of

 Chartered Accountants
 Honasa Consumer Limited (formerly known as Honasa Consumer Private Limited)

 ICAI firm registration number: 101049W/E300004
 For and on behalf of the Board of Directors of

per <b>Rajeev Kumar</b> Partner	Varun Alagh Director & Chief Executive Officer	Ghazal Alagh Director	Raman Preet Sohi Chief Financial Officer	Dhanraj Dagar Company Secretary
Membership no.: 213803	DIN: 07597289	DIN: 07608292		Membership no.: ACS33308
Place: Bengaluru	Place: Gurugram			

Place: Bengaluru Date: October 13, 2023 Place: Gurugram Date: October 13, 2023 (All amounts in Rs. million, except as otherwise stated)

Part A: Statement of restatement adjustments to Consolidated Audited Ind AS financials statements/Audited Special Purpose IndAS standalone financial statements

Reconciliation between audited total comprehensive income/(loss) and restated total comprehensive income/(loss)\*:

		Consolidated				
	For the three months period ended June 30, 2023	For the three months period ended June 30, 2022	For the year ended March 31, 2023	For the year ended March 31, 2022	For the year ended March 31, 2021	
A. Audited Total Comprehensive income/(loss)*	243.63	(115.09)	(1,506.87)	145.47	(13,322.07)	
B. Material restatement adjustments						
(i) Audit qualifications	-	-	-	-	-	
(ii) Other material adjustments	-	-	-	-	-	
Change in accounting policies	-	-	-	-	-	
Other adjustments	-	-	-	-	-	
Total (B)	-	-	-	-	-	
C. Restated total comprehensive income/(loss) (A+B)	243.63	(115.09)	(1,506.87)	145.47	(13,322.07)	

\*Amounts pertaining to audited total Comprehensive income/(loss) for the year ended March 31, 2021 are as per the Special purpose Ind AS standalone financial statements for the year ended March 31, 2021, which were prepared by the Group after taking into consideration the requirements of the SEBI letter. These Special purpose Ind AS standalone financial statements have been prepared as per the basis of preparation as discussed in Note 2.1 of Annexure V.

Reconciliation between audited total equity (including NCI) and restated total equity\*:

		Consolidated					
	As at	As at	As at	As at	As at		
Particulars	June 30, 2023	June 30, 2022	March 31, 2023	March 31, 2022	March 31, 2021		
A. Audited total equity (Refer Note (a) below)*	6,382.63	7,126.03	6,059.01	7,056.24	(17,651.43)		
B. Material restatement adjustments							
(i) Audit qualifications	-	-	-	-	-		
(ii) Other material adjustments	-	-	-	-	-		
Change in accounting policies	-	-	-	-	-		
Other adjustments	-	-	-	-	-		
Total (B)	-	-	-	-	-		
C. Total Equity as Restated Summary Statement of Assets and Liabilities (A+B)	6,382.63	7,126.03	6,059.01	7,056.24	(17,651.43)		

\* Amounts pertaining to audited equity as at March 31, 2021 are as per the Special Purpose Ind AS Standalone Financial Statements as at March 31, 2021, which was prepared by the Company, in response to SEBI Letter. These Special Purpose Ind AS standalone financials Statements have been prepared as per basis of preparation as discussed in Note 2.1 of Annexure V.

#### PART B: Non adjusting events

(a) Audit qualifications for the respective years, which do not require any adjustments in the Restated Ind AS summary statements are as follows:

There are no audit qualification in auditor's report for the period ended June 30, 2023 and June 30, 2022 and year ended March 31, 2023, March 31, 2022 and March 31, 2021.

(b) Emphasis of matters not requiring adjustments to Restated Ind AS summary statements:

#### Auditor's Report on Special Purpose Ind AS Standalone Financial Statements as at and for the year ended March 31, 2021

Emphasis of matter - Basis of preparation and restriction of use

We draw attention to Note 1.1 to the Special Purpose Ind AS standalone financial statements, which describes the basis of preparation of these special purpose Ind AS consolidated financial statements which states that these special purpose Ind AS consolidated financial statements have been prepared by the Company after taking into the consideration the requirements of Securities and Exchange Board of India ("SEBI") to Association of Investment Bankers of India, instructing lead managers to ensure that companies provide consolidated financial statements prepared in accordance with Indian Accounting Standards (Ind AS) for all the three years (hereinafter referred to as the "the SEBI e-mail"). Accordingly, the special purpose Ind AS consolidated financial statements may not be suitable for any other purpose and this report should not be used, referred to or distributed for any other purpose. We have no responsibility to update this report for events and circumstances occurring after the date of this report.

Our opinion is not modified in respect of this matter.

The above matters do not require adjustment to Restated Ind AS Summary Statements.

(c) Other audit qualifications included in the Annexure to the auditors' report issued under Companies (Auditor's Report) Order, 2016 (as amended) which do not require any adjustments in the Restated Ind AS summary statements are as follows:

#### For the year ended March 31, 2021

#### Clause vii(a) of CARO, 2016 Order

Undisputed statutory dues including provident fund, employees' state insurance, income-tax, duty of customs, goods and services tax, cess and other material statutory dues have generally been regularly deposited with the appropriate authorities though there have been slight delays in remittance of withholding taxes in few cases.

### PART C: Material Regroupings

There are no material re-groupings made in the audited Ind AS consolidated financials statements/Audited special purpose Ind AS financial statements on account of restatement to any of the period / year presented in these Restated Ind AS Summary Statements.

The above Statement should be read with the Annexure V and Annexure VI to the Restated Ind AS Summary Statement.

As per our report of even date
For S.R. Batliboi & Associates LLP
Chartered Accountants
ICAI firm registration number: 101049W/E300004

For and on behalf of the Board of Directors of

Honasa Consumer Limited (formerly known as Honasa Consumer Private Limited)

per Rajeev Kumar	Varun Alagh	Ghazal Alagh	Raman Preet Sohi	Dhanraj Dagar
	Director & Chief Executive	Director	Chief Financial Officer	Company Secretary
Partner	Officer			
Membership no.: 213803	DIN: 07597289	DIN: 07608292		Membership no.: ACS33308
Place: Bengaluru	Place: Gurugram			
Date: October 13, 2023	Date: October 13, 2023			

## **OTHER FINANCIAL INFORMATION**

The accounting ratios and other non-GAAP measures/ GAAP measures derived from our Restated Ind AS Summary Statements are given below:

(₹ in million unless otherwise stat								
SI. No	Particulars	As at and for the three	As at and for the three	As at and for the year ended	As at and for the year ended	As at and for the year ended		
		months period ended June 30,	months period ended June 30,	March 31, 2023	March 31, 2022	March 31, 2021		
		2023	2022					
1.	EPS (Equity shares, nominal value of ₹10 each) (Basic) <sup>^</sup>	0.85	(0.30)	(4.66)	0.53	(98.35)		
2.	EPS (Equity shares, nominal value of ₹10 each) (Diluted) <sup>^</sup>	0.83	(0.30)	(4.66)	0.52	(98.35)		
3.	RoNW*	4.07%	(1.33%)	(23.57)%	2.23%	-		
4.	NAV per share*	20.29	22.31	19.27	23.42	(61.80)		
5.	EBITDA*	293.10	(124.35)	227.64	114.59	(13,340.33)		
6.	Adjusted EBITDA*	349.89	(56.11)	509.14	302.49	313.64		
7.	Adjusted EBITDA margin (%) *	7.53%	(1.80)%	3.41%	3.21%	6.82%		
8.	Total expenses	4,431.44	3,305.89	15,016.11	9,419.06	17,967.10		
9.	Total non-current assets	3,329.01	5,147.96	3,359.77	4,329.63	272.99		
10.	Total liabilities	4,097.64	3,920.73	3,605.14	3,293.88	20,677.82		

\* Non-GAAP financial measure (also refer reconciliation tables included in below section)

Not annualised for June 30, 2023 and June 30, 2022

The ratios have been computed as under:

1. Basic and diluted earnings per equity share: Basic and diluted earnings per equity share are computed in accordance with Indian Accounting Standard 33 notified under the Companies (Indian Accounting Standards) Rules of 2015 (as amended).

2. Return on Net worth (%) = Restated profit/(loss) attributable to equity holders of the parent divided by total equity attributable to equity holders of the parent. Since net worth is negative for fiscal year ended March 31, 2021, RoNW is not derived here.

3. Weighted average number of shares outstanding during the period/year post conversion of NCCCPS and proposed issuance of equity shares against the outstanding options under ESOP schemes.

4. Net Asset Value per share represents net worth at the end of the year/period divided by the weighted average number of shares outstanding during the period/year post-conversion of NCCCPS and the proposed issuance of equity shares against the outstanding options under ESOP schemes.

5. Adjusted EBITDA is calculated as restated profit/loss for the period/year plus tax expense, finance cost, depreciation and amortization expenses, change in fair valuation of preference shares, share based payment expenses (equity settled), share based payment expense (cash settled) and exceptional items (impairment loss on goodwill and other intangible assets) less other income.

6. Adjusted EBITDA Margin is the percentage of Adjusted EBITDA divided by revenue from operations.

7. EBITDA is calculated as restated profit /(loss) for the period/year plus tax expense, finance cost, depreciation, amortization expenses and exceptional items (impairment loss on goodwill and other intangible assets) less other income.

In accordance with the SEBI ICDR Regulations, the audited standalone financial statements of our Company for Financial Year 2023 and BBlunt and Just4Kids for Financial Year 2023 and 2022 ("Audited Financial Statements") are available on our website at www.honasa.in/investors, in accordance with the applicable provisions in this regard under SEBI ICDR Regulations. Our Company is providing a link to this website solely to comply with the requirements specified in the SEBI ICDR Regulations. The Audited Financial Statements and the reports thereon do not constitute, (i) a part of this Red Herring Prospectus; or (ii) a prospectus, a statement in lieu of a prospectus, an offering circular, an offering memorandum, an advertisement, an offer or a solicitation of any offer or an offer document or recommendation or solicitation to purchase or sell any securities under the Companies Act, the SEBI ICDR Regulations, or any other applicable law in India or elsewhere. The Audited Financial Statements and the reports thereon should not be considered as part of information that any investor should consider subscribing for or purchase any securities of our Company and should not be relied upon or used as a basis for any investment decision. None of our Company or any of its advisors, nor BRLMs or the Selling Shareholder, nor any of their respective employees, directors, affiliates, agents or representatives accept any liability whatsoever for any loss, direct or indirect, arising from reliance placed on any information presented or contained in the Audited Financial Statements, or the opinions expressed therein.

## **Reconciliation of Non-GAAP measures**

Reconciliation for the following Non-GAAP financial measures included in this Red Herring Prospectus are set out below:

## **Reconciliation of Equity Share Capital to Net Worth**

					(in ₹ million)
	As at June 30,	As at June 30,	As at March 31,	As at March 31,	As at March 31,
	2023	2022	2023	2022	2021
Equity share capital (A)	1,363.36	1,360.46	1,363.36	0.13	0.13
Instruments entirely in the nature of equity (B)	17,929.36	17,929.36	17,929.36	17,929.36	-
Other equity (C)	(12,910.09)	(12,280.12)	(13,233.71)	(10,873.25)	(17,651.56)
Net worth (D=A+B+C)	6,382.63	7,009.70	6,059.01	7,056.24	(17,651.43)

# Reconciliation of Restated Profit/ (Loss) attributable to equity holders of the parent to RoNW

	As at and for	As at and for	As at and for	As at and for	As at and for		
	the three	the three	the year ended	the year ended	the year ended		
	months period	months period	March 31, 2023	March 31, 2022	March 31, 2021		
	ended June 30,	ended June 30,					
	2023	2022					
Restated Profit/(Loss) Attributable to Equity	259.62	(92.96)	(1,428.09)	157.15	(13,322.15)		
holders of the parent (A)							
Net Worth (B)	6,382.63	7,009.70	6,059.01	7,056.24	(17,651.43)		
Return on net worth (in %) (RoNW)	4.07%	(1.33%)	(23.57%)	2.23%	N.A.*		
(C=A/B)		· · · ·					
* Since net worth is negative for fiscal year end	ed March 31 2021 H	RoNW is not derived h	pere				

Since net worth is negative for fiscal year ended March 31, 2021, RoNW is not derived here

# Reconciliation of Equity attributable to the Equity holders of the parent to NAV per share

			(ii	n ₹ million except a	s otherwise stated)
	As at June 30, 2023	As at June 30, 2022	As at March 31, 2023	As at March 31, 2022	As at March 31, 2021
Equity attributable to equity holders of the parent (A)	6,382.63	7,009.70	6,059.01	7,056.24	(17,651.43)
Weighted average number of shares outstanding during the period/year post conversion of NCCCPS and proposed issuance of equity shares against the outstanding options under ESOP scheme (B)	314,502,074	314,223,454	314,447,560	301,281,878	285,612,922
Restated net asset value (NAV) per share (C=A/B) (in ₹)	20.29	22.31	19.27	23.42	(61.80)

## Reconciliation of Revenue from operations to Gross Profit and Gross Profit Margin

			(ir	n ₹ million except a	s otherwise stated)
	For the three months period ended June 30, 2023	For the three months period ended June 30, 2022	For the year ended March 31, 2023	For the year ended March 31, 2022	For the year ended March 31, 2021
Revenue from Operations (A)	4,644.87	3,122.45	14,927.48	9,434.65	4,599.90
Less: Purchases of traded goods (B)	1,618.94	1,225.22	5,024.23	3,047.68	1,607.77
Less: Increase in inventories of traded good (C)	(273.26)	(368.66)	(556.90)	(213.29)	(280.71)
Gross Profit (D=A-B-C)	3,299.19	2,265.89	10,460.15	6,600.26	3,272.84
Gross Profit Margin (in %) (E=D/A)	71.03%	72.57%	70.07%	69.96%	71.15%

# Reconciliation of Restated Profit/(Loss) to EBITDA and EBITDA Margin

			(in	₹ million except as	s otherwise stated)
	For the three months period ended June 30, 2023	For the three months period ended June 30, 2022	For the year ended March 31, 2023	For the year ended March 31, 2022	For the year ended March 31, 2021
Restated Profit/ (Loss) (A)	247.15	(115.26)	(1,509.66)	144.43	(13,322.15)
Add:					
Finance costs (B)	14.75	10.94	66.63	30.05	9.75
Total tax expenses (C)	92.38	(25.05)	99.26	79.96	76.06
Depreciation and amortization expenses (D)	64.92	48.15	249.64	68.95	17.12
Exceptional items					
Impairment loss on goodwill and other intangible assets (E)	-	-	1,546.97	-	-
Less:					
Other Income (F)	126.10	43.13	225.20	208.80	121.11
EBITDA (G=A+B+C+D+E-F)	293.10	(124.35)	227.64	114.59	(13,340.33)
Revenue from operations (H)	4,644.87	3,122.45	14,927.48	9,434.65	4,599.90
EBITDA margin (in %) (I=G/H)	6.31%	(3.98)%	1.52%	1.21%	(290.01)%

# Reconciliation of Restated Profit/(Loss) to Adjusted EBITDA and Adjusted EBITDA Margin

			(in	₹ million except as	otherwise stated)
	For the three months period ended June 30, 2023	For the three months period ended June 30, 2022	For the year ended March 31, 2023	For the year ended March 31, 2022	For the year ended March 31, 2021
Restated Profit/ (Loss) (A)	247.15	(115.26)	(1,509.66)	144.43	(13,322.15)
Add:					
Finance costs (B)	14.75	10.94	66.63	30.05	9.75
Total tax expenses (C)	92.38	(25.05)	99.26	79.96	76.06
Depreciation and amortization expenses (D)	64.92	48.15	249.64	68.95	17.12
Exceptional items					
Impairment loss on goodwill and other intangible assets (E)	-	-	1,546.97	-	-
Less:					
Other Income (F)	126.10	43.13	225.20	208.80	121.11
Add:					
Change in fair valuation of preference shares (G)	-	-	-	-	13,612.43
Share Based payments expenses (equity settled) (H)	56.79	60.65	273.91	167.75	41.54
Share based payments expenses (cash settled) (I)	-	7.59	7.59	20.15	-
Adjusted EBITDA (J=A+B+C+D+E-F +G+H+I)	349.89	(56.11)	509.14	302.49	313.64
Revenue from operations (K)	4,644.87	3,122.45	14,927.48	9,434.65	4,599.90
Adjusted EBITDA margin (in %) (L=J/K)	7.53%	(1.80)%	3.41%	3.21%	6.82%

# Reconciliation of Purchases of traded goods to COGS

					(in ₹ million)
	For the three months period ended June 30, 2023	For the three months period ended June 30, 2022	For the year ended March 31, 2023	For the year ended March 31, 2022	For the year ended March 31, 2021
Purchases of traded goods (A)	1,618.94	1,225.22	5,024.23	3,047.68	1,607.77
Increase in inventories of traded goods (B)	(273.26)	(368.66)	(556.90)	(213.29)	(280.71)
COGS (C=A+B)	1,345.68	856.56	4,467.33	2,834.39	1,327.06

# Invested capital in business (denoting capital efficiency)

					(in ₹ million)
Particulars	As at June 30,	As at June 30,	As at March 31,	As at March 31,	As at March 31,
	2023	2022	2023	2022	2021
Business assets					
Property, plant and equipment (A)	131.77	53.96	134.25	43.71	11.26
Capital work in progress (B)	-	0.90	-	-	-
Software (C)	14.48	39.68	15.52	22.10	-
Right-of-use assets (D)	579.52	670.39	825.91	532.14	199.60
Intangible assets under development (E)	-	-	-	18.83	-
Security deposits (F)	85.98	32.59	64.59	22.91	7.34
Interest accrued (G)	14.30	21.65	12.13	1.41	-
Income tax assets (net) (H)	37.66	48.18	40.87	48.61	1.52
Other non-current assets (I)	1.20	3.18	4.27	-	-
Inventories (J)	1,413.57	1,017.58	1,139.27	658.52	413.47
Trade receivables (K)	1,385.58	708.80	1,277.04	727.86	338.43
Other financial assets (L)	275.81	54.29	264.85	46.32	4.48
Other current assets (M)	488.86	352.89	342.27	325.85	145.22
Total Business assets	4,428.73	3,004.09	4,120.97	2,448.26	1,121.32
N=(A+B+C+D+E+F+G+H+I+J+K+L+					
<b>M</b> )					
Less:					
<b>Business Liabilities</b>					
Lease liabilities (O)	470.22	623.36	739.38	497.96	185.88
Other financial liabilities (P)	-	607.71	-	598.81	-
Provisions (Q)	59.47	43.89	60.61	35.54	9.55

					(in ₹ million)
Particulars	As at June 30,	As at June 30, 2022	As at March 31, 2023	As at March 31, 2022	As at March 31, 2021
	2023				
Deferred tax liabilities (net) (R)	26.87	56.55	14.10	85.60	14.20
Unsecured loans (S)	-	5.80	-	2.29	-
Lease liabilities (T)	141.31	83.53	146.43	62.47	17.43
Total outstanding due of micro enterprises	110.83	106.34	86.59	34.99	121.27
and small enterprises (U)					
Total outstanding due of creditors other	2,579.25	2,077.38	1,880.13	1,668.53	682.15
than micro enterprises and small					
enterprises (V)					
Other financial liabilities (W)	282.96	131.43	373.33	129.53	45.13
Provisions (X)	50.29	28.47	40.34	23.89	9.46
Other current liabilities (Y)	253.50	101.34	188.76	120.70	52.76
Income tax liability (net) (Z)	55.04	1.49	39.38	-	-
Total business liabilities	4,029.74	3867.29	3,569.05	3,260.31	1,137.83
AA=(O+P+Q+R+S+T+U+V+W+X+Y+Z					
)					
Invested capital in business AB= (N-AA)	398.99	(863.20)	551.92	(812.05)	(16.51)

## **Working Capital Days**

					(in ₹ million)
Working Capital	As at and for the three months period ended June 30, 2023	As at and for the three months period ended June 30, 2022	As at and for the year ended March 31, 2023	As at and for the year ended March 31, 2022	As at and for the year ended March 31, 2021
Current Assets					
Trade receivables (A)	1,385.58	708.80	1,277.04	727.86	338.43
Inventories (B)	1,413.57	1,017.58	1,139.27	658.52	413.47
Other current assets (C)	488.86	352.89	342.27	325.85	145.22
Current Liabilities					
Borrowings (D)	67.90	59.24	36.09	35.86	-
Trade payables (E)	2,690.08	2,183.72	1,966.72	1703.52	803.42
Provisions (F)	50.29	28.47	40.34	23.89	9.46
Income tax liability (net) (G)	55.04	1.49	39.38	-	-
Current Lease liabilities (H)	141.31	83.53	146.43	62.47	17.43
Other financial liabilities (I)	282.96	131.43	373.33	129.53	45.13
Other current liabilities (J)	253.50	101.34	188.76	120.70	52.76
Net Working Capital (K= A+B+C-D-E- F-G-H-I-J)	(253.07)	(509.95)	(32.47)	(363.74)	(31.08)
Revenue from operations (L)	4,644.87	3,122.45	14,927.48	9,434.65	4,599.90
Number of days for the period/year (M)	91.00	91.00	365.00	365.00	365.00
Working Capital Days (in number of days) (N=K/(L/M)	(5.00)	(15.00)	(1.00)	(14.00)	(2.00)

# **RELATED PARTY TRANSACTIONS**

For details of the related party transactions, as per the requirements under applicable Accounting Standards, *i.e.*, Ind AS 24 - Related Party Disclosures, read with the SEBI ICDR Regulations for the three months period ended June 30, 2023 and June 30, 2022 and the Fiscals ended March 31, 2023, March 31, 2022 and March 31, 2021 and as reported in the Restated Ind AS Summary Statements, see "*Restated Ind AS Summary Statements – Annexure VI – Notes to Restated Ind AS Summary Statements - Note 34*" on page 279.

# CERTAIN FINANCIAL INFORMATION OF OUR SUBSIDIARIES:

(i) BBlunt

*(in ₹ million, except per share data)* 

Particulars	As at and for the three months period ended June 30, 2023	three months	As at and for the Financial Year ended March 31, 2023	Financial Year	Financial Year
Equity share capital	0.24	0.24	0.24	0.24	NA
Net Worth	157.55	156.71	143.97	146.87	NA
Revenue from operations	45.58	54.96	195.81	10.67	NA
Restated profit/ (loss)	13.30	8.43	(8.73)	(2.18)	NA

Particulars	As at and for the three months period ended	three months period ended	As at and for the Financial Year ended March 31,	Financial Year	Financial Year
	June 30, 2023	June 30, 2022	2023	2022	2021*
Restated earnings/ (loss) per Equity Share*					
- Basic per Equity Share with a nominal value of ₹10 (in ₹)	565.37	358.45	(484.43)	(121.14)	NA
<ul> <li>Diluted per Equity Share with a nominal value of ₹10 each (in ₹)</li> </ul>	565.37	358.45	(484.43)	(121.14)	NA
NAV per share (in ₹)	6,698.12	6,662.44	6,120.92	6,243.91	NA
Current liabilities – Financial liabilities – borrowings (A)	Nil	Nil	Nil	Nil	NA
Non-current liabilities – Financial liabilities – borrowings <b>(B)</b>	16	Nil	9.5	Nil	NA
Equity share capital	16	Nil	9.5	Nil	NA

\* BBlunt was acquired on March 16, 2022

\$ This does not include the performance for the business of BBlunt products, which is included in the standalone financials of our Company.

#### (ii) Just4Kids

*(in ₹ million, except per share data)* 

Equity share capital $0.59$ $0.59$ $0.59$ $0.59$ Net Worth $211.20$ $393.20$ $262.47$ $194.35$ Revenue from operations $39.09$ $94.48$ $404.43$ $101.12$ Restated profit/ (loss) $(54.66)$ $(50.45)$ $(210.09)$ $(49.19)$ Restated earnings/ (loss) per Equity Share *	Particulars	As at and for the three months period ended June 30, 2023	As at and for the three months period ended June 30, 2022	Financial Year	As at and for the Financial Year ended March 31, 2022	As at and for the Financial Year ended March 31, 2021*
Revenue from operations       39.09       94.48       404.43       101.12         Restated profit/ (loss)       (54.66)       (50.45)       (210.09)       (49.19)         Restated earnings/ (loss) per Equity Share*       -       Basic per Equity Share (926.54)       (860.34)       (3,582.67)       (838.84)         - Basic per Equity Share with a nominal value of ₹10 (in ₹)       -       (860.34)       (3,582.67)       (838.84)         - Diluted per Equity Share with a nominal value of ₹10 each (in ₹)       .       .       .       .         NAV per share (in ₹)       3,579.84       6,705.26       4,475.91       3,314.30         Current liabilities - Financial liabilities - borrowings (A)       Nil       Nil       Nil       Nil         Non-current       liabilities -       Nil       Nil       Nil       Nil	Equity share capital	0.59	0.59	0.59	0.59	NA
Restated profit/ (loss)(54.66)(50.45)(210.09)(49.19)Restated earnings/ (loss) per Equity Share*Basic per Equity Share with a nominal value of $₹10 (in ₹)$ (926.54)(860.34)(3,582.67)(838.84)- Diluted per Equity Share with a nominal value of $₹10 each (in ₹)$ (926.54)(860.34)(3,582.67)(838.84)NAV per share (in ₹)3,579.846,705.264,475.913,314.30Current liabilities - Financial liabilities - borrowings (A)NilNilNilNilNon-current Financial liabilities -NilNilNilNil	Net Worth	211.20	393.20	262.47	194.35	NA
Restated earnings/ (loss) per Equity Share*(loss) per Equity Share (loss) per (loss) per Equity Share with a nominal value of $₹10 (in ₹)$ (loss) per (loss)(loss) per (loss)- Diluted per Equity Share with a nominal value of $₹10 each (in ₹)$ (loss)(loss)(loss)(loss)- Diluted per Equity Share with a nominal value of $₹10 each (in ₹)$ (loss)(loss)(loss)(loss)NAV per share (in ₹)3,579.846,705.264,475.913,314.30Current liabilities - Financial liabilities - borrowings (A)NilS5.73Nil35.86Non-current Financial 	Revenue from operations	39.09	94.48	404.43	101.12	NA
Equity Share*- Basic per Equity Share with a nominal value of $₹10 (in ₹)$ (926.54)(860.34)(3,582.67)(838.84)- Diluted per Equity Share with a nominal value of $₹10 each (in ₹)$ (926.54)(860.34)(3,582.67)(838.84)NAV per share (in ₹)3,579.846,705.264,475.913,314.30Current liabilities - Financial liabilities - borrowings (A)Nil55.73Nil35.86Non-current Financial liabilities -NilNilNilNil	Restated profit/ (loss)	(54.66)	(50.45)	(210.09)	(49.19)	NA
with a nominal value of $₹10 (in ₹)$ (926.54)(860.34)(3,582.67)(838.84)- Diluted per Equity Share with a nominal value of $₹10$ each (in ₹)(926.54)(860.34)(3,582.67)(838.84)NAV per share (in ₹)3,579.846,705.264,475.913,314.30Current liabilities - Financial liabilities - borrowings (A)Nil55.73Nil35.86Non-current Financial liabilities -NilNilNilNil						
with a nominal value of $\gtrless 10$ each (in $\gtrless$ )3,579.846,705.264,475.913,314.30NAV per share (in $\gtrless$ )3,579.846,705.264,475.913,314.30Current liabilities - Financial liabilities - borrowings (A)Nil55.73Nil35.86Non-current Financial liabilities -NilNilNilNil	with a nominal value of	(926.54)	(860.34)	(3,582.67)	(838.84)	NA
Current liabilities - FinancialNil55.73Nil35.86liabilities - borrowings (A)NilNilNilNilNon-currentliabilities -NilNilNilFinancialliabilities -NilNilNil	with a nominal value of	(926.54)	(860.34)	(3,582.67)	(838.84)	NA
liabilities - borrowings (A)     Non-current     Nil     Nil       Non-current     liabilities     -     Nil     Nil       Financial     liabilities     -     -     -	NAV per share (in ₹)	3,579.84	6,705.26	4,475.91	3,314.30	NA
Financial liabilities -		Nil	55.73	Nil	35.86	NA
borrowings (B)	Non-current liabilities -	Nil	Nil	Nil	Nil	NA
Total borrowings (A+B)Nil55.73Nil35.86	Total borrowings (A+B)	Nil	55.73	Nil	35.86	NA

#### (iii) Fusion

(in ₹ million, except per share data)

Particulars	As at and for the three months period ended	As at and for the three months period ended	As at and for the Financial Year ended March 31,	As at and for the Financial Year ended March 31,	Financial Year
	June 30, 2023	June 30, 2022	2023	2022*	2021*
Equity share capital	10.00	10.00	10.00	NA	NA
Net Worth	(80.94)	31.49	(90.04)	NA	NA
Revenue from operations	250.91	20.08	270.54	NA	NA
Restated profit/ (loss)	9.18	(31.27)	(153.06)	NA	NA
Restated earnings/ (loss) per Equity Share*					
<ul> <li>Basic per Equity Share with a nominal value of ₹10 (in ₹)</li> </ul>		(31.27)	(152.80)	NA	NA

Particulars	As at and for the three months period ended June 30, 2023	As at and for the three months period ended June 30, 2022	As at and for the Financial Year ended March 31, 2023	<b>Financial Year</b>	Financial Year
- Diluted per Equity Share with a nominal value of		(31.27)	(152.80)	NA	NA
₹10 each (in ₹) NAV per share (in ₹)	(80.93)	31.49	(90.04)	NA	NA
Current liabilities - Financial liabilities - borrowings (A)	Nil	3.51	Nil	NA	NA
Non-current liabilities - Financial liabilities - borrowings ( <b>B</b> )	75.48	Nil	80.00	NA	NA
Total borrowings (A+B)	75.48	3.51	80.00	NA	NA

Fusion was acquired on April 6, 2022 \*

#### **B:Blunt Spratt** (iv)

*(in ₹ million, except per share data)* 

-	period ended June 30, 2023 11.00 64.96 42.91 10.35	period ended June 30, 2022 11.00 43.67 33.75 9.53	ended March 31, 2023 11.00 54.46 145.30 19.83	ended March 31, 2022 11.00 34.14 5.51 (2.04)	ended March 31, 2021* NA NA NA NA
Net Worth         Revenue from operations         Restated profit/ (loss)         Restated earnings/ (loss) per	64.96 42.91 10.35	43.67 33.75	54.46 145.30	34.14 5.51	NA NA
Revenue from operations           Restated profit/ (loss)           Restated earnings/ (loss) per	42.91 10.35	33.75	145.30	5.51	NA
Restated profit/ (loss) Restated earnings/ (loss) per	10.35				
Restated earnings/ (loss) per		9.53	19.83	(2.04)	NA
<ul> <li>Basic per Equity Share with a nominal value of ₹10 (in ₹)</li> </ul>	94.09	86.62	180.25	18.53	NA
<ul> <li>Diluted per Equity Share with a nominal value of ₹10 each (in ₹)</li> </ul>	94.09	86.62	180.25	18.53	NA
NAV per share (in ₹)	590.52	397.02	495.08	310.40	NA
Current liabilities - Financial liabilities - borrowings (A)	Nil	Nil	Nil	Nil	NA
Non-current liabilities - Financial liabilities - borrowings ( <b>B</b> )	Nil	Nil	Nil	Nil	NA
Total borrowings (A+B)	Nil	Nil	Nil	Nil	NA

#### Honasa Consumer General Trading LLC (Dubai) (v)

# (in ₹ million, except per share data)

Particulars	As at and for the three months period ended June 30, 2023	As at and for the three months period ended June 30, 2022*	As at and for the Financial Year ended March 31, 2023	As at and for the Financial Year ended March 31, 2022*	As at and for the Financial Year ended March 31, 2021*
Equity share capital	2.34	NA	2.34	NA	NA
Net Worth	(10.69)	NA	(6.87)	NA	NA
Revenue from operations	5.01	NA	Nil	NA	NA
Restated profit/ (loss)	(3.81)	NA	(8.67)	NA	NA
Restated earnings/ (loss) per Equity Share*					
- Basic per Equity Share with a nominal value of ₹10 (in ₹)		NA	(7,711.68)	NA	NA
- Diluted per Equity Share with a nominal value of ₹10 each (in ₹)	(4,016.94)	NA	(7,711.68)	NA	NA
NAV per share (in ₹)	-	NA	-	NA	NA
Current liabilities - Financial liabilities - borrowings (A)	Nil	NA	Nil	NA	NA
Non-current liabilities - Financial liabilities -	25.00	NA	25.00	NA	NA

Particulars	As at and for the three months period ended June 30, 2023	As at and for the three months period ended June 30, 2022*	As at and for the Financial Year ended March 31, 2023	As at and for the Financial Year ended March 31, 2022*	As at and for the Financial Year ended March 31, 2021*
borrowings (B)					
Total borrowings (A+B)	25.00	NA	25.00	NA	NA
* Honasa Consumer General Trading LLC (Dubai) was incorporated on June 23, 2022					

Honasa Consumer General Trading LLC (Dubai) was incorporated on June 23, 2022

#### (vi) PT. Honasa Consumer Indonesia

(in ₹ million, except per share data)

Particulars	three months	As at and for the three months	Financial Year	Financial Year	Financial Year
	period ended June 30, 2023	period ended June 30, 2022*	ended March 31, 2023	ended March 31, 2022*	ended March 31, 2021*
Equity share capital	Nil	NA	Nil	NA	NA
Net Worth	Nil	NA	Nil	NA	NA
Revenue from operations	Nil	NA	Nil	NA	NA
Restated profit/ (loss)	Nil	NA	Nil	NA	NA
Restated earnings/ (loss) per Equity Share*					
<ul> <li>Basic per Equity Share with a nominal value of ₹10 (in ₹)</li> </ul>		NA	Nil	NA	NA
<ul> <li>Diluted per Equity Share with a nominal value of ₹10 each (in ₹)</li> </ul>		NA	Nil	NA	NA
NAV per share (in ₹)	Nil	NA	Nil	NA	NA
Current liabilities - Financial liabilities - borrowings (A)	Nil	NA	Nil	NA	NA
Non-current liabilities - Financial liabilities - borrowings <b>(B)</b>	Nil	NA	Nil	NA	NA
Total borrowings (A+B)	Nil	NA	Nil	NA	NA
* PT. Honasa Consumer Indonesia was incorporated on February 18, 2022.					

# FINANCIAL INDEBTEDNESS

Our Board is empowered to borrow money in accordance with Section 179 and Section 180 of the Companies Act and our Articles of Association.

As on the date of this Red Herring Prospectus, our Company does not have any outstanding loan amounts, except bank guarantees. Further, as on the date of this Red Herring Prospectus, some of our Subsidiaries have certain borrowings including working capital overdraft limits and bank guarantees.

A summary of the borrowings of our Company and Subsidiaries is set forth in the table below:

Category of borrowing	Sanctioned Amount as on August 31, 2023 (₹ in million)*	Interest accrued as on August 31, 2023*	Outstanding amount as on August 31, 2023 (₹ in million)*
Company			
Secured			
Fund Based facilities			
Overdraft Facilities	223.50	Nil	Nil
Credit Card Facilities	15.00	Nil	0.81
Non-Fund based facilities			
Bank Guarantee^	315.26	Nil	218.75
Foreign Bills Discounting Facility	100.00	Nil	Nil
Total	653.76	Nil	219.56
Subsidiaries			
Secured			
Fund Based Facilities	Nil	Nil	Nil
Non-Fund Based Facilities	Nil	Nil	Nil
Total	Nil	Nil	Nil

\* As certified by B.B. & Associates, Chartered Accountants, pursuant to the certificate dated October 13, 2023.

^ Includes overdraft of ₹ 20 million which is sublimit and interchangeable to bank guarantee of ₹ 250 million.

## Principal terms of our outstanding borrowings ("Borrowings"):

- 1. *Tenor:* The tenor of our Borrowings is generally a period of 12 months, subject to renewal.
- 2. *Interest*: The interest rate charged by the lenders for our Borrowings typically ranges from 0.50% to 0.75% over and above the interest rate of fixed deposit.
- 3. *Penal Rate*: The lenders reserve the right to levy penal interest rate at 2% to 3% p.a. in the event of delay in service of interest or repayment of principal, unsatisfactory conduct of account, non-routing of adequate share of business for business, non-adherence to any covenants, decline in financial/ business performance, delay in submission of papers/ creation of charge or any other event it may deem fit.
- 4. *Right on Default*: The lender is entitled to disclose to the Reserve Bank of India or to any other third person, on it being called upon to do so, the name/ identity of the Borrower and the fact of it having committed an act of default.
- 5. *Undertaking*: We are required to take the prior approval of the lender or intimate the lender before carrying out the activities, including, among others, as set out below:
  - (a) Issuing a no objection certificate before raising any exposure from bank/ financial institution;
  - (b) Undertaking from our Company that they will not change the shareholding without due permission from the lender.
  - (c) Undertaking or permitting any reorganization, amalgamation, reconstruction, takeover or any other scheme of compromise or arrangement, nor amend any provision of major constitutive documents in such a manner that may adversely affect the lender's right under the facilities.

The details provided above are indicative and there may be additional terms, conditions and requirements under the various outstanding borrowing arrangements of our Company and Subsidiaries. For risks in relation to additional financing which we may be required to avail, see "*Risk Factors – We may require additional financing in the form of debt or equity to meet our business requirements.*", on page 60.

# CAPITALISATION STATEMENT

The following table sets forth our Company's capitalization as at June 30, 2023, on the basis of amounts derived from our Restated Ind AS Summary Statements, and as adjusted for the Offer. This table should be read in conjunction with the sections titled "*Risk Factors*", "*Restated Ind AS Summary Statements*" and "*Management's Discussion and Analysis of Financial Condition and Results of Operations*", on pages 36, 220 and 319, respectively.

		(₹ in million)
Particulars	Pre-Offer as at June 30, 2023	As adjusted for the proposed Offer <sup>(1)</sup>
Current liabilities - financial liabilities – borrowings (A)	67.90	[•]
Non-current liabilities - financial liabilities - borrowings	-	[•]
(B)		
Total borrowings (A+B=C)	67.90	[•]
Equity Share capital	1,363.36	[•]
Instruments entirely in the nature of equity	17,929.36	[•]
Other equity	(12,910.09)	[•]
Non-controlling interest	-	[•]
Total equity (D)	6,382.63	
Capitalisation (C+D)	6,450.53	
Ratio: Non- Current borrowings/ total equity	-	[•]

(1) The corresponding post Offer capitalization data is not determinable at this stage pending the completion of the book building process and hence have not been furnished. To be updated upon finalization of the Offer Price.

(2) Pursuant to conversion of 13,213 Class-A to Class-F, 0.001% Non- Cumulative Compulsorily Convertible Preference Shares ("NCCCPS") in the conversion ratio of 1:12900, 17,04,47,700 Equity Shares having face value of ₹10/- have been allotted by our Company as on October 3, 2023.

## MANAGEMENT'S DISCUSSION AND ANALYSIS OF FINANCIAL CONDITION AND RESULTS OF OPERATIONS

You should read the following discussion in conjunction with the Restated Ind AS Summary Statements. The Restated Ind AS Summary Statements has been prepared by the management as required under the SEBI ICDR Regulations read with the ICAI Guidance Note. For more information, see "Risk Factors — External Risk Factors — Risks Related to India — Significant differences exist between the Indian Accounting Standards (Ind AS) used to prepare our financial information and other accounting principles, such as the United States Generally Accepted Accounting Principles (U.S. GAAP) and the International Financial Reporting Standards (IFRS), which may affect investors' assessments of our Company's financial condition." on page 66.

Our Financial Year ends on March 31 of each year. Accordingly, all references to a particular Financial Year are to the 12month period ended March 31 of that year. Financial information for the three months period ended June 30, 2022 and June 30, 2023 are not indicative of full-year results, and are not comparable with the annual financial statements presented in this Red Herring Prospectus. See "Risk Factors — Internal Risk Factors — In this Red Herring Prospectus, we have compared consolidated financial information as of and for the year ended March 31, 2022 and March 31, 2023 with our standalone financial information as of and for the year ended March 31, 2021. These periods are not comparable to each other." on page 57.

This Red Herring Prospectus also contains forward-looking statements that involve risks, assumptions, estimates and uncertainties. Our actual results could differ materially from those anticipated in these forward-looking statements as a result of certain factors, including but not limited to the considerations described below. For details, see "Forward-Looking Statements" beginning on page 24.

Unless otherwise indicated or the context otherwise requires, the financial information for the three months period ended June 30, 2022 and June 30, 2023, and the financial years ended March 31, 2021, 2022 and 2023 included herein is derived from the Restated Ind AS Summary Statements included in this Red Herring Prospectus. Unless otherwise indicated or the context otherwise requires, in this section, references to "we", "us" and "our" are to Honasa Consumer Limited together with its subsidiaries on a consolidated basis as at and for the year ended March 31, 2022, March 31, 2023, three months period ended June 30, 2022 and June 30, 2023, and to Honasa Consumer Limited on standalone basis for the years ended March 31, 2021.

Certain non-GAAP financial measures and certain other statistical information relating to our operations and financial performance have been included in this section and elsewhere in this Red Herring Prospectus. Such non-GAAP financial measures should be read together with the nearest GAAP measure. See "Certain Conventions, Presentation of Financial, Industry and Market Data and Currency of Presentation — Financial Data — Non-GAAP financial measures and certain other statistical information" and "Risk Factors — Internal Risk Factors — We track certain operational and key business metrics with internal systems and tools. Certain of our operational metrics are subject to inherent challenges in measurement which may adversely affect our business and reputation" on pages 22 and 62, respectively.

The industry-related information contained in this section is derived from the industry report titled "Report on Beauty and Personal Care Market in India" dated October 7, 2023 prepared by RedSeer Management Consulting Private Limited ("**RedSeer**" and such report, the "**RedSeer Report**"). We have commissioned and paid for the RedSeer Report for the purposes of confirming our understanding of the industry exclusively in connection with the Offer. We officially engaged RedSeer in connection with the preparation of the RedSeer Report pursuant to engagement letters dated July 7, 2022, August 11, 2023 and August 29, 2023. A copy of the RedSeer Report shall be available on the website of our Company from the date of this Red Herring Prospectus until the Bid/Offer Closing Date. Unless otherwise indicated, the industry-related information contained in this section is derived from the RedSeer Report (extracts of which have been appropriately incorporated as part of "Industry Overview" beginning on page 135).

# **OVERVIEW**

We are the largest digital-first beauty and personal care ("**BPC**") company<sup>4</sup> in India in terms of revenue from operations for the Financial Year 2023 (*Source: RedSeer Report*). Since our inception, we have worked with the primary objective of developing products that address beauty and personal care problems faced by consumers. For instance, our flagship brand, Mamaearth, is built to service a core customer need for safe-to-use, natural products, and focuses on developing toxin-free beauty products (as defined below) made with natural ingredients. According to the RedSeer Report, as of the Financial Year 2023, Mamaearth has emerged as the fastest growing BPC brand in India to reach an annual revenue of ₹10 billion (in the preceding 12 months) within six years of launch.

Since launching Mamaearth in 2016, we have added five new brands to our portfolio, namely The Derma Co., Aqualogica, Ayuga, BBlunt and Dr. Sheth's, and have built a 'House of Brands' architecture. As of June 30, 2023, our portfolio of brands

<sup>&</sup>lt;sup>4</sup> According to the RedSeer Report, "digital-first beauty and personal care company" is defined as beauty and personal care products companies with a revenue of more than ₹100 crores in Financial Year 2023, with at least 60% of the revenue coming from online channels.

with differentiated value propositions includes products in the baby care, face care, body care, hair care, color cosmetics and fragrances segments.

Our success with Mamaearth and our ability to identify and cater to emerging trends has enabled us to develop repeatable brand building playbooks that have helped in scaling our newer brands at a fast pace. These playbooks are powered by our consumercentric approach across various aspects of our business model, including our innovation engine, our digital-first omni-channel distribution, and our technology and data-driven marketing and consumer engagement model.

The graphic below provides a brief overview of our brands:



Additionally, we continuously seek to connect better with our consumers and strengthen our brand equity by building 'purposedriven' brands that are associated with environmental and social impact causes. For instance, through the Mamaearth 'Plant Goodness' initiative, we work with a non-government organisation to plant trees for orders placed on our direct-to-consumer ("**DTC**") platform and share geo-tagged images of these trees with our consumers. Similarly, The Derma Co. is associated with a 'Young Scientists' program wherein children in certain rural parts of India are provided with access to education in science, and Aqualogica is associated with a 'Fresh Water for All' initiative wherein we help enable access to clean drinking water for marginalized communities.

Our focus on building thoughtfully designed and purpose driven brands has helped cultivate trust, brand resonance and affinity amongst our consumers and has enabled us to grow our business, as demonstrated by the following:

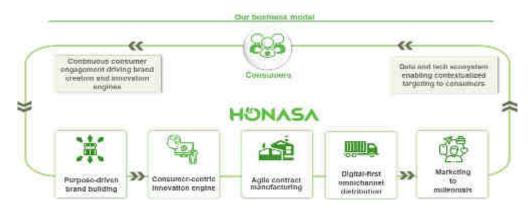
- We have grown our revenue from operations at a CAGR of 80.14% between Financial Years 2021 and 2023 (from ₹4,599.90 million in Financial Year 2021 to ₹14,927.48 million in Financial Year 2023), while the median revenue CAGR of all other BPC companies for which data was available for the relevant period was 28.00% (Source: *RedSeer Report*).
- We are the largest company in the DTC BPC market in India in terms of revenue generated from the DTC channel in Financial Year 2023 (Source: *RedSeer Report*). During Financial Year 2021, 2022, 2023 and the three months period ended June 30, 2022 and June 30, 2023, 38.51%, 43.15%, 56.90%, 52.65% and 63.20% of our revenue from operations from this channel (for our Mamaearth brand) was attributable to existing customers, respectively.
- We had a market share (in terms of gross merchandise value) aggregating to approximately 5.4% (₹13,300 million) of the online BPC market (i.e. DTC and e-commerce) (₹248,000 million) in India in calendar year 2022, a market share (in terms of gross merchandise value) of 1.5% of the total BPC market (₹23,200 million) for calendar year 2022 and a market share (in terms of gross merchandise value) aggregating to approximately 28.9% (₹5,500 million) in the DTC BPC market (₹19,000 million) in calendar year 2022 (Source: *RedSeer Report*).
- Mamaearth was India's most-searched BPC brand on Google Trends between January 2020 and June 2023 (Source: *RedSeer Report*).
- Mamaearth was ranked amongst the top three in terms of awareness in the grooming category on Flipkart between May 2021 and July 2023 (Source: *RedSeer Report*).

We have built our business by focusing on driving profitable unit economics, as demonstrated by the following (Source: *RedSeer Report*):

- We were ranked third amongst digital-first BPC companies in India in terms of gross profit margins in Financial Year 2022.
- We were one of the two digital-first BPC companies in India with a positive EBITDA margin (EBITDA margin is calculated as restated profit /(loss) for the period/year plus tax expense, finance cost, depreciation and amortization

expenses, exceptional items (impairment loss on goodwill and other intangible assets) less other income, divided by revenue from operations) in Financial Year 2022.

Our success is driven by our differentiated business model that is built upon principles of consumer centricity, agility, and technology, as depicted in the graphic below:



## Brand Building and Product Innovation

We have developed a range of tools and capabilities that enable us to engage with our consumers and generate insights into new and emerging trends in the BPC market in India. Our consumer insights-led product innovation engine is an integral part of our business model and helps us conceptualize and develop new brand concepts, new products and new product ranges. Details relating to our new SKUs introduced (across all our brands) and new products launched (across all our brands) during the Financial Years 2021, 2022 and 2023, and the three months period ended June 30, 2022 and June 30, 2023, is set forth in the table below:

	For the three months period ended June 30, 2023	For the three months period ended June 30, 2022	For the year ended March 31, 2023	For the year ended March 31, 2022	For the year ended March 31, 2021
New SKUs (across all our brands) introduced in the BPC market in India	109	137	301	159	126
Contribution of new SKUs (across all our brands) introduced in the BPC market in India to our revenue from operations (₹ in millions)	399.46	337.53	2,793.68	1,989.61	1,391.94
Contribution of new SKUs (across all our brands) to absolute increase in revenue from operations during the period, as compared to the preceding corresponding period (%)	25.46%	N/A	56.58%	42.17%	N/A
New products (across all our brands) launched in the BPC market in India	89	121	252	122	91

We have a dedicated in-house innovation team, consisting of 47 members, as on June 30, 2023, that drives end-to-end ideation and execution of new products launches. This team collaborates with large ingredient suppliers to co-create formulations. For manufacturing, we have set up an asset-light contract manufacturing model that gives us the benefit of economies of scale at small batch sizes while also providing the flexibility to scale up production as needed.

## Distribution

We make our products available to our customers through omni-channel distribution networks across both online and offline touchpoints. We strategically leverage our presence on online channels (both DTC platforms and e-commerce marketplaces) during the early stages of a brand or products lifecycle to generate trials amongst early adopters, engage with consumers directly and test for product market fit. Once a product or brand reaches a mature stage, we selectively introduce such products and brands in offline stores to drive penetration amongst a larger consumer base. This digital-first approach in our distribution strategy enables us to incorporate valuable customer feedback across new product launches and thereby efficiently scale new products. Moreover, we actively leverage insights on consumer preference from our DTC channel at a pin-code level to define our offline store expansion strategy and our merchandising and portfolio rationalization strategy. We have established scale across both online and offline channels and recorded the highest revenue from offline channels among digital-first BPC companies in India in Financial Year 2023 (Source: *RedSeer Report*).

# Marketing

We have adopted a data-led contextualised marketing strategy to drive consideration and purchase for our brands and products. We leverage data-driven insights to develop meaningful and authentic content for our consumers not only through our own inhouse studio but also through a community of influencers on digital platforms. Further, we leverage our data ecosystem to attempt to understand consumers across demographic, behavioural, and transactional variables. We utilize this data to segment our user base into micro-cohorts and deliver a more personalized user experience based on consumer's specific needs and preferences.

Our sharp focus on the BPC category coupled with our strengths in brand building, innovation, distribution, and marketing have positioned us well and enabled us to establish a strong presence in the Indian BPC market.

## **Significant Factors Affecting Our Results of Operations**

## Our ability to capitalize on trends in the beauty and personal care market in India

Millennials in India are becoming increasingly conscious of their BPC needs and the brands they consume (*Source: RedSeer Report*). Millennials respond better to content that is meaningful and contextualized to their specific needs and preferences as compared to traditional content formats that are based on brand or product pitches (*Source: RedSeer Report*). The market for BPC products in India is expected to grow from approximately \$20 billion in 2022 to approximately \$33 billion in 2027 at a CAGR of approximately 11%, which is among the highest within the broader retail categories (and faster than other retail categories such as food and grocery, jewellery and watches, fashion, consumer electronics, home and living, and pharmacy and wellness in India) during this period (*Source: RedSeer Report*). We believe that we understand evolving consumer preferences and industry whitespaces and are well positioned to benefit from the expected growth in the market (*Source: RedSeer Report*). We believe this has contributed significantly to the demand for our products.

Established in 2016, Mamaearth is our flagship brand that focuses on developing toxin-free beauty products made with natural ingredients. Initially introduced as a natural ingredients-led brand with baby care products inspired from traditional DIY beauty recipes, Mamaearth has since developed into an established BPC platform brand with products across baby care, hair care, face care, body care, hair color and fragrances. We have been successful in achieving growth in the sales of products under the Mamaearth brand, which has contributed significantly to the growth in our revenue from operations over prior periods, from ₹4,599.90 million for Financial Year 2021 to ₹9,434.65 million for Financial Year 2022 and ₹14,927.48 million for Financial Year 2023. Our revenue from operations was ₹3,122.45 million and ₹4,644.87 million for the three months period ended June 30, 2022 and June 30, 2023, respectively.

While we have successfully identified and captured whitespaces through Mamaearth, we aim to continuously identify and capture whitespaces through our newer brands and products as well. For example, in Financial Year 2023, while sales of our products under our flagship Mamaearth brand continued to contribute a substantial majority of our revenue from operations, we were also able to scale up our The Derma Co. and Aqualogica brands, which were launched in 2020, and 2021 respectively, and our Dr. Sheth's and BBlunt brands which were acquired in 2022. See " – *Continued innovation and development of new product categories, including through strategic acquisitions*" below. However, a failure to anticipate, identify or react swiftly to new and changing trends or desired consumer preferences may lead to lower sales of our products and loss of market share. For details, see "*Risk Factors – Internal Risk Factors – Failure to identify and effectively respond to changing consumer preferences and spending patterns or changing beauty and personal care trends in a timely manner, the demand for our products could decrease, causing our business, results of operations, financial condition and cash flows to be adversely affected " on page 36.* 

# Our ability to increase wallet share and repeat orders from existing customers and attract new customers in a cost-efficient manner

We have grown our revenue from operations at a CAGR of 80.14% between Financial Years 2021 and 2023 (from ₹4,599.90 million in Financial Year 2021 to ₹14,927.48 million in Financial Year 2023), while the median revenue CAGR of all other BPC companies for which data was available for the relevant period was 28.00% (*Source: RedSeer Report*). This reflects the market acceptance and popularity of our products. Our key focus is to increase wallet share (i.e., the amount that an existing customer spends on our brands) and repeat orders from our existing customers (by providing them with newer brands and innovative products) and attracting new consumers to our brands and products in a cost-efficient manner.

During prior periods, we have been able to increase sales volumes of products of our flagship brand, Mamaearth, as well as products of newer brands such as The Derma Co., Aqualogica, Ayuga, BBlunt and Dr Sheth's, across various categories. Increases in our sales volumes have contributed significantly to the increase in our revenue from operations. For Financial Years 2021, 2022 and 2023, the three months period ended June 30, 2023, our number of units delivered (across all our brands) was 18.51 million, 45.02 million, 75.74 million and 23.84 million, respectively, representing a volume growth of 143.30%, 68.23% and 44.14% for Financial Years 2022 and 2023 and the three months period ended June 30, 2023, respectively. We aim to further grow our sales volumes by acquiring new consumers and cross-selling new products to existing customers.

In order to continue to increase the wallet share and repeat orders from existing customers and attract new consumers in a costefficient manner, it is important for us to maintain the quality, trustworthiness and authenticity of our brands and products, continue to innovate and develop new product categories. Our ability to continue to attract new customers depends on, among other things, our ability to successfully communicate our brand propositions to consumers. Further, our ability to develop new brand concepts and new products depends on, among other things, our ability to successfully develop a range of tools and capabilities that enable us to continuously engage with consumers and generate insights into new and emerging trends in the BPC market in India. Moreover, our overall performance also depends on our ability to augment our reach across markets in India and overseas, and increase awareness of our brands and products. We believe that the strength of our brands, including our flagship brand, Mamaearth, will enable us to continue to expand across categories and channels, thereby allowing us to deepen relationships with consumers and expand our access to new consumers and markets. In a short period of time since its launch in 2016, Mamaearth became India's most-searched BPC brand on Google Trends between January 2020 and June 2023 (*Source: RedSeer Report*).

Further, as we expand our consumer base, it is important for us to do so in a cost-efficient manner by gradually lowering our consumer acquisition costs. For further details, see "— *Continuing to invest in marketing, while also driving marketing efficiency*" on page 324 below.

#### Continued innovation and development of new product categories, including through strategic acquisitions

Innovation and new product development are important for our growth. In order to continue to offer consumers new and varied products, we focus on further improving our existing products and conceptualizing new products across existing product categories we service, as well as new product categories, that can be included in our overall portfolio. Over the last five years, we have developed capabilities that enable us to replicate our success with Mamaearth across newer brands. Based on these capabilities, we have built a "House of Brands" architecture with a portfolio of six brands in the BPC space, each having its own value proposition. New product and brand launches have contributed to an increase in our revenue from operations. During Financial Years 2022 and 2023, and the three months period ended June 30, 2023, new product launches contributed to a 42.17%, 56.58% and 25.46% absolute increase in revenue from operations during the period, respectively, as compared to the preceding corresponding period. We calculate the contribution of new product launches to increase in revenue by dividing revenue from operations arising from sales of new product launches in a particular Financial Year by the increase in overall revenue from operations from the previous Financial Year to that Financial Year. We continue to focus on enhancing our product portfolio by continuing to explore additional products that can be integrated into our existing portfolio of brands.

We have developed specialized in-house tools that help us identify consumer trends which in turn facilitates our development of new product categories. For example, we leverage an in-house social platform to enable us to capture consumer sentiments and identify emerging trends and propositions. This in-house social platform has helped us in identifying emerging propositions such as rice water for frizzy hair. Further, our in-house market research and competitive intelligence platform tracks our market share movements across a number of BPC sub-categories and a long range of ingredient spaces and price points. This in-house market research and competitive intelligence platform tracks our market propositions and price points that are gaining traction with consumers. For details, please see "Our Business – Competitive Strengths — Consumer-centric product innovation" on page 165.

Moreover, in order to enhance our functional capabilities or add complementary propositions to our platform of brands, we have historically pursued strategic acquisitions in the BPC industry in India. For instance, in the last two years, we completed the acquisitions of Dr. Sheth's and BBlunt, to expand our portfolio of brands and product offerings and capabilities. We continue to evaluate select acquisition opportunities, particularly to supplement our market position, product offerings across price points, functional capabilities and channels. For details, see "*Risk Factors – Internal Risk Factors – We may not be able to successfully identify and conclude acquisitions, or manage the integration of or harness synergies from acquired businesses, or the performance of such acquired businesses may be below our expectations, any of which may adversely affect our business, results of operations and financial condition.*" on page 47.

## Our omnichannel distribution channel mix and the continued growth of our offline channel

We are present across both online and offline consumer touch points through our omnichannel network, being present wherever our consumers intend to shop, thus enhancing convenience and accessibility for them. Our online distribution channel covers our direct-to-consumer websites and applications and sales through e-commerce marketplaces, whereas our offline distribution channel consists of general trade channels and modern trade retail channels, and is supplemented by our 85 EBOs across India as of June 30, 2023. Commencing from Financial Year 2021, we have expanded our offline distribution channel, by increasing the number of stores covered by our distribution network and the number of sales staff employed by us. As a result, the proportion of revenue derived from our offline channel has increased over Financial Year 2021, Financial Year 2022, Financial Year 2023 and the three months period ended June 30, 2023. For the three months period ended June 30, 2023, our general trade channel included 130 distributors and 411 sub-stockists, whereas our modern trade channel included 31 retail chains, and we had 85 EBOs. The expansion of the offline distribution network allows us to expand our consumer base. It is critical for us to strategically leverage the offline channel to drive household penetration for mainstream BPC categories such as shampoos, hair oils, face wash, moisturisers and sunscreens. We also plan to serve our consumers through our EBO network to enhance our overall brand imagery. Given that the sale of BPC products through offline channels tends to be more profitable as compared

to online channels (Source: RedSeer Report), expansion into offline channels will help improve the overall margin profile of our business.

For Financial Years 2021, 2022, and 2023 and the three months period ended June 30, 2023, our revenue from offline channels across all our brands amounted to ₹856.97 million, ₹2,723.38 million, ₹5,394.08 million and ₹1,554.76 million, respectively, representing 18.63%, 28.87%, 36.14% and 33.47% of our revenue from operations, respectively, and our revenue from online channels across all our brands amounted to ₹3,742.93 million, ₹6,595.34 million, ₹8,861.04 million and ₹2,973.18 million, respectively, representing 81.37%, 69.91%, 59.36% and 64.01% of our revenue from operations (including sale of services), respectively. We follow a 'digital-first' omnichannel approach, which entails launching and testing new brands or products on our direct-to-consumer and e-commerce channels first, through which we are able to test product-market fit for our new brands and products and then selectively introduce them in offline stores, where appropriate. We leverage insights from our online channels to optimize decision making in offline retail in aspects such as store expansion strategy, regional prioritization, merchandise planning, planogramming and trade marketing.

## Continuing to invest in marketing, while also driving marketing efficiency

To grow our business, we intend to continue to invest in marketing, which will lead to higher brand recall and acquisition of new customers for existing brands as well as any new brands that we may launch in the future. We follow a consumer centric and data-led contextualized approach to marketing, and continuous two-way engagement with our consumers is an integral part of our business model. For further details, please see "*Our Business – Competitive Strengths – Data-driven Contextualized Marketing*" on page 162. It is important for us to maintain reasonable costs for our marketing efforts and that are relative to the value we expect to derive from our consumers. Our advertisement expenses were ₹1,779.38 million, ₹3,914.74 million, ₹5,302.78 million and ₹1,625.12 million, constituting 38.68%, 41.49%, 35.52% and 34.99% of our revenue from operations for Financial Years 2021, 2022 and 2023 and the three months period ended June 30, 2023, respectively. We expect to continue investing in advertising and sales promotion activities such as television advertising, celebrity endorsements, influencer and digital marketing, to increase brand awareness in order to achieve higher brand recall and improved customer conversion.

#### Ability to achieve benefits from economies of scale

Our ability to derive benefits of economies of scale are key to improving our margins and profitability. We procure our products from various contract manufacturers, and during the three months period ended June 30, 2023, we sourced our products from 37 contract manufacturers. We choose between different contract manufacturers within our procurement network to manufacture a particular product based on, among other things, formulation capabilities for the specific product, facilities, production capacities, and product quality. With our increasing scale, our network of contract manufacturers is also able to enjoy the benefits of economies of scale across our procurement value-chain, contributing to cost-efficiencies for us. Further, as our procurement function is integrated across all our brands, this in turn results in cost efficiencies for new brands introduced by us. For instance, an integrated procurement network across Mamaearth and our new brands leads to economies of scale advantage for the new brands despite operating at a much smaller revenue base. As our business continues to scale, we intend to continue deriving economies of scale through our integrated procurement network. During Financial Years 2021, 2022 and 2023, and the three months period June 30, 2023, our gross profit margins were 71.15%, 69.96%, 70.07% and 71.03%, respectively. For details, see "*Our Business — Overview — Certain of Our Operating and Financial Metrics.*" The decrease in our gross margins from Financial Year 2021 was primarily on account of inflation, and was offset by advantages generated by economies of scale.

Our freight and forwarding charges and advertisement expense as a percentage of revenues have also decreased over prior periods. For Financial Years 2021, 2022 and 2023 and the three months period June 30, 2023, our freight and forwarding charges aggregated to ₹543.53 million, ₹919.07 million, ₹1,442.41 million and ₹443.53 million, respectively, and our freight and forwarding charges as a percentage of our revenue from operations was 11.82%, 9.74%, 9.66%, and 9.55%, respectively. Similarly, for Financial Years 2021, 2022 and 2023 and the three months period June 30, 2023, our advertisement expenses aggregated to ₹1,779.38 million, ₹3,914.74 million, ₹5,302.78 million and ₹1,625.12 million, respectively, and our advertisement expense as a percentage of revenue from operations was 38.68%, 41.49%, 35.52% and 34.99%, respectively. For the Financial Years 2021, 2022 and 2023 and the three months period June 30, 2023, our restated profit/(loss) before tax was ₹(13,246.09) million, ₹224.39 million, ₹(1,410.40) million and ₹339.53 million, respectively, and our restated profit/(loss) for the period/years was ₹(13,322.15) million, ₹144.43 million, ₹(1,509.66) million and ₹247.15 million, respectively. Our Adjusted EBITDA has also improved over prior periods. Our Adjusted EBITDA amounted to ₹313.64 million, ₹302.49 million, ₹509.14 million and ₹349.89 million for Financial Years 2021, 2022 and 2023 and the three source and 2023 and the three months period June 30, 2023. For a reconciliation of our Adjusted EBITDA to profit/(loss) for the period/year, please see " – *Non-GAAP Measures* – *EBITDA and Adjusted EBITDA*" on page 354.

#### Continuing to invest in our human resources

Our employees are critical to us maintaining a competitive position in our industry. As of June 30, 2023, we had 993 employees. For further details, see "*Our Business — Description of Our Business — Employees*" on page 179. We have invested heavily in our human resources in the past three financial years, in particular towards increasing our senior executive personnel, middle executive personnel, offline channel sales employees and employees in technology related functions. During the Financial

Years 2021, 2022 and 2023, and the three months period ended June 30, 2023, respectively, our employee benefits expenses amounted to ₹277.59 million, ₹788.46 million, ₹1,648.80 million, and ₹445.06 million, respectively, and our employee benefits expenses as a percentage of our revenue from operations was 6.03%, 8.36%, 11.05% and 9.58%, respectively. Moving forward, we expect to continue incurring employee benefit expenses in the short to medium term, as we continue to build and strengthen our organisational capabilities.

## **Significant Accounting Policies**

Our restated financial information comprises of:

- (a) Our Restated Ind AS Summary Statement of Assets and Liabilities as at June 30, 2023, June 30, 2022, March 31, 2023 and March 31, 2022, the Restated Ind AS Summary Statement of Profit and Loss (including Other Comprehensive Income/Loss), Restated Ind AS Summary Statement of Changes in Equity and the Restated Ind AS Summary Statement of Cash Flows for the period ended June 30, 2023 and June 30, 2022 and the years ended March 31, 2023 and March 31, 2022 and the summary of material significant accounting policies and explanatory notes ("Restated Ind AS Consolidated Summary Statements");
- (b) Restated Standalone Ind AS Summary Statement of Assets and Liabilities as at March 31, 2021, Restated Standalone Ind AS Summary Statement of Profit and Loss (including Other Comprehensive Income/Loss), Restated Standalone Ind AS Summary Statement of Changes in Equity and the Restated Standalone Ind AS Summary Statement of Cash Flows for the year ended March 31, 2021 and the summary of material significant accounting policies and explanatory notes ("Restated Ind AS Standalone Summary Statements").

The paragraph (a) and (b) above are collectively referred to as the "Restated Ind AS Summary Statements".

These Restated Ind AS Summary Statements have been prepared by our management as required under the Securities and Exchange Board of India (Issue of Capital and Disclosure Requirements) Regulations, 2018, as amended ("ICDR Regulations") issued by the Securities and Exchange Board of India ("SEBI"), in pursuance of the Securities and Exchange Board of India Act, 1992, for the purpose of inclusion in this Red Herring Prospectus in connection with the Offer, prepared by us in terms of the requirements of:

- (a) Section 26 of Part I of Chapter III of the Companies Act, 2013 (the "Act");
- (b) The Securities and Exchange Board of India (Issue of Capital and Disclosure Requirements) Regulations, 2018 as amended;
- (c) The Guidance Note on Reports in Company Prospectuses (Revised 2019) issued by the Institute of Chartered Accountants of India ("ICAI") (the "Guidance Note"); and
- (d) E-mail dated June 24, 2022 received from the BRLMs, which confirms that we should prepare financial statements in accordance with Indian Accounting Standards (Ind AS) and that these financial statements are required for all the three years including stub period, based on email dated October 28, 2021 from Securities and Exchange Board of India ("SEBI") to Association of Investment Bankers of India ("SEBI Letter").

These Restated Ind AS Summary Statements have been compiled from:

- (a) Our audited Ind AS interim consolidated financial statements as at and for the three month period ended June 30, 2023 prepared in accordance with Indian Accounting Standard 34 as prescribed under Section 133 of the Act read with the Companies (Indian Accounting Standards) Rules, 2015 (as amended from time to time) and other accounting principles generally accepted in India, along with the presentation requirements of Division II of Schedule III to the Act (Ind AS compliant Schedule III), as applicable, which was approved by the Board of Directors at their meeting held on October 13, 2023;
- (b) Our audited Ind AS interim consolidated financial statements as at and for the three-month period ended June 30, 2022 prepared in accordance with Ind AS 34 as prescribed under Section 133 of the Act read with Companies (Indian Accounting Standards) Rules 2015 (as amended from time to time) and other accounting principles generally accepted in India, along with the presentation requirements of Division II of Schedule III to the Act, (Ind AS compliant Schedule III), as applicable, which have been approved by the Board of Directors at their meeting held on October 13, 2023;
- c) Our audited Ind AS consolidated financial statements as at and for the year ended March 31, 2023 prepared in accordance with the Indian Accounting Standards and notified under the Companies (Indian Accounting Standards) Rules, 2015 (as amended from time to time) and other accounting principles generally accepted in India, along with the presentation requirements of Division II of Schedule III to the Act (Ind-AS compliant Schedule III), as applicable which was approved by the Board of Directors at their meeting held on July 25, 2023;

- (d) Our audited Ind AS consolidated financial statements as at and for the year ended March 31, 2022 prepared in accordance with Indian Accounting Standards and notified under the Companies (Indian Accounting Standards) Rules, 2015 (as amended from time to time) and other accounting principles generally accepted in India, along with the presentation requirements of Division II of Schedule III to the Act (Ind-AS compliant Schedule III), as applicable which was approved by the Board of Directors at their meeting held on August 31, 2022; and
- (e) Our audited special purpose Ind AS standalone financial statements as at and for the year ended March 31, 2021, which were prepared by us after taking into the consideration the requirements of the SEBI Letter and were approved by our Board of Directors at their meeting held on December 15, 2022 (the "Special Purpose Ind AS Standalone Financial Statements");

Pursuant to the Companies (Indian Accounting Standard) Second Amendment Rules, 2015, we voluntarily adopted March 31, 2022 as reporting date for first time adoption of Ind AS and consequently April 1, 2020 as the transition date for preparation of our statutory financial statements as at and for the year ended March 31, 2022. The financial statements as at and for the year ended March 31, 2022, were the first financial statements prepared in accordance with Ind AS. Up to the financial year ended March 31, 2021, we have prepared our financial statements in accordance with accounting standards notified under the section 133 of the Companies Act 2013, read together with paragraph 7 of the Companies (Accounts) Rules, 2014 ("Indian GAAP") or "Previous GAAP") due to which the Special Purpose Ind AS Standalone Financial Statements were prepared as per the SEBI Letter.

The Special Purpose Ind AS Standalone Financial Statements are not statutory financial statements under the Companies Act.

The Special Purpose Ind AS Standalone Financial Statements as at and for the year ended March 31, 2021 and March 31, 2020 have been prepared after making suitable adjustments to the accounting heads from their Indian GAAP values following accounting policies and accounting policy choices (both mandatory exceptions and optional exemptions availed as per Ind AS 101) consistent with that used at the date of transition to Ind AS (April 1, 2020) and as per the presentation, accounting policies and grouping/classifications including the revised Schedule III disclosures pursuant to the SEBI letter.

The audited Ind AS consolidated financial statements referred to in paragraphs (c) and (d) above and the audited Ind AS interim consolidated financial statements referred to in paragraphs (a) and (b) above includes financial statements and other financial information in relation to our subsidiaries, as listed below, which are audited by other Auditors:

Name of the Entity	Relationship	Name of Audit Firm	Period audited by Other Auditors
Just4Kids Services Private Limited [CIN No.: U80302HR2010PTC107239]	Subsidiary	Sharp & Tannan	Three-month period ended June 30, 2023, Three-month period ended June 30, 2022, financial year ended March 31, 2023, December 24, 2021 (Date of Acquisition) to March 31, 2022.
Bhabani Blunt Hairdressing Private Limited	Subsidiary	MM Nissin and Co LLP	March 16, 2022 (Date of Acquisition) to March 31, 2022.
[CIN No.: U93020MH2004PTC148187]	Subsidiary	Sharp & Tannan	Three months period ended June 30, 2023, Three months period ended June 30, 2022, financial year ended March 31, 2023
	Subsidiary	Shivarama Iyer & Associates	March 16, 2022 (Date of Acquisition) to March 31, 2022.
B:Blunt-Spratt Hairdressing Private Limited [CIN No.: U93000KA2011PTC058323]	Subsidiary	Sharp & Tannan	Three months period ended June 30, 2023, Three months period ended June 30, 2022, financial year ended March 31, 2023
Fusion Cosmeceutics Private Limited [CIN No.: U24230MH2003PTC141101]	Subsidiary	Sharp & Tannan	Three months period ended June 30, 2023, Three months period ended June 30, 2022, April 6, 2022 (Date of Acquisition) to September 30, 2022.
Honasa Consumer General Trading L.L.C.	Subsidiary	Shah & Alshamali Associates	Three months period ended June 30, 2023, June 23, 2022 (Date of Incorporation ) to March 31, 2023

# **Basis of Consolidation**

The Restated Ind AS Summary Statements comprise of our financial information as at June 30, 2023, June 30, 2022, March 31, 2023 and March 31, 2022. There is no consolidation for the year ended March 31, 2021 as we did not have any subsidiaries, joint venture or associates. Control is achieved when we are exposed, or have rights, to variable returns from our involvement with the investee and have the ability to affect those returns through our power over the investee. Specifically, we control an investee if and only if we have:

- Power over the investee (i.e. existing rights that give it the current ability to direct the relevant activities of the investee);
- Exposure, or rights, to variable returns from our involvement with the investee; and
- the ability to use our power over the investee to affect its returns.

Generally, there is a presumption that a majority of voting rights result in control. To support this presumption and when we have less than a majority of the voting or similar rights of an investee, we consider all relevant facts and circumstances in assessing whether it has power over an investee, including:

- The contractual arrangement with the other vote holders of the investee;
- Rights arising from other contractual arrangements;
- Our voting rights and potential voting rights; and
- The size of our holding of voting rights relative to the size and dispersion of the holdings of the other voting rights holders.

We re-assess whether or not we control an investee if facts and circumstances indicate that there are changes to one or more of the three elements of control. Consolidation of a subsidiary begins when we obtain control over the subsidiary and ceases when we lose control of the subsidiary. Assets, liabilities, income and expenses of a subsidiary acquired or disposed of during the year are included in the Restated Ind AS Summary Statements from the date we gain control until the date we cease to control the subsidiary.

The Restated Ind AS Summary Statements are prepared using uniform accounting policies for like transactions and other events in similar circumstances. If any of our subsidiaries use accounting policies other than those adopted in the Restated Ind AS Summary Statements for like transactions and events in similar circumstances, appropriate adjustments are made to that subsidiary's restated summary statements in preparing the restated summary statement to ensure conformity with our accounting policies.

## Consolidation procedure

We combine like items of assets, liabilities, equity, income, expenses and cash flows of the parent with those of its subsidiaries. For this purpose, income and expenses of the subsidiary are based on the amounts of the assets and liabilities recognized in the Restated Ind AS Summary Statements at the acquisition date.

We offset (eliminate) the carrying amount of the parent's investment in each subsidiary and the parent's portion of equity of each subsidiary. Our business combinations policy explains how to account for any related goodwill.

We eliminate in full intragroup assets and liabilities, equity, income, expenses and cash flows relating to transactions between our entities (profits or losses resulting from intragroup transactions that are recognized in assets, such as inventory and property, plant and equipment are eliminated in full). Intragroup losses may indicate an impairment that requires recognition in Restated Ind AS Consolidated Summary Statements. Ind AS 12 Income Taxes applies to temporary differences that arise from the elimination of profits and losses resulting from intragroup transactions.

Profit or loss and each component of other comprehensive income ("**OCI**") are attributed to the equity holders of the parent and to the non-controlling interests, even if this results in the non-controlling interests having a deficit balance. When necessary, adjustments are made to the summary statements of subsidiaries to bring their accounting policies into line with our accounting policies. All intra-group assets and liabilities, equity, income, expenses and cash flows relating to transactions between our companies are eliminated in full on consolidation.

A change in the ownership interest of a subsidiary, without a loss of control, is accounted for as an equity transaction. If we lose control over a subsidiary, we:

- Derecognize the assets (including goodwill) and liabilities of the subsidiary at their carrying amounts at the date when control is lost;
- Derecognize the carrying amount of any non-controlling interests;
- Derecognize the cumulative translation differences recorded in equity;
- Recognize the fair value of the consideration received;

- Recognize the fair value of any investment retained;
- Recognize any surplus or deficit in profit or loss;
- Reclassify the parent's share of components previously recognized in OCI to profit or loss or retained earnings, as appropriate, as would be required if we had directly disposed of the related assets or liabilities; and
- Recognize that distribution of shares of the subsidiary to us in our capacity as owners.

## Current versus non-current classification

We present assets and liabilities in the Restated Ind AS Summary Statement of Assets and Liabilities based on current/noncurrent classification. An asset is treated as current when it is:

- expected to be realized or intended to be sold or consumed in normal operating cycle;
- held primarily for the purpose of trading;
- expected to be realized within twelve months after the reporting period; or
- cash or cash equivalent unless restricted from being exchanged or used to settle a liability for at least twelve months after the reporting period.

All other assets are classified as non-current.

A liability is current when:

- expected to be settled in normal operating cycle;
- held primarily for the purpose of trading;
- due to be settled within twelve months after the reporting period; or
- there is no unconditional right to defer the settlement of the liability for at least twelve months after the reporting period.

The terms of the liability that could, at the option of the counterparty, result in its settlement by the issue of equity instruments do not affect its classification.

We classify deferred tax liabilities as non-current liabilities.

The operating cycle is the time between the acquisition of assets for processing and their realization in cash and cash equivalents. We have identified twelve months as our operating cycle.

## Foreign currency translation

#### Functional and presentation currency

Items included in our restated summary statements are measured using the currency of the primary economic environment in which the entity operates (the functional currency). The restated summary statements are presented in Indian rupee. For each entity, we determine the functional currently and items included in the restated Ind AS summary statements of each entity are measured using that functional currency.

## Transactions and balances

Foreign currency transactions are translated into the functional currency using the exchange rates at the dates of the transactions. Exchange differences arising on monetary items that forms part of a reporting entity's net investment in a foreign operation are recognised in profit or loss in the separate financial statements of the reporting entity or the individual financial statements of the foreign operation, as appropriate. In the financial statements that include the foreign operation and the reporting entity, such exchange differences are recognised initially in OCI. These exchange differences are reclassified from equity to profit or loss on disposal of the net investment.

Non-monetary items that are measured in terms of historical cost in a foreign currency are translated using the exchange rates at the dates of the initial transactions. Non-monetary items measured at fair value in a foreign currency are translated using the exchange rates at the date when the fair value is determined. The gain or loss arising on translation of non-monetary items measured at fair value is treated in line with the recognition of the gain or loss on the change in fair value of the item (i.e., translation differences on items whose fair value gain or loss is recognized in OCI or profit or loss are also recognized in OCI or profit or loss, respectively).

## Fair value measurement

'Fair value' is the price that would be received to sell an asset or paid to transfer a liability in an orderly transaction between market participants at the measurement date in the principal market or, in its absence, the most advantageous market to which we have access at that date. The fair value of a liability reflects our non-performance risk.

The fair value of an asset or a liability is measured using the assumptions that market participants would use when pricing the asset or liability, assuming that market participants act in their economic best interest.

A fair value measurement of a non-financial asset takes into account a market participant's ability to generate economic benefits by using the asset in its highest and best use or by selling it to another market participant that would use the asset in its highest and best use.

All assets and liabilities for which fair value is measured or disclosed in the Restated Ind AS Summary Statements are categorized within the fair value hierarchy, described as follows, based on the lowest level input that is significant to the fair value measurement as a whole:

- Level 1 Quoted (unadjusted) market prices in active markets for identical assets or liabilities
- Level 2 Valuation techniques for which the lowest level input that is significant to the fair value measurement is directly or indirectly observable
- Level 3 Valuation techniques for which the lowest level input that is significant to the fair value measurement is unobservable

For assets and liabilities that are recognized in the Restated Ind AS Summary Statements on a recurring basis, we determine whether transfers have occurred between levels in the hierarchy by re-assessing categorization (based on the lowest level input that is significant to the fair value measurement as a whole) at the end of each reporting period.

# **Business Combination and Goodwill**

Business combinations are accounted for using the acquisition method. The cost of an acquisition is measured as the aggregate of the consideration transferred measured at acquisition date fair value and the amount of any non-controlling interests in the acquiree. For each business combination, we elect whether to measure the non-controlling interests in the acquiree at fair value or at the proportionate share of the acquiree's identifiable net assets. Acquisition- related costs are expensed as incurred. At the acquisition date, the identifiable assets acquired and the liabilities assumed are recognized at their acquisition date fair values. For this purpose, the liabilities assumed include contingent liabilities representing present obligation and they are measured at their acquisition fair values irrespective of the fact that outflow of resources embodying economic benefits is not probable. However, the following assets and liabilities acquired in a business combination are measured at the basis indicated below:

- Deferred tax assets or liabilities, and the assets or liabilities related to employee benefit arrangements are recognized and measured in accordance with Ind AS 12 Income Tax and Ind AS 19 Employee Benefits respectively.
- Potential tax effects of temporary differences and carry forwards of an acquiree that exist at the acquisition date or arise as a result of the acquisition are accounted in accordance with Ind AS 12.
- Liabilities or equity instruments related to share-based payment arrangements of the acquiree or our share-based payment arrangements entered into to replace share-based payment arrangements of the acquiree are measured in accordance with Ind AS 102 Share-based Payments at the acquisition date.
- Assets (or disposal groups) that are classified as held for sale in accordance with Ind AS 105 Non-current Assets Held for Sale and Discontinued Operations are measured in accordance with that standard.
- Reacquired rights are measured at a value determined on the basis of the remaining contractual term of the related contract. Such valuation does not consider potential renewal of the reacquired right.

When we acquire a business, we assess the financial assets and liabilities assumed for appropriate classification and designation in accordance with the contractual terms, economic circumstances and pertinent conditions as at the acquisition date. This includes the separation of embedded derivatives in host contracts by the acquiree.

If the business combination is achieved in stages, any previously held equity interest is re-measured at its acquisition date fair value and any resulting gain or loss is recognized in Restated Ind AS Summary Statement of Profit or Loss or OCI, as appropriate.

Any contingent consideration to be transferred by the acquirer is recognized at fair value at the acquisition date. Contingent consideration classified as an asset or liability that is a financial instrument and within the scope of Ind AS 109 Financial Instruments, is measured at fair value with changes in fair value recognized in Restated Ind AS Summary Statement of Profit or Loss.

If the contingent consideration is not within the scope of Ind AS 109, it is measured in accordance with the appropriate Ind AS and shall be recognised in profit or loss. Contingent consideration that is classified as equity is not re-measured at subsequent reporting dates and subsequent its settlement is accounted for within equity. Goodwill is initially measured at cost, being the excess of the aggregate of the consideration transferred and the amount recognised for non-controlling interests, and any previous interest held, over the net identifiable assets acquired and liabilities assumed.

If the fair value of the net assets acquired is in excess of the aggregate consideration transferred, we re-assess whether it has correctly identified all of the assets acquired and all of the liabilities assumed and reviews the procedures used to measure the amounts to be recognized at the acquisition date. If the reassessment still results in an excess of the fair value of net assets acquired over the aggregate consideration transferred, then the gain is recognized in OCI and accumulated in equity as capital reserve. However, if there is no clear evidence of bargain purchase, the entity recognizes the gain directly in equity as capital reserve, without routing the same through OCI.

After initial recognition, goodwill is measured at cost less any accumulated impairment losses. For the purpose of impairment testing, goodwill acquired in a business combination is, from the acquisition date, allocated to each of our cash-generating units that are expected to benefit from the combination, irrespective of whether other assets or liabilities of the acquiree are assigned to those units.

A cash generating unit to which goodwill has been allocated is tested for impairment annually, or more frequently when there is an indication that the unit may be impaired. If the recoverable amount of the cash generating unit is less than its carrying amount, the impairment loss is allocated first to reduce the carrying amount of any goodwill allocated to the unit and then to the other assets of the unit pro rata based on the carrying amount of each asset in the unit. Any impairment loss for goodwill is recognized in the Restated Ind AS Summary Statement of Profit or Loss. An impairment loss recognized for goodwill is not reversed in subsequent periods. If the initial accounting for a business combination is incomplete by the end of the reporting period in which the combination occurs, we report provisional amounts for the items for which the accounting is incomplete.

Those provisional amounts are adjusted through goodwill during the measurement period, or additional assets or liabilities are recognized, to reflect new information obtained about facts and circumstances that existed at the acquisition date that, if known, would have affected the amounts recognized at that date. These adjustments are called as measurement period adjustments. The measurement period does not exceed one year from the acquisition date.

# Liability for Non-Controlling Interests

Liability for put options issued to non-controlling interests which do not grant us present access to ownership interests is recognized at present value of the redemption amount and is reclassified from equity. At the end of each reporting period, the non-controlling interests subject to put option is derecognized and the difference between the derecognized and present value of the redemption based on the valuation, which is recorded as a financial liability, is accounted for as an equity transaction.

## Property, plant and equipment

Under the previous GAAP (Indian GAAP), property, plant and equipment were carried in the balance sheet on the basis of historical cost. For the transition to Ind AS, we have elected to continue with the carrying value for all of our property, plant and equipment recognised as of April 1, 2020 (date of transition to Ind AS as per statutory financial statements) measured as per the previous GAAP and use that carrying value as its deemed cost as at the date of transition.

Property, plant and equipment is stated at cost, net of accumulated depreciation and accumulated impairment losses, if any. Capital work-in-progress is stated at cost, net accumulated impairment losses, if any. Such cost comprises of the purchase price and any directly attributable cost of bringing the asset to its working condition for its intended use. Any trade discounts and rebates are deducted in arriving at the purchase price. Such cost includes the cost of replacing part of the property, plant and equipment.

When significant parts of property, plant and equipment are required to be replaced at intervals, we depreciate them separately based on their specific useful lives. All other repair and maintenance costs are recognized in the Restated Ind AS Summary Statement of Profits and Losses as incurred.

We identify and determine cost of each component/ part of the asset separately, if the component/ part has a cost which is significant to the total cost of the asset and has useful life that is materially different from that of the remaining asset. Items of stores and spares that meet the definition of property, plant and equipment are capitalized at cost and depreciated over their useful life. Otherwise, such items are classified as inventories.

Depreciation on property, plant and equipment is calculated on a written down value over the useful lives of assets estimated by the management, as below:

	Useful lives estimated by the	Useful lives as per schedule II of the
Asset category	management (years)	Act (years)

Office equipment	5	5
Plant and Machinery	3 to 8	15
Furniture and fixtures	10	10
Computer & peripherals	3 to 6	3 to 6

Leasehold improvements are amortized on a straight line basis over the period of the lease or estimated useful life of the assets, whichever is lower.

An item of property, plant and equipment and any significant part initially recognized is derecognized upon disposal or when no future economic benefits are expected from its use or disposal. Any gain or loss arising on de-recognition of the asset (calculated as the difference between the net disposal proceeds and the carrying amount of the asset) is included in the Restated Summary Statement of Profits and Losses when the asset is derecognized.

The useful lives have been determined based on managements' internal technical evaluation which in certain instances are different from those specified by Schedule II to the Act, in order to reflect the actual usage of the assets. The asset's residual values and useful life are reviewed, and adjusted if appropriate, at the end of each reporting period. An asset's carrying amount is written down immediately to its recoverable amount if the asset's carrying amount is greater than its estimated recoverable amount.

# Intangible assets

Under the previous GAAP (Indian GAAP), intangible assets were carried in the balance sheet on the basis of historical cost. For the transition to Ind AS, we have elected to continue with the carrying value for all of our intangible assets recognised as of April 1, 2020 (date of transition to Ind AS as per statutory financial statements) measured as per the previous GAAP and use that carrying value as its deemed cost as at the date of transition.

Intangible assets acquired separately are measured on initial recognition at cost. The cost of intangible assets acquired in a business combination is their fair value at the date of acquisition. Following initial recognition, intangible assets are carried at cost less any accumulated amortization and accumulated impairment losses. Internally generated intangibles are not capitalized and the related expenditure is reflected in profit or loss in the period in which the expenditure is incurred.

The useful lives of intangible assets are assessed as either finite or indefinite.

Intangible assets with indefinite useful lives are not amortized, but are tested for impairment annually, either individually or at the cash-generating unit level. The assessment of indefinite life is reviewed annually to determine whether the indefinite life continues to be supportable. If not, the change in useful life from indefinite to finite is made on a prospective basis.

Intangible assets with finite lives are amortized over the useful economic life and assessed for impairment whenever there is an indication that the intangible asset may be impaired. The amortization period and the amortization method for an intangible asset with a finite useful life are reviewed at least at the end of each reporting period. Changes in the expected useful life or the expected pattern of consumption of future economic benefits embodied in the asset are considered to modify the amortization period or method, as appropriate, and are treated as changes in accounting estimates. The amortization expense on intangible assets with finite lives is recognized in the Restated Summary Statement of Profits and Losses unless such expenditure forms part of carrying value of another asset.

An intangible asset is derecognized upon disposal (i.e., at the date the recipient obtains control) or when no future economic benefits are expected from its use or disposal. Any gain or loss arising upon derecognition of the asset (calculated as the difference between the net disposal proceeds and the carrying amount of the asset) is included in the Restated Summary Statement of Profits and Losses.

Intangible assets	Useful lives	Amortization method used	Internally generated or acquired
Franchise agreements	5 years	Straight Line	Acquired
Non-compete agreement	3 years	Straight Line	Acquired
Trademark	7 years	Straight Line	Acquired
Brand	Indefinite*	No Amortization	Acquired
Design and Formulation	0.5-1 years	Straight Line	Acquired
Software	1-6 years	Straight Line	Acquired
Goodwill	Indefinite*	No Amortization	Acquired

A summary of the policies applied to our intangible assets is, as follows:

\* Tested for impairment annually or when circumstances indicate that the carrying value may be impaired.

## Impairment of non-financial assets

We assess at each reporting date, whether there is an indication that an asset may be impaired. If any indication exists, or when annual impairment testing for an asset is required, we estimate the asset's recoverable amount. An asset's recoverable amount is the higher of an asset's or cash-generating unit's ("CGU") fair value less costs of disposal and its value in use. The recoverable amount is determined for an individual asset, unless the asset does not generate cash inflows that are largely independent of those from other assets or groups of assets. When the carrying amount of an asset or CGU exceeds its recoverable amount, the asset is considered impaired and is written down to its recoverable amount.

In assessing value in use, the estimated future cash flows are discounted to their present value using a pre-tax discount rate that reflects current market assessments of the time value of money and the risks specific to the asset. In determining fair value less costs of disposal, recent market transactions are taken into account. If no such transactions can be identified, an appropriate valuation model is used. These calculations are corroborated by valuation multiples, quoted share prices for publicly traded companies or other available fair value indicators.

We base our impairment calculation on detailed budgets and forecast calculations, which are prepared separately for each of our CGUs to which the individual assets are allocated. These budgets and forecast calculations generally cover a period of five years. For longer periods, a long-term growth rate is calculated and applied to project future cash flows after the fifth year. To estimate cash flow projections beyond periods covered by the most recent budgets/forecasts, we extrapolate cash flow projections in the budget using a steady or declining growth rate for subsequent years, unless an increasing rate can be justified.

In any case, this growth rate does not exceed the long-term average growth rate for the products, industries, or country or countries in which we operate, or for the market in which the asset is used.

Impairment losses of continuing operations, including impairment on inventories, are recognized in the Restated Summary Statement of Profits and Losses, except for properties previously revalued with the revaluation surplus taken to OCI. For such properties, the impairment is recognized in OCI up to the amount of any previous revaluation surplus.

For assets excluding goodwill, an assessment is made at each reporting date to determine whether there is an indication that previously recognized impairment losses no longer exist or have decreased. If such indication exists, we estimate the asset's or CGU's recoverable amount. A previously recognized impairment loss is reversed only if there has been a change in the assumptions used to determine the asset's recoverable amount since the last impairment loss was recognized. The reversal is limited so that the carrying amount of the asset does not exceed its recoverable amount, nor exceed the carrying amount that would have been determined, net of depreciation, had no impairment loss been recognized for the asset in prior years. Such reversal is recognized in the Restated Summary Statement of Profits and Losses unless the asset is carried at a revalued amount, in which case, the reversal is treated as a revaluation increase.

Goodwill and brand are tested for impairment annually and when circumstances indicate that the carrying value may be impaired.

Impairment is determined for goodwill and brand by assessing the recoverable amount of each CGU (or group of CGUs) to which the goodwill and brand relate to. When the recoverable amount of the CGU is less than it's carrying amount, an impairment loss is recognized. Impairment losses relating to goodwill cannot be reversed in future periods.

Intangible assets with indefinite useful lives are tested for impairment annually at the CGU level, as appropriate, and when circumstances indicate that the carrying value may be impaired.

## Inventories

Traded goods are valued at lower of cost and net realizable value. Cost includes cost of purchase and other costs incurred in bringing the inventories to their present location and condition. Cost is determined on a weighted average basis.

Net realizable value is the estimated selling price in the ordinary course of business, less estimated costs.

## **Revenue** recognition

Revenues are recognized when, or as, control of a promised goods or services transfers to client, in an amount that reflects the consideration to which we expect to be entitled in exchange for transferring those goods or services. To recognize revenues the following five step approach is applied: (i) identify the contract with a customer, (ii) identify the performance obligation in the contract, (iii) determine the transaction price, (iv) allocate the transaction price to the performance obligations in the contract, and (v) recognize revenues when a performance obligations is satisfied.

The following specific recognition criteria must also be met before revenue is recognized:

#### Revenue from sale of products

Revenue from the sale of products is recognized at a point in time when control of the products is transferred to the customer and there is no unfulfilled obligation that could affect the customer's acceptance of the products. Revenue from the sale of products is measured at the amount of "transaction price" as per Ind AS 115, net of returns and allowances, discounts and incentives.

#### Revenue from sale of services

Revenue from Hair Styling services is recognized on rendering services. Revenue from franchises is recognized as per the terms of the agreements. The amount recognized is at the predetermined price, the collection of which is reasonably certain. Revenue from educating students in hair styling is recognized on a time proportion basis. Revenue from listing services is received in the form of fees which is recognized prorate over the subscription / advertising agreement, usually ranging between one to twelve months.

#### Variable consideration

If the consideration in a contract includes a variable amount (discounts and incentives), we estimate the amount of consideration to which it will be entitled in exchange for transferring the goods/services to the customer and such discounts and incentives are estimated at contract inception and constrained until it is highly probable that a significant revenue reversal in the amount of cumulative revenue recognized will not occur when the associated uncertainty with the variable consideration is subsequently resolved. The rights of return and volume rebates give rise to variable consideration.

#### Rights of return

We use the expected value method to estimate the variable consideration given the large number of contracts that have similar characteristics. We then apply the requirements on constraining estimates of variable consideration in order to determine the amount of variable consideration that can be included in the transaction price. A refund liability is recognized for the goods that are expected to be returned (i.e., the amount not included in the transaction price). A right of return asset (and corresponding adjustment to cost of sales) is also recognized for the right to recover the goods from a customer.

## Volume rebates

We apply the most likely amount method or the expected value method to estimate the variable consideration in the contract. The selected method that best predicts the amount of variable consideration is primarily driven by the number of volume thresholds contained in the contract. The most likely amount is used for those contracts with a single volume threshold, while the expected value method is used for those with more than one volume threshold. We then apply the requirements on constraining estimates in order to determine the amount of variable consideration that can be included in the transaction price and recognized as revenue.

#### Customer wallet points

We have a wallet points programme, which allows customers to accumulate points that can be redeemed for subsequent purchase. The wallet points give rise to a separate performance obligation as they provide a material right to the customer.

A portion of the transaction price is allocated to the loyalty points awarded to customers based on relative stand-alone selling price and recognized as a contract liability until the points are redeemed. Revenue is recognized upon redemption of points by the customer.

When estimating the stand-alone selling price of the loyalty points, we consider the likelihood that the customer will redeem the points. We update our estimates of the points that will be redeemed on each reporting date and any adjustments to the contract liability balance are charged against revenue.

#### Interest income

Interest income is recognized on a time proportion basis taking into account the amount outstanding and the applicable interest rate. Interest income is included under the head "other income" in the Restated Ind AS Summary Statement of Profits and Losses.

#### Contract balances

#### Contract assets

A contract asset is the right to consideration in exchange for goods or services transferred to the customer. If we perform by transferring goods or services to a customer before the customer pays consideration or before payment is due, a contract asset

is recognized for the earned consideration that is conditional. Contract assets are subject to impairment assessment. Refer to accounting policies on impairment of financial assets in section 2.14 Financial instruments – initial recognition and subsequent measurement.

## Trade receivables

A trade receivable is recognized if an amount of consideration is unconditional (i.e., only the passage of time is required before payment of the consideration is due). Refer to accounting policies of financial assets.

# Contract liabilities

A contract liability is recognized if a payment is received or a payment is due (whichever is earlier) from the customer before we transfer the related goods or services. Contract liabilities are recognized as revenue when we perform under the contract (i.e., transfers control of the related goods or services to the customer).

# Leases

We assess at contract inception whether a contract is, or contains, a lease. That is, if the contract conveys the right to control the use of an identified asset for a period of time in exchange for consideration.

## We as a lessee

We apply a single recognition and measurement approach for all leases, except for short-term leases and leases of low-value assets. We recognize lease liabilities to make lease payments and right-of-use assets representing the right to use the underlying assets.

## Right-of-use assets

We recognize right-of-use assets at the commencement date of the lease (i.e., the date the underlying asset is available for use). Right-of-use assets are measured at cost, less any accumulated depreciation and impairment losses, and adjusted for any remeasurement of lease liabilities. The cost of right-of-use assets includes the amount of lease liabilities recognized, initial direct costs incurred, and lease payments made at or before the commencement date less any lease incentives received.

Right-of-use assets are depreciated on a straight-line basis over the shorter of the lease term and the estimated useful lives of the assets as follows:

Asset	Useful lives (years)
Buildings	2-9 years
Computers and peripherals	3 years

If ownership of the leased asset is transferred to us at the end of the lease term or the cost reflects the exercise of a purchase option, depreciation is calculated using the estimated useful life of the asset. The right-of-use assets are also subject to impairment. Refer to the accounting policy on impairment of non-financial assets.

## Lease liabilities

At the commencement date of the lease, we recognize lease liabilities measured at the present value of lease payments to be made over the lease term. The lease payments include fixed payments (including in substance fixed payments) less any lease incentives receivable, variable lease payments that depend on an index or a rate, and amounts expected to be paid under residual value guarantees. The lease payments also include the exercise price of a purchase option reasonably certain to be exercised by us and payments of penalties for terminating the lease if the lease term reflects exercising of the option to terminate. Variable lease payments that do not depend on an index or a rate are recognized as expenses in the period in which the event or condition that triggers the payment occurs.

In calculating the present value of lease payments, we use internal rate of return for the assets which were earlier classified under finance lease and incremental borrowing rate for right of use assets at the lease commencement date. After the commencement date, the amount of lease liabilities is increased to reflect the accretion of interest and reduced for the lease payments made. In addition, the carrying amount of lease liabilities is remeasured if there is a modification, a change in the lease term, a change in the lease payments (e.g., changes to future payments resulting from a change in an index or rate used to determine such lease payments) or a change in the assessment of an option to purchase the underlying asset.

We have adopted Ind AS 116 based on the modified retrospective approach wherein the present value of remaining lease payments as on the date of transition is recognized as the lease liability and the right-of-use asset is considered equal to the value of discounted lease liability.

#### Short-term leases and leases of low-value assets

We apply the short-term lease recognition exemption to our short-term leases (i.e., those leases that have a lease term of 12 months or less from the commencement date and do not contain a purchase option). It also applies the lease of low-value assets recognition exemption to leases that are considered to be low value. Lease payments on short-term leases and leases of low-value assets are recognized as expense on a straight-line basis over the lease term.

# **Employee Benefits**

## Short-term obligations

Liabilities for wages and salaries, including non-monetary benefits that are expected to be settled wholly within 12 months after the end of the period in which the employees render the related service are recognized in respect of employee's services up to the end of the reporting period and are measured at the amounts expected to be paid when the liabilities are settled. The liabilities are presented as current financial liabilities in the Restated Ind AS Summary Statement of Assets and Liabilities.

Accumulated leave, which is expected to be utilized within the next 12 months, is treated as short-term employee benefit. We measure the expected cost of such absences as the additional amount that we expect to pay as a result of the unused entitlement that has accumulated at the reporting date. We treat accumulated leave expected to be carried forward beyond twelve months, as long-term employee benefit for measurement purposes. Such long-term compensated absences are provided for based on the actuarial valuation using the projected unit credit method at the year-end. Actuarial gains/losses are immediately taken to the Restated Ind AS Summary Statement of Profit and Loss and are not deferred. We present the accumulated leave liability as a current liability in the Restated Ind AS Summary Statement of Assets and Liabilities since we do not have an unconditional right to defer our settlement for twelve months after the reporting date.

## Post-employment obligations

We operate the following post-employment schemes:

- (i) defined benefit plans gratuity, and
- (ii) defined contribution plans such as provident fund.

## Defined benefit plans – Gratuity obligations

The liability or asset recognized in the Restated Ind AS Summary Statement of Assets and Liabilities in respect of defined benefit gratuity plan is the present value of the defined benefit obligation at the end of the reporting period less the fair value of plan assets. The defined benefit obligation is calculated annually by an independent actuary using the projected unit credit method.

The present value of the defined benefit obligation is determined by discounting the estimated future cash outflows by reference to market yields at the end of the reporting period on government bonds that have term approximating the term of the related obligation. The net interest cost is calculated by applying the discount rate to the net balance of the defined benefit obligation and the fair value of plan assets.

Remeasurement gains and losses arising from experience adjustments and changes in actuarial assumptions are recognized in the period in which they occur, directly in OCI. They are included in retained earnings in the Restated Ind AS statement of changes in equity and in the Restated Ind AS Summary Statement of Assets and Liabilities. Such accumulated re-measurement balances are never reclassified into the Statement of Profit and Loss subsequently.

Changes in the present value of the defined benefit obligation resulting from plan amendments or curtailments are recognized immediately in Restated Ind AS Summary Profit or Loss as past service costs.

## Defined contribution plan

Retirement benefit in the form of provident fund scheme is the defined contribution plan. We have no obligation, other than the contribution payable. We recognize contribution payable to these schemes as an expenditure when an employee renders the related service.

## Employee share based payments

Our stock option plan is classified as equity settled transaction based on the constructive obligation for settlement of option in equity.

The cost of equity-settled transactions is determined by the fair value at the date when the grant is made using the Black-Scholes model.

That cost is recognized, together with a corresponding increase in employee stock option outstanding reserve in equity, over the period in which the performance and/or service conditions are fulfilled in employee benefits expense. The cumulative expense recognized for equity-settled transactions at each reporting date until the vesting date reflects the extent to which the vesting period has expired and our best estimate of the number of equity instruments that will ultimately vest. The expense or credit in the Restated Ind AS Summary Statement of Profit and Loss for a period represents the movement in cumulative expense recognized as at the beginning and end of that period and is recognized in employee benefits expense.

When the terms of an equity-settled award are modified, the minimum expense recognized is the grant date fair value of the unmodified award, provided the original vesting terms of the award are met. An additional expense, measured as at the date of modification, is recognized for any modification that increases the total fair value of the share-based payment transaction, or is otherwise beneficial to the employee. Where an award is cancelled by the entity or by the counterparty, any remaining element of the fair value of the award is expensed immediately through restated profit or loss.

Our employees are granted share appreciation rights ("SAR"), settled in cash up to May 30, 2022 and with effect from May 31, 2022, the scheme is modified as equity settled scheme. The liability for the share appreciation rights is measured, initially and at the end of each reporting period until settled, at the fair value of the SAR by applying an option pricing model, taking into account the terms and conditions on which the SAR were granted, and the extent to which the employees have rendered services to date.

When the terms of a cash-settled award are modified, the equity-settled share-based payment transaction is measured by reference to the fair value of the equity instruments granted at the modification date, the liability for the cash-settled sharebased payment transaction as at the modification date is derecognized on that date and the difference between the carrying amount of the liability derecognized and the amount of equity recognized on the modification date is recognized immediately in Restated Ind AS Summary Statement of Profit and Loss.

Subsequently with effect from December 15, 2022, the SAR Scheme was further amended and rechristened by us to Employee Stock Options Plan 2021 (ESOP Scheme 2021) ("December 2022 Amendment") to redesignate the erstwhile SAR as ESOP with a fixed conversion ratio. When the terms the equity-settled share-based payment transaction are modified, pre-modification valuation and post modification valuation is compared and if the value of post modification is lower than pre-modification, then the cost would be recognised based on original plan, however if the value of post modification is higher than pre-modification, then the original cost would continue to be accounted and for the additional fair value to the extent of vested options recognised in the statement of profit and loss and to the extent of unvested options, additional fair value is accounted over the remaining vesting period.

The dilutive effect of outstanding employee stock options is reflected as additional share dilution in the computation of diluted earnings per share.

## Financial instruments

A financial instrument is any contract that gives rise to a financial asset of one entity and a financial liability or equity instrument of another entity.

## Financial assets

## Initial recognition and measurement

All financial assets are recognized initially at fair value plus, in the case of financial assets not recorded at fair value through profit or loss, transaction costs that are attributable to the acquisition of the financial asset. Purchases or sales of financial assets that require delivery of assets within a time frame established by regulation or convention in the market place (regular way trades) are recognized on the trade date, i.e. the date that we commit to purchase or sell the asset.

## Subsequent measurement

For purposes of subsequent measurement, financial assets are classified in four categories:

- Debt instruments at amortized cost;
- Debt instruments at Fair Value Through Other Comprehensive income ("FVTOCI");
- Debt instruments and equity instruments at Fair Value Through Profit and Loss ("FVTPL"); and
- Equity instruments measured at Fair Value Through Other Comprehensive Income ("FVTOCI").

A 'debt instrument' is measured at the amortized cost, if both of the following conditions are met:

- (i) The asset is held within a business model whose objective is to hold assets for collecting contractual cash flows; and
- (ii) Contractual terms of the asset give rise on specified dates to cash flows that are solely payments of principal and interest ("SPPI") on the principal amount outstanding.

After initial measurement, such financial assets are subsequently measured at amortized cost using the effective interest rate ("**EIR**") method. Amortized cost is calculated by taking into account any discount or premium on acquisition and fees or costs that are an integral part of the EIR. The EIR amortization is included in finance income in the Restated Ind AS Summary Statement of Profit and Loss. The losses arising from impairment are recognized in the Restated Ind AS Summary Statement of Profit and Loss. This category generally applies to trade and other receivables.

A 'debt instrument' is classified as FVTOCI, if both of the following criteria are met:

- (i) The objective of the business model is achieved both by collecting contractual cash flows and selling the financial assets; and
- (ii) The asset's contractual cash flows represent SPPI.

Debt instruments included within the FVTOCI category are measured initially as well as at each reporting date at fair value. Fair value movements are recognized in OCI. However, we recognize interest income, impairment losses and foreign exchange gain or loss in the Restated Ind AS Statement of Profit and Loss. On de-recognition of the asset, cumulative gain or loss previously recognized in OCI is reclassified from the equity to the statement of profit and loss. Interest earned whilst holding FVTOCI debt instrument is reported as interest income using the EIR method.

FVTPL is a residual category for debt instruments. Any debt instrument, which does not meet the criteria for categorization as at amortized cost or as FVTOCI, is classified as at FVTPL. Debt instruments included within the FVTPL category are measured at fair value with all changes recognized in the Restated Ind AS Statement of Profit and Loss.

All equity investments in scope of Ind AS 109 are measured at fair value. Equity instruments which are held for trading are classified as at FVTPL. If we decide to classify an equity instrument as at FVTOCI, then all fair value changes on the instrument, excluding dividends, are recognized in the OCI. There is no recycling of the amounts from OCI to the Restated Ind AS Summary Statement of Profit and Loss, even on sale of the investments. Equity instruments included within the FVTPL category are measured at fair value with all changes recognized in the Restated Ind AS Summary Statement of Profit and Loss.

## **De-recognition**

A financial asset (or, where applicable, a part of a financial asset or part of a group of similar financial assets) is primarily derecognized (i.e. removed from the Restated Ind AS Summary Statement of Assets and Liabilities) when:

- The rights to receive cash flows from the asset have expired; or
- We have transferred our rights to receive cash flows from the asset and either (a) we have transferred substantially all the risks and rewards of the asset, or (b) we have neither transferred nor retained substantially all the risks and rewards of the asset, but has transferred control of the asset.

## Impairment of financial assets

In accordance with Ind AS 109, we apply expected credit loss ("ECL") model for measurement and recognition of impairment loss on the financial assets and credit risk exposure. We follow 'simplified approach' for recognition of impairment loss allowance on Trade receivables. The application of simplified approach does not require us to track changes in credit risk. Rather, it recognizes impairment loss allowance based on lifetime ECLs at each reporting date, right from its initial recognition.

For recognition of impairment loss on other financial assets and risk exposure, lifetime ECL is used. If, in a subsequent period, credit quality of the instrument improves such that there is no longer a significant increase in credit risk since initial recognition, then the entity reverts to recognizing impairment loss allowance based on twelve-month ECL.

Lifetime ECL are the expected credit losses resulting from all possible default events over the expected life of a financial instrument. The twelve-month ECL is a portion of the lifetime ECL which results from default events that are possible within twelve months after the reporting date. ECL is the difference between all contractual cash flows that are due to us in accordance with the contract and all the cash flows that we expect to receive (i.e., all cash shortfalls), discounted at the original EIR. ECL impairment loss allowance (or reversal) recognized during the year is recognized as income/ expense in the Restated Ind AS Summary Statement of Profit and Loss. This amount is reflected under the head 'other expenses' in the Restated Ind AS Summary Statement of Profit and Loss.

For assessing increase in credit risk and impairment loss, we combine financial instruments on the basis of shared credit risk characteristics with the objective of facilitating an analysis that is designed to enable significant increases in credit risk to be identified on a timely basis.

# Financial liabilities

## Initial recognition and measurement

All financial liabilities are recognized initially at fair value. Our financial liabilities include trade and other payables, and lease liabilities.

## Subsequent measurement

The measurement of financial liabilities depends on their classification. Financial liabilities at fair value through profit or loss include financial liabilities held for trading and financial liabilities designated upon initial recognition as fair value through profit or loss. Financial liabilities are classified as held for trading if they are incurred for the purpose of repurchasing in the near term. Separated embedded derivatives are also classified as held for trading unless they are designated as effective hedging instruments. Gains or losses on liabilities held for trading are recognized in the Restated Ind AS Summary Statement of Profit and Loss.

Financial liabilities designated upon initial recognition at fair value through profit or loss are designated as such at the initial date of recognition, and only if the criteria in Ind AS 109 are satisfied. For liabilities designated as FVTPL, fair value gains/losses attributable to changes in own credit risk are recognized in OCI. These gains/losses are not subsequently transferred to the Restated Ind AS Summary Statement of Profit and Loss. However, we may transfer the cumulative gain or loss within equity. All other changes in fair value of such liability are recognized in the Restated Ind AS Summary Statement of Profit and Loss.

After initial recognition, gains and losses are recognized in the Restated Ind AS Summary Statement of Profit and Loss when the liabilities are derecognized as well as through the EIR amortization process. Amortized cost is calculated by taking into account any discount or premium on acquisition and fees or costs that are an integral part of the EIR. The EIR amortization is included as finance costs in the statement of profit and loss.

# De-recognition

A financial liability is derecognized when the obligation under the liability is discharged or cancelled or expired. When an existing financial liability is replaced by another from the same lender on substantially different terms, or the terms of an existing liability are substantially modified, such an exchange or modification is treated as the de-recognition of the original liability and the recognition of a new liability. The difference in the respective carrying amounts is recognized in the Restated Ind AS Summary Statement of Profit and Loss.

## Reclassification of financial assets and liabilities

We determine classification of financial assets and liabilities on initial recognition. After initial recognition, no re-classification is made for financial assets which are equity instruments and financial liabilities.

For financial assets which are debt instruments, a re-classification is made only if there is a change in the business model for managing those assets. A change in the business model occurs when we either begin or cease to perform an activity that is significant to our operations. If we reclassify financial assets, it applies the re-classification prospectively from the re-classification date, which is the first day of the immediately next reporting period following the change in business model. We do not restate any previously recognized gains, losses (including impairment gains or losses) or interest.

## Offsetting of financial instruments

Financial assets and financial liabilities are offset, and the net amount is reported in the Restated Ind AS Summary Statement of Assets and Liabilities, if there is a currently enforceable legal right to offset the recognized amounts and there is an intention to settle on a net basis, to realize the assets and settle the liabilities simultaneously.

## Income taxes

## Income tax

Income tax assets and liabilities are measured at the amount expected to be recovered from or paid to the taxation authorities. The tax rates and tax laws used to compute the amount are those that are enacted or substantively enacted, at the reporting date in the countries where we operate and generate taxable income.

Current income tax relating to items recognized outside the Restated Ind AS Summary Statement of Profit and Loss is recognized outside the Restated Ind AS Summary Statement of Profit and Loss (either in OCI or in equity in correlation to the underlying transaction). Management periodically evaluates whether it is probable that the relevant taxation authority would accept an uncertain tax treatment that we have used or plan to use in our income tax filings, including with respect to situations

in which applicable tax regulations are subject to interpretation and establishes provisions, where appropriate. We shall reflect the effect of uncertainty for each uncertain tax treatment by using either the most likely method or expected value method, depending on which method predicts a better resolution of the treatment.

# Deferred tax

Deferred tax is provided on temporary differences between the tax bases of assets and liabilities and their carrying amounts for financial reporting purposes at the reporting date. Deferred tax liabilities and assets are recognized for all taxable temporary differences and deductible temporary differences, except:

- when the deferred tax liability or asset arises from the initial recognition of goodwill or an asset or liability in a transaction that is not a business combination and, at the time of the transaction, affects neither the accounting profit nor taxable profit or loss; and
- in respect of taxable temporary differences and deductible temporary differences associated with investments in subsidiary and associate when the timing of the reversal of the temporary differences can be controlled and it is probable that the temporary differences will not reverse in the foreseeable future.

Deferred tax assets are recognized to the extent that it is probable that taxable profit will be available against which the deductible temporary differences, and the carry forward of unused tax credits and unused tax losses can be utilized. The carrying amount of deferred tax assets is reviewed at each reporting date and reduced to the extent that it is no longer probable that sufficient taxable profit will be available to allow all or part of the deferred tax asset to be utilized. Unrecognized deferred tax assets are re-assessed at each reporting date and are recognized to the extent it has become probable that future taxable profits will allow the deferred tax asset to be recovered.

Deferred tax assets and liabilities are measured at the tax rates that are expected to apply in the year when the asset is realized or the liability is settled, based on tax rates (and tax laws) that have been enacted or substantively enacted at the reporting date. Deferred tax relating to items recognized outside the Restated Ind AS Summary Statement of Profit and Loss is recognized outside the Restated Ind AS Summary Statement of the underlying transaction).

Deferred tax assets and deferred tax liabilities are offset if a legally enforceable right exists to set off current tax assets against current tax liabilities and the deferred taxes relate to the same taxable entity and the same taxation authority.

# Segment reporting

## Identification of segments

An operating segment is our component that engages in business activities from which it may earn revenues and incur expenses (including revenues and expenses relating to transactions with our other components), whose operating results are regularly reviewed by our chief operating decision maker to make decisions about resources to be allocated to the segment and assess our performance, and for which discrete financial information is available. Our operating segments are reported in a manner consistent with the internal reporting provided to the chief operating decision maker.

Our operating businesses are organized and managed on a single segment considering the entire beauty and personal care products and related services as one single operating segment. The analysis of geographical segments is based on the location in which the customers are situated.

## Segment accounting policies

We prepare our segment information in conformity with the accounting policies adopted for preparing and presenting our restated summary statements as a whole.

The Board of directors is the Chief Operating Decision Maker and monitors the operating results of our business units as a whole for the purpose of making decisions about resource allocation and performance assessment.

## Earnings / (Loss) per share

Basic earnings per share are calculated by dividing the restated net profit or loss for the period attributable to equity shareholders (after deducting attributable taxes) by the weighted average number of equity shares outstanding during the period. The weighted average number of equity shares outstanding during the period is adjusted for events such as bonus issue, bonus element in a rights issue, share split, and reverse share split (consolidation of shares) that have changed the number of equity shares outstanding, without a corresponding change in resources. For the purpose of calculating diluted earnings per share, the restated net profit or loss for the period attributable to equity shareholders and the weighted average number of shares outstanding during the period are adjusted for the effects of all dilutive potential equity shares.

# Provisions

Provisions are recognized when we have a present obligation (legal or constructive) as a result of a past event, it is probable that an outflow of resources embodying economic benefits will be required to settle the obligation and a reliable estimate can be made of the amount of the obligation. When we expect some or all of a provision to be reimbursed, the reimbursement is recognized as a separate asset, but only when the reimbursement is virtually certain. The expense relating to a provision is presented in the Restated Ind AS Summary Statement of Profit and Loss, net of any reimbursement.

If the effect of the time value of money is material, provisions are discounted using a current pre-tax rate that reflects, when appropriate, the risks specific to the liability. When discounting is used, the increase in the provision due to the passage of time is recognized as a finance cost.

These estimates are reviewed at each reporting date and adjusted to reflect the current best estimates.

## **Contingent liabilities**

A contingent liability is a possible obligation that arises from past events whose existence will be confirmed by the occurrence or non-occurrence of one or more uncertain future events beyond our control or a present obligation that is not recognized because it is not probable that an outflow of resources will be required to settle the obligation. A contingent liability also arises in extremely rare cases where there is a liability that cannot be recognized because it cannot be measured reliably. We do not recognize a contingent liability but disclose its existence in the Restated Ind AS Summary Statements.

## Cash and cash equivalents

Cash and cash equivalents in the Consolidated Summary Statement of Assets and Liabilities and Restated Ind AS Summary Statement of Cash Flows comprise cash at banks and in hand and short-term deposits with an original maturity of three months or less that are readily convertible to a known amount of cash, which are subject to an insignificant risk of changes in value.

For the purpose of the Restated Ind AS Summary Statement of Cash Flows, cash and cash equivalents consist of cash and shortterm deposits, as defined above, net of outstanding bank overdrafts as they are considered an integral part of our cash management.

## **Borrowing Costs**

Borrowing costs directly attributable to the acquisition, construction or production of an asset that necessarily takes a substantial period of time to get ready for its intended use or sale are capitalised as part of the cost of the asset. All other borrowing costs are expensed in the period in which they occur. Borrowing costs consist of interest and other costs that an entity incurs in connection with the borrowing of funds. Borrowing cost also includes exchange differences to the extent regarded as an adjustment to the borrowing costs.

#### Significant accounting judgements, estimates and assumptions

The preparation of the Restated Ind AS Summary Statements requires management to make judgements, estimates and assumptions that affect the reported amounts of revenues, expenses, assets and liabilities, and the accompanying disclosures, and the disclosure of contingent liabilities. Uncertainty about these assumptions and estimates could result in outcomes that require a material adjustment to the carrying amount of assets or liabilities affected in future periods.

Other disclosures relating to our exposure to risks and uncertainties includes:

- Capital management Note 43;
- Financial risk management objectives and policies Note 42; and
- Sensitivity analyses disclosures Notes 35 and 42.

We base our assumptions and estimates on parameters available when the Restated Ind AS Summary Statements are prepared. Existing circumstances and assumptions about future developments, however, may change due to market changes or circumstances arising that are beyond our control. Such changes are reflected in the assumptions when they occur. The judgements, estimates and assumptions management has made which have the most significant effect on the amounts recognized in the Restated Ind AS Summary Statements are as below.

#### *Revenue from contracts with customers*

Sale of goods includes expected discounts and incentives that give rise to variable consideration. In estimating the variable consideration, we are required to use either the expected value method or the most likely amount method based on which

method better predicts the amount of consideration to which it will be entitled. We use the most likely amount methodology to determine the variable consideration.

We determine and update our assessment of expected discounts and incentives periodically and the accruals are adjusted accordingly. Estimates of expected discount and incentives are sensitive to changes in circumstances and our past experience regarding these amounts may not be representative of actual amounts in the future.

#### Leases

We determine the lease term as non-cancellable term of the lease, together with any periods covered by an option to extend the lease if it is reasonably certain to be exercised, or any periods covered by an option to terminate the lease, if it is reasonably certain not to be exercised. We apply judgement and consider all relevant factors that create an economic incentive in evaluating whether it is reasonably certain to exercise the option to renew or terminate the lease. After the commencement date, we reassess the lease term if there is a significant event or change in circumstances that is within our control and affects our ability to exercise or not to exercise the option to renew or terminate. In calculating the present value of lease payments, we use internal rate of return for the assets which were earlier classified under finance lease and incremental borrowing rate ("**IBR**") for right of use assets at the lease commencement date.

The IBR is the rate of interest that we would have to pay to borrow over a similar term, and with a similar security, the funds necessary to obtain an asset of a similar value to the right-of-use asset in a similar economic environment.

The IBR requires estimation when no observable rates are available or when they need to be adjusted to reflect the terms and conditions of the lease. We estimate the IBR using observable inputs (such as market interest rates), when available and makes entity-specific estimates, wherever required.

#### Impairment of financial assets

Provision for expected credit loss on trade receivables. The measurement of expected credit loss reflects a probability-weighted outcome, the time value of money and the best available forward-looking information. The correlation between historical observed default rates, forecast economic conditions and expected credit loss is a significant estimate. The amount of expected credit loss is sensitive to changes in circumstances and forecasted economic conditions. Our historical credit loss experience and forecast of economic conditions may not be representative of the actual default in the future.

#### Impairment of non-financial assets

Impairment exists when the carrying value of an asset or cash generating unit ("CGU") exceeds its recoverable amount, which is the higher of its fair value less costs of disposal and its value in use. The fair value less costs of disposal calculation is based on available data from binding sales transactions, conducted at arm's length, for similar assets or observable market prices less incremental costs for disposing of the asset. The value in use calculation is based on a discounted cash flow ("DCF") model. The cash flows are derived from the budget for future years and do not include restructuring activities that we are not yet committed to or significant future investments that will enhance the asset's performance of the CGU being tested. The recoverable amount is sensitive to the discount rate used for the DCF model as well as the expected future cash-inflows and the growth rate used for extrapolation purposes. These estimates are most relevant to goodwill recognized by us.

## Defined benefit plans

The cost of the defined benefit plan and the present value of the obligation are determined using actuarial valuation. An actuarial valuation involves various assumptions that may differ from actual developments in the future. These include the determination of the discount rate, expected return, future salary increases and mortality rates. Due to the complexities involved in the valuation and its long-term nature, a defined benefit obligation is highly sensitive to changes in these assumptions. All assumptions are reviewed at each reporting date.

The parameter most subject to change is the discount rate. In determining the appropriate discount rate for plans operated in India, the management considers the interest rates of government bonds where remaining maturity of such bond correspond to expected term of defined benefit obligation. The mortality rate is based on publicly available mortality tables. Those mortality tables tend to change only at interval in response to demographic changes. Future salary increases are based on expected future inflation rates.

#### Share-based payments

Estimating fair value for share-based payment transactions requires determination of the most appropriate valuation model, which is dependent on the terms and conditions of the grant. This estimate also requires determination of the most appropriate inputs to the valuation model including the expected life of the share option, volatility and dividend yield and making assumptions about them. For cash-settled share-based payment transactions, the liability needs to be remeasured at the end of each reporting period up to the date of settlement, with any changes in fair value recognized in the profit or loss. This requires

a reassessment of the estimates used at the end of each reporting period. The assumptions and models used for estimating fair value for share-based payment transactions are disclosed in Note 39.

#### **Business** Combination

In accounting for business combinations, judgment is required in identifying whether an identifiable intangible asset is to be recorded separately from goodwill. Additionally, estimating the acquisition date fair value of the identifiable assets acquired (including useful life estimates), liabilities assumed, and contingent consideration assumed involves management judgment. These measurements are based on information available at the acquisition date and are based on expectations and assumptions that have been deemed reasonable by management. Changes in these judgments, estimates, and assumptions can materially affect the results of operations. Estimates and judgments are continually evaluated. They are based on historical experience and other factors, including expectations of future events that may have a financial impact on the group and that are believed to be reasonable under the circumstances.

#### Fair value measurement of financial instruments

When the fair values of financial assets and financial liabilities recorded in the Consolidated financial statement cannot be measured based on quoted prices in active markets, their fair value is measured using internal valuation techniques. The inputs to these models are taken from observable markets where possible, but where this is not feasible, a degree of judgement is required in establishing fair values. Judgements include considerations of inputs such as liquidity risk, credit risk and volatility. Changes in assumptions about these factors could affect the reported fair value of financial instruments.

#### Key Components of Our Statement of Profit and Loss

The following descriptions set forth information with respect to the key components of our profit and loss statements.

#### **Total Income**

Total income consists of revenue from operations and other income.

*Revenue from operations*. Revenue from operations consists of (i) revenue from sale of products, representing the revenue we generated from the sale of products, net of discounts, incentives, duties and taxes under our brands; and (ii) revenue from sale of services, representing the revenue we generated from our salon services.

*Other income.* Other income primarily consists of interest income on investments and deposits with bank, unwinding of discount on security deposits, foreign exchange fluctuation gain (net), fair value gain on investments measured at FVTPL, gain on sale of investments measured at FVTPL, and other miscellaneous income.

## Expenses

Expenses include purchases of traded goods, increase in inventories of traded goods, employee benefits expenses, depreciation and amortisation expenses, finance costs, other expenses and change in fair valuation of preference shares.

*Purchases of traded goods*. Purchases of traded goods consist of the cost of goods purchased by us from contract manufacturers engaged by us to manufacture products for our brands.

*Changes in inventories of traded goods.* Changes in inventories of traded goods consists of net increases or decreases in inventories of traded goods.

*Employee benefits expenses.* Employee benefits expenses consists of salaries, wages and bonus, contribution to provident fund, gratuity, share-based payment expenses and staff welfare expenses.

Depreciation and amortisation expense. Depreciation and amortisation expense consists of depreciation of property, plant and equipment, depreciation of right-of-use-assets and amortisation of intangible assets.

*Finance costs*. Finance costs consist of interest on lease liabilities, interest on borrowings from bank, other interest charges and bank charges.

*Other expenses.* Other expenses primarily consist of advertisement expense, sales commission, freight and forwarding charges, software support expenses, customer acquisition cost, legal and professional charges and other miscellaneous expenses.

## Tax expense

Tax expense consists of current tax and deferred tax charges.

## **Our Results of Operations**

The following table sets forth the selected financial data from our Restated Ind AS Summary Statement of Profit and Loss for the Financial Years 2021, 2022 and 2023, and the three months periods ended June 30, 2022 and June 30, 2023, the components of which are also expressed as a percentage of total income for such period/years:

	months ended J 20	June 30, 23	months ended J 20	e three s period June 30, 22	For the ye March 3	<b>1, 2023</b>	For the year ended March 31, 2022		For the yea March 31	, 2021
	(₹ in millions)	(% of Total Income)	(₹ in millions)	(% of Total Income)	(₹ in millions)	(% of Total Income)	(₹ in millions)	(% of Total Income)	(₹ in millions)	(% of Total Income)
Income						í í í				
Revenue from operations	4,644.87	97.36%	3,122.45	98.64%	14,927.48	98.51%	9,434.65	97.83%	4,599.90	97.43%
Other income	126.10	2.64%	43.13	1.36%	225.20	1.49%	208.80	2.17%	121.11	2.57%
Total income (I)	4,770.97	100.00%	3,165.58	100.00%	15,152.68	100.00%	9,643.45	100.00%	4,721.01	100.00%
Expenses										
Purchases of traded goods	1,618.94	33.93%	1,225.22	38.70%	5,024.33	33.16%	3,047.68	31.60%	1,607.77	34.06%
Increase in inventories of										
traded goods	(273.26)	(5.73)%	(368.66)	(11.65)%	(556.90)	(3.68)%	(213.29)	(2.21)%	(280.71)	(5.95)%
Employee benefits				· /						
expenses	445.06	9.33%	387.48	12.24%	1,648.80	10.88%	788.46	8.18%	277.59	5.88%
Depreciation and										
amortization expenses	64.92	1.36%	48.15	1.52%	249.64	1.65%	68.95	0.71%	17.12	0.36%
Finance costs	14.75	0.31%	10.94	0.35%	66.63	0.44%	30.05	0.31%	9.75	0.21%
Other expenses	2,561.03	53.68%	2,002.76	63.27%	8,583.71	56.65%	5,697.21	59.08%	2,723.15	57.68%
Change in fair valuation			/							
of preference shares	-		-			_		_	13,612.43	288.34%
Total expenses (II)	4,431.44	92.88%	3,305.89	104.43%	15,016.10	99.10%	9,419.06	97.67%	17,967.10	380.58%
Restated Profit / (Loss)										
before Exceptional										
Items and Taxes (III=I-										(280.58)
II)	339.53	7.12%	(140.31)	(4.43)%	136.57	0.90%	224.39	2.33%	(13246.09)	%
Exceptional Items (IV)										
Impairment loss on goodwill and other					(1.54(.07)	(10.21)0/				
intangible assets		—	—		(1,546.97)	(10.21)%	—	—	—	—
Restated profit/(loss)										(200 50)
before tax	220.52	7 100/	(1.40.21)	(4.42).0/	(1 410 40)	(0.21)0/	224.20	2 220/	(12 24( 00)	(280.58)
(V = III + IV)	339.53	7.12%	(140.31)	(4.43)%	(1,410.40)	(9.31)%	224.39	2.33%	(13,246.09)	%
Tax expenses	02 (7	1.7(0/	1.00	0.120/	171 70	1.120/	(4.1.1	0.((0)	(1.00	1.210/
Current tax	83.67	1.76%	4.06	0.13%	171.78	1.13%	64.11	0.66%	61.89	1.31%
Deferred tax	0.71	0.100/	(00.11)	(0.02)0/	(72.52)	(0.40)0/	15.05	0.170/	1417	0.200/
charge/(credit)	8.71	0.18%	(29.11)	(0.92)%	(72.52)	(0.48)%	15.85	0.17%	14.17	0.30%
Total tax expenses (VI)	92.38	1.94%	(25.05)	(0.79)%	99.26	0.65%	79.96	0.83%	76.06	1.61%
Restated profit/(loss) for										(202.10)
the period / year (VII =	247.15	5 100/	(115.30)	(2 (1))	(1 500 ( 0	(0.000)	144.42	1 500/	(12 222 15)	(282.19)
V – VI)	247.15	5.18%	(115.26)	(3.64)%	(1,509.66)	(9.96)%	144.43	1.50%	(13,322.15)	%

Note:

(1) Change in fair valuation of preference shares refers to the change in the fair value of liability which has been recognized as an expense in our Restated Summary Statement of Profit and Loss for Financial Years 2021 in accordance with Ind AS 32. The liability relates to non-cumulative compulsorily convertible preferences shares ("NCCCPS") issued by us to certain investors i.e., PXV VI, Sequoia Capital, Stellaris, Fireside Ventures Fund, and Sofina. The NCCCPS holders, pursuant to their shareholders' agreement with us, have exit rights which require us to buy back shares that are held by them. Since this redemption feature of the NCCCPS is conditional upon an event not under our control, which may require us to pay cash upon redemption, the NCCCPS were classified as liability at fair value as at March 31, 2020 and the year ended March 31, 2021, as per Ind AS. The change in the fair value of the liability was recognized as an expense in the Restated Summary Statement of Profits and Loss for Financial Years 2021 in accordance with Ind AS 32. Subsequently, on April 1, 2021, the NCCCPS holders have agreed to waive the buy-back rights granted to them pursuant to the shareholders' agreement. Hence, the NCCCPS was no longer classified as a debt instrument with effect from April 1, 2021 and instead was classified as instruments entirely in the nature of equity. As a result, as of April 1, 2021, the fair value of NCCCPS amounting to ₹19,539.99 million has been classified from borrowings to instruments in the nature of equity. It he extent of ₹17,929.34 million and ₹1,610.65 million, representing securities premium on the NCCCPS that has been reclassified to other equity. Further, change in fair valuation of preference shares is no longer recognized as an expense in our Restated Summary Statement of Profit and Loss for the Financial Year 2022, Financial Year 2023 and the three months period ended June 30, 2022 and June 30, 2023. For further details, see "Capital Structure" on page 87.

# Three months period ended June 30, 2023 compared to three months period ended June 30, 2022

## Income

*Total income.* Total income increased by 50.71% to ₹4,770.97 million for the three months period ended June 30, 2023 from ₹3,165.58 million for the three months period ended June 30, 2022, primarily due to an increase in revenue from operations.

*Revenue from operations*. Revenue from operations increased by 48.76% to ₹4,644.87 million for the three months period ended June 30, 2023 from ₹3,122.45 million for the three months period ended June 30, 2022 primarily due to an increase in sale of products to ₹4,527.94 million for the three months period ended June 30, 2023 from ₹2,958.85 million for the three months period ended June 30, 2023 from ₹2,958.85 million for the three months period ended June 30, 2023 from ₹2,958.85 million for the three months period ended June 30, 2023 from ₹2,958.85 million for the three months period ended June 30, 2023 from ₹2,958.85 million for the three months period ended June 30, 2023 from ₹2,958.85 million for the three months period ended June 30, 2023 from ₹2,958.85 million for the three months period ended June 30, 2023 from ₹2,958.85 million for the three months period ended June 30, 2023 from ₹2,958.85 million for the three months period ended June 30, 2023 from ₹2,958.85 million for the three months period ended June 30, 2023 from ₹2,958.85 million for the three months period ended June 30, 2023 from ₹2,958.85 million for the three months period ended June 30, 2023 from ₹2,958.85 million for the three months period ended June 30, 2023 from ₹2,958.85 million for the three months period ended June 30, 2023 from ₹2,958.85 million for the three months period ended June 30, 2023 from ₹2,958.85 million for the three months period ended June 30, 2023 from ₹2,958.85 million for the three months period ended June 30, 2023 from ₹2,958.85 million for the three months period ended June 30, 2023 from ₹2,958.85 million for the three months period ended June 30, 2023 from ₹2,958.85 million for the three months period ended June 30, 2023 from ₹2,958.85 million for the three months period ended June 30, 2023 from ₹2,958.85 million for the three months period ended June 30, 2023 from ₹2,958.85 million for the three months period ended June 30, 2023 from ₹2,958.85 million for the three months period ended June 30, 2023 from ₹2,958.

This increase was primarily on account of an increase in demand and sales of products under our flagship Mamaearth brand, which contributed a substantial majority of our revenue from operations, the scaling up of newer brands during the three months period ended June 30, 2023 and an increase in sales from our offline channel. Under the Mamaearth brand, we had higher sales of products across the face care, hair care, body care, baby care and color care categories. During the three months period ended June 30, 2023, we introduced 109 new SKUs (across all our brands) in the BPC market in India, which contributed to a 25.46% absolute increase in revenue from operations during the three months period ended June 30, 2022. In volume terms, our total units delivered (across all our brands) increased from ₹16.54 million during the three months period ended June 30, 2022 to ₹23.84 million the three months period ended June 30, 2023, representing a 44.14% increase in total units delivered (across all our brands) for the same period.

During the three months period ended June 30, 2023, we also expanded our offline distribution channel, which allowed us to access a wider consumer base, thereby contributing to the increased sale of our products. Revenues from our offline and online channels across all our brands amounted to ₹1,554.76 million and ₹2,973.18 million, respectively during the three months period ended June 30, 2023, representing 33.47% and 64.01% of our revenue from operations, respectively for the same period; as compared to ₹996.20 million and ₹1,962.65 million, respectively during the three months period ended June 30, 2022, representing 31.90% and 62.86% of our revenue from operations, respectively for the same period.

*Other income.* Other income increased by 192.37% to ₹126.10 million for the three months period ended June 30, 2023 from ₹43.13 million for the three months period ended June 30, 2022 primarily due to an increase in fair value gain on investments measured at FVTPL and gain on lease modification.

## Expenses

*Cost of goods sold.* Our cost of goods sold increased by 57.10% to ₹1,345.68 million for the three months period ended June 30, 2023 from ₹856.56 million for the three months period ended June 30, 2022, primarily due to increases in purchases of traded goods and inventories of traded goods, as set forth below:

- (i) *Purchases of traded goods*. Purchases of traded goods increased by 32.13% to ₹1,618.94 million for the three months period ended June 30, 2023 from ₹1,225.22 million for the three months period ended June 30, 2022, primarily due to an increase in the volume of traded goods purchased by us during the three month period ended June 30, 2023 in line with the increase in sale of products during the three month period ended June 30, 2023; and
- (ii) Increase in inventories of traded goods. The increase in inventories of traded goods was ₹273.26 million for the three months period ended June 30, 2023. We had inventories aggregating to ₹1,238.46 million at the beginning of the three months period ended June 30, 2023 and inventories aggregating to ₹1,511.72 million at the end of the three months period ended June 30, 2023. This increase in inventory was due to higher purchases of products sold by us on account of the introduction of newer brands during the Financial Year 2023 and to support the growth in our business during the three month period ended June 30, 2023.

*Employee benefits expense*. Employee benefits expense increased by 14.86% to ₹445.06 million for the three months period ended June 30, 2023 from ₹387.48 million for the three months period ended June 30, 2022 primarily due to an increase in salaries, wages and bonus to ₹362.66 million from ₹298.97 million for the three months period ended June 30, 2022. This increase was mainly attributable to an increase in the number of our total employees. Salary increments and higher annual bonus payments during the three months period ended June 30, 2023 (as a result of a number of our employees achieving performance targets) also contributed to an increase in our salaries, wages and bonus. In the three month period ended June 30, 2023, we also had an increase in our contribution to provident and other funds to ₹5.83 million from ₹4.19 million in the three months period ended June 30, 2022. This was partially offset by a decrease in gratuity to ₹1.70 million in the three months period ended June 30, 2023 from ₹8.46 million in the three months period ended June 30, 2022, a decrease in share based payments expenses (cash settled) from ₹6.65 million in the three months period ended June 30, 2023 to ₹5.679 million in the three months period ended June 30, 2023 and a decrease in share based payments expenses (cash settled) to nil from ₹7.59 million in the three months period ended June 30, 2023 and a decrease in share based payments expenses (cash settled) to nil from ₹7.59 million in the three months period ended June 30, 2023 and a decrease in share based payments expenses (cash settled) to nil from ₹7.59 million in the three months period ended June 30, 2022.

Depreciation and amortization expense. Depreciation and amortization expense increased by 34.83% to ₹64.92 million for the three months period ended June 30, 2023 from ₹48.15 million for the three months period ended June 30, 2022 primarily due to an increase in depreciation of property, plant and equipment to ₹11.09 million for the three months period ended June 30, 2023 from ₹3.37 million for the three months period ended June 30, 2023 from ₹48.98 million for the three months period ended June 30, 2023 from ₹25.47 million for the three months period ended June 30, 2022. This was offset by a decrease in amortization of intangible assets to ₹4.85 million for the three months period ended June 30, 2023 from ₹19.31 million for the three months period ended June 30, 2022. The increase in the depreciation of right-of-use-assets was mainly on account of new leases for EBOs. The decrease in the amortization of intangible assets was primarily on account of new leases for EBOs. The decrease in the amortization of intangible assets was primarily on account of new leases for EBOs. The decrease in the amortization of intangible assets was primarily on account of new leases for EBOs. The decrease in the amortization of intangible assets was primarily on account of any software pertaining to Just4kids during the three months period ended June 30, 2023.

*Finance costs.* Finance costs increased by 34.83% to ₹14.75 million for the three months period ended June 30, 2023 from ₹10.94 million for the three months period ended June 30, 2022 primarily due to increases in interest on lease liabilities to ₹12.23 million for the three month period ended June 30, 2023 from ₹9.27 million for the three month period ended June 30, 2023, and an increase in bank charges to ₹0.93 million for the three month period ended June 30, 2022. The increase in interest on lease liabilities was mainly on account of new leases for EBOs during the three months period ended June 30, 2023.

*Other expenses.* Other expenses increased by 27.88% to ₹2,561.03 million for the three months period ended June 30, 2023 from ₹2,002.76 million for the three months period ended June 30, 2022 primarily due to:

- (i) an increase in advertisement expense by 25.93% to ₹1,625.12 million during the three months period ended June 30, 2023, as compared to ₹1,290.49 million during the three months period ended June 30, 2022, mainly on account of increased expenditure towards traditional advertising and sales promotion activities such as television and print media advertising, and other digital and channel advertising and sales promotion activities such as collaborations with celebrity brand ambassadors, to promote and improve the visibility of our newer brands;
- (ii) an increase in freight and forwarding charges by 54.67% to ₹443.53 million during the three months period ended June 30, 2023 from ₹286.75 million during the three months period ended June 30, 2022, mainly on account of an increase in sales through our online channel; and
- (iii) an increase in sales commission by 15.42% to ₹110.39 million during the three months period ended June 30, 2023 from ₹95.64 million during the three months period ended June 30, 2022, mainly on account of an overall increase in sales through the D2C channel.

*Tax expenses.* Our total tax expenses increased by 468.78% to ₹92.38 million for the three months period ended June 30, 2023 from ₹(25.05) million for the three months period ended June 30, 2022, primarily due to higher current tax and deferred tax charge during the three months period ended June 30, 2023. Our tax expenses during the three months period ended June 30, 2023. Our tax expenses during the three months period ended June 30, 2023. Our tax expenses during the three months period ended June 30, 2023 comprised a current tax of ₹83.67 million and a deferred tax charge of ₹8.71 million; while our tax expenses during the three months period ended June 30, 2022 comprised a current tax of ₹4.06 million and a deferred tax credit of ₹29.11 million. Our deferred tax charge during the three months period ended June 30, 2023 was primarily on account of the higher current tax incurred on account of the profit recorded for the three month period ended June 30, 2023.

*Restated profit for the period.* As a result of the foregoing, we reported a restated profit of ₹247.15 million for the three months period ended June 30, 2023 as compared to a restated loss of ₹115.26 million for the three months period ended June 30, 2022.

## Financial Year 2023 compared to Financial Year 2022

## Income

*Total income.* Total income increased by 57.13% to ₹15,152.68 million in Financial Year 2023 from ₹9,643.45 million in Financial Year 2022, primarily due to an increase in revenue from operations.

*Revenue from operations*. Revenue from operations increased by 58.22% to ₹14,927.48 million in Financial Year 2023 from ₹9,434.65 million in Financial Year 2022, primarily due to an increase in sale of products to ₹14,255.12 million in Financial Year 2023 from ₹9,318.74 million in Financial Year 2022.

This increase was primarily on account of an increase in demand and sales of products under our flagship Mamaearth brand, which contributed a substantial majority of our revenue from operations, the addition of newer brands during the financial year and an increase in sales from our offline channel. Under the Mamaearth brand, we had higher sales of products across the face care, hair care, body care, baby care and color care categories (including from new products launched under the existing brands during Financial Year 2023). Further, in Financial Year 2023, we also acquired the Dr. Sheth's brand and sales under this brand along with products under our Aqualogica, Ayuga, The Derma Co. and BBlunt brands) contributed to an increase in total sale of products for Financial Year 2023. In Financial Year 2023, we introduced 301 new SKUs (across all our brands) in the BPC market in India, which contributed to a 56.58% absolute increase in revenue from operations during Financial Year 2023, as

compared to Financial Year 2022. In volume terms, our total units delivered (across all our brands) increased from 45.02 million in Financial Year 2022 to ₹75.74 million in Financial Year 2023, representing a 68.23% increase in total units delivered (across all our brands) for the same period.

In Financial Year 2023, we also expanded our offline distribution channel, which allowed us to access a wider consumer base, thereby contributing to the increased sale of our products during the year. Revenues from our offline and online channels across all our brands amounted to ₹5,394.08 million and ₹8,861.04 million, respectively in Financial Year 2023, representing 36.14% and 59.36% of our revenue from operations (including sale of services), respectively for the same period; as compared to ₹2,723.38 million and ₹6,595.34 million, respectively in Financial Year 2022, representing 28.87% and 69.91% of our revenue from operations (including sale of services), respectively for the same period.

*Other income.* Other income increased by 7.85% to ₹225.20 million in Financial Year 2023 from ₹208.80 million in Financial Year 2022, primarily due to an increase in interest income on account of increased investments in fixed deposits.

# Expenses

*Cost of goods sold*. Our cost of goods sold increased by 57.61% to ₹4,467.33 million in Financial Year 2023 from ₹2,834.39 million in Financial Year 2022, primarily due to increases in purchases of traded goods and inventories of traded goods, as set forth below:

- (i) *Purchases of traded goods*. Purchases of traded goods increased by 64.85% to ₹5.024.23 million in Financial Year 2023 from ₹3,047.68 million in Financial Year 2022, primarily due to an increase in the volume of traded goods purchased by us during Financial Year 2023 in line with the increase in sale of products during Financial Year 2023; and
- (ii) Increase in inventories of traded goods. The increase in inventories of traded goods was ₹556.90 million in Financial Year 2023. We had inventories aggregating to ₹671.38 million at the beginning of Financial Year 2023 and inventories aggregating to ₹1,238.46 million at the end of Financial Year 2023. This increase in inventories of traded goods during Financial Year 2023 was primarily due to higher inventories maintained by us to support, promote and improve the visibility of our newer brands, namely (a) BBlunt and Dr. Sheth's, which were acquired in Financial Year 2022 and Financial Year 2023, respectively, and (b) Aqualogica and Ayuga, which were both launched in Financial Year 2022.

*Employee benefits expense*. Employee benefits expense increased by 109.12% to ₹1,648.80 million in Financial Year 2023 from ₹788.46 million in Financial Year 2022, primarily due to an increase in salaries, wages and bonus to ₹1,278.31 million in Financial Year 2023 from ₹560.61 million in Financial Year 2022. This increase was mainly attributable to the acquisitions of BBlunt and Momspresso which led to the full year recognition of employee benefits expenses in Financial Year 2023 and the consequent increase in the number of our total employees to 1,063 as of March 31, 2023 from 507 as of March 31, 2022 on account of these acquisitions. Salary increments and higher annual bonus payments in Financial Year 2023 (as a result of a number of our employees achieving performance targets) also contributed to an increase in our salaries, wages and bonus. In Financial Year 2022, gratuity to ₹31.03 million from ₹14.40 million in Financial Year 2022 and share based payments expenses (cash settled) to ₹7.59 million in Financial Year 2023 from ₹20.15 million in Financial Year 2022. Furthermore, the increase in employee benefits expense was attributable to an increase in fair value per share, the full year 2022. Furthermore, the increase in employee benefits expense was attributable to an increase in fair value per share, the full year 2023.

Depreciation and amortization expense. Depreciation and amortization expense increased by 262.08% to ₹249.64 million in Financial Year 2023 from ₹68.95 million in Financial Year 2022, primarily due to an increase in depreciation of property, plant and equipment to ₹25.72 million in Financial Year 2023 from ₹7.56 million in Financial Year 2022, an increase in depreciation of right-of-use-assets to ₹152.38 million in Financial Year 2023 from ₹50.87 million in Financial Year 2022 and an increase in amortization of intangible assets to ₹71.54 million in Financial Year 2023 from ₹10.52 million in Financial Year 2022. The increase in the depreciation of right-of-use-assets was mainly on account of new leases for EBOs. The increase in the amortization of intangible assets was primarily on account of amortisation of design and formulation acquired through business acquisitions.

*Finance Costs.* Finance costs increased by 121.73% to ₹66.63 million in Financial Year 2023 from ₹30.05 million in Financial Year 2022, primarily due to increases in interest on lease liabilities to ₹55.65 million in Financial Year 2023 from ₹25.75 million in Financial Year 2022, and an increase in bank charges to ₹5.61 million in Financial Year 2023 from ₹3.25 million in Financial Year 2022. The increase in interest on lease liabilities was mainly on account of new leases for EBOs.

*Other expenses.* Other expenses increased by 50.67% to ₹8.583.71 million in Financial Year 2023 from ₹5,697.21 million in Financial Year 2022, primarily due to:

(i) an increase in advertisement expense by 35.46% to ₹5,302.78 million in Financial Year 2023, as compared to ₹3,914.74 million for the Financial Year 2022, mainly on account of increased expenditure towards traditional advertising and sales

promotion activities such as television and print media advertising, and other digital and channel advertising and sales promotion activities such as collaborations with celebrity brand ambassadors, to promote and improve the visibility of our newer brands;

- (ii) an increase in freight and forwarding charges by 56.94% to ₹1,442.41 million in Financial Year 2023 from ₹919.07 million in Financial Year 2022, mainly on account of an increase in sales through our online channel; and
- (iii) an increase in sales commission by 54.17% to ₹442.28 million in Financial Year 2023 from ₹286.88 million in Financial Year 2022, mainly on account of an overall increase in sales through e-commerce marketplaces.

# **Exceptional Items**

Impairment loss on goodwill and other intangible assets. Our impairment loss on goodwill and other intangible assets increased to ₹1,546.97 million in Financial Year 2023 from nil in Financial Year 2022, primarily due to the management decision to scale down the majority of the business verticals of Momspresso, a content platform operating under our Subsidiary, Just4Kids Services Private Limited, which we acquired in December 2021. We acquired Momspresso to expand content and influencer management capabilities and to strengthen content creation capabilities by enabling the access to a large and ready library of the relevant content of Momspresso. However, our performance and profitability was deteriorating with the business significantly underperforming and business synergies envisaged from the investment could not be realized despite best efforts of the management. Our impairment loss on goodwill and other intangible assets in Financial Year 2023 was on account of:

- an impairment loss on goodwill of ₹1,360.63 million;
- impairment loss on software of ₹19.14 million; and
- impairment loss on trademarks of ₹167.20 million.

## Tax Expenses

*Total Tax expenses.* Our total tax expenses increased by 24.14% to ₹99.26 million for the Financial Year 2023 from ₹79.96 million for the Financial Year 2022, primarily due to an increase in current tax for the Financial Year 2023 which was offset by a deferred tax credit in the Financial Year. Our tax expenses for the Financial Year 2023 comprised a current tax of ₹171.78 million and a deferred tax credit of ₹72.52 million; while our tax expenses for the Financial Year 2022 comprised a current tax of ₹64.11 million and a deferred tax charge of ₹15.85 million. Our deferred tax income for the Financial Year 2023 was higher than the Financial Year 2022 primarily on account of deferred tax income recognised on termination of deferred tax liabilities related to software and brands impaired in the Financial Year 2023.

*Restated loss for the year*. As a result of the foregoing, we reported a restated loss of ₹1,509.66 million in Financial Year 2023 as compared to a restated profit of ₹144.43 million in Financial Year 2022.

## Financial Year 2022 compared to Financial Year 2021

## Income

*Total income.* Total income increased by 104.27% to ₹9,643.45 million in Financial Year 2022 from ₹4,721.01 million in Financial Year 2021, primarily due to an increase in revenue from operations.

*Revenue from operations.* Revenue from operations increased by 105.11% to ₹9,434.65 million in Financial Year 2022 from ₹4,599.90 million in Financial Year 2021, primarily due to an increase in sale of products to ₹9,318.74 million in Financial Year 2022 from ₹4,599.90 million in Financial Year 2021.

This increase was primarily on account of an increase in demand and sales of products under our flagship Mamaearth brand, which contributed a substantial majority of our revenue from operations. Under the Mamaearth brand, we had higher sales of products across the face care, hair care, body care and baby categories (including from new products launched under the same brand during Financial Year 2022). Further, in Financial Year 2022, we also launched our Aqualogica and Ayuga brands, and sales of products under these brands (along with products under our The Derma Co. brand) also contributed a small proportion of our total sale of products for Financial Year 2022. In volume terms, our total units delivered (across all our brands) increase in total units delivered (across all our brands) for the same period.

In Financial Year 2022, we also expanded our offline distribution channel, which allowed us to access a wider consumer base, thereby contributing to the increased sale of our products during the year. Revenues from our offline and online channels across all our brands amounted to ₹2,723.38 million and ₹6,595.34 million, respectively in Financial Year 2022, representing 28.87% and 69.91% of our revenue from operations, respectively for the same period; as compared to ₹856.97 million and ₹3,742.93

million, respectively in Financial Year 2021, representing 18.63% and 81.37% of our revenue from operations, respectively for the same period.

*Other income.* Other income increased by 72.41% to ₹208.80 million in Financial Year 2022 from ₹121.11 million in Financial Year 2021, primarily due to an increase in interest income on investments to ₹54.41 million in Financial Year 2022 from ₹15.10 million in Financial Year 2021, which was primarily from bonds and debentures, an increase in interest income on deposits with bank to ₹11.45 million in Financial Year 2022 from ₹4.03 million in Financial Year 2021, an increase in gain on sale of investments measured at FVTPL to ₹43.46 million in Financial Year 2022 from ₹22.21 million in Financial Year 2021, which was primarily from mutual funds, and an increase in fair value gain on investments measured at FVTPL to ₹88.84 million for the Financial Year 2022 from ₹76.64 million in Financial Year 2021.

# Expenses

*Cost of goods sold.* Our cost of goods sold increased by 113.58% to ₹2,834.39 million in Financial Year 2022 from ₹1,327.06 million in Financial Year 2021, primarily due to increases in purchases of traded goods and inventories of traded goods, as set forth below:

- (i) Purchases of traded goods. Purchases of traded goods increased by 89.56% to ₹3,047.68 million in Financial Year 2022 from ₹1,607.77 million in Financial Year 2021, primarily due to an increase in the volume of traded goods purchased by us during Financial Year 2022 in line with the increase in sale of products during Financial Year 2022; and
- (ii) Increase in inventories of traded goods. The increase in inventories of traded goods was ₹213.29 million in Financial Year 2022. We had inventories aggregating to ₹417.42 million at the beginning of Financial Year 2022 and inventories aggregating to ₹671.38 million at the end of Financial Year 2022. This increase in inventory was due to higher purchases of products sold by us to support the greater scale of our business during Financial Year 2022.

*Employee benefits expense*. Employee benefits expense increased by 184.04% to ₹788.46 million in Financial Year 2022 from ₹277.59 million in Financial Year 2021, primarily due to an increase in salaries, wages and bonus to ₹560.61 million in Financial Year 2022 from ₹215.69 million in Financial Year 2021. This increase was mainly attributable to an increase in the number of senior management personnel during the year and also an increase in our sales force, as we expanded our offline distribution channel. Our total employees increased to 507 as of March 31, 2022 from 285 as of March 31, 2021. Further, salary increments with effect from June 2021 and higher annual bonus payments in Financial Year 2022 (as a result of a number of our employees achieving performance targets), and an increase in share-based payment expenses (equity settled) to ₹167.75 million in Financial Year 2022 from ₹41.54 million in Financial Year 2021 and an increase in share-based payment expenses (cash settled) to ₹20.15 million in Financial Year 2022 from nil in Financial Year 2021, also contributed to the increase in our employee benefits expense. The number of employees enrolled in our ESOP 2018 scheme increased to 58 employees as of March 31, 2022 from 26 employees as of March 31, 2021. Further, the number of employees enrolled in our SARs scheme increased to 369 employees as of March 31, 2022 from none as of March 31, 2021.

Depreciation and amortization expense. Depreciation and amortization expense increased by 302.75% to ₹68.95 million in Financial Year 2021, primarily due to an increase in depreciation of property, plant and equipment to ₹7.56 million in Financial Year 2022 from ₹2.97 million in Financial Year 2021, an increase in depreciation of right-of-use-assets to ₹50.87 million in Financial Year 2022 from ₹14.14 million in Financial Year 2021. The increase in the depreciation of right-of-use-assets to ₹10.52 million in Financial Year 2022 from ₹0.01 million in Financial Year 2021. The increase in the depreciation of right-of-use-assets was mainly on account of new long-term leases for office space, new EBOs, and warehouses in Bangalore and Pataudi. The increase in the amortization of intangible assets was primarily on account of the acquisition of Just4Kids and BBlunt during the Financial Year 2022.

*Finance Costs.* Finance costs increased by 208.21% to ₹30.05 million in Financial Year 2022 from ₹9.75 million in Financial Year 2021, primarily due to increases in interest on lease liabilities to ₹25.75 million in Financial Year 2022 from ₹8.05 million in Financial Year 2021 and an increase in bank charges from ₹0.54 million in Financial Year 2021 to ₹3.25 million in Financial Year 2022. The increase in interest on lease liabilities was mainly on account of increased rent payable towards new office space, premises for our new EBOs and the additional warehouses leased during Financial Year 2022.

*Other expenses.* Other expenses increased by 109.21% to ₹5,697.21 million in Financial Year 2022 from ₹2,723.15 million in Financial Year 2021, primarily due to:

- (i) an increase in advertisement expense by 120.01% to ₹3,914.74 million in Financial Year 2022, as compared to ₹1,779.38 million for the Financial Year 2021, mainly on account of increased expenditure towards traditional advertising and sales promotion activities such as television and print media advertising, and other digital and channel advertising and sales promotion activities such as collaborations with celebrity brand ambassadors, to promote and improve the visibility of our brands;
- (ii) an increase in freight and forwarding charges by 69.09% to ₹919.07 million in Financial Year 2022 from ₹543.53 million in Financial Year 2021, mainly on account of an increase in sales through our online channel; and

(iii) an increase in sales commission by 113.63% to ₹286.88 million in Financial Year 2022 from ₹134.29 million in Financial Year 2021, mainly on account of an overall increase in sales through e-commerce marketplaces.

Change in fair valuation of preference shares. The was no change in fair valuation of preference shares during Financial Year 2022 as compared to ₹13,612.43 million in Financial Year 2021. On April 1, 2021, as the NCCCPS holders had agreed to waive the buy-back rights granted to them pursuant to their shareholders' agreement with us, there was no change in fair valuation of preference shares during Financial Year 2022. Thus, the change in fair valuation of preference shares was only incurred as a non-cash expense in Financial Years 2021 and 2020. For details relating to change in fair valuation of preference shares, see Note 1 to the table under "— Our Results of Operations" above.

*Total Tax expenses.* Our total tax expenses increased by 5.13% to ₹79.96 million for the Financial Year 2022 from ₹76.06 million for the Financial Year 2021, primarily due to higher current tax and deferred tax charge during the financial year. Our tax expenses for the Financial Year 2022 comprised a current tax of ₹64.11 million and a deferred tax charge of ₹15.85 million; while our tax expenses for the Financial Year 2021 comprised a current tax of ₹61.89 million and a deferred tax charge of ₹14.17 million. Our deferred tax charge for the Financial Year 2022 was higher than the Financial Year 2021 primarily on account of higher deferred tax charge in relation to intangible assets acquired and fair value gain on investments.

Restated profit/(loss) for the year. As a result of the foregoing, we reported a restated profit of ₹144.43 million in Financial Year 2022 as compared to a restated loss of ₹13,322.15 million in Financial Year 2021. During Financial Year 2021, our restated profit/(loss) for the year was significantly impacted by the change in fair valuation of preference shares, which was only incurred as a non-cash expense in Financial Year 2021. For details relating to change in fair valuation of preference shares, see Note 1 to the table under "— Our Results of Operations" above. For details on reconciliation of EBITDA and Adjusted EBITDA to restated profit/(loss) for the year, see "— Non GAAP Measures – EBITDA and Adjusted EBITDA" below.

## Certain items related to our financial position

*Our trade receivables*. Our trade receivables increased to ₹1,385.58 million as at June 30, 2023, from ₹1,277.04 million as at March 31, 2023, ₹727.86 million as at March 31, 2022, and ₹338.43 million as at March 31, 2021, primarily due to an increase in our revenue from operations to ₹4,644.87 million for the three months period ended June 30, 2023 as compared to ₹3,122.45 million for the three months period ended June 30, 2022, and ₹14,927.48 million for Financial Year 2023 from ₹9,434.65 million for Financial Year 2022 and ₹4,599.90 million for Financial Year 2021. Our Days Sales Outstanding, which is calculated by multiplying the number of days for the year/period with the sum calculated by dividing trade receivables by revenue from operations, increased from 26.85 days in Financial Year 2021 to 28.16 days in Financial Year 2022 and 31.23 days in Financial Year 2023. Our Days Sales Outstanding increased from 20.66 days for the three months period ended June 30, 2022 to 27.15 days for the three months period ended June 30, 2023 primarily because of an increase in percentage of sales from our offline channel (as compared to our online channels).

*Our trade payables*. Our trade payables increased to ₹2,690.08 million as at June 30, 2023, from ₹1,966.72 million as at March 31, 2023, ₹1,703.52 million as at March 31, 2022 and ₹803.42 million as at March 31, 2021, primarily due to an increase in our revenue from operations to ₹4,644.87 million for the three months period ended June 30, 2023 as compared to ₹3,122.45 million for the three months period ended June 30, 2022, and an increase in revenue from operations to ₹14,927.48 million for Financial Year 2023 from ₹9,434.65 million for Financial Year 2022 and from ₹4,599.90 million for Financial Year 2021. Our Days Payable Outstanding, which is calculated by multiplying the number of days for the year/period with the sum calculated by dividing trade payables by revenue from operations, decreased from 63.75 days in Financial Year 2021 to 65.90 days in Financial Year 2022 and 48.09 days in Financial Year 2023 and from 63.64 days for the three months period ended June 30, 2022 to 52.70 days for the three months period ended June 30, 2023 primarily due to improvements in our payment cycle.

## Working capital days of sale

The table below sets forth a breakdown of our Working Capital Days of Sale for the periods indicated:

Particulars	As of / for the three months three months H period ended period ended June 30, 2023 June 30, 2022		As of / for Financial Year 2023	As of / for Financial Year 2022	As of / for Financial Year 2021	
Current Assets						
Receivables (A)	1,385.58	708.80	1,277.04	727.86	338.43	
Inventory (B)	1,413.57	1,017.58	1,139.27	658.52	413.47	
Other Current Assets (C)	488.86	352.89	342.27	325.85	145.22	
Total Current Assets	3,288.01	2,079.27	2,758.58	1,712.23	897.12	
Current Liabilities						
Payables (D)	2,757.98	2,242.96	2,002.81	1,739.38	803.42	
Provisions (E)	50.29	28.47	40.34	23.89	9.46	
Income tax payable (F)	55.04	1.49	39.38	_		
Current lease liabilities (H)	141.31	83.53	146.43	62.47	17.43	
Other financial liabilities (I)	282.96	131.43	373.33	129.53	45.13	
Other current liabilities (J)	253.50	101.34	188.76	120.70	52.76	
Total current liabilities	3,541.08	2,589.22	2,791.05	2,075.97	928.20	
Net working capital (K=A+B+C- D-E-F-G-H-I-J)	(253.07)	(509.95)	(32.47)	(363.74)	(31.08)	
Revenue from operations (L)	4,644.87	3,122.45	14,927.48	9,434.65	4,599.90	
Number of days in period / year (M)	91	91	365.00	365.00	365.00	
Working Capital Days (N=K/(L/M))	(5)	(15)	(1)	(14)	(2)	

# EBITDA Margin, NAV per Share and Net Worth

*EBITDA Margin.* Our EBITDA margin increased from (290.01)% for Financial Year 2021 to 1.21% for Financial Year 2022, 1.52% for Financial Year 2023 and 6.31% for the three months period ended June 30, 2023, primarily because we recognised a change in fair valuation of preference shares amounting to ₹13,612.43 million for Financial Year 2021, as compared to nil for Financial Years 2022 and 2023 and for the three months period ended June 30, 2023. For details relating to the accounting treatment of fair valuation of preference shares, see Note 1 to the table under "*Management's Discussion And Analysis Of Financial Condition And Results Of Operations – Our results of Operations*" on page 343. Further, our EBITDA margin also increased because of an increase in our revenue from operations from ₹4,599.90 million for Financial Year 2021, to ₹9,434.65 million for Financial Year 2022 and ₹14,927.48 million for Financial Year 2023, and ₹4,644.87 million for the three months period ended June 30, 2023. Our EBITDA margins have increased by 4.79% from 1.52% in financial year 2023 to 6.31% for the three months period ended June 30, 2023 primarily due to procurement efficiencies, lower employee cost and reduced other expenses.

*NAV per Share*. Our NAV per share increased from ₹(61.80) as of March 31, 2021 to ₹23.42, ₹19.27 and ₹20.29 as at March 31, 2022, as at March 31, 2023 and June 30, 2023, respectively, primarily because during the Financial Year 2021, the NCCCPS were classified as liability at fair value and thus, our equity attributable to equity holders of the parent included fair value adjustments of ₹19,539.99 million as at March 31, 2021, which resulted in a lower NAV per share as at March 31, 2021. Subsequently, on April 1, 2021, as the Company and the NCCCPS holders agreed to waive the buy-back rights granted to the NCCCPS holders pursuant to the shareholders' agreement, the fair value of NCCCPS amounting to ₹19,539.99 million was classified from borrowings to instruments in the nature of equity to the extent of ₹17,929.34 million and ₹1,610.65 million, representing securities premium on the NCCCPS that have been reclassified to other equity, resulting in an increase in NAV per share as at March 31, 2022, as at March 31, 2023 and as at June 30, 2023. For details relating to the reclassification of the NCCCPS from liability to equity, see Note 1 to the table under "*Management's Discussion And Analysis Of Financial Condition And Results Of Operations – Our results of Operations*" on page 343.

Further, the increase in NAV per share to ₹23.42 as at March 31, 2022 from ₹(61.80) as at March 31, 2021, was also attributable to the premium on issue of NCCCPS which amounted to ₹4,863.85 million as at March 31, 2022. In addition, NAV per share decreased slightly from ₹23.42 as at March 31, 2022 to ₹19.27 as at March 31, 2023, on account of the impairment loss on goodwill and other intangible assets in Financial Year 2023. For details, see "Other Financial Information – Reconciliation of Equity attributable to the Equity holders of the parent to NAV per share" on page 311.

*Net Worth.* Our Net Worth increased from  $\gtrless(17,651.43)$  million as at March 31, 2021, to  $\gtrless7,056.24$  million,  $\gtrless6,059.01$  million and  $\gtrless6,382.63$  million as at March 31, 2022, March 31, 2023 and June 30, 2023, respectively, primarily because during the Financial Year 2021, the NCCCPS were classified as liability at fair value and thus, our Net Worth included fair value adjustments of  $\gtrless19,539.99$  million as at March 31, 2021, respectively, which resulted in a lower Net Worth as at March 31, 2021. Subsequently, on April 1, 2021, as the Company and the NCCCPS holders agreed to waive the buy-back rights granted to the NCCCPS holders pursuant to the shareholders' agreement, the fair value of NCCCPS amounting to  $\gtrless19,539.99$  million

was classified from borrowings to instruments in the nature of equity to the extent of ₹17,929.34 million and ₹1,610.65 million, representing securities premium on the NCCCPS that have been reclassified to other equity, resulting in an increase in Net Worth as at March 31, 2022, as at March 31, 2023 and as at June 30, 2023. For details relating to the reclassification of the NCCCPS from liability to equity, see Note 1 to the table under "Management's Discussion And Analysis Of Financial Condition And Results Of Operations – Our results of Operations" on page 343."

## Liquidity and capital resources

Our primary source of liquidity is cash generated from operations and funding from our investors. As of June 30, 2023, we had cash and cash equivalents of ₹110.08 million and bank balances other than cash and cash equivalents of ₹659.62 million.

For the Financial Years 2021, 2022 and 2023, and the three months periods ended June 30, 2022 and June 30, 2023, our net cash flows generated from / (used in) operating activities was ₹297.26 million, ₹445.88 million, ₹(515.54) million, ₹78.79 million and ₹486.62 million, respectively, and our net cash flows generated from / (used in) investing activities was ₹(206.06) million, ₹(4,997.57) million, ₹428.63 million, ₹(101.81) million and ₹427.10 million, respectively. Over the Financial Years 2021, 2022 and 2023, and the three months period ended June 30, 2023, we have raised an aggregate of ₹4,915.17 million from equity fundings.

Our funding requirements are primarily for advertisement expenses and capital expenditure towards the setting up of EBOs by our Company and of salons through investments in our Subsidiary, BBlunt. For details, see "Objects of the Offer" on page 110. We expect that cash generated from operations and the Net Proceeds will continue to be our principal source of funds in the short to medium term. We evaluate our funding requirements periodically in light of our net cash flow from operating activities, the requirements of our business and operations, acquisition opportunities and market conditions.

## **Cash Flows**

period/year

Particulars	For the three months period ended June 30, 2023	For the three months period ended June 30, 2022	For the year ended March 31, 2023	For the year ended March 31, 2022	For the year ended March 31, 2021
			(in ₹ million)		
Net cash flows generated from / (used in) operating activities	486.62	78.79	(515.54)	445.88	297.26
Net cash flows generated from / (used in) investing activities	(427.10)	(101.81)	428.63	(4,997.57)	(206.06)
Net cash flows generated from / (used in) financing activities	(63.80)	(59.84)	(140.56)	4,807.97	(12.77)
Net (decrease)/increase in cash and cash equivalents	(4.28)	(82.86)	(227.47)	256.28	78.43
Cash and cash equivalents at the beginning of the period/year	46.46	303.88	303.88	97.59	19.16
Bank overdraft on the date of acquisition during the period/year	-	(29.95)	(29.95)	(49.99)	-
Cash and cash equivalents at the end of the period/year	42.18	191.07	46.46	303.88	97.59

The following table summarizes our cash flows data for the Financial Years 2021, 2022 and 2023, and the three months period

## *Net cash flows from / (used in) operating activities*

Net cash flow generated from operating activities was ₹486.62 million in the three months period ended June 30, 2023. While we had a restated profit before tax of ₹339.53 million for the three months period ended June 30, 2023, we had an operating cash flow before working capital changes of ₹415.78 million, primarily as a result of share based payments expenses (equity settled) of ₹56.79 million, which was partially offset by interest income of ₹33.29 million. Our movement in working capital primarily consisted of increases in (i) trade payables of ₹723.35 million and (ii) other liabilities of ₹64.75 million which was partially offset by an increase in inventories of ₹288.26 million and an increase in trade receivables of ₹130.58 million.

Net cash flow used in operating activities was ₹515.54 million in Financial Year 2023. While we had a restated loss before tax of ₹1,410.40 million for the Financial Year 2023, we had an operating cash flow before working capital changes of ₹657.21 million, primarily due to the impairment loss on goodwill and other intangible assets of ₹1,546.97 million and share based payments expenses (equity settled) of ₹273.91 million, which was partially offset by gain on sale of investments of ₹77.41 million. Our movement in working capital primarily consisted of an increase in trade receivables of ₹592.85 million, increases in inventories of ₹549.90 million and other financial assets of ₹264.44 million, and was partially offset by increase in trade payables of ₹246.43 million and an increase in provisions of ₹42.94 million.

Net cash flow generated from operating activities was ₹445.88 million in Financial Year 2022. While we had a restated profit before tax of ₹224.39 million for the Financial Year 2022, we had an operating cash flow before working capital changes of ₹327.05 million, primarily as a result of share-based payment expenses (equity settled) of ₹167.75 million, which was partially offset by fair value gain on investments of ₹88.84 million. Our movement in working capital primarily consisted of an increase in trade payables of ₹874.39 million, which was partially offset by an increase in trade receivables of ₹331.17 million, an increase in inventories of ₹212.70 million and an increase in other current assets of ₹148.33 million.

Net cash flow generated from operating activities was ₹297.26 million in Financial Year 2021. While we had a loss before tax of ₹13,246.09 million for the Financial Year 2021, we had an operating cash flow before working capital changes of ₹323.57 million, primarily as a result of adjustments for change in fair valuation of preference shares of ₹13,612.43 million. Our movement in working capital primarily consisted of an increase in trade payables of ₹584.41 million, an increase in other liabilities of ₹37.86 million and an increase in financial liabilities of ₹34.41 million, which was partially offset by an increase in inventories of ₹280.71 million, increase in trade receivables of ₹235.35 million and an increase in other current assets of ₹106.94 million.

# Net cash flows from / (used in) investing activities

Net cash used in investing activities was ₹427.10 million in the three months period ended June 30, 2023, primarily consisting of purchase of current investment of ₹374.61 million and investment in bank deposits of ₹262.10 million. This was partially offset by redemption of current investments of ₹207.03 million and interest received of ₹10.38 million.

Net cash flow generated from investing activities was  $\underbrace{428.63}$  million in Financial Year 2023, primarily consisting of redemption of current investment of  $\underbrace{2,424.95}$  million. This was partially offset by purchase of current investments of  $\underbrace{1,545.72}$  million, acquisition of subsidiaries, net of cash acquired aggregating to  $\underbrace{139.17}$  million and a further acquisition of NCI aggregating  $\underbrace{300.00}$  million.

Net cash used in investing activities was ₹4,997.57 million in Financial Year 2022, primarily consisting of purchase of current investment of ₹6,104.47 million, acquisition of subsidiaries, net of cash acquired of ₹1,633.06 million and investment in bank deposits of ₹1,195.95 million, and partially offset by redemption of current investments of ₹4,496.65 million.

Net cash used in investing activities was ₹206.06 million in Financial Year 2021, primarily consisting of purchase of current investment of ₹749.87 million and partially offset by redemption of current investments of ₹447.73 million.

# Net cash flows from / (used in) financing activities

Net cash used in financing activities was ₹63.80 million in the three months period ended June 30, 2023, primarily consisting of principal repayment of lease liabilities of ₹49.05 million, interest on lease liabilities of ₹12.23 million and finance cost paid of ₹2.52 million.

Net cash used in financing activities was ₹140.56 million in Financial Year 2023, primarily consisting of repayment of current borrowings of ₹24.70 million, principal repayment of lease liabilities of ₹98.23 million, interest on lease liabilities of ₹55.65 million and finance cost paid of ₹10.99 million. This was partially offset by proceeds from issuance of equity shares (net of share issue expenses) of ₹49.01 million.

Net cash flow generated from financing activities was ₹4,807.97 million in Financial Year 2022, primarily consisting of proceeds from issuance of NCCCPS of ₹4,863.87 million. This was partially offset by principal repayment of lease liabilities aggregating to ₹27.24 million, interest on lease liabilities aggregating to ₹25.75 million and finance cost paid aggregating to ₹4.30 million.

Net cash used in financing activities was ₹12.77 million in Financial Year 2021, primarily consisting of proceeds from issuance of equity shares (net of share issue expenses) of ₹0.90 million. This was partially offset by interest on lease liabilities of ₹8.05 million, principal repayment of lease liabilities aggregating to ₹3.92 million and finance cost paid aggregating to ₹1.70 million.

## Indebtedness

As of June 30, 2023, we had total borrowings amounting to ₹67.90 million on a consolidated basis, the details of which are set forth below:

(In ₹ million)

Particulars	As of June 30, 2023
Current liabilities – financial liabilities – borrowings (A)	67.90
Non-current liabilities – financial liabilities – borrowings (B)	_
Total borrowings (A+B)	67.90

For further details related to our indebtedness, see "Financial Indebtedness" beginning on page 317.

# Capital and other commitments

The following table sets forth a summary of the maturity profile of our contractual obligations as of June 30, 2023:

		Payment due by period					
Particulars		Less than one year	One to five years	More than 5 years	Total		
			(₹ in million)	1			
Current liabilities – financial liabilities – borrowings	67.90	_	_	-	67.90		
Lease liabilities	_	169.94	412.47	133.66	716.07		
Trade payables	_	2,690.08	_	_	2,690.08		
Other financial liabilities	_	282.96		_	282.96		
Total borrowings (the aggregate of current liabilities – financial liabilities – borrowings and non-current liabilities – financial liabilities – borrowings)	67.90	3,142.98	412.47	133.66	3,757.01		

## **Capital Expenditure**

For the Financial Year 2021, 2022 and 2023, and the three months period ended June 30, 2022 and June 30, 2023, our cash outflow towards purchase of property, plant and equipment (including capital work in progress, capital advances and payable for capital goods) was ₹10.20 million, ₹14.08 million, ₹117.19 million, ₹14.79 million and ₹24.42 million, respectively, and our cash outflow towards purchase of other intangible assets was nil, ₹12.20 million, nil, nil and nil, respectively.

For the Financial Year 2025, we expect to incur planned capital expenditure of approximately ₹202.31 million towards maintenance, expansion of EBOs and further expansion into the salon space.

Our Statutory Auditors have provided no assurance or services related to any prospective financial information in this Red Herring Prospectus.

# **Contingent liabilities**

The following table sets forth our contingent liabilities as at June 30, 2023, as per Ind AS 37:

Nature of Contingent Liability	As at June 30, 2023
	(₹ in million)
Claims against the Group not acknowledged as debts	
Bank guarantee	201.99
Disputed statutory demands pending before the Appellate Authorities	8.83

Notes:

(1) We have certain disputes, lawsuits and claims, which arise in from time to time in the ordinary course of business. We believe these matters are not expected to have a material impact on the Restated Ind AS Summary Statements.

(2) RSM General Trading LLC ('RSM'), an overseas distributor of the Company has filed a case against the Company during the Financial Year 2023 on the ground that the Distributorship Agreement between RSM and the Company has been terminated illegally by the Company without complying with provisions of the Distributorship Agreement and RSM has claimed damages to the tune of AED 45,000,000 (equivalent to  $\gtrless1,001.25$  million) citing various reasons such as loss of future business opportunities, moral damage, recovery towards damaged inventory etc. The matter is in the court of UAE for hearing. The management, based on litigating counsel's legal confirmation, is of the view that there are no merits in the aforesaid case and is hopeful of a favourable decision. Accordingly, no provision has been made in this regard against the claim as at March 31, 2023 and June 30, 2023.

(3) Includes Bank Guarantees issued in favour of Hewlett Packard Financial Services (India) Pvt Ltd against laptops taken on lease amounting to  $\gtrless$  48.79 million as at June 30, 2023 (June 30, 2022:  $\gtrless$ 31.20 million; March 31, 2023:  $\gtrless$ 48.79 million; March 31, 2022:  $\gtrless$ 31.20 million and March 31, 2021:  $\gtrless$  14.27 million), performance guarantees issued in favour of The Deputy General Manager - Canteen Stores Department amounting to Rs 153.20 million and March 31, 2023:  $\gtrless$ 153.20 million; March 31, 2022:  $\end{Bmatrix}$ 63.40 million; March 31, 2023:  $\end{Bmatrix}$ 153.20 million; March 31, 2022:  $\end{Bmatrix}$ 33.40 million and March 31, 2021: Nil), performance guarantees issued in favour of TLG India Pvt. Ltd. Nil as at June 30, 2023 (June 30, 2022:  $\end{Bmatrix}$ 175 million; March 31, 2022:  $\end{Bmatrix}$ 14.27 million and March 31, 2021: Nil)

(4) Represents demands raised by income tax and service tax authorities pending before appellate authorities.

# Non GAAP Measures – EBITDA and Adjusted EBITDA

We believe that the presentation of certain non-GAAP measures provides useful information to prospective investors regarding the performance and trends related to our results of operations and accordingly, we believe that when non-GAAP financial information is viewed with Ind AS financial information, prospective investors are provided with a more meaningful understanding of our ongoing operating performance and financial results. However, these financial measures are not measures determined based on Ind AS, IFRS or any other internationally accepted accounting principles, and prospective investors should not consider such items as an alternative to the historical financial results or other indicators of our cash flow based on Ind AS. The non-GAAP financial measures included herein, may not be directly comparable with metrics bearing similar names as presented by other entities due to differences in the way such non-GAAP financial measures are calculated. For further details, see "*Risk Factors — External Risk Factors — Significant differences exist between Indian Accounting Standards (Ind AS) used to prepare our financial information and other accounting principles, such as the United States Generally Accepted Accounting Principles (U.S. GAAP) and the International Financial Reporting Standards (IFRS), which may affect investors' assessments of our Company's financial condition." on page 66.* 

## Earnings before interest costs, taxes, depreciation and amortization

EBITDA is a supplemental measure of performance that is not required by, nor presented in accordance with, Ind AS or IFRS. EBITDA is not a measurement of financial performance or liquidity under Ind AS, IFRS or any other internationally accepted accounting principles, and should not be considered as an alternative to profit or any other performance measures derived in accordance with Ind AS, nor as an alternative to cash flow from operating activities as a measure of liquidity. In addition, EBITDA is not a standardized term, hence, a direct comparison between companies using this term may not be possible. EBITDA is presented because we believe that it is frequently used by securities analysts, investors and other interested parties in evaluating companies. For further details, see "*Risk Factors — Internal Risk Factors — We track certain operational and key business metrics with internal systems and tools. Certain of our operational metrics are subject to inherent challenges in measurement which may adversely affect our business and reputation" on page 62.* 

#### Off-balance sheet commitments and arrangements

We do not have any off-balance sheet arrangements, derivative instruments, swap transactions or relationships with affiliates or other unconsolidated entities or financial partnerships that would have been established for the purpose of facilitating offbalance sheet arrangements.

## **Related party transactions**

We have engaged in the past, and may engage in the future, in transactions with related parties. For details of our related party transactions, see "Other Financial Information — Related Party Transactions" on page 313.

## Quantitative and qualitative analysis of market risks

Our activities expose us to market risk, credit risk and liquidity risk.

#### Market risk

Market risk is the risk that the fair value of future cash flows of a financial instrument will fluctuate because of changes in market prices. Market risk comprises three types of risk: interest rate risk, currency risk and price risk. Financial instruments affected by market risk include investments, loans and borrowings, trade receivables, trade payables and lease liabilities. See *"Risk Factors — External Risk Factors — A substantial portion of our business and operations are located in India and as such, we are subject to regulatory, economic, social and political uncertainties in India, many of which are beyond our control."* for details on page 63.

#### Interest rate risk

Interest rate risk is the risk that the fair value or future cash flows of a financial instrument will fluctuate because of changes in market interest rates. As we do not have any floating interest rate borrowings or deposits, we are not exposed to interest rate risk.

#### Foreign currency exchange rate risk

Foreign currency risk is the risk that the fair value or future cash flows of an exposure will fluctuate because of changes in foreign exchange rates. Our exchange risk arises from our foreign currency assets and liabilities. Our exposure to the risk of changes in foreign exchange rates arises on account of purchases from foreign countries and export sales. We have not taken any derivative instrument during the Financial Years 2021, 2022 and 2023 and the three months period ended June 30, 2023, and there is no derivative instrument outstanding as at June 30, 2023.

# Price risk

We invest our surplus funds in liquid mutual funds. We are exposed to market price risk arising from uncertainties about future values of the investment. We manage the equity price risk through investing surplus funds in liquid mutual funds on a short term basis.

# Credit risk

Credit risk is the risk that a counterparty will not meet its obligations under a financial instruments or customer contract, leading to a financial loss. We are exposed to credit risk from our operating activities (primarily trade receivables) and from our investing activities (primarily deposits with banks and investment in mutual funds).

Further, other of our significant assets include security deposits for leased assets. We monitor the exposure to credit risk on an ongoing basis through ageing analysis and historical collection experience. Outstanding customer receivables are regularly monitored by our senior management. Accordingly, we consider the credit risk low.

## Unusual or infrequent events or transactions

Except as disclosed in this Red Herring Prospectus, to our knowledge, there have been no unusual or infrequent events or transactions that have in the past or may in the future affect our business operations or future financial performance.

## Known trends or uncertainties

Our business has been subject, and we expect it to continue to be subject, to significant economic changes arising from the trends identified above in "— *Significant Factors Affecting Our Results of Operations*" and the uncertainties described in "*Risk Factors*", beginning on pages 322 and 36, respectively. Except as disclosed in this Red Herring Prospectus, there are no known trends or uncertainties that have or had or are expected to have a material adverse impact on revenues or income of our Company from continuing operations.

## Seasonality

Our business is not subject to seasonal variations.

## **Competitive conditions**

We face intense competition from a number of competitors, some of which are larger and have substantially greater resources than us, including the ability to spend more on advertising and marketing and offer substantial discounts. We also face competition from new entrants that may have more flexibility in responding to changing business and economic conditions than us. For further details, see "*Risk Factors* — *Internal Risk Factors* — *We face intense competition which may lead to a reduction in our market share, cause us to increase our expenditure on marketing and promotion as well as cause us to offer discounts, which may result in an adverse effect on our business and a decline in our profitability.*" on page 45.

## Future relationship between cost and income

Other than as described in "*Risk Factors*", "*Our Business*" and above in "— *Significant Factors Affecting our Results of Operations*" beginning on pages 36, 154 and 322, respectively, to our knowledge, there are no known factors that may adversely affect our business prospects, results of operations and financial condition.

# Significant developments occurring after June 30, 2023 or significant economic changes that materially affected or are likely to affect income from continuing operations

Except as disclosed below and in this Red Herring Prospectus, there are no circumstances that have arisen since June 30, 2023, the date of the last financial statements included in this Red Herring Prospectus, which materially and adversely affect or is likely to affect our operations or profitability, or the value of our assets or our ability to pay our material liabilities within the next twelve months.

# SECTION VI: LEGAL AND OTHER INFORMATION

# OUTSTANDING LITIGATION AND MATERIAL DEVELOPMENTS

Except as stated in this section, there are no outstanding (i) criminal proceedings; (ii) actions taken by statutory or regulatory authorities; (iii) claims related to direct and indirect taxes; and (iv) other pending material litigations, in each case involving our Company, Directors, Promoters or Subsidiaries. Further, except as stated in this section, there are no disciplinary actions including penalties imposed by the SEBI or stock exchanges against our Promoters in the last five Financial Years, including any outstanding action. Our Company does not have a Group Company as on the date of this Red Herring Prospectus.

For the purpose of disclosure of pending material litigation in (iv) above, our Board in its meeting held on October 13, 2023, has considered and adopted the Materiality Policy, in terms of which, any outstanding litigation involving a claim or an amount which exceeds  $\gtrless 0.72$  million, being the amount equivalent to 0.01% of the Net Worth for Fiscal 2023 as per the Restated Ind AS Summary Statements, which was  $\gtrless 6,059.01$  million, would be considered 'material'. In case of pending civil litigation proceedings wherein the monetary amount involved is not quantifiable, such litigation has been considered 'material' only in the event that the outcome of such litigation has a material adverse bearing on the business, operations, performance, prospectus, reputation, results of operations or cash flows of our Company. This will also include civil litigation where the decision in one case is likely to affect the decision in similar cases even though the amount involved in an individual litigation may not exceed the amount equivalent to 0.05% of the Restated Profit/(Loss) for Fiscal 2023 as per the Restated Ind AS Summary Statements.

For the purposes of this section, pre-litigation notices (excluding statutory/regulatory/governmental/tax authorities or notices threatening criminal action) and matters in which summons have not been received, have not been considered material and/or have not been disclosed as pending matters until such time that our Company, Directors, Promoters or Subsidiaries, as the case may be, is impleaded as a defendant in litigation before any judicial or arbitral forum.

Except as stated in this section, there are no outstanding material dues to creditors of our Company. In terms of the Materiality Policy, outstanding dues to any creditor (on the basis of trade payables) of our Company having a monetary value which exceeds 5% of the total trade payables of our Company as of June 30, 2023 shall be considered as 'material'. Accordingly, as on June 30, 2023, any outstanding dues exceeding  $\gtrless$  134.50 million have been considered as material outstanding dues for the purposes of identification of material creditors and related information in this section. Further, for outstanding dues to MSMEs, the disclosure is based on information available with our Company regarding status of the creditors under section 2 of the Micro, Small and Medium Enterprises Development Act, 2006, as amended read with the rules and notifications thereunder.

All terms defined in a particular litigation disclosure below correspond to that particular litigation only.

# Litigation involving our Company

# Litigation against our Company

# **Criminal Litigation**

Nil

# Actions taken by Regulatory and Statutory Authorities

Nil

# Material Civil Litigation

- 1. VLCC Personal Care Limited ("**Plaintiff**") has filed a civil suit ("**Suit**") before the Court of District and Sessions Judge, Saket District Courts (South-East), New Delhi against Ashish Mishra and our Company ("**Defendants**"). It was alleged by the Plaintiff that Ashish Mishra was employed with the Plaintiff vide an agreement dated April 7, 2014 ("**Employment Agreement**"). On March 3, 2020, Ashish Mishra tendered his resignation to the Plaintiff, citing personal reasons and later joined our Company. The Plaintiff has alleged that Ashish Mishra has sabotaged its business by poaching one of its clients in the distribution business, making a group of seven employees previously employed with the Plaintiff join our Company, divulging confidential information to our Company, thereby contravening the confidentiality clause, restrictions on competitive practices and stipulations related to secrecy of the affairs of the Company in the Employment Agreement. The Plaintiff has sought relief of (i) permanent and mandatory injunction under section 38 of the Specific Relief Act, 1963, (ii) damages amounting to ₹ 6.05 million, (iii) order from the Court to cease and desist from exploiting or divulging any confidential information belonging to the Plaintiff and furnish proof of its destruction, and (iv) produce a rendition of the accounts of our Company in relation to its business with the Plaintiff's client and to pay, jointly and severally, any amounts due. The matter is currently pending.
- 2. R S M General Trading LLC ("**Plaintiff**"), an overseas distributor of our Company has filed a suit before the Dubai court ("**Court**") on December 12, 2022 against our Company, our Promoter, Varun Alagh, our subsidiary, Honasa Consumer General Trading LLC, Mukesh Agarwal, and Tarun Aggarwal ("**Defendants**"). Our Company had engaged

the Plaintiff as a distributor to undertake the marketing and distribution of its products in Middle East and Africa (excluding Tanzania and Kenya) ("Territory") pursuant to an authorised distributor agreement dated July 30, 2020, as amended vide the amendment to the agreement dated May 27, 2021 (collectively, the "Agreement"). Subsequently, our Company issued a termination notice to the Plaintiff dated October 17, 2022 invoking their right under the Agreement, pursuant to which the Agreement was terminated with effect from January 17, 2023. The Plaintiff has alleged that our Company has breached the terms of the Agreement entered into, by wrongfully appointing our subsidiary, Honasa Consumer General Trading LLC as our authorised distributor, which therein resulted in a breach of the obligation of exclusivity. It was also alleged that the Agreement was wrongfully terminated by the Defendants. The Plaintiff has sought damages to the tune of AED 45 million (equivalent to ₹ 1,001.25 million assuming conversion price of ₹22.25), as relief along with payment of legal interest at the rate of 5% from the date of the final judgement till full payment. Our Company had replied to the suit denying the allegations made stating that the termination was in compliance with the Agreement and that the suit should be dismissed due to lack of evidence supporting the claims being made. The Court had thereafter, passed an order appointing an expert specialising in the field of commercial agencies and distribution contracts to analyse the matter, review case documents and correspondences. Pursuant to this, our Company has submitted a memorandum for the examination of the accountant in the instant matter. The subject matter expert appointed has issued the final report opining that our Company did not breach the Agreement by terminating it in accordance with the provisions of the same. The subject matter expert further opined that the extent of damages sustained by the Plaintiff is unascertainable. The matter is currently pending.

#### Notices

- 1. Our Company is in receipt of 38 notices ("LM Notices") from relevant authorities of the central and different state Legal Metrology departments in relation to alleged non-compliance of mandatory declarations and labelling requirements for our products under the Legal Metrology Act, 2009 and Legal Metrology Packaged Commodities Rules, 2011 including inter alia, non-disclosure of maximum retail price, incorrect disclosure of mandatory declarations on the packages, incorrect disclosure of net quantity, non-inclusion of customer care number and non-usage of appropriate weight/ metrology symbols. Our Promoters and Directors have also been made parties to several LM notices. Our Company has responded in writing or orally and is in the process of responding to all the remaining LM notices and no further communication has been received by our Company in relation to any of the LM Notices.
- 2. Our Company received a criminal defamation notice dated April 30, 2022 ("Notice") from Uprising Science Private Limited ("Minimalist") alleging that our Company through social media handles belonging to 'The Derma Co.' brand has published inaccurate, misleading and defamatory statements against the products of Minimalist ("Minimalist **Products**"). Minimalist, through the Notice demanded immediate removal of all alleged defamatory and other references to Minimalist Products from all social media platforms ("Corrective Actions"). Further, an unconditional apology on social media handles, an undertaking to not engage in the alleged defamatory publications in the future, and intimation within forty-eight hours for corrective steps taken pursuant to the Corrective Actions, failing which Minimalist threatened an action under sections 499, 500,501, and 502 of the Indian Penal Code, 1860. Our Company has responded to and denied the alleged claims made pursuant to the Notice and has not received any communication post our letter dated May 4, 2022.

# Litigation by our Company

# Criminal Litigation

- 1. Our Company filed a complaint dated January 5, 2022, with the Cyber Crime Police Station, Gurugram, and FIR no. 0004 of 2022 dated January 13, 2022 was registered under sections 66C and 66D of the Information Technology Act, 2000 and sections 415, 416, 420, 425, 468, 469, 471, read with sections 34 and 120B of the Indian Penal Code, 1860. This was pursuant to the complaints received by our Company from over 471 customers in relation to fraudulent promotional offers made by unknown persons falsely impersonating as authorised representatives of our Company, who had gained unauthorised access to personal information of our customers like name, shipping address and order history, and lured such customers into making online payments for products of our Company to fraudulent accounts. Our Company has also filed a complaint dated May 18, 2022, with Indian Computer Emergency Response Team ("CERT-In"), Ministry of Electronics and Information Technology, Government of India, in relation to this matter and a re-occurrence of attempted cyber fraud. Our Company has not received a response from CERT-In. A detailed response dated July 6, 2022, requested under section 91 of the Code of Criminal Procedure, 1973 was submitted by our Company to the Cyber Crime Police Station, Gurugram. The matter is currently pending.
- 2. Our Company filed an application before the Court of Chief Judicial Magistrate at Srinagar under section 156, Code of Criminal Procedure seeking direction for lodging an F.I.R. against Sajjad Ahmad Wani (the "Accused"). The matter arose on grounds of offences of cheating, criminal conspiracy, breach of contract and confidentiality committed by the Accused under the relevant sections of the Indian Penal Code, 1860, the Code of Criminal Procedure, 1973 and the Information Technology Act, 2000. The Accused was employed as a sales officer of our Company in 2022 for the second time post his resignation as a sales officer in the year 2020. Pursuant to the employment agreement dated April 11, 2022 entered into between our Company and the Accused, the scope of work assigned to him primarily involved supervision of sales and managing services ancillary to such sale of products. However, the Accused misrepresented himself as an authorised representative of the Company to collect payment owed from sub-distributors to the main

distributor of our Company and thereby wrongfully gained an amount of ₹ 3.43 million. On learning this, our Company approached the Station House Officer, Srinagar, Jammu and Kashmir in order to register an F.I.R. against the Accused. The matter is currently pending.

# Material Civil Litigation

- 1. Our Company has filed a commercial suit dated May 24, 2022 ("**Suit**") against Manchanda Herbal Products Private Limited, Prashant Manchanda, and Triple Play Technologies Pvt Ltd ("**Defendants**") before the High Court of Delhi seeking permanent injunction and damages, against infringement of trademark, passing off, and unfair competition. We have contended through this Suit that the Defendants were engaging in passing off their products as that of our Company's by using deceptively similar name, packaging, and overall impression. Our Company has claimed an aggregate amount of ₹ 20 million in this Suit. The High Court of Delhi granted an ad-interim injunction in favour of our Company pursuant to an order dated May 31, 2022. Our Company has also filed a contempt petition dated August 2, 2022, to restrain the continuing infringement by the Defendants in violation of the orders of High Court of Delhi, to which the Defendants have filed a reply dated December 5, 2022. Subsequently, the High Court of Delhi passed an order dated March 21, 2023 in favour of our Company and directed the Defendants to remove the listings. However, the same was not done and our Company approached the High Court of Delhi with this grievance who, vide its order dated July 18, 2023, directed the Defendants to deactivate their accounts within the prescribed time period, with the interim orders passed earlier to continue to remain in force. The matter is currently pending.
- 2. Our Company has also filed two petitions dated May 19, 2022, and November 9, 2021, for cancellation of the registered mark "Mamaveda" obtained by Prashant Manchanda and "Mamaearth" obtained by Malika Sadani, before the High Court of Delhi and the High Court of Bombay respectively. No monetary amounts have been claimed in the petitions. The matters are currently pending.
- Our Company has filed a petition dated August 22, 2023 ("Petition") against Visage Beauty and Health Care Private 3. Limited ("Defendants") before the High Court of Delhi seeking removal of the trademark from the trade marks registry ("Trade Marks Registry"). The Defendants had issued a notice dated April 14, 2023 addressed to our Company on alleged infringement of the Defendants' mark by virtue of our product named 'Aqualogica Detan + Dewy Sunscreen' and called upon our Company to cease and desist from usage of the trademark on its products, publications and advertising material, render an unconditional apology and to pay damages amounting to ₹ 2 million ("Infringement Notice"). Our Company thereafter responded to the Infringement Notice stating that our products are well known in nature and the 'detan' word being used is generic and in the interest of describing the nature of the product, to which the Defendants denied all claims made by our Company and demanded compensation. Pursuant to the Petition, our Company has contended that the registration of the trademarks under the name of the Defendants is in contravention of Section 47 and Section 57(2) of the Trade Marks Act, 1999 and continue to wrongfully remain on the Trade Marks Registry. Our Company has contended that the impugned trademark, namely 'D-TAN', is inherently non-distinctive in nature and is common to trade in the industry. The registration of such trademark impairs the right of our Company to use the word 'detan' as a product descriptor for our brand, Aqualogica. The matter is currently pending.

# Litigation involving our Promoters

#### Litigation against our Promoters

Criminal Litigation

Nil

Actions taken by Regulatory and Statutory Authorities

Disciplinary action taken, including penalty imposed by SEBI or stock exchanges against our Promoters in the five Financial Years preceding the date of this Red Herring Prospectus

Nil

# Material Civil Litigation

For details in relation to the civil case instituted by R S M General Trading, L.L.C. against our promoter, Varun Alagh, please see "-*Litigation against our Company*" on page 356.

# Notices

Our Promoter, Varun Alagh, has received 21 notices from central and different state Legal Metrology authorities. For further details, please see "- *Litigation Involving Our Company*" and "- *Litigation Involving Our Directors*" on pages 356 and 359, respectively.

Nil

Our Promoter, Ghazal Alagh, has received 12 notices from central and different state Legal Metrology authorities. For further details, please see "- *Litigation Involving Our Company*" and "- *Litigation Involving Our Directors*" on pages 356 and 359, respectively.

Litigation by our Promoters

# **Criminal Litigation**

Nil

Material Civil Litigation

Nil

Litigation involving our Directors

Litigation against our Directors

Criminal Litigation

Nil

Actions taken by Regulatory and Statutory Authorities

Nil

# Material Civil Litigation

For details in relation to the civil case instituted by R S M General Trading, L.L.C. against our director, Varun Alagh, please see "-*Litigation against our Company*" on page 356.

# Notices

Our Whole-time Directors, Varun Alagh and Ghazal Alagh have received 21 and 12 notices, respectively, from central and different state Legal Metrology authorities. Further, our remaining Directors have received 12 notices from central and different state Legal Metrology authorities addressed to them using 'directors/board of directors' of our Company in the notices. For further details, please see "- *Litigation involving our Company*" and "-*Litigation involving our Promoters*" on pages 356 and 358, respectively.

Litigation by our Directors

Criminal Litigation

Nil

Material Civil Litigation

Nil

Litigation involving our Subsidiaries

Litigation against our Subsidiaries

Criminal Litigation

Nil

Actions taken by Regulatory and Statutory Authorities

Nil

# Material Civil Litigation

For details in relation to the civil case instituted by R S M General Trading, L.L.C. against our subsidiary, Honasa Consumer General Trading LLC, please see "-*Litigation against our Company*" on page 356.

# Litigation by our Subsidiaries

**Criminal Litigation** 

#### BBlunt

BBlunt filed a complaint dated May 18, 2019, with the Gamdevi Police Station, Mumbai, against two of its former employees ("Accused Persons") for alleged misappropriation of funds aggregating to ₹ 0.29 million while working with BBlunt. A First Information Report dated August 16, 2019, was registered at the Gamdevi Police Station, Mumbai, against the Accused Person under sections 408, 420, 465, 467, 471 of the Indian Penal Code, 1860. One of the Accused Persons has obtained pre-arrest bail pursuant to an order dated October 14, 2019, from the High Court of Bombay in this matter. The matter is currently pending.

#### **B:Blunt Spratt**

B:Blunt Spratt filed a complaint dated December 9, 2022, with Koramangala Police Station, Bangalore City, against unknown persons ("Accused Persons") for the alleged theft aggregating to ₹ 0.06 million at BBlunt Salon in Koramangala, Bengaluru City and neighbouring shop called Glenens Pet Store. A First Information Report dated December 9, 2022, was registered at the Koramangala Police Station, Bangalore City, against the Accused Persons under sections 380 and 457 of the Indian Penal Code, 1860. The matter is currently pending.

# Material Civil Litigation

# Just4Kids

Just4Kids filed a suit for recovery, against K12 Techno Services Private Limited ("**Defendant**"), for whom it had provided services of organising several events and promoting the Defendant's institutions across schools in various cities. Pursuant to the communication received from the Defendants on the services required and events to be conducted, Just4Kids made necessary arrangements, *inter alia*, obtaining license to use licensed characters, hiring a local event management company and bore the expenses for organising the events. Subsequent to rendering of services, the Defendant made only part payments of the amount invoiced to our subsidiary, Just4Kids. Just4Kids made multiple requests for payment in this regard. Thereafter, a legal notice was sent to the Defendant to which reply was sent to Just4Kids refusing to pay the balance amount claimed. it filed a suit for recovery before the Court of the District and Sessions Judge, Patiala House Courts, New Delhi for an amount of ₹ 0.87 million along with a claim for interest of 18% p.a. since the date of non-payment of dues. The matter is currently pending.

#### **Claims related to Direct and Indirect Taxes**

Except as disclosed below, there are no proceedings related to direct and/ or indirect taxes pending against our Company, Promoters, Directors and Subsidiaries:

Nature of case	Number of cases	Amount involved <sup>*</sup> (in ₹ million)
Our Company		
Direct Tax	2	0.08
Indirect Tax	Nil	Nil
Our Promoter(s)		
Direct Tax	Nil	Nil
Indirect Tax	Nil	Nil
Our Directors <sup>#</sup>		
Direct Tax	Nil	Nil
Indirect Tax	Nil	Nil
Our Subsidiaries		
Direct Tax	2	8.83
Indirect Tax	Nil	Nil

Other than the Directors who are Promoters of our Company.

#### Outstanding dues to creditors

In terms of the Materiality Policy, creditors of our Company to whom an amount exceeding 5% of our total trade payables as of June 30, 2023, based on the Restated Ind AS Summary Statements of our Company was outstanding, were considered 'material' creditors. Our total trade payables as of June 30, 2023, was ₹ 2,690.08 million and accordingly, creditors to whom outstanding dues as of June 30, 2023, exceed ₹ 134.50 million have been considered as material creditors for the purposes of disclosure in this Red Herring Prospectus.

Details of outstanding dues towards our material creditors are available on the website of our Company at https://honasa.in/investor/.

Based on the Materiality Policy, details of outstanding dues owed as of June 30, 2023, by our Company, on a consolidated basis are set out below:

Type of creditors	Number of Creditors	Amount (in ₹ million)
Micro, Small and Medium Enterprises	63	110.83
Material Creditors	1	181.79
Other Creditors*	10,760	1,152.23
Total	10,824	1,444.85

# \* Includes capital creditors

As of June 30, 2023, there is 1 material creditor to whom our Company owes an aggregate amount of ₹ 181.79 million.

# **Material Developments**

Except as disclosed in "Management's Discussion and Analysis of Financial Condition and Results of Operations – Significant developments occurring after June 30, 2023 or significant economic changes that materially affected or are likely to affect income from continuing operations" on page 355 and as otherwise disclosed in this Red Herring Prospectus, there have not arisen, since the date of the last financial information disclosed in this Red Herring Prospectus, any circumstances which materially and adversely affect, or are likely to affect, our operations, our profitability taken as a whole or the value of our consolidated assets or our ability to pay our liabilities within the next 12 months.

# **GOVERNMENT AND OTHER APPROVALS**

Our Company has received the following necessary and material consents, licenses, permissions, registrations and approvals from the Government of India, various governmental agencies and other statutory and/or regulatory authorities required for carrying out our present business activities. Except as mentioned below, no further material approvals are required for carrying on our present business activities. Unless otherwise stated, these approvals or licenses are valid as of the date of this Red Herring Prospectus, and in case of licenses and approvals which have expired in their normal course, we have either made an application for renewal, or are in the process of making an application for renewal. For details in connection with the applicable regulatory and legal framework, see "Key Regulations and Policies in India" and "Risk Factors" on pages 182 and 36, respectively.

# I. Incorporation details

# **Our Company**

- a. Certificate of incorporation dated September 16, 2016, issued to our Company under the name 'Honasa Consumer Private Limited' by the RoC.
- b. Fresh certificate of incorporation dated November 11, 2022 issued to our Company under the name 'Honasa Consumer Limited' by the RoC, pursuant to conversion to a public company.
- c. The CIN of our Company is U74999DL2016PLC306016.

#### II. Approvals in relation to the Offer

For details of the approvals and authorisations obtained by our Company in relation to the Offer, see "*Other Regulatory and Statutory Disclosures – Authority for the Offer*" on page 364.

# III. Material Approvals in relation to our Company

#### (1) *Material Approvals in relation to business operations*

- a. FSSAI state license dated September 8, 2021 issued by Department of Food Safety, Government of Delhi as a supplier for one warehouse.
- b. FSSAI state license dated January 22, 2023 issued by Department of Food Safety, Government of Delhi as a wholesaler for one warehouse.
- c. FSSAI central license dated February 9, 2023 issued by Government of India, as a distributer for our former corporate office.
- d. Certificate of registration dated March 6, 2020 as manufacturer/ packer and dated August 31, 2021 as importer, issued by the Department of Consumer Affairs, Ministry of Consumer Affairs, Food and Public Distribution under the Legal Metrology Act, 2009 and the Legal Metrology (Packaged Commodities), Rules, 2011.

# (2) *Trade related approvals*

Our Company has obtained an importer exporter code bearing number 0517530643 from the Office of Additional Directorate General of Foreign Trade, Department of Commerce, Ministry of Commerce and Industry, Government of India on May 26, 2017.

# (3) Tax related registrations of our Company

- a. The permanent account number of our Company is AADCH9716L.
- b. The tax deduction account number of our Company is DELH10774B.

Our Company has obtained professional tax registrations for certain jurisdictions where their business operations are located, and relevant goods and services tax identification numbers under the applicable provisions of the goods and services tax legislations in the states and union territories where our business operations are located and such registrations are required.

# (4) *Material labour approvals of our Company*

- a. Registration under the Contract Labour (Regulation and Abolition) Act, 1970.
- b. Trade licenses under various state municipal corporations under applicable state specific laws for our EBOs and warehouses.

- c. Registration of establishment under respective state shops and establishment acts for our Corporate Office, Registered Office. EBOs and warehouses.
- d. Registrations under various employee and labour related laws including the Employees' Provident Funds and Miscellaneous Provisions Act, 1952, as amended, the Employees State Insurance Act, 1948 as amended and Payment of Gratuity Act, 1972, as amended.

# (5) Intellectual Property related Approvals

For details on our intellectual property, see "Our Business – Description of our Business - Intellectual Property" on page 180.

# IV. Material approvals applied for but not received as on October 23, 2023

Except as stated below, there are no material approvals for which applications made by our Company are pending:

- a. Registration of establishment under the respective state shops and establishment acts for one warehouse.
- b. Trade licenses, including provisional trade licenses, under the respective municipal corporation acts for 12 EBOs.
- c. Registration as manufacturer/ packer issued by the Department of Consumer Affairs, Ministry of Consumer Affairs, Food and Public Distribution under the Legal Metrology Act, 2009 and the Legal Metrology (Packaged Commodities), Rules, 2011 for two warehouse.
- d. Registration with Government of Karnataka for Food Safety and Standards Authority of India state license for one warehouse.

# V. Material approvals expired and renewal to be applied for as on October 23, 2023

Nil

# VI. Material approvals required but not applied for as on October 23, 2023

Except as stated below, there are no material approvals which our Company was required to obtain or apply for, but have not been applied for:

- a. Trade licenses, including provisional trade licenses, under the respective municipal corporation acts for 8 EBOs.
- b. Registration of establishment under the respective state shops and establishment act for the Corporate Office and eight EBOs.

Further, we are in the process of making applications to relevant authorities updating the address of Corporate Office of our Company in current registrations and approvals, pursuant to change in the Corporate Office of our Company. see "*Risk Factors* — *We require certain approvals and licenses in the ordinary course of business, and the failure to obtain or retain them in a timely manner or at all may adversely affect our operations.*" on page 60.

# OTHER REGULATORY AND STATUTORY DISCLOSURES

#### Authority for the Offer

The Offer including the Fresh Issue of up to ₹ 3,650 million has been authorised by our Board pursuant to a resolution passed at its meeting held on December 15, 2022 and October 13, 2023 and by our Shareholders pursuant to a special resolution passed at their meeting held on December 17, 2022.

Further, our Board has taken on record the consent of the Selling Shareholders to severally and not jointly participate in the Offer for Sale pursuant to the resolution dated December 15, 2022 and October 13, 2023

The Board approved the Draft Red Herring Prospectus pursuant to its resolution dated December 23, 2022 and IPO Committee on December 28, 2022.

The Board has approved this Red Herring Prospectus pursuant to its resolution dated October 21, 2023 and IPO Committee on October 23, 2023.

The Selling Shareholders have, severally and not jointly, confirmed and approved their participation in the Offer for Sale, in relation to their respective portion of the Offered Shares, as set out below:

Name of the Selling Shareholder	Maximum number of Equity Shares offered in the Offer for	Date of board resolution/ authorization	Date of consent letter									
	Sale											
Promoter Selling Shareholders												
Varun Alagh         3,186,300         -         December 28, 2022												
Ghazal Alagh	100,000	-	December 28, 2022									
Investor Selling Shareholder												
Fireside Ventures Fund	7,972,478	December 5, 2022	October 10, 2023									
Sofina	9,566,974	December 10, 2022	October 10, 2023									
Stellaris	10,942,522	November 30, 2022	October 9, 2023									
	Other Selling Shareholder	'S										
Rishabh Harsh Mariwala	5,700,188	-	October 9, 2023									
Kunal Bahl	1,193,250	-	October 9, 2023									
Rohit Kumar Bansal	1,193,250	-	October 9, 2023									
Shilpa Shetty Kundra	1,393,200	-	October 7, 2023									

Our Company has received in-principle approvals from BSE and NSE for the listing of the Equity Shares pursuant to letters dated January 18, 2023 and January 19, 2023, respectively.

# Prohibition by SEBI or other Governmental Authorities

Our Company, Promoters, Directors, members of our Promoter Group, the Selling Shareholders, the persons in control of our Company, (being our Promoters), are not prohibited from accessing the capital markets or debarred from buying, selling or dealing in securities under any order or direction passed by SEBI or any securities market regulator in any other jurisdiction or any other authority/court.

Our Directors and Promoters are not directors or promoters of any company which is debarred from accessing capital markets by SEBI.

Our Company, Promoters and Directors have not been declared as Wilful Defaulters.

Our Company, Promoters and Directors have not been declared as a 'Fraudulent Borrower' in terms of the circular no. RBI/DBS/2016-17/28 dated July 1, 2016 issued by the Reserve Bank of India.

Our Promoters or Directors have not been declared as Fugitive Economic Offenders.

# Compliance with the Companies (Significant Beneficial Owners) Rules, 2018

Our Company, Promoters, members of our Promoter Group and the Selling Shareholders, severally and not jointly, are in compliance with the Companies (Significant Beneficial Owners) Rules, 2018, as amended, to the extent applicable to each of them in relation to the Company, as on the date of this Red Herring Prospectus.

#### Directors associated with the securities market

None of our Directors are associated with the securities market in any manner including securities market related business.

# **Eligibility for the Offer**

Our Company is eligible for the Offer in accordance with Regulation 6(2) of the SEBI ICDR Regulations, which states as follows:

"An issuer not satisfying the condition stipulated in sub-regulation (1) of the SEBI ICDR Regulations shall be eligible to make an initial public offer only if the issue is made through the book-building process and the issuer undertakes to allot at least seventy-five per cent. of the net offer to qualified institutional buyers and to refund the full subscription money if it fails to do so."

We are an unlisted company, not satisfying the conditions specified in Regulation 6(1) of the SEBI ICDR Regulations. We are therefore required to allot at least 75% of the Offer to QIBs to meet the conditions as detailed under Regulation 6(2) and Regulation 32(2) of the SEBI ICDR Regulations. In the event we fail to do so, the full application monies shall be refunded to the Bidders, in accordance with the SEBI ICDR Regulations and other applicable laws.

Our Company shall not make an Allotment if the number of prospective Allottees is less than 1,000 in accordance with Regulation 49(1) of the SEBI ICDR Regulations. Our Company is in compliance with the conditions specified in Regulation 5 of the SEBI ICDR Regulations. Our Company confirms that it is in compliance with the conditions specified in Regulation 7(1) of the SEBI ICDR Regulations, to the extent applicable, and will ensure compliance with the conditions specified in Regulation 7(2) of the SEBI ICDR Regulations, to the extent applicable.

The status of compliance of our Company with the conditions as specified under Regulations 5 and 7(1) of the SEBI ICDR

Regulations are as follows:

- (i) Our Company, the Selling Shareholders and our Directors are not debarred from accessing the capital markets by SEBI;
- (ii) The companies with which our Directors are associated as a promoter or director are not debarred from accessing the capital markets by SEBI;
- (iii) Neither our Company, nor our Directors is a Wilful Defaulter or Fraudulent Borrower;
- (iv) None of our Directors have been declared as a Fugitive Economic Offender;
- (v) Except as disclosed in the section titled "*Capital Structure*" on page 87, there are no outstanding warrants, options or rights to convert debentures, loans or other instruments into, or which would entitle any person any option to receive Equity Shares as on the date of this Red Herring Prospectus;
- (vi) Our Company along with Registrar to the Offer has entered into tripartite agreements dated December 6, 2021 and August 5, 2022 with NSDL and CDSL, respectively, for dematerialisation of the Equity Shares;
- (vii) All the Equity Shares are fully paid-up and there are no partly paid-up Equity Shares as on the date of filing of this Red Herring Prospectus; and
- (viii) There is no requirement for us to make firm arrangements of finance under Regulation 7(1)(e) of the SEBI ICDR Regulations through verifiable means towards 75% of the stated means of finance.

Each of the Selling Shareholders, severally and jointly specifically confirm that the Equity Shares being offered by each of the Selling Shareholders comply with the requirements specified under Regulation 8 of the SEBI ICDR Regulations and accordingly, are eligible for the Offer in accordance with the provisions of the SEBI ICDR Regulations.

Further, in accordance with Regulation 8A of the SEBI ICDR Regulations; (i) the Offered Shares being Offered for sale by the Selling Shareholders holding, individually or with persons acting in concert, more than 20% of pre-Offer shareholding of the Company (on a fully-diluted basis), shall not exceed more than 50% of their respective pre-Offer shareholding (on a fully-diluted basis) and (ii) the Offered Shares being Offered for sale by Selling Shareholders holding, individually or with persons acting in concert, less than 20% of pre-Offer shareholding of the Company (on a fully-diluted basis), shall not exceed more than 10% of the pre-Offer shareholding of the Company (on a fully-diluted basis), shall not exceed more than 10% of the pre-Offer shareholding of the Company (on a fully-diluted basis).

# DISCLAIMER CLAUSE OF SEBI

IT IS TO BE DISTINCTLY UNDERSTOOD THAT SUBMISSION OF THE DRAFT RED HERRING PROSPECTUS TO SECURITIES AND EXCHANGE BOARD OF INDIA SHOULD NOT, IN ANY WAY, BE DEEMED OR CONSTRUED THAT THE SAME HAS BEEN CLEARED OR APPROVED BY SEBI. SEBI DOES NOT TAKE ANY RESPONSIBILITY EITHER FOR THE FINANCIAL SOUNDNESS OF ANY SCHEME OR THE PROJECT FOR WHICH THE OFFER IS PROPOSED TO BE MADE OR FOR THE CORRECTNESS OF THE STATEMENTS MADE OR OPINIONS EXPRESSED IN THE DRAFT RED HERRING PROSPECTUS. THE BOOK RUNNING LEAD MANAGERS, BEING KOTAK MAHINDRA CAPITAL COMPANY LIMITED, CITIGROUP GLOBAL MARKETS INDIA PRIVATE LIMITED, JM FINANCIAL LIMITED AND J.P. MORGAN INDIA PRIVATE LIMITED, HAVE CERTIFIED THAT THE DISCLOSURES MADE IN THE DRAFT RED HERRING

# PROSPECTUS ARE GENERALLY ADEQUATE AND ARE IN CONFORMITY WITH THE SEBI ICDR REGULATIONS. THIS REQUIREMENT IS TO FACILITATE INVESTORS TO TAKE AN INFORMED DECISION FOR MAKING AN INVESTMENT IN THE PROPOSED OFFER.

IT SHOULD ALSO BE CLEARLY UNDERSTOOD THAT WHILE THE COMPANY IS PRIMARILY RESPONSIBLE FOR THE CORRECTNESS, ADEQUACY AND DISCLOSURE OF ALL RELEVANT INFORMATION IN THE DRAFT RED HERRING PROSPECTUS AND THE SELLING SHAREHOLDERS SEVERALLY AND NOT JOINTLY WILL BE RESPONSIBLE ONLY FOR THE STATEMENTS SPECIFICALLY CONFIRMED OR UNDERTAKEN BY THEM IN THE DRAFT RED HERRING PROSPECTUS IN RELATION TO THEMSELVES FOR THE OFFERED SHARES, THE BOOK RUNNING LEAD MANAGERS ARE EXPECTED TO EXERCISE DUE DILIGENCE TO ENSURE THAT THE COMPANY DISCHARGE THEIR RESPONSIBILITIES ADEQUATELY IN THIS BEHALF AND TOWARDS THIS PURPOSE, THE BOOK RUNNING LEAD MANAGERS HAVE FURNISHED TO SEBI, A DUE DILIGENCE CERTIFICATE DATED DECEMBER 28, 2022 IN THE FORMAT PRESCRIBED UNDER SCHEDULE V (FORM A) OF THE SEBI ICDR REGULATIONS.

### THE FILING OF THE DRAFT RED HERRING PROSPECTUS DOES NOT, HOWEVER, ABSOLVE THE COMPANY FROM ANY LIABILITIES UNDER THE COMPANIES ACT, OR FROM THE REQUIREMENT OF OBTAINING SUCH STATUTORY AND/OR OTHER CLEARANCES AS MAY BE REQUIRED FOR THE PURPOSE OF THE OFFER. SEBI FURTHER RESERVES THE RIGHT TO TAKE UP AT ANY POINT OF TIME, WITH THE BOOK RUNNING LEAD MANAGERS, ANY IRREGULARITIES OR LAPSES IN THE DRAFT RED HERRING PROSPECTUS.

All legal requirements pertaining to the Offer have been complied with at the time of filing of this Red Herring Prospectus with the Registrar of Companies in terms of Section 32 of the Companies Act and at the time of filing of the Prospectus with the Registrar of Companies in terms of Sections 26, 32, 33(1) and 33(2) of the Companies Act.

#### Disclaimer from our Company, the Directors, the Selling Shareholders and the Book Running Lead Managers

Our Company, the Selling Shareholders, our Directors and the BRLMs accept no responsibility for statements made otherwise than in this Red Herring Prospectus or in the advertisements or any other material issued by or at our Company's instance and anyone placing reliance on any other source of information, including our Company's website www.honasa.in, or the respective websites of any affiliate of our Company would be doing so at his or her own risk. It is clarified that none of the Selling Shareholders, nor their respective directors, affiliates, associates and officers, accept and/or undertake any responsibility for any statements made or undertakings provided other than those made or undertaken by such Selling Shareholder in relation to itself and its respective portion of the Offered Shares.

The BRLMs accept no responsibility, save to the limited extent as provided in the Offer Agreement, and as will be provided for in the Underwriting Agreement.

All information shall be made available by our Company, each of the Selling Shareholders, severally and not jointly (to the extent the information pertains to such Selling Shareholder and their respective portion of Offered shares) and the BRLMs to the Bidders and the public at large and no selective or additional information would be made available for a section of the investors in any manner whatsoever, including at road show presentations, in research or sales reports, at the Bidding Centres or elsewhere.

Bidders will be required to confirm and will be deemed to have represented to our Company, each of the Selling Shareholders, the Underwriters and their respective directors, officers, agents, affiliates, and representatives that they are eligible under all applicable laws, rules, regulations, guidelines and approvals to acquire the Equity Shares and will not issue, sell, pledge, or transfer the Equity Shares to any person who is not eligible under any applicable laws, rules, regulations, guidelines and approvals to acquire the Equity Shares. Our Company, the Selling Shareholders, the Underwriters and their respective directors, officers, agents, affiliates, and representatives accept no responsibility or liability for advising any investor on whether such investor is eligible to acquire the Equity Shares.

The BRLMs and their respective associates and affiliates in their capacity as principals or agents may engage in transactions with, and perform services for, our Company, its Subsidiary, the Selling Shareholders, their respective affiliates or associates or third parties in the ordinary course of business and have engaged, or may in the future engage, in commercial banking and investment banking transactions with our Company, its Subsidiary, the Selling Shareholders, their respective affiliates or associates or associates or third parties, for which they have received, and may in the future receive, compensation. As used herein, the term 'affiliate' means any person or entity that controls or is controlled by or is under common control with another person or entity.

#### **Disclaimer in respect of Jurisdiction**

The Offer is being made in India to persons resident in India (who are competent to contract under the Indian Contract Act, 1872, as amended, including Indian nationals resident in India, HUFs, companies, other corporate bodies and societies registered under the applicable laws in India and authorised to invest in shares, domestic Mutual Funds, Indian financial institutions, commercial banks, regional rural banks, co-operative banks (subject to RBI permission), or trusts under applicable trust law and who are authorised under their constitution to hold and invest in equity shares, multilateral and bilateral

development financial institutions, state industrial development corporations, insurance companies registered with IRDAI, provident funds (subject to applicable law) and pension funds, National Investment Fund, insurance funds set up and managed by army, navy or air force of Union of India, insurance funds set up and managed by the Department of Posts, GoI, systemically important NBFCs registered with the RBI) and permitted Non-Residents including FPIs and Eligible NRIs and AIFs that they are eligible under all applicable laws and regulations to purchase the Equity Shares. This Red Herring Prospectus does not constitute an offer to sell or an invitation to subscribe to Equity Shares offered hereby, in any jurisdiction to any person to whom it is unlawful to make an offer or invitation in such jurisdiction. Any person into whose possession this Red Herring Prospectus comes is required to inform himself or herself about, and to observe, any such restrictions.

Any dispute arising out of the Offer will be subject to the jurisdiction of appropriate court(s) in New Delhi only.

This Red Herring Prospectus does not constitute an invitation to subscribe to or purchase the Equity Shares in the Offer in any jurisdiction, including India. Invitations to subscribe to or purchase the Equity Shares in the Offer will be made only pursuant to this Red Herring Prospectus if the recipient is in India or the preliminary offering memorandum for the Offer, which comprises this Red Herring Prospectus and the preliminary international wrap for the Offer, if the recipient is outside India.

# No person outside India is eligible to Bid for Equity Shares in the Offer unless that person has received the preliminary offering memorandum for the Offer, which contains the selling restrictions for the Offer outside India.

No action has been, or will be, taken to permit a public offering in any jurisdiction where action would be required for that purpose, except that this Red Herring Prospectus has been filed with SEBI for its observations. Accordingly, the Equity Shares represented hereby may not be offered or sold, directly or indirectly, and this Red Herring Prospectus may not be distributed, in any jurisdiction, except in accordance with the legal requirements applicable in such jurisdiction. Neither the delivery of this Red Herring Prospectus nor any offer or sale hereunder shall, under any circumstances, create any implication that there has been no change in the affairs of our Company or the Selling Shareholders since the date hereof or that the information contained herein is correct as of any time subsequent to this date.

# **Eligibility and Transfer Restrictions**

The Equity Shares offered in the Offer have not been and will not be registered, listed or otherwise qualified in any jurisdiction except India and may not be offered or sold to persons outside of India except in compliance with the applicable laws of each such jurisdiction. In particular, the Equity Shares offered in the Offer have not been and will not be registered under the U.S. Securities Act or any other applicable law of the United States and, unless so registered, may not be offered or sold within the United States, except pursuant to an exemption from, or in a transaction not subject to, the registration requirements of the U.S. Securities Act and applicable state securities laws. Accordingly, the Equity Shares are being offered and sold (i) within the United States solely to persons reasonably believed to be "qualified institutional buyers" (as defined in Rule 144A under the U.S. Securities Act) in transactions exempt from, or not subject to, the registration requirements of the U.S. Securities Act, and (ii) outside the United States in offshore transactions in compliance with Regulation S under the U.S. Securities Act and the applicable laws of the jurisdiction where those offers and sales are made.

The Equity Shares have not been and will not be registered, listed or otherwise qualified in any other jurisdiction outside India and may not be offered or sold, and Bids may not be made by persons in any such jurisdiction, except in compliance with the applicable laws of such jurisdiction.

# **Disclaimer Clause of BSE**

As required, a copy of this Red Herring Prospectus will be submitted to BSE. The disclaimer clause as intimated by BSE to our Company is as set forth below:

"BSE Limited ("the Exchange") has given vide its letter dated January 18, 2023, permission to this Company to use the Exchange's name in this offer document as one of the stock exchanges on which this company's securities are proposed to be listed. The Exchange has scrutinized this offer document for its limited internal purpose of deciding on the matter of granting the aforesaid permission to this Company. The Exchange does not in any manner: -

- a) warrant, certify or endorse the correctness or completeness of any of the contents of this offer document; or
- b) warrant that this Company's securities will be listed or will continue to be listed on the Exchange; or
- *c)* take any responsibility for the financial or other soundness of this Company, its promoters, its management or any scheme or project of this Company

and it should not for any reason be deemed or construed that this offer document has been cleared or approved by the Exchange. Every person who desires to apply for or otherwise acquires any securities of this Company may do so pursuant to independent inquiry, investigation and analysis and shall not have any claim against the Exchange whatsoever by reason of any loss which may be suffered by such person consequent to or in connection with such subscription/acquisition whether by reason of anything stated or omitted to be stated herein or for any other reason whatsoever."

# **Disclaimer Clause of NSE**

As required, a copy of this Red Herring Prospectus will be submitted to NSE. The disclaimer clause as intimated by NSE to our Company is as set forth below:

"As required, a copy of this Offer Document has been submitted to National Stock Exchange of India Limited (hereinafter referred to as NSE). NSE has given vide its letter Ref.: NSE/LIST/2131 dated January 19, 2023, permission to the Issuer to use the Exchange's name in this Offer Document as one of the Stock Exchanges on which this Issuer's securities are proposed to be listed. The Exchange has scrutinized this offer document for its limited internal purpose of deciding on the matter of granting the aforesaid permission to this Issuer. It is to be distinctly understood that the aforesaid permission given by NSE should not in any way be deemed or construed that the offer document has been cleared or approved by NSE; nor does it in any manner warrant, certify or endorse the correctness or completeness of any of the contents of this offer document; nor does it warrant that this Issuer's securities will be listed or will continue to be listed on the Exchange; nor does it take any responsibility for the financial or other soundness of this Issuer, its promoters, its management or any scheme or project of this Issuer.

Every person who desires to apply for or otherwise acquire any securities of this Issuer may do so pursuant to independent inquiry, investigation and analysis and shall not have any claim against the Exchange whatsoever by reason of any loss which may be suffered by such person consequent to or in connection with such subscription /acquisition whether by reason of anything stated or omitted to be stated herein or any other reason whatsoever."

# Listing

The Equity Shares offered through this Red Herring Prospectus and the Prospectus are proposed to be listed on BSE and NSE. Applications will be made to the Stock Exchanges for obtaining permission for listing and trading of the Equity Shares. NSE will be the Designated Stock Exchange with which the Basis of Allotment will be finalised.

If the permission to deal in and for an official quotation of the Equity Shares is not granted by the Stock Exchanges, our Company shall forthwith repay, without interest, all monies received from the applicants in pursuance of this Red Herring Prospectus in accordance with applicable law. Our Company shall ensure that all steps for the completion of the necessary formalities for listing and commencement of trading of Equity Shares at the Stock Exchanges are taken within six Working Days from the Bid/ Offer Closing Date or such period as may be prescribed by SEBI. If our Company does not allot Equity Shares pursuant to the Offer within such timeline as prescribed by SEBI, it shall repay without interest all monies received from Bidders, failing which interest shall be due to be paid to the Bidders for the delayed period in accordance with applicable law.

# Consents

Consents in writing of each of the Selling Shareholders, our Directors, our Company Secretary and Compliance Officer, Legal Counsel to the Company as to Indian law, legal counsels as mentioned in "*General Information*" on page 79, Bankers to our Company, the Book Running Lead Managers, Registrar to the Offer, Independent Chartered Accountant, RedSeer, Crownit, NielsenIQ in their respective capacities, have been obtained, and such consents have not been withdrawn as of the date of this Red Herring Prospectus. Further, consents in writing of the Syndicate Members, Escrow Collection Bank/Refund Bank/ Public Offer Account/ Sponsor Banks, Monitoring Agency, to act in their respective capacities, will be obtained and filed along with a copy of this Red Herring Prospectus with the RoC as required under the Companies Act and such consents shall not be withdrawn up to the time of delivery of this Red Herring Prospectus for filing with the RoC.

# **Experts to the Offer**

Except as stated below, our Company has not obtained any expert opinions:

Our Company has received written consent dated October 23, 2023 from S.R. Batliboi & Associates LLP, to include their name as required under section 26 (1) of the Companies Act, 2013 read with SEBI ICDR Regulations, in this Red Herring Prospectus, and as an "expert" as defined under section 2(38) of the Companies Act, 2013 to the extent and in their capacity as our Statutory Auditors, and in respect of their (i) examination report, dated October 13, 2023 on our Restated Ind AS Summary Statements; and (ii) their report dated October 13, 2023 on the Statement of Special Tax Benefits in this Red Herring Prospectus and such consent has not been withdrawn as on the date of this Red Herring Prospectus. However, the term "expert" shall not be construed to mean an "expert" as defined under the U.S. Securities Act.

Our Company has received written consent dated October 13, 2023 from B.B. & Associates, Chartered Accountants, holding a valid peer review certificate from ICAI, to include their name as an "expert" as defined under Section 2(38) of Companies Act, 2013 in respect of the certificates issued by them in their capacity as an independent chartered accountant to our Company.

Our Company has also received a written consent dated October 13, 2023 from B.B. & Associates, Chartered Accountants, in relation to the key performance indicators included in this RHP.

# Particulars regarding public or rights issues by our Company during the last five years

Our Company has not undertaken any rights issue (as defined under the SEBI ICDR Regulations) in the five years preceding the date of this Red Herring Prospectus.

Further, our Company has not undertaken any public issue in the last five years preceding the date of this Red Herring Prospectus.

# Capital issue during the preceding three years by our Company, listed group companies/ subsidiaries/ associates

Other than as disclosed in "*Capital Structure – Notes to the Capital Structure - Share capital history of our Company*" on page 88 and as applicable, our Company has not made any capital issues during the three years preceding the date of this Red Herring Prospectus.

The Company does not have any associates or group companies. None of our Subsidiaries are listed on any stock exchange.

### Stock market data of the Equity Shares

This being the initial public offering of the Equity Shares of our Company, the Equity Shares are not listed on any stock exchange as on the date of this Red Herring Prospectus, and accordingly, no stock market data is available for the Equity Shares.

#### Commission or brokerage on previous issues in the last five years

Since this is the initial public offering of Equity Shares, no sum has been paid or has been payable as commission or brokerage for subscribing to or procuring or agreeing to procure subscription for the Equity Shares in the last five years/ since incorporation (including the last five years).

# Performance vis-à-vis objects – public/ rights issue of our Company

Except as disclosed in "*Capital Structure*" on page 87, our Company has not undertaken any public issue or rights issue (as defined in SEBI ICDR Regulations) in the five years preceding the date of this Red Herring Prospectus.

#### Performance vis-à-vis objects – Public/ rights issue of the listed subsidiaries/ listed promoter of our Company

As on the date of this Red Herring Prospectus, the securities of our Subsidiaries are not listed on any stock exchanges. Further, our Company does not have a corporate promoter.

Price information of past issues handled by the Book Running Lead Managers (during the current Financial Year and two Financial Years preceding the current Financial Year)

#### 1. <u>Kotak</u>

#### *l.* **Price information of past issues handled by**

Sl. No.	Issue name	Issue size	Issue	Listing date	Opening price on	+/- % change in closing	+/- % change in closing	+/- % change in closing
		(₹ million)	price (₹)		listing date (in ₹)	price, [+/- % change in	price, [+/- % change in	price, [+/- % change in
						closing benchmark]- 30 <sup>th</sup>	closing benchmark]- 90 <sup>th</sup>	closing benchmark]- 180 <sup>th</sup>
						calendar days from listing	calendar days from listing	calendar days from listing
1.	JSW Infrastructure Limited	2,800.00	119	October 3, 2023	143.00	Not Applicable	Not Applicable	Not Applicable
2.	Signatureglobal (India) Limited	7,300.00	385	September 27, 2023	444.00	Not Applicable	Not Applicable	Not Applicable
3.	SAMHI Hotels Limited 13,70		126	September 22, 2023	130.55	+15.16%, [-0.93%]	Not Applicable	Not Applicable
4.	Concord Biotech Limited	15,505.21	741 <sup>1</sup>	August 18, 2023	900.05	+36.82%, [+4.57%]	Not Applicable	Not Applicable
5.	SBFC Finance Limited	10,250.00	57 <sup>2</sup>	August 16, 2023	82.00	+51.75%, [+3.28%]	Not Applicable	Not Applicable
6.	Utkarsh Small Finance Bank Limited	5,000.00	25	July 21, 2023	40.00	+92.80%, [-2.20%]	+119.00%, [-0.37%]	Not Applicable
7.	Mankind Pharma Limited	43,263.55	1,080	May 09, 2023	1,300.00	+37.61%, [+2.52%]	+74.13%, [+6.85%]	Not Applicable
8.	KFin Technologies Limited	15,000.00	366	December 29, 2022	367.00	-13.55%, [-3.22%]	-24.56%, [-6.81%]	-4.48%, [+2.75%]
9.	Sula Vineyards Limited	9,603.49	357	December 22, 2022	361.00	+18.59%, [-0.55%]	-4.87%, [-5.63%]	+27.87%, [+3.46%]
10.	Five-Star Business Finance Limited	15,934.49	474	November 21, 2022	468.80	+29.72%, [+1.24%]	+19.20%, [-1.19%]	+11.72%, [+0.24%]

Source: www.nseindia.com;

Notes:

1. In Concord Biotech Limited, the issue price to eligible employees was  $\gtrless$  671 after a discount of  $\gtrless$  70 per equity share

2. In SBFC Finance Limited, the issue price to eligible employees was  $\notin$  55 after a discount of  $\notin$  2 per equity share

3. In the event any day falls on a holiday, the price/index of the immediately preceding trading day has been considered.

4. The 30th, 90th, 180th calendar days from listed day have been taken as listing day plus 29, 89 and 179 calendar days.

5. Designated Stock Exchange as disclosed by the respective Issuer at the time of the issue has been considered for disclosing the price information.

6. Restricted to last 10 equity initial public issues.

#### Summary statement of price information of past issues handled by Kotak:

Financial Year	Total No. of	Total Funds Raised		)s trading at 1dar days fro			No. of IPOs trading at premium – 30 <sup>th</sup> calendar days from listing			)s trading at ndar days fr		No. of IPOs trading at premium – 180 <sup>th</sup> calendar days from listing		
	IPO's	(in ₹ million)	Over 50%	Between 25-50%	Less than 25%	Over 50%	Between 25-50%	Less than 25%	Over 50%	Between 25-50%	Less than 25%	Over 50%	Between 25-50%	Less than 25%
2023-24	7	123,019.76	-	-	-	2	2	1	-	-	-	-	-	-
2022-23	10	367,209.37	-	1	2	-	3	4	-	2	1	2	3	2
2021-22	19	624,047.99	-	-	5	5	5	4	1	4	2	8	2	2

Source: www.nseindia.com; www.bseindia.com, as applicable

Notes:

1. The information is as on the date of this Red Herring Prospectus.

2. The information for each of the financial years is based on issues listed during such financial year.

# 2. <u>Citi</u>

1.	Price information of pa	ast issues (during cu	urrent financial v	ear and two financial y	vears preceding	the current financial v	ear) handled by Citi:
		ase issues (aaring ee		cui una colo manerena.	,	,	

S. No.	Issue name	Issue Size (₹ million)	Issue price (₹)	Listing Date	Opening Price on listing date (in ₹)	+/- % change in closing price, [+/- % change in closing benchmark]- 30 <sup>th</sup> calendar days from listing	+/- % change in closing price, [+/- % change in closing benchmark]- 90 <sup>th</sup> calendar days from listing	+/- % change in closing price, [+/- % change in closing benchmark]- 180 <sup>th</sup> calendar days from listing
1.	R R Kabel Limited	19,640.10	1,035.00	September 20, 2023	1,180.00	34.45% [-1.75%]	NA	NA
2.	Concord Biotech Limited	15,505.21	741.00	August 18, 2023	900.05	+36.82% [+4.57%]	NA	NA
3.	Delhivery Limited	52,350.0	487.00	May 24, 2022	495.20	+3.49% [-4.41%]	+17.00% [+10.13%]	-27.99% [+13.53%]
4.	Life Insurance Corporation of India	205,572.3	949.00	May 17, 2022	872.00	-27.2% [-3.3%]	-28.1% [+9.5%]	-33.8%[+13.8%]
5.	Star Health and Allied Insurance Company Limited	64,004.39	900.00	December 10, 2021	845.00	-14.78%[+1.96%]	-29.79%[-6.66%]	-22.21%[-6.25%]
6.	One 97 Communications Limited	183,000.00	2,150.00	November 18, 2021	1,955.00	-38.5%[-4.4%]	-60.40%[-2.5%]	-72.5%[-11.2%]
7.	PB Fintech Limited	57,097.15	980.00	November 15, 2021	1,150.00	14.86%[-4.17%]	-20.52%[-4.06%]	-33.86%[-12.85%]
8.	FSN E-Commerce Ventures Limited	53,497.24	1,125.00	November 10, 2021	2,018.00	92.31%[-2.53%]	68.46%[-4.46%]	36.80%[-8.91%]
9.	Aditya Birla Sun Life AMC Limited	27,682.56	712.00	October 11, 2021	715.00	-11.4%[-0.98%]	-23.85%[-0.51%]	-25.65%[-0.90%]
10.	Aptus Value Housing Finance India Limited	27,800.52	353.00	August 24, 2021	333.00	-2.82%[+5.55%]	-0.82%[+7.38%]	+0.62%[+6.86%]

Source: www.nseindia.com

Notes:

1. Nifty is considered as the benchmark index.

2. % of change in closing price on 30th / 90th / 180th calendar day from listing day is calculated vs. Issue Price. % change in closing benchmark index is calculated based on closing index on listing day vs. closing index on 30th / 90th / 180th calendar day from listing day.

3. 30th, 90th, 180th calendar day from listed day have been taken as listing day plus 29, 89 and 179 calendar days, except wherever 30th, 90th, 180<sup>th</sup> calendar day is a holiday, in which case closing price on NSE of a trading day immediately prior to the 30th / 90th / 180th day, is considered.

#### 2. Summary statement of price information of past issues (during current financial year and two financial years preceding the current financial year) handled by Citi:

Financial Year	Total no. of IPOs	Total amount of funds raised	No. of IPOs trading at discount on as on - 30 <sup>th</sup> calendar days from listing date				No. of IPOs trading at premium on as on - 30 <sup>th</sup> calendar days from listing date			No. of IPOs trading at discount as on - 180 <sup>th</sup> calendar days from listing date			No. of IPOs trading at premium as on - 180 <sup>th</sup> calendar days from listing date		
		(₹ million)	Over 50%	Between 25-50%	Less than 25%	Over 50%	Between 25-50%	Less than 25%	Over 50%	Between 25-50%	Less than 25%	Over 50%	Between 25-50%	Less than 25%	
2023-24	2	35,145.31	-	-	-	-	2	-	-	-	-	-	-	-	
2022-23	2	257,922.30	-	1	-	-	-	1	-	2	-	-	-	-	
2021-22	8	5,36,816.99	-	1	4	2	-	1	2	2	1	1	1	1	

Source: www.nseindia.com

Notes:

(1) The information is as on the date of the document.

(2) The information for each of the financial years is based on issues listed during such financial year.

(3) Since 30 calendar days and 180 calendar days, as applicable, from listing date has not elapsed for few of the above issues, data for same is not available.

# 3. JM Financial

# 1. Price information of past issues handled by JM Financial:

S.	Issue Name	Issue Size	Issue price	Listing Date	<b>Opening Price</b>	+/- % change in closing	+/- % change in closing	+/- % change in closing
No.		(₹ million)	(₹)		on listing date	price, [+/- % change in	price, [+/- % change in	price, [+/- % change in
					(in ₹)	closing benchmark]-	closing benchmark]-	closing benchmark]-
						30 <sup>th</sup> calendar days from	90 <sup>th</sup> calendar days from	180 <sup>th</sup> calendar days
						listing	listing	from listing
1.	JSW Infrastructure Limited <sup>#</sup>	W Infrastructure Limited <sup>#</sup> 28,000.00		October 3, 2023	143.00	Not Applicable	Not Applicable	Not Applicable
2.	Zaggle Prepaid Ocean Services	5,633.77	164.00	September 22, 2023	164.00	30.95% [-0.67%]	Not Applicable	Not Applicable
	Limited*			-				~~
3.	Samhi Hotels Limited <sup>#</sup>	13,701.00	126.00	September 22, 2023	130.55	15.16% [-0.93%]	Not Applicable	Not Applicable
4.	R R Kabel Limited <sup>#7</sup>	19,640.10	1,035.00	September 20, 2023	1,179.00	34.45% [-1.75%]	Not Applicable	Not Applicable
5.	Jupiter Life Line Hospitals Limited*	8,690.76	735.00	September 18, 2023	973.00	42.27% [-1.60%]	Not Applicable	Not Applicable
6.	TVS Supply Chain Solutions	8,800.00	197.00	August 23, 2023	207.50	8.71% [1.53%]	Not Applicable	Not Applicable
	Limited*			-				
7.	Cyient DLM Limited*	5,920.00	265.00	July 10, 2023	403.00	86.79% [1.11%]	152.17% [1.54%]	Not Applicable
8.	Ideaforge Technology Limited*	5,672.45	672.00	July 7, 2023	1,300.00	64.59% [0.96%]	27.93% [0.54%]	Not Applicable
9.	Avalon Technologies Limited*	8,650.00	436.00	April 18, 2023	436.00	-10.09% [2.95%]	59.45% [10.78%]	21.32% [11.84%]
10.	Elin Electronics Limited <sup>#</sup>	4,750.00	247.00	December 30, 2022	243.00	-15.55% [-2.48%]	-52.06% [-4.73%]	-29.35% [4.23%]

Source: www.nseindia.com and www.bseindia.com

<sup>#</sup> BSE as Designated Stock Exchange

\* NSE as Designated Stock Exchange

Notes:

- 1. Opening price information as disclosed on the website of the Designated Stock Exchange.
- 2. Change in closing price over the issue/offer price as disclosed on Designated Stock Exchange.
- 3. For change in closing price over the closing price as on the listing date, the CNX NIFTY or S&P BSE SENSEX is considered as the Benchmark Index as per the Designated Stock Exchange disclosed by the respective Issuer at the time of the issue, as applicable.
- 4. In case of reporting dates falling on a trading holiday, values for the trading day immediately preceding the trading holiday have been considered.
- 5. 30<sup>th</sup> calendar day has been taken as listing date plus 29 calendar days; 90<sup>th</sup> calendar day has been taken as listing date plus 89 calendar days; 180<sup>th</sup> calendar day has been taken a listing date plus 179 calendar days.
- 6. *Restricted to last 10 issues.*
- 7. A discount of Rs. 98 per Equity Share was offered to Eligible Employees bidding in the Employee Reservation Portion.

8. Not Applicable – Period not completed

#### 2. Summary statement of price information of past issues handled by JM Financial:

Financial Year	Total no. of	Total amount of funds	No. of IPOs trading at discount - 30 <sup>th</sup> calendar days from listing				No. of IPOs trading at premium - 30 <sup>th</sup> calendar days from listing			Os trading at endar days fro		No. of IPOs trading at premium - 180 <sup>th</sup> calendar days from listing			
	IPOs	raised	Over 50%	Between		Over 50%	Between	Less than	Over 50%	Between	Less than	Over 50%	Between	Less than	
		(₹ million)		25-50%	25%		25-50%	25%		25-50%	25%		25-50%	25%	
2023-2024	9	104,708.08	-	-	1	2	3	2	-	-	-	-	-	1	
2022-2023	11	316,770.53	-	1	3	-	5	2	-	2	2	2	3	2	
2021-2022	17	289,814.06	-	1	2	5	5	4	1	2	3	4	3	4	

# 4. J.P. Morgan

#### 1. Price information of past issues handled by J.P. Morgan:

S. No.	Issue Name	Issue Size (₹ million)	Issue price	Listing Date	<b>Opening Price</b> on listing date	+/- % change in closing price, [+/- % change in	+/- % change in closing price, [+/- % change in	+/- % change in closing price, [+/- % change in
110.		(« minion)	(₹)		(in ₹)	closing benchmark]- 30 <sup>th</sup> calendar days from listing	closing benchmark]- 90 <sup>th</sup>	closing benchmark]- 180 <sup>th</sup> calendar days from listing
1.	TVS Supply Chain Solutions Limited (b)	8,800.00	197	August 23, 2023	207.05	+8.7%, [+1.5%]	NA	NA
2.	Mankind Pharma Limited b)	43,263.55	1,080	May 09, 2023	1,300.00	+37.6%, [+2.5%]	+74.1%, [+6.8%]	NA
3.	KFin Technologies Limited <sup>(b)</sup>	15,000.00	366	December 29, 2022	367.00	(13.6%), [-3.2%]	(24.6%), [-6.8%]	(4.5%), [+2.5%]
4.	Life Insurance Corporation of India <sup>(a)</sup>	205,572.31	949 <sup>1</sup>	May 17, 2022	867.20	(27.2%), [-3.3%]	(28.1%), [+9.5%]	(33.8%), [+13.8%]
5.	Rainbow Children's Medicare <sup>(b)</sup>	15,808.49	542 <sup>2</sup>	May 10, 2022	510.00	(13.8%), [+0.7%]	(12.8%), [+7.1%]	+49.2%, [+11.6%]
6.	Adani Wilmar Limited <sup>(b)</sup>	36,000.00	230 <sup>3</sup>	February 08, 2022	227.00	+48.0%, [-5.3%]	+181.0%, [-5.0%]	+193.3%; [+0.8%]
7.	One 97 Communications Limited <sup>(a)</sup>	183,000.00	2,150	November 18, 2021	1,955.00	(38.5%), [-4.4%]	(60.4%), [-2.5%]	(72.5%), [-11.2%]
8.	Nuvoco Vistas Corporation Limited <sup>(a)</sup>	50,000.00	570	August 23, 2021	471.00	(5.8%), [+6.2%]	(9.7%), [+7.3%]	(32.8%), [+4.1%]
9.	Sona BLW Precision Forgings Limited	55,500.00	291	June 24, 2021	302.40	+45.2%, [+0.5]	+93.4%, [+12.0%]	+140.3%, [+5.9%]
10.	Macrotech Developers Limited <sup>(a)</sup>	25,000.00	486	April 19, 2021	439.00	+30.2%, [+4.7%]	+75.6%, [+10.8%]	+146.9%, [+27.9%]

Source: SEBI, Source: www.nseindia.com

1. Price on the designated stock exchange is considered for all of the above calculation for individual stocks.

<sup>(a)</sup> BSE as the designated stock exchange; <sup>(b)</sup>NSE as the designated stock exchange

2. In case 30th/90th/180th day is not a trading day, closing price on the stock exchange of the previous trading day has been considered.

3. Closing price of 30th, 90th, 180th calendar day from listing day has been taken as listing day plus 29, 89 and 179 calendar days respectively

4. Pricing performance is calculated based on the Issue price.

5. Variation in the offer price for certain category of investors are:

<sup>1</sup> Discount of ₹45.0 per equity share offered to individual retail bidders and eligible employee(s); with discount of INR 60.0 per equity share offered to policyholder bidders respectively. All calculation are based on Issue price of ₹949 per equity share

 $^2$  Discount of ₹20.0 per equity share offered to eligible employee bidders. All calculation are based on Issue price of ₹542 per equity share

<sup>3</sup> Discount of ₹21.0 per equity share offered to eligible employee bidders. All calculation are based on Issue price of ₹230 per equity share

6. Pricing Performance for the benchmark index is calculated as per the close on the day of the listing date

7. Benchmark index considered is NIFTY 50/S&P BSE Sensex basis designated stock exchange for each issue

8. Issue size as per the basis of allotment

2.

Summary statement of disclosure price information of past issues during current financial year and two financial years preceding the current financial year handled by J.P. Morgan:

Financial Year		Total amount of funds raised	No. of IPOs trading at discount - 30 <sup>th</sup> I calendar days from listing			No. of IPOs trading at premium - 30 <sup>th</sup> N calendar days from listing				trading at dis ar days from		No. of IPOs trading at premium - 180 <sup>th</sup> calendar days from listing			
	IPOs #	(₹ million)	Over 50%	Over 50% Between 25- Less than		Over 50%	Between 25-	Less than	Over 50%	Between 25-	Less than	Over 50%	Between 25-	Less than	
				50%	25%		50%	25%		50%	25%		50%	25%	
2023-	2	52,064	NA	NA	NA	NA	1	1	NA	NA	NA	NA	NA	NA	
2024YTD															
2022-2023	3	236,381	NA	1	2	NA	NA	NA	NA	1	1	NA	1	NA	
2021-2022	5	349,500	NA	1	1	NA	3	NA	1	1	NA	3	NA	NA	

Note: In the event that any day falls on a holiday, the price/ index of the previous trading day has been considered. The information for each of the financial years is based on issues listed during such financial year.

# Track record of past issues handled by the Book Running Lead Managers

For details regarding the track record of the Book Running Lead Managers, as specified in circular bearing number CIR/MIRSD/1/2012 dated January 10, 2012 issued by SEBI, please see the websites of the Book Running Lead Managers, as provided in the table below:

S. No.	Name of the Book Running Lead Manager	Website
1.	Kotak	https://investmentbank.kotak.com
2.	Citi	www.online.citibank.co.in/rhtm/citigroupglobalscreen1.htm
3.	JM Financial	www.jmfl.com
4.	J.P. Morgan	www.jpmipl.com

#### Redressal and Disposal of Investor Grievances by our Company

The Registrar Agreement provides for retention of records with the Registrar to the Offer for a period of at least eight years from the date of listing and commencement of trading of the Equity Shares to enable the Bidders to approach the Registrar to the Offer for redressal of their grievances.

All grievances, other than of Anchor Investors may be addressed to the Registrar to the Offer with a copy to the relevant Designated Intermediary with whom the ASBA Form was submitted, giving full details such as name of the sole or First Bidder, ASBA Form number, Bidder's DP ID, Client ID, PAN, address of Bidder, number of Equity Shares applied for, ASBA Account number in which the amount equivalent to the Bid Amount was blocked or the UPI ID (for UPI Bidders who make the payment of Bid Amount through the UPI Mechanism), date of ASBA Form and the name and address of the relevant Designated Intermediary where the Bid was submitted. Further, the Bidder shall enclose the Acknowledgment Slip or the application number from the Designated Intermediary in addition to the documents or information mentioned hereinabove. All grievances relating to Bids submitted through Registered Brokers may be addressed to the Stock Exchanges with a copy to the Registrar to the Offer.

All grievances of the Anchor Investors may be addressed to the Registrar to the Offer, giving full details such as the name of the sole or First Bidder, Bid cum Application Form number, Bidders' DP ID, Client ID, PAN, date of the Bid cum Application Form, address of the Bidder, number of the Equity Shares applied for, Bid Amount paid on submission of the Bid cum Application Form and the name and address of the Book Running Lead Managers where the Bid cum Application Form was submitted by the Anchor Investor.

In case of any delay in unblocking of amounts in the ASBA Accounts exceeding four Working Days from the Bid / Offer Closing Date, the Bidder shall be compensated at a uniform rate of  $\gtrless$  100 per day for the entire duration of delay exceeding four Working Days from the Bid / Offer Closing Date by the intermediary responsible for causing such delay in unblocking. The BRLMs shall, in their sole discretion, identify and fix the liability on such intermediary or entity responsible for such delay in unblocking.

In terms of the SEBI master circular SEBI/HO/CFD/PoD-2/P/CIR/2023/00094 dated June 21, 2023, SEBI circular SEBI/HO/CFD/DIL2/CIR/P/2021/2480/1/M dated March 16, 2021, as amended pursuant to SEBI circular SEBI/HO/CFD/DIL2/P/CIR/2021/570 dated June 2, 2021 and subject to applicable law, any ASBA Bidder whose Bid has not been considered for Allotment, due to failure on the part of any SCSB, shall have the option to seek redressal of the same by the concerned SCSB within three months of the date of listing of the Equity Shares. SCSBs are required to resolve these complaints within 15 days, failing which the concerned SCSB would have to pay interest at the rate of 15% per annum for any delay beyond this period of 15 days. Further, in terms of SEBI circular no. SEBI/HO/CFD/DIL2/CIR/P/2022/51 dated April 20, 2022, the payment of processing fees to the SCSBs shall be undertaken pursuant to an application made by the SCSBs to the BRLMs, and such application shall be made only after (i) unblocking of application amounts for each application received by the SCSB has been fully completed, and (ii) applicable compensation relating to investor complaints has been paid by the SCSB.

The following compensation mechanism has become applicable for investor grievances in relation to Bids made through the UPI Mechanism for public issues opening on or after May 1, 2021, for which the relevant SCSBs shall be liable to compensate the investor:

Scenario	Compensation amount	Compensation period
Delayed unblock for cancelled / withdrawn / deleted applications	₹ 100 per day or 15% per annum of the Bid Amount, whichever is higher	From the date on which the request for cancellation / withdrawal / deletion is placed on the bidding platform of the Stock Exchanges till the date of actual unblock
Blocking of multiple amounts for the same Bid made through the UPI Mechanism	<ol> <li>Instantly revoke the blocked funds other than the original application amount and</li> <li>₹ 100 per day or 15% per annum of the total cumulative blocked amount except</li> </ol>	amounts were blocked till the date of actual unblock

Scenario	Compensation amount	Compensation period	
	the original Bid Amount, whichever is higher		
Blocking more amount than the Bid Amount	<ol> <li>Instantly revoke the difference amount, i.e., the blocked amount less the Bid Amount and</li> <li>₹ 100 per day or 15% per annum of the difference amount, whichever is higher</li> </ol>		
Delayed unblock for non – Allotted / partially Allotted applications	₹ 100 per day or 15% per annum of the Bid Amount, whichever is higher	From the Working Day subsequent to the finalisation of the Basis of Allotment till the date of actual unblock	

Further, in the event there are any delays in resolving the investor grievance beyond the date of receipt of the complaint from the investor, for each day delayed, the Book Running Lead Managers shall be liable to compensate the investor  $\gtrless$  100 per day or 15% per annum of the Bid Amount, whichever is higher. The compensation shall be payable for the period ranging from the day on which the investor grievance is received till the date of actual unblock.

Our Company, the Selling Shareholders and the BRLMs and the Registrar to the Offer accept no responsibility for errors, omissions, commission or any acts of SCSBs including any defaults in complying with its obligations under applicable SEBI ICDR Regulations. In terms of SEBI circular no. SEBI/HO/CFD/DIL2/CIR/P/2018/22, dated February 15, 2018, any ASBA Bidder whose Bid has not been considered for Allotment, due to failure on the part of any SCSB, shall have the option to seek redressal of the same by the concerned SCSB within three months of the date of listing of the Equity Shares. SCSBs are required to resolve these complaints within 15 days, failing which the concerned SCSB would have to pay interest at the rate of 15% per annum for any delay beyond this period of 15 days.

For helpline details of the Book Running Lead Managers pursuant to the SEBI/HO/CFD/DIL-2/OW/P/2021/2481/1/M dated March 16, 2021, see "General Information – Book Running Lead Managers" on page 80.

Further, the Bidder shall also enclose a copy of the Acknowledgment Slip duly received from the concerned Designated Intermediary in addition to the information mentioned hereinabove.

All grievances relating to Bids submitted with Registered Brokers may be addressed to the Stock Exchanges with a copy to the Registrar to the Offer. The Registrar to the Offer shall obtain the required information from the SCSBs and Sponsor Banks for addressing any clarifications or grievances of ASBA Bidders. Our Company, the Selling Shareholders, the BRLMs and the Registrar to the Offer accept no responsibility for errors, omissions, commission or any acts of SCSBs including any defaults in complying with its obligations under the SEBI ICDR Regulations. Bidders can contact our Company Secretary and Compliance officer or the Registrar to the Offer in case of any pre-Offer or post-Offer related problems such as non-receipt of letters of Allotment, non-credit of Allotted Equity Shares in the respective beneficiary account, non-receipt of refund intimations and non-receipt of funds by electronic mode.

# Disposal of Investor Grievances by our Company

Our Company estimates that the average time required by our Company or the Registrar to the Offer or the relevant Designated Intermediary, for the redressal of routine investor grievances shall be 10 Working Days from the date of receipt of the complaint, provided however, in relation to complaints pertaining to blocking/unblocking of funds, investor complaints shall be resolved on the date of receipt of the complaint. In case of non-routine complaints and complaints where external agencies are involved, our Company will seek to redress these complaints as expeditiously as possible. Each of the Selling Shareholders, specifically, severally and not jointly, has authorised our Compliance Officer and the Registrar to the Offer to redress any complaints received from Bidders in respect of its respective portion of the Offered Shares.

Our Company has also appointed Dhanraj Dagar, Company Secretary of our Company, as the Compliance Officer for the Offer. For further details, see "General Information" on page 79.

Our Company has constituted a Stakeholders' Relationship Committee comprising Namita Gupta as its Chairperson and Ghazal Alagh and Subramaniam Somasundaram as its members which is responsible for redressal of grievances of security holders of our Company. For further details on the Stakeholders' Relationship Committee, see "Our Management – Committees of the Board – Stakeholders' Relationship Committee" on page 207.

Our Company has obtained authentication on the SCORES in terms of the SEBI circular bearing number CIR/OIAE/1/2013 dated April 17, 2013 read with SEBI circular bearing number SEBI/HO/OIAE/IGRD/CIR/P/2021/642 dated October 14, 2021 and has complied with SEBI circular bearing number CIR/OIAE/1/2014 dated December 18, 2014 in relation to redressal of investor grievances through SCORES.

Our Company estimates that the average time required by our Company or the Registrar to the Issue or the SCSB in case of ASBA Bidders, for the redressal of routine investor grievances shall be 10 Working Days from the date of receipt of the complaint. In case of non-routine complaints and complaints where external agencies are involved, our Company will seek to redress these complaints as expeditiously as possible.

Our Company has not received any investor grievances in the last three Financial Years prior to the filing of this Red Herring Prospectus. As on the date of this Red Herring Prospectus there are no outstanding investor grievances.

Our Company does not have any listed group companies or listed subsidiaries.

#### Exemption from complying with any provisions of SEBI ICDR Regulations

Our Company has not applied for or received any exemption from complying with any provisions of SEBI ICDR Regulations.

#### SECTION VII: OFFER INFORMATION

#### **TERMS OF THE OFFER**

The Equity Shares being offered and Allotted and transferred pursuant to the Offer shall be subject to the provisions of the Companies Act, SEBI ICDR Regulations, SCRA, SCRR, the MoA, AoA, SEBI Listing Regulations, the terms of this Red Herring Prospectus, the Prospectus, the abridged prospectus, the Bid cum Application Form, the Revision Form, the CAN/Allotment Advice and other terms and conditions as may be incorporated in other documents/ certificates that may be executed in respect of the Offer. The Equity Shares shall also be subject to laws as applicable, guidelines, rules, notifications and regulations relating to the issue of capital, offer for sale and listing and trading of securities issued from time to time by SEBI, the Government of India, the Stock Exchanges, the RBI, RoC and/or other authorities, as in force on the date of the Offer and to the extent applicable or such other conditions as may be prescribed by the SEBI, the RBI, the Government of India, the Stock Exchanges, the rescribed by the SEBI, the RBI, the Government of India, the Offer for sale and be prescribed by the SEBI, the RBI, the Government of India, the Stock Exchanges, the rescribed by the SEBI, the RBI, the Government of India, the Offer for sale and be prescribed by the SEBI, the RBI, the Government of India, the Stock Exchanges, the as these continue to be applicable.

# The Offer

The Offer comprises a Fresh Issue by our Company and an Offer for Sale by the Selling Shareholders. For details in relation to the sharing of Offer expenses, see "Objects of the Offer" on page 110.

#### **Ranking of Equity Shares**

The Equity Shares being offered and Allotted/ transferred in the Offer shall be subject to the provisions of the Companies Act, SEBI ICDR Regulations, SCRA, SCRR, our MoA and AoA, and shall rank *pari passu* with the existing Equity Shares in all respects including dividends. The Allottees upon Allotment of Equity Shares under the Offer will be entitled to dividend and other corporate benefits, if any, declared by our Company after the date of Allotment. For further details, see "*Description of Equity Shares and Terms of the Articles of Association*" on page 404.

#### Mode of Payment of Dividend

Our Company shall pay dividends, if declared, to the Shareholders in accordance with the provisions of the Companies Act, our Articles of Association and provisions of the SEBI Listing Regulations and any other guidelines or directions which may be issued by the Government in this regard. Dividends, if any, declared by our Company after the date of Allotment (pursuant to the transfer of Equity Shares from the Offer for Sale), will be payable to the Bidders who have been Allotted or transferred Equity Shares pursuant to the Offer, for the entire year, in accordance with applicable laws. For further details in relation to dividends, see "Dividend Policy" and "Description of Equity Shares and Terms of the Articles of Association" on pages 219 and 404, respectively.

# Face Value, Offer Price and Price Band

The face value of each Equity Share is  $\gtrless10$  and the Offer Price is  $\gtrless[\bullet]$  per Equity Share. The Floor Price is  $\gtrless[\bullet]$  per Equity Share and the Cap Price is  $\gtrless[\bullet]$  per Equity Share, being the Price Band. The Anchor Investor Offer Price is  $\gtrless[\bullet]$  per Equity Share.

The Price Band and the minimum Bid Lot will be decided by our Company, the Promoter Selling Shareholders and the Investor Selling Shareholders, in consultation with the Book Running Lead Managers and shall be advertised in all editions of English national daily newspaper The Financial Express and all editions of Hindi national daily newspaper Jansatta (Hindi also being the regional language of New Delhi, where our Registered Office is located) each with wide circulation, at least two Working Days prior to the Bid/ Offer Opening Date and shall be made available to the Stock Exchanges for the purpose of uploading the same on their websites. The Price Band, along with the relevant financial ratios calculated at the Floor Price and at the Cap Price, shall be pre-filled in the Bid cum Application Forms available on the websites of the Stock Exchanges. The Offer Price shall be determined by our Company, the Promoter Selling Shareholders and the Investor Selling Shareholders, in consultation with the Book Running Lead Managers, after the Bid/ Offer Closing Date.

At any given point of time there shall be only one denomination of Equity Shares, unless otherwise permitted by law.

# Compliance with disclosure and accounting norms

Our Company shall comply with all disclosure and accounting norms as specified by SEBI from time to time.

#### **Rights of the Equity Shareholders**

Subject to applicable laws, rules, regulations and guidelines and our Articles of Association, our Shareholders shall have the following rights:

- Right to receive dividends, if declared;
- Right to attend general meetings and exercise voting rights, unless prohibited by law;

- Right to vote on a poll either in person or by proxy or "e-voting", in accordance with the provisions of the Companies Act;
- Right to receive offers for rights shares and be allotted bonus shares, if announced;
- Right to receive surplus on liquidation, subject to any statutory and preferential claim being satisfied;
- Right of free transferability of their Equity Shares, subject to applicable laws including any RBI rules and regulations; and
- Such other rights, as may be available to a shareholder of a listed public company under the Companies Act, the SEBI Listing Regulations and our Articles of Association.

For a detailed description of the main provisions of the Articles of Association of our Company relating to voting rights, dividend, forfeiture and lien, transfer, transmission, consolidation or sub-division, see "Description of Equity Shares and Terms of the Articles of Association" on page 404.

# Allotment only in Dematerialised Form

Pursuant to Section 29 of the Companies Act and the SEBI ICDR Regulations, the Equity Shares shall be Allotted only in dematerialised form. As per the SEBI ICDR Regulations, the trading of the Equity Shares shall only be in dematerialised form. In this context, two agreements have been signed amongst our Company, the respective Depositories and the Registrar to the Offer:

- Tripartite agreement dated August 5, 2022 amongst our Company, CDSL and the Registrar to the Offer; and
- Tripartite agreement dated December 6, 2021 between our Company, NSDL and the Registrar to the Offer.

# Market Lot and Trading Lot

Since trading of the Equity Shares is in dematerialised form, the tradable lot is one Equity Share. Allotment in the Offer will be only in dematerialised and electronic form in multiples of one Equity Share subject to a minimum Allotment of  $[\bullet]$  Equity Shares. For further details on the Basis of Allotment, see "*Offer Procedure*" on page 386.

# **Joint Holders**

Subject to the provisions contained in our Articles of Association, where two or more persons are registered as the holders of the Equity Shares, they shall be entitled to hold the same as joint tenants with benefits of survivorship.

# Nomination facility to Bidders

In accordance with Section 72 of the Companies Act read with the Companies (Share Capital and Debentures) Rules, 2014, as amended, the sole Bidder, or the first Bidder along with other joint Bidders, may nominate any one person in whom, in the event of the death of sole Bidder or in case of joint Bidders, death of all the Bidders, as the case may be, the Equity Shares Allotted, if any, shall vest to the exclusion of all other persons, unless the nomination is modified or cancelled in the prescribed manner. A person, being a nominee, entitled to the Equity Shares by reason of the death of the original holder(s), shall be entitled to the same advantages to which he or she would be entitled if he or she were the registered holder of the Equity Share(s). Where the nominee is a minor, the holder(s) may make a nomination to appoint, in the prescribed manner, any person to become entitled to Equity Share(s) in the event of his or her death during the minority. A nomination shall stand rescinded upon a sale, transfer or alienation of Equity Share(s) by the person nominating. A nomination may be cancelled or modified by nominating any other person in place of the present nominee, by the holder of the Equity Shares who made the nomination, by giving a notice of such cancellation or variation to our Company. A buyer will be entitled to make a fresh nomination in the manner prescribed. Fresh nomination can be made only on the prescribed form available on request at our Registered Office or to the registrar and transfer agent of our Company.

Any person who becomes a nominee by virtue of the provisions of Section 72 of the Companies Act shall upon the production of such evidence as may be required by our Board, elect either:

- a) to register himself or herself as the holder of the Equity Shares; or
- b) to make such transfer of the Equity Shares, as the deceased holder could have made.

Further, our Board may at any time give notice requiring any nominee to choose either to be registered himself or herself or to transfer the Equity Shares, and if the notice is not complied with within a period of 90 days, our Board may thereafter withhold payment of all dividends, interests, bonuses or other monies payable in respect of the Equity Shares, until the requirements of the notice have been complied with.

Since the Allotment of Equity Shares in the Offer will be made only in dematerialised mode there is no need to make a separate nomination with our Company. Nominations registered with respective Depository Participant of the Bidder would prevail. If the Bidder wants to change their nomination, they are requested to inform their respective Depository Participant.

#### Withdrawal of the Offer

Our Company, the Promoter Selling Shareholders and the Investor Selling Shareholders, in consultation with the Book Running Lead Managers, reserve the right not to proceed with the Fresh Issue, and the Selling Shareholders, severally and not jointly, reserve the right not to proceed with the Offer for Sale, in whole or in part thereof, to the extent of their respective Offered Shares, after the Bid/ Offer Opening Date but before the Allotment. In such an event, our Company would issue a public notice in the newspapers in which the pre-Offer advertisements were published, within two days of the Bid/ Offer Closing Date or such other time as may be prescribed by SEBI, providing reasons for not proceeding with the Offer. The Book Running Lead Managers, through the Registrar to the Offer, shall notify the SCSBs and the Sponsor Banks (in case of UPI Bidders using the UPI Mechanism), to unblock the bank accounts of the ASBA Bidders and the Escrow Collection Bank to release the Bid Amounts to the Anchor Investors, within one Working Day from the date of receipt of such notification. Our Company shall also inform the same to the Stock Exchanges on which the Equity Shares are proposed to be listed. In terms of the UPI Circulars, in relation to the Offer, the Book Running Lead Managers will submit reports of compliance with the applicable listing timelines and activities, identifying non-adherence to timelines and processes and an analysis of entities responsible for the delay and the reasons associated with it. Further, in case of any delay in unblocking of amounts in the ASBA Accounts (including amounts blocked through the UPI Mechanism) exceeding three Working Days from the Bid/ Offer Closing Date, the Bidder shall be compensated at a uniform rate of ₹ 100 per day for the entire duration of delay exceeding three Working Days from the Bid/ Offer Closing Date by the intermediary responsible for causing such delay in unblocking. The Book Running Lead Managers shall, in their sole discretion, identify and fix the liability on such intermediary or entity responsible for such delay in unblocking.

Notwithstanding the foregoing, the Offer is also subject to obtaining (i) the final listing and trading approvals of the Stock Exchanges, which our Company shall apply for after Allotment, and (ii) the final RoC approval of the Prospectus after it is filed with the RoC. If our Company, the Promoter Selling Shareholders and the Investor Selling Shareholders, in consultation with the Book Running Lead Managers, withdraw the Offer after the Bid/ Offer Closing Date and thereafter determine that they will proceed with a public offering of the Equity Shares, our Company shall file a fresh draft red herring prospectus with SEBI and the Stock Exchanges.

#### **Bid/ Offer Programme**

	October 31, $2023^{(1)}$
BID/ OFFER CLOSES ON Thursday, No	ovember 2, 2023 <sup>(2)</sup>

(1) Our Company, the Promoter Selling Shareholders and the Investor Selling Shareholders, in consultation with the Book Running Lead Managers, may consider participation by Anchor Investors. The Anchor Investor Bid/ Offer Period shall be one Working Day prior to the Bid/ Offer Opening Date in accordance with the SEBI ICDR Regulations.

(2) Our Company, the Promoter Selling Shareholders and the Investor Selling Shareholders, in consultation with the Book Running Lead Managers, may consider closing the Bid/ Offer Period for QIBs one day prior to the Bid/ Offer Closing Date in accordance with the SEBI ICDR Regulations.

<sup>(3)</sup> UPI mandate end time and date shall be at 5:00 pm on the Bid/Offer Closing Day i.e., Thursday, November 2, 2023.

#### An indicative timetable in respect of the Offer is set out below:

Event	Indicative Date
Finalisation of Basis of Allotment with the Designated Stock Exchange	On or about Tuesday, November 07, 2023
Initiation of refunds (if any, for Anchor Investors)/unblocking of funds from ASBA Account*	On or about Wednesday, November 08, 2023
Credit of Equity Shares to demat accounts of Allottees	On or about Thursday, November 09, 2023
Commencement of trading of the Equity Shares on the Stock Exchanges	On or about Friday, November 10, 2023

In case of (i) any delay in unblocking of amounts in the ASBA Accounts (including amounts blocked through the UPI Mechanism) exceeding three Working Days from the Bid/ Offer Closing Date for cancelled / withdrawn / deleted ASBA Forms, the Bidder shall be compensated at a uniform rate of ₹ 100 per day or 15% per annum of the Bid Amount, whichever is higher from the date on which the request for cancellation/withdrawal/deletion is placed in the Stock Exchanges bidding platform until the date on which the amounts are unblocked (ii) any blocking of multiple amounts for the same ASBA Form (for amounts blocked through the UPI Mechanism), the Bidder shall be compensated at a uniform rate  $\gtrless 100$  per day or 15% per annum of the total cumulative blocked amount except the original application amount, whichever is higher from the date on which such multiple amounts were blocked till the date of actual unblock; (iii) any blocking of amounts more than the Bid Amount, the Bidder shall be compensated at a uniform rate of ₹ 100 per day or 15% per annum of the difference in amount, whichever is higher from the date on which such excess amounts were blocked till the date of actual unblock; (iv) any delay in unblocking of non-allotted/ partially allotted Bids, exceeding three Working Days from the Bid/ Offer Closing Date, the Bidder shall be compensated at a uniform rate of ₹ 100 per day or 15% per annum of the Bid Amount, whichever is higher for the entire duration of delay exceeding three Working Days from the Bid/ Offer Closing Date by the SCSB responsible for causing such delay in unblocking. The post Offer BRLM(s) shall be liable for compensating the Bidder at a uniform rate of ₹ 100 per day or 15% per annum of the Bid Amount, whichever is higher from the date of receipt of the investor grievance until the date on which the blocked amounts are unblocked. The Bidder shall be compensated in the manner specified in the SEBI circular no. SEBI/HO/CFD/DIL1/CIR/P/2021/47 dated March 31, 2021 and SEBI circular no. SEBI/HO/CFD/DIL2/CIR/P/2021/2480/1/M dated March 16, 2021, as amended pursuant to SEBI circular no. SEBI/HO/CFD/DIL2/P/CIR/2021/570 dated June 2, 2021 and SEBI Circular no. SEBI/HO/CFD/DIL2/CIR/P/2022/51 dated April 20, 2022, which for the avoidance of doubt, shall be deemed to be incorporated in the deemed agreement of the Company with the SCSBs, to the extent applicable.

The above timetable is indicative and does not constitute any obligation or liability on our Company or the Selling Shareholders or the Book Running Lead Managers.

Whilst our Company shall ensure that all steps for the completion of the necessary formalities for the listing and the commencement of trading of the Equity Shares on the Stock Exchanges are taken within such time as prescribed by SEBI, the timetable may be subject to change due to various factors, such as extension of the Bid/ Offer Period by our Company, the Promoter Selling Shareholders and the Investor Selling Shareholders, in consultation with the Book Running Lead Managers, revision of the Price Band or delay in receipt of final certificates from SCSBs, etc resulting in delay in receiving the final listing and trading approval from the Stock Exchanges. The commencement of trading of the Equity Shares will be entirely at the discretion of the Stock Exchanges and in accordance with the applicable laws.

In terms of the UPI Circulars, in relation to the Offer, the BRLMs will be required to submit reports of compliance with timelines and activities prescribed by SEBI in connection with the allotment and listing procedure within such time as prescribed by SEBI, identifying non-adherence to timelines and processes and an analysis of entities responsible for the delay and the reasons associated with it.

Any circulars or notifications from SEBI after the date of this Red Herring Prospectus may result in changes to the listing timelines. Further, the offer procedure is subject to change to any revised SEBI circulars to this effect.

#### Submission of Bids (other than Bids from Anchor Investors):

Bid/ Offer Period (except the Bid/ Offer Closing Date)				
Submission and Revision in Bids Only between 10.00 a.m. and 5.00 p.m. Indian Standard Time ("IST")				
Bid/ Offer Closing Date				
Submission and Revision in Bids Only between 10.00 a.m. and 3.00 p.m. IST				

\* UPI mandate end time and date shall be at 5:00 pm on Bid/Offer Closing Day i.e., Thursday, November 2, 2023.

#### On the Bid/ Offer Closing Date, the Bids shall be uploaded until:

- (i) 4.00 p.m. IST in case of Bids by QIBs and Non-Institutional Bidders, and
- (ii) until 5.00 p.m. IST or such extended time as permitted by the Stock Exchanges, in case of Bids by RIBs or Eligible Employees under the Employee Reservation Portion.

On Bid/ Offer Closing Date, extension of time will be granted by Stock Exchanges only for uploading Bids received from the RIBs and Eligible Employees under the Employee Reservation Portion, after taking into account the total number of Bids received and as reported by the Book Running Lead Managers to the Stock Exchanges.

The Registrar to the Offer shall submit the details of cancelled/ withdrawn/ deleted applications to the SCSBs on daily basis within 60 minutes of the Bid closure time from the Bid/ Offer Opening Date till the Bid/ Offer Closing Date by obtaining the same from the Stock Exchanges. The SCSBs shall unblock such applications by the closing hours of the Working Day and submit the confirmation to the BRLMs and the RTA on a daily basis.

To avoid duplication, the facility of re-initiation provided to Syndicate Members shall preferably be allowed only once per bid/batch and as deemed fit by the Stock Exchanges, after closure of the time for uploading Bids.

# It is clarified that Bids not uploaded on the electronic bidding system or in respect of which the full Bid Amount is not blocked by SCSBs or not blocked under the UPI Mechanism in the relevant ASBA Account, as the case may be, would be rejected.

Due to limitation of time available for uploading the Bids on the Bid/ Offer Closing Date, Bidders are advised to submit their Bids one day prior to the Bid/ Offer Closing Date and in any case no later than 1:00 p.m. IST on the Bid/ Offer Closing Date. Any time mentioned in this Red Herring Prospectus is IST. Bidders are cautioned that, in the event a large number of Bids are received on the Bid/ Offer Closing Date, some Bids may not get uploaded due to lack of sufficient time. Such Bids that cannot be uploaded will not be considered for allocation under the Offer. Bids and any revision in Bids will be accepted only during Monday to Friday (excluding any public/ bank holiday). Investors may please note that as per letter no. List/smd/sm/2006 dated July 3, 2006 and letter no. NSE/IPO/25101- 6 dated July 6, 2006 issued by BSE and NSE respectively, Bids and any revision in Bids shall not be accepted on Saturdays and public holidays as declared by the Stock Exchanges. Bids by ASBA Bidders shall be uploaded by the relevant Designated Intermediary in the electronic system to be provided by the Stock Exchanges. None of our Company, each of the Selling Shareholders or any member of the Syndicate is liable for any failure in uploading the Bids due to faults in any software or hardware system or otherwise, or blocking of application amount by SCSBs on receipt of instructions from the Sponsor Banks due to any errors, omissions, or otherwise non-compliance by various parties involved in, or any other fault, malfunctioning or breakdown in the UPI Mechanism.

In case of any discrepancy in the data entered in the electronic book vis-à-vis the data contained in the physical Bid cum Application Form, for a particular Bidder, the details as per the Bid file received from the Stock Exchanges shall be taken as the final data for the purpose of Allotment. Our Company, the Promoter Selling Shareholders and the Investor Selling Shareholders, in consultation with the Book Running Lead Managers, reserve the right to revise the Price Band during the Bid/ Offer Period in accordance with the SEBI ICDR Regulations. The revision in the Price Band shall not exceed 20% on either side, i.e. the Floor Price can move up or down to the extent of 20% of the Floor Price and the Cap Price will be revised accordingly, but the Floor Price shall not be less than the face value of the Equity Shares. In all circumstances, the Cap Price shall be less than or equal to 120% of the Floor Price. Provided that the Cap Price of the Price Band shall be at least 105% of the Floor Price.

In case of any revision to the Price Band, the Bid/ Offer Period will be extended by at least three additional Working Days following such revision of the Price Band, subject to the Bid/ Offer Period not exceeding 10 Working Days. In cases of force majeure, banking strike or similar circumstances, our Company may, for reasons to be recorded in writing, extend the Bid/ Offer Period for a minimum of three Working Days, subject to the Bid/ Offer Period not exceeding 10 Working Days. Any revision in the Price Band and the revised Bid/ Offer Period, if applicable, will be widely disseminated by notification to the Stock Exchanges, by issuing a public notice, and also by indicating the change on the respective websites of the Book Running Lead Managers and at the terminals of the Syndicate Members and by intimation to SCSBs, other Designated Intermediaries and the Sponsor Banks, as applicable.

In case of discrepancy in data entered in the electronic book *vis-à-vis* data contained in the Bid cum Application Form for a particular Bidder, the details as per the Bid file received from the Stock Exchanges shall be taken as the final data for the purpose of Allotment.

# Minimum Subscription

If our Company does not receive the minimum subscription in the Offer as specified under Rule 19(2)(b) of the SCRR or the minimum subscription of 90% of the Fresh Issue on the Bid/ Offer Closing Date; or subscription level falls below aforesaid minimum subscription after the Bid/ Offer Closing Date due to withdrawal of Bids or technical rejections or any other reason; or in case of devolvement of Underwriting, aforesaid minimum subscription is not received within 60 days from the date of Bid/ Offer Closing Date or if the listing or trading permission is not obtained from the Stock Exchanges for the Equity Shares in the Offer, our Company and the Selling Shareholders, severally and not jointly, shall forthwith refund the entire subscription applicable law including with amount received in accordance the SEBI circular bearing no. SEBI/HO/CFD/DIL1/CIR/P/2021/47 dated March 31, 2021. If there is a delay beyond four days after our Company becomes liable to pay the amount, our Company, and every Director of our Company, who are officers in default, shall pay interest at the rate of 15% per annum. It is clarified that each of the Selling Shareholders shall, severally and not jointly, be liable to refund money raised in the Offer together with any interest for delays in making refunds as per applicable law, only to the extent of its respective portion of Offered Shares. Notwithstanding the foregoing, no liability to make any payment of interest shall accrue on any Selling Shareholder and such interest shall be borne by the Company unless any delay of the payments to be made hereunder, or any delay in obtaining listing and/or trading approvals or any approvals in relation to the Offer is solely and directly attributable to an act or omission of such Selling Shareholder.

The requirement for minimum subscription is not applicable to the Offer for Sale. In the event of under-subscription in the Offer, subject to receiving minimum subscription for 90% of the Fresh Issue and compliance with Rule 19(2)(b) of the Securities Contracts (Regulation) Rules, 1957, the Allotment for the valid Bids will be made in the following order: (i) In the first instance towards subscription for 90% of the Fresh Issue; (ii) If there remain any balance valid Bids in the Offer, the Allotment for the balance valid Bids will be made: (a) first towards Equity Shares offered by the Investor Selling Shareholders; (b) secondly, towards Equity Shares offered by the Promoter Selling Shareholders and Other Selling Shareholders; (c) only after the sale of all of the Offered Shares, towards the balance Fresh Issue.

Undersubscription, if any, in any category except the QIB portion, would be met with spill-over from the other categories at the discretion of our Company, the Promoter Selling Shareholders and the Investor Selling Shareholders, in consultation with the Book Running Lead Managers, and the Designated Stock Exchange.

Further, our Company shall ensure that the number of prospective Allottees to whom the Equity Shares will be Allotted shall not be less than 1,000 in compliance with Regulation 49(1) of SEBI ICDR Regulations failing which the entire application money shall be unblocked in the respective ASBA Accounts of the Bidders. In case of delay, if any, in unblocking the ASBA Accounts within such timeline as prescribed under applicable laws, our Company shall be liable to pay interest on the application money in accordance with applicable laws.

# Arrangements for Disposal of Odd Lots

Since the Equity Shares will be traded in dematerialised form only, and the market lot for our Equity Shares will be one Equity Share, no arrangements for disposal of odd lots are required.

# **New Financial Instruments**

Our Company is not issuing any new financial instruments through this Offer.

# Restrictions, if any on Transfer and Transmission of Equity Shares

Except for the lock-in of the pre-Offer equity share capital of our Company, lock-in of the Promoters' minimum contribution and the Anchor Investor lock-in as provided in "*Capital Structure*" on page 87, there are no restrictions on transfer or transmission of Equity Shares and their consolidation or sub-division. For further details see "*Description of Equity Shares and Terms of the Articles of Association*" on page 404.

# **OFFER STRUCTURE**

The Offer is of up to  $[\bullet]$  Equity Shares of face value of  $\mathfrak{F}$  10 at an Offer Price of  $\mathfrak{F}$   $[\bullet]$  per Equity Share for cash (including a share premium of  $\mathfrak{F}$   $[\bullet]$  per Equity Share) aggregating up to  $\mathfrak{F}$   $[\bullet]$  million comprising a Fresh Issue of up to  $[\bullet]$  Equity Shares aggregating up to  $\mathfrak{F}$  3,650.00 million and an Offer of Sale of up to 41,248,162 Equity Shares aggregating up to  $\mathfrak{F}$   $[\bullet]$  million by the Selling Shareholders.

The Offer will constitute  $[\bullet]$ % of the post-Offer paid-up equity share capital of our Company. The Offer includes a reservation of up to  $[\bullet]$  Equity Shares, aggregating up to  $\gtrless$  10 million, for subscription by Eligible Employees. The Employee Reservation Portion shall not exceed 5.00% of our post-Offer paid-up equity share capital. The Offer less the Employee Reservation Portion is the Net Offer.

The Offer and Net Offer shall constitute  $[\bullet]$ % and  $[\bullet]$ % of the post-Offer paid-up equity share capital of our Company, respectively.

The Offer is being	g made through the H	Book Building Process.		
Particulars	Eligible Employees	QIBs <sup>(1)</sup>	Non-Institutional Bidders	Retail Individual Bidders

Particulars	Eligible Employees	QIBs <sup>(1)</sup>	Non-Institutional Bidders	Retail Individual Bidders
Number of Equity Shares available for Allotment or allocation* <sup>(2)</sup>	Up to [•] Equity Shares	Not less than [•] Equity Shares or the Offer less allocation to RIBs and Non-Institutional Investors subject to the allocation/allotment of not less than 75% of the Offer	available for allocation or Offer	Equity Shares available
Offer size available for Allotment or allocation	Reservation Portion shall constitute up to [•]% of the post- Offer paid-up Equity Share capital of our Company	Not less than 75% of the Offer being available for allocation to QIB Bidders. However, up to 5% of the Net QIB Portion will be available for allocation proportionately to Mutual Funds only. Mutual Funds participating in the Mutual Fund Portion will also be eligible for allocation in the remaining QIB Portion. The unsubscribed portion in the Mutual Fund Portion will be added to the Net QIB Portion	the Offer less allocation to QIB Bidders and RIBs shall be available for allocation	the Offer or the Offer less allocation to QIB Bidders and Non- Institutional Bidders shall be available for allocation
Basis of Allotment if respective category is oversubscribed*	unless the Employee Reservation Portion is undersubscribed, the value of allocation to an Eligible Employee shall not exceed ₹200,000 (net of employee discount, if any). In the event of undersubscription in the Employee Reservation Portion, the unsubscribed portion may be allocated, on a proportionate basis, to Eligible Employees for value exceeding ₹200,000 (net of	<ul> <li>shall be available for allocation on a proportionate basis to Mutual Funds only; and</li> <li>(b) up to [•] Equity Shares shall be available for allocation on a proportionate basis to all QIBs, including Mutual Funds receiving allocation as per (a) above.</li> <li>Up to [•] Equity Shares may be allocated on a discretionary basis to Anchor Investors of which one-third shall be available for</li> </ul>	<ul> <li>a) one third of the portion available to Non- Institutional Bidders being [●] Equity Shares are reserved for Bidders Biddings more than ₹0.20 million and up to ₹1.00 million;</li> <li>b) two third of the portion available to Non-</li> </ul>	Lot, subject to availability of Equity Shares in the Retail Portion and the remaining available Equity Shares if any, shall be Allotted on a proportionate basis. For

Particulars	Eligible Employees	QIBs <sup>(1)</sup>	Non-Institutional Bidders	Retail Individual Bidders	
	(net of employee discount, if any).		accordance with the conditions specified in the SEBI ICDR Regulations.		
Mode of Bid	Through ASBA process only (except for Anchor Investors)				
Minimum Bid	[•] Equity Shares	Such number of Equity Shares in multiples of [●] Equity Shares such that the Bid Amount exceeds ₹ 200,000		in multiples of [•]	
Maximum Bid	Equity Shares and in multiples of [•]	Such number of Equity Shares in multiples of [•] Equity Shares not exceeding the size of the Offer, subject to applicable limits	Such number of Equity Shares in multiples of [•] Equity Shares not exceeding the size of the Offer (excluding QIB portion), subject to limits applicable to the Bidder	Shares in multiples of [•] Equity Shares so	
Mode of Allotment	Compulsorily in dematerialised form				
Bid Lot	[•] Equity Shares and in multiples of [•] Equity Shares thereafter				
Allotment Lot	[•] Equity Shares and in multiples of one Equity Share thereafter				
Trading Lot	One Equity Share				
Who can apply <sup>(3)</sup>	Eligible Employees such that the Bid Amount does not exceed ₹500,000 (net of employee) Bublic financial institutions as commercial banks, multilateral and sight financial institutions as commercial banks, multilateral and societies, family offices and for Equity Shar		individuals, HUFs (in the name of Karta) and Eligible NRIs applying for Equity Shares such that the Bid amount does not exceed ₹0.20 million in value.		
Terms of Payment	In case of Anchor I their Bids <sup>(4)</sup>	nvestors: Full Bid Amount shall be p	ayable by the Anchor Investors at t	he time of submission of	

Particulars	Eligible Employees	QIBs <sup>(1)</sup>	Non-Institutional Bidders	Retail Individual Bidders
	In case of all other Bidders: Full Bid Amount shall be blocked by the SCSBs in the bank account of the ASBA B (other than the Anchor Investors), or by the Sponsor Banks through the UPI Mechanism, that is specified in the A Form at the time of submission of the ASBA Form			

\* Assuming full subscription in the Offer

- # Eligible Employees Bidding in the Employee Reservation Portion can Bid up to a Bid Amount of ₹500,000 (net of employee discount, if any). However, a Bid by an Eligible Employee in the Employee Reservation Portion will be considered for allocation, in the first instance, for a Bid Amount of up to ₹200,000 (net of employee discount, if any). In the event of under-subscription in the Employee Reservation Portion, the unsubscribed portion will be available for allocation and Allotment, proportionately to all Eligible Employees who have Bid in excess of ₹200,000 (net of employee discount, if any), subject to the maximum value of Allotment made to such Eligible Employee not exceeding ₹500,000 (net of employee discount, if any). An Eligible Employee Bidding in the Employee Reservation Portion can also Bid in the Retail Portion, and such Bids shall not be considered multiple Bids. However, Bids by Eligible Employees Bidding in the Employee Reservation Portion and in the Non Institutional Portion shall be treated as multiple Bids. The unsubscribed portion if any, in the Employee Reservation Portion shall be added back to the Net Offer. In case of under-subscription in the Net Offer, spill-over to the extent of such under-subscription shall be permitted from the Employee Reservation Portion.
- (1) Our Company, the Promoter Selling Shareholders and the Investor Selling Shareholders, in consultation with the Book Running Lead Managers may allocate up to 60% of the QIB Category to Anchor Investors at the Anchor Investor Offer Price, on a discretionary basis, subject to there being (i) a maximum of two Anchor Investors, where allocation in the Anchor Investor Portion is up to ₹ 100 million, (ii) minimum of two and maximum of 15 Anchor Investors, where the allocation under the Anchor Investor Portion is more than ₹ 100 million but up to ₹ 2,500 million under the Anchor Investor Portion, subject to a minimum Allotment of ₹ 50 million per Anchor Investor, and (iii) in case of allocation above ₹ 2,500 million under the Anchor Investor Portion, a minimum of five such investors and a maximum of 15 Anchor Investors for allocation up to ₹ 2,500 million, and an additional 10 Anchor Investor for every additional ₹ 2,500 million or part thereof will be permitted, subject to minimum allotment of ₹ 50 million or part thereof will be permitted, subject to minimum allotment of ₹ 50 million per Anchor Investor. An Anchor Investor will make a minimum Bid of such number of Equity Shares, that the Bid Amount is at least ₹ 100 million. One-third of the Anchor Investor Portion will be reserved for domestic Mutual Funds, subject to valid Bids being received at or above the price at which allocation is made to Anchor Investors, which price shall be determined by the Company, the Promoter Selling Shareholders and the Investor Selling Shareholders in consultation with the BRLMs.
- <sup>(2)</sup> Subject to valid Bids being received at or above the Offer Price. This is an Offer in terms of Rule 19(2)(b) of the SCRR and Regulation 6(2) of the SEBI ICDR Regulations, wherein not less than 75% of the Offer shall be available for allocation to QIBs on a proportionate basis, provided that the Anchor Investor Portion may be allocated on a discretionary basis. Further, not more than 15% of the Offer shall be available for allocation to Non-Institutional Investors, of which one-third of the Non-Institutional Portion shall be available for allocation to Bidders with an application size more than ₹0.20 million and up to ₹1.00 million and two-thirds of the Non-Institutional Portion shall be available for allocation to Bidders with an application size of more than ₹1.00 million and undersubscription in either of these two sub-categories of Non-Institutional Portion may be allocated to Bidders in the other subcategory of Non-Institutional Portion in accordance with SEBI ICDR Regulations, subject to valid Bids being received at or above the Offer Price. Further, not more than 10% of the Offer shall be available for allocation to Regulation with SEBI ICDR Regulations, subject to valid Bids being received at or above the Offer Price. Under-subscription, if any, in any category, except the QIB Portion, would be met with spill-over from any other category or categories, as applicable, at the discretion of our Company in consultation with the BRLMs and the Designated Stock Exchange, subject to valid Bids being received at or above the Offer Price and in accordance with applicable laws. Under-subscription, if any, in the Net QIB Portion will not be allowed to be met with spill-over from other categories.
- (3) In case of joint Bids, the Bid cum Application Form should contain only the name of the first Bidder whose name should also appear as the first holder of the beneficiary account held in joint names. The relevant Bidders should ensure that the depository account is also held in the same joint names and are in the same sequence in which they appear in the Bid cum Application Form. The signature of only such first Bidder would be required in the Bid cum Application Form. The signature of only such first Bidder would be required in the Bid cum Application Form and such first Bidder would be deemed to have signed on behalf of the joint holders. Our Company and the Selling Shareholders reserve the right to reject, in its absolute discretion, all or any multiple Bids, except as otherwise permitted, in any or all categories. The Bidders will be required to confirm and will be deemed to have represented to our Company, each of the Selling Shareholders, the Book Running Lead Managers, their respective directors, officers, agents, affiliates and representatives that they are eligible under applicable law, rules, regulations, guidelines and approvals to acquire the Equity Shares.
- (4) Full Bid Amount shall be payable by the Anchor Investors at the time of submission of the Anchor Investor Application Forms provided that any difference between the Anchor Investor Allocation Price and the Anchor Investor Offer Price shall be payable by the Anchor Investor Pay-In Date as indicated in the CAN.

Any unsubscribed portion remaining in the Employee Reservation Portion shall be added to the Net Offer. Allotment to an Eligible Employee in the Employee Reservation Portion may not exceed ₹ 200,000 (net of employee discount, if any) in value.

Only in the event of an under-subscription in the Employee Reservation Portion, post the initial Allotment, such unsubscribed portion may be Allotted on a proportionate basis to Eligible Employees Bidding in the Employee Reservation Portion, subject to the total Allotment to an Eligible Employee not exceeding ₹ 500,000 (net of employee discount, if any) in value.

The Bids by FPIs with certain structures as described under "*Offer Procedure – Bids by FPIs*" on page 391 and having same PAN will be collated and identified as a single Bid in the Bidding process. The Equity Shares Allocated and Allotted to such successful Bidders (with same PAN) will be proportionately distributed.

Bidders will be required to confirm and will be deemed to have represented to our Company, each of the Selling Shareholders, the Underwriters, their respective directors, officers, agents, affiliates and representatives that they are eligible under applicable law, rules, regulations, guidelines and approvals to acquire the Equity Shares.

Subject to valid Bids being received at or above the Offer Price, under-subscription, if any, in any category except the QIB Portion, would be met with spill-over from the other categories or a combination of categories at the discretion of our Company, the Promoter Selling Shareholders and the Investor Selling Shareholders, in consultation with the Book Running Lead Managers, and the Designated Stock Exchange, on a proportionate basis. For further details, see the "*Terms of the Offer*" on page 377.

# **OFFER PROCEDURE**

All Bidders should read the General Information Document which highlights the key rules, processes and procedures applicable to public issues in general in accordance with the provisions of the Companies Act, the SCRA, the SCRR and the SEBI ICDR Regulations and is a part of the Abridged Prospectus accompanying the Bid cum Application Form. The General Information Document is available on the websites of the Stock Exchanges and the Book Running Lead Managers. Please refer to the relevant provisions of the General Information Document which are applicable to the Offer.

Additionally, all Bidders may refer to the General Information Document for information in relation to (i) category of investors eligible to participate in the Offer; (ii) maximum and minimum Bid size; (iii) price discovery and allocation; (iv) payment instructions for ASBA Bidders; (v) issuance of CAN and Allotment in the Offer; (vi) general instructions (limited to instructions for completing the Bid cum Application Form); (vii) designated date; (viii) disposal of applications; (ix) submission of Bid cum Application Form; (x) other instructions (limited to joint bids in cases of individual, multiple bids and instances when an application would be rejected on technical grounds); (xi) applicable provisions of the Companies Act relating to punishment for fictitious applications; (xii) mode of making refunds; and (xiii) interest in case of delay in Allotment or refund.

SEBI vide its circular no. SEBI/HO/CFD/DIL2/CIR/P/2018/138 dated November 1, 2018 read with its circular no. SEBI/HO/CFD/DIL2/CIR/P/2019/50 dated April 3, 2019, has introduced an alternate payment mechanism using Unified Payments Interface ("UPI") and consequent reduction in timelines for listing in a phased manner. From January 1, 2019, the UPI Mechanism for RIBs applying through Designated Intermediaries was made effective along with the existing process and existing timeline of T+6 days. ("UPI Phase I"). The UPI Phase I was effective till June 30, 2019.

With effect from July 1, 2019, SEBI vide its circular no. SEBI/HO/CFD/DIL2/CIR/P/2019/76 dated June 28, 2019, read with its circular bearing number SEBI/HO/CFD/DIL2/CIR/P/2019/85 dated July 26, 2019 with respect to Bids by RIBs through Designated Intermediaries (other than SCSBs), the existing process of physical movement of forms from such Designated Intermediaries to SCSBs for blocking of funds was discontinued and only the UPI Mechanism for such Bids with existing timeline of T+6 days was mandated for a period of three months or launch of five main board public issues, whichever is later ("UPI Phase II"). Subsequently, however, SEBI vide its circular no. SEBI/HO/CFD/DCR2/CIR/P/2019/133 dated November 8, 2019 extended the timeline for implementation of UPI Phase II till March 31, 2020. However, given the prevailing uncertainty due to the COVID-19 pandemic, SEBI vide its circular no. SEBI/HO/CFD/DIL2/CIR/P/2020/50 dated March 30, 2020, had decided to continue with the UPI Phase II till further notice. Furthermore, pursuant to SEBI circular no. SEBI/HO/CFD/DIL2/P/CIR/P/2022/45 dated April 5, 2022, all individual bidders in initial public offerings whose application sizes are up to ₹500,000 shall use the UPI Mechanism. The final reduced timeline of T+3 days for the UPI Mechanism for applications by UPI Bidders ("UPI Phase III") and modalities of the implementation of UPI Phase III was notified by SEBI vide its circular no. SEBI/HO/CFD/TPD1/CIR/P/2023/140 dated August 9, 2023 and made effective on a voluntary basis for all issues opening on or after September 1, 2023 and on a mandatory basis for all issues opening on or after December 1, 2023 ("T+3 Press Release"). Accordingly, the Offer will be undertaken pursuant to the processes and procedures under UPI Phase II, subject to any circulars, clarification or notification issued by the SEBI pursuant to the T+3 Press Release.

Further, SEBI vide its circular no. SEBI/HO/CFD/DIL2/CIR/P/2021/2480/1/M dated March 16, 2021 (as amended pursuant to SEBI circular no. SEBI/HO/CFD/DIL2/P/CIR/2021/570 dated June 2, 2021) and its circular no. SEBI/HO/CFD/DIL2/CIR/P/2022/51 dated April 20, 2022 has introduced certain additional measures for streamlining the process of initial public offers and redressing investor grievances. Subsequently, vide the SEBI RTA Master Circular, consolidated the aforementioned circulars to the extent relevant for RTAs, and rescinded these circulars. The provisions of these circulars are deemed to form part of this Red Herring Prospectus. Additionally, SEBI vide its circular no. SEBI/HO/CFD/DIL1/CIR/P/2021/47 dated March 31, 2021 has reduced the time period for refund of application monies from 15 days to four days.

Pursuant to SEBI circular no. SEBI/HO/CFD/DIL2/P/CIR/2022/75 dated May 30, 2022, applications made using the ASBA facility in initial public offerings (opening on or after September 1, 2022) shall be processed only after application monies are blocked in the bank accounts of investors (all categories).

Our Company, the Selling Shareholders and the Members of the Syndicate, severally and not jointly, are not liable for any amendment, modification or change in the applicable law which may occur after the date of this Red Herring Prospectus. Bidders are advised to make their independent investigations and ensure that their Bids are submitted in accordance with applicable laws and do not exceed the investment limits or maximum number of the Equity Shares that can be held by them under applicable law or as specified in this Red Herring Prospectus and the Prospectus.

#### **Book Building Procedure**

The Offer is being made in terms of Rule 19(2)(b) of the SCRR, read with Regulation 31 of the SEBI ICDR Regulations, through the Book Building Process in accordance with Regulation 6(2) of the SEBI ICDR Regulations wherein in terms of Regulation 32(2) of the SEBI ICDR Regulations, not less than 75% of the Offer shall be allocated on a proportionate basis to QIBs, provided that our Company, the Promoter Selling Shareholders and the Investor Selling Shareholders may, in consultation with the Book Running Lead Managers, allocate up to 60% of the QIB Portion to Anchor Investors on a discretionary basis in accordance with the SEBI ICDR Regulations, of which one-third shall be reserved for domestic Mutual Funds, subject to valid Bids being received from domestic Mutual Funds at or above the Anchor Investor Allocation Price. In the event of undersubscription, or non-allotment in the Anchor Investor Portion, the balance Equity Shares shall be added to the Net QIB Portion.

Further, 5% of the Net QIB Portion shall be available for allocation on a proportionate basis only to Mutual Funds, and the remainder of the Net QIB Portion shall be available for allocation on a proportionate basis to all QIBs (other than Anchor Investors), including Mutual Funds, subject to valid Bids being received at or above the Offer Price. Further, not more than 15% of the Offer shall be available for allocation to Non-Institutional Bidders out of which (a) one third of such portion shall be reserved for applicants with application size of more than  $\gtrless 0.20$  million and up to  $\gtrless 1$  million; and (b) two third of such portion in either of such sub-categories may be allocated to applicants in the other sub-category of Non-Institutional Bidders and not more than 10% of the Offer shall be available for allocation to RIBs in accordance with the SEBI ICDR Regulations, subject to valid Bids being received at or above the Offer Price.

Further, the Offer includes a reservation of up to  $[\bullet]$  Equity Shares, aggregating up to  $\gtrless 10$  million, for subscription by Eligible Employees. The Employee Reservation Portion shall not exceed  $[\bullet]\%$  of our post-Offer paid-up equity share capital subject to valid Bids being received at or above the Offer Price.

Subject to valid Bids being received at or above the Offer Price, under-subscription, if any, in any category except in the QIB Portion, would be allowed to be met with spill-over from any other category or combination of categories, at the discretion of our Company, the Promoter Selling Shareholders and the Investor Selling Shareholders, in consultation with the Book Running Lead Managers, and the Designated Stock Exchange and subject to applicable laws. Under-subscription, if any, in the QIB Portion, would not be allowed to be met with spill-over from any other category or a combination of categories.

The Equity Shares, on Allotment, shall be traded only in the dematerialised segment of the Stock Exchanges.

Investors must have their PAN linked with Aadhaar in compliance with CBDT notification dated February 13, 2020 and press release dated June 25, 2021 and September 17, 2021.

Bidders should note that the Equity Shares will be Allotted to all successful Bidders only in dematerialised form. The Bid cum Application Forms, which do not have the details of the Bidders' depository account, including DP ID, Client ID, UPI ID (in case of UPI Bidders using the UPI Mechanism) and PAN, shall be treated as incomplete and will be rejected. Bidders will not have the option of being Allotted Equity Shares in physical form. However, they may get the Equity Shares dematerialized subsequent to Allotment of the Equity Shares in the Offer, subject to compliance with applicable laws.

# Phased implementation of UPI

SEBI has issued the UPI Circulars in relation to streamlining the process of public issue of *inter alia*, equity shares. Pursuant to the UPI Circulars, the UPI Mechanism has been introduced in a phased manner as a payment mechanism (in addition to mechanism of blocking funds in the account maintained with SCSBs under ASBA) for applications by RIBs and later, all UPI Bidders, through Designated Intermediaries with the objective to reduce the time duration from public issue closure to listing from six Working Days to up to three Working Days. Considering the time required for making necessary changes to the systems and to ensure complete and smooth transition to the UPI payment mechanism, the UPI Circulars have introduced the UPI Mechanism in three phases in the following manner:

**Phase I**: This phase was applicable from January 1, 2019 until March 31, 2019 or floating of five main board public issues, whichever was later. Subsequently, the timeline for implementation of Phase I was extended till June 30, 2019. Under this phase, an RIB had the option to submit the ASBA Form with any of the Designated Intermediary and use his/ her UPI ID for the purpose of blocking of funds. The time duration from public issue closure to listing continued to be six Working Days.

**Phase II**: This phase has become applicable from July 1, 2019 and was to initially continue for a period of three months or floating of five main board public issues, whichever is later. SEBI vide its circular no. SEBI/HO/CFD/DCR2/CIR/P/2019/133 dated November 8, 2019 had extended the timeline for implementation of UPI Phase II till March 31, 2020. Subsequently, SEBI vide its circular no. SEBI/HO/CFD/DIL2/CIR/P/2020/50 dated March 30, 2020 decided to continue Phase II of UPI with ASBA until further notice. Under this phase, submission of the ASBA Form by RIBs through Designated Intermediaries (other than SCSBs) to SCSBs for blocking of funds was discontinued and is replaced by the UPI Mechanism. However, the time duration from public issue closure to listing continued to be six Working Days during this phase.

SEBI through its circular (SEBI/HO/CFD/DIL2/CIR/P/2022/45) dated April 5, 2022, has prescribed that all individual investors applying in initial public offerings opening on or after May 1, 2022, where the application amount is up to  $\gtrless$  500,000, shall use UPI. Individual investors bidding under the Non-Institutional Portion bidding for more than  $\gtrless$  200,000 and up to  $\gtrless$  500,000, using the UPI Mechanism, shall provide their UPI ID in the Bid-cum-Application Form for Bidding through Syndicate, sub-syndicate members, Registered Brokers, RTAs or CDPs, or online using the facility of linked online trading, demat and bank account (3 in 1 type accounts), provided by certain brokers.

**Phase III**: This phase has become applicable on a voluntary basis for all issues opening on or after September 1, 2023 and on a mandatory basis for all issues opening on or after December 1, 2023, vide SEBI circular bearing number SEBI/HO/CFD/TPD1/CIR/P/2023/140 dated August 9, 2023 ("T+3 Notification"). In this phase, the time duration from public issue closure to listing has been reduced to three Working Days.

The processing fees for applications made by UPI Bidders using the UPI Mechanism may be released to the SCSBs only after such banks provide a written confirmation, in compliance with the SEBI RTA Master Circular in a format as prescribed by SEBI, from time to time, and such payment of processing fees to the SCSBs shall be made in compliance with circulars prescribed by SEBI and applicable law. Accordingly, the Offer will be undertaken pursuant to the processes and procedures under UPI Phase II, subject to any circulars, clarification or notification issued by the SEBI pursuant to the T+3 Press Release.

All SCSBs offering facility of making application in public issues shall also provide facility to make application using UPI. The Company will be required to appoint one of the SCSBs as a sponsor bank to act as a conduit between the Stock Exchanges and NPCI in order to facilitate collection of requests and / or payment instructions of the UPI Bidders using the UPI.

The processing fees for applications made by UPI Bidders using the UPI Mechanism may be released to the remitter banks (SCSBs) only after such banks provide a written confirmation on compliance with SEBI circular no. SEBI/HO/CFD/DIL2/P/CIR/2021/570 dated June 2021 with SEBI 2, read circular no. SEBI/HO/CFD/DIL2/CIR/P/2021/2480/1/M dated March 16, 2021 and SEBI circular no. SEBI/HO/CFD/DIL2/CIR/P/2022/51 dated April 20, 2022. Such payment of processing fees to the SCSBs shall be undertaken pursuant to an application made by the SCSBs to the BRLMs, and such application shall be made only after (i) unblocking of application amounts for each application received by the SCSB has been fully completed, and (ii) applicable compensation relating to investor complaints has been paid by the SCSB.

For further details, refer to the General Information Document available on the websites of the Stock Exchanges and the Book Running Lead Managers.

# **Bid cum Application Form**

Copies of the Bid cum Application Form (other than for Anchor Investors) and the Abridged Prospectus will be available with the Designated Intermediaries at the relevant Bidding Centres, and at our Registered Office. An electronic copy of the Bid cum Application Form will also be available for download on the websites of NSE (www.nseindia.com) and BSE (www.bseindia.com) at least one day prior to the Bid/ Offer Opening Date. Copies of the Anchor Investor Application Form will be available with the Book Running Lead Managers.

UPI Bidders Bidding using the UPI Mechanism must provide the valid UPI ID in the relevant space provided in the Bid cum Application Form and the Bid cum Application Forms that do not contain the UPI ID are liable to be rejected. Applications made by the UPI Bidders using third party bank account or using third party linked bank account UPI ID are liable for rejection.

All Bidders (other than Anchor Investors) shall mandatorily participate in the Offer only through the ASBA process. ASBA Bidders (other than UPI Bidders using the UPI Mechanism) must provide the bank account details and authorisation to block funds in their respective ASBA Form. The ASBA Forms that do not contain such details will be rejected. Anchor Investors are not permitted to participate in the Offer through the ASBA process.

ASBA Bidders shall ensure that the Bids are made on ASBA Forms bearing the stamp of the Designated Intermediary, submitted at the Bidding Centres only (except in case of electronic ASBA Forms) and the ASBA Forms not bearing such specified stamp are liable to be rejected. UPI Bidders using UPI Mechanism, shall submit their ASBA Forms with Syndicate Members, sub-Syndicate Members, Registered Brokers, RTA or Depository Participants. ASBA Bidders are also required to ensure that the ASBA Account has sufficient credit balance such that an amount equivalent to the full Bid Amount can be blocked by the SCSB or the Sponsor Bank, as applicable at the time of submitting the Bid. In order to ensure timely information to investors, SCSBs are required to send SMS alerts to investors intimating them about Bid Amounts blocked/ unblocked.

The prescribed colour of the Bid cum Application Form for the various categories is as follows:

Category	Colour of Bid cum Application Form <sup>*</sup>
Resident Indians, including QIBs, Non-institutional Bidders and RIBs, each resident in India and Eligible NRIs	White
applying on a non-repatriation basis	
Non-Residents including Eligible NRIs, their sub-accounts (other than sub-accounts which are foreign corporates	Blue
or foreign individuals under the QIB Portion), FPIs or FVCIs registered multilateral and bilateral development	
financial institutions applying on a repatriation basis	
Anchor Investors	White**
Eligible Employees Bidding in the Employee Reservation portion	Pink

\* Excluding electronic Bid cum Application Form

\*\* Bid cum Application Forms for Anchor Investors will be made available at the office of the Book Running Lead Managers.

Electronic Bid cum Application forms and the Abridged Prospectus will also be available for download on the website of NSE (www.nseindia.com) and BSE (www.bseindia.com).

In case of ASBA forms, the relevant Designated Intermediaries shall upload the relevant Bid details in the electronic bidding system of the Stock Exchanges, For ASBA Forms (other than in the case of UPI Bidders using the UPI Mechanism), the Designated Intermediaries (other than SCSBs) shall submit/deliver the ASBA Form to the respective SCSB, where the Bidder has an ASBA bank account and shall not submit it to any non-SCSB bank or any Escrow Bank. Further, SCSBs shall upload the relevant Bid details (including UPI ID in case of ASBA Forms under the UPI Mechanism) in the electronic bidding system

of the Stock Exchanges. Stock Exchanges shall validate the electronic bids with the records of the CDP for DP ID/Client ID and PAN, on a real time basis and bring inconsistencies to the notice of the relevant Designated Intermediaries, for rectification and re-submission within the time specified by Stock Exchanges. Stock Exchanges shall allow modification of either DP ID/Client ID or PAN ID, bank code and location code in the Bid details already uploaded.

For UPI Bidders using UPI Mechanism, the Stock Exchanges shall share the Bid details (including UPI ID) with the Sponsor Banks on a continuous basis through API integration to enable the Sponsor Banks to initiate UPI Mandate Request to UPI Bidders for blocking of funds. The Sponsor Banks shall initiate request for blocking of funds through NPCI to UPI Bidders, who shall accept the UPI Mandate Request for blocking of funds on their respective mobile applications associated with UPI ID linked bank account. The NPCI shall maintain an audit trail for every Bid entered in the Stock Exchanges bidding platform, and the liability to compensate UPI Bidders (Bidding through UPI Mechanism) in case of failed transactions shall be with the relevant intermediary at whose end the lifecycle of the transaction has come to a halt. The NPCI shall share the audit trail of all disputed transactions/ investor complaints to the Sponsor Banks. The Sponsor Banks and the Bankers to the Offer shall provide the audit trail to the Book Running Lead Managers for analysing the same and determining the liability. For all pending UPI Mandate Requests, the Sponsor Banks shall initiate requests for blocking of funds in the ASBA Accounts of relevant Bidders with a confirmation cut-off time of 5:00 pm on the Bid/ Offer Closing Date ("Cut-Off Time"). Accordingly, UPI Bidders Bidding using through the UPI Mechanism should accept UPI mandate requests for blocking off funds prior to the Cut-Off Time and all pending UPI mandate requests at the Cut-Off Time shall lapse. For ensuring timely information to investors, SCSBs shall send SMS alerts for mandate block and unblock including details specified in SEBI circular no. SEBI/HO/CFD/DIL2/CIR/P/2021/2480/1/M dated March 16, 2021 as amended pursuant to SEBI circular no. SEBI/HO/CFD/DIL2/P/CIR/2021/570 dated June 2, 2021.

The Sponsor Banks will undertake a reconciliation of Bid responses received from Stock Exchanges and sent to NPCI and will also ensure that all the responses received from NPCI are sent to the Stock Exchanges platform with detailed error code and description, if any. Further, the Sponsor Banks will undertake reconciliation of all Bid requests and responses throughout their lifecycle on daily basis and share reports with the Book Running Lead Managers in the format and within the timelines as specified under the UPI Circulars. Sponsor Banks and issuer banks shall download UPI settlement files and raw data files from the NPCI portal after every settlement cycle and do a three-way reconciliation with Banks UPI switch data, CBS data and UPI raw data. NPCI is to coordinate with issuer banks and Sponsor Banks on a continuous basis.

The Sponsor Bank(s) shall host a web portal for intermediaries (closed user group) from the date of Bid/ Offer Opening Date until the date of listing of the Equity Shares with details of statistics of mandate blocks/unblocks, performance of apps and UPI handles, down-time/network latency (if any) across intermediaries and any such processes having an impact/bearing on the Offer Bidding process

# Electronic registration of Bids

- a. The Designated Intermediary may register the Bids using the on-line facilities of the Stock Exchanges. The Designated Intermediaries can also set up facilities for off-line electronic registration of Bids, subject to the condition that they may subsequently upload the off-line data file into the on-line facilities for Book Building on a regular basis before the closure of the Offer, subject to applicable laws.
- b. On the Bid/Offer Closing Date, the Designated Intermediaries may upload the Bids until such time as may be permitted by the Stock Exchanges and as disclosed in this Red Herring Prospectus.
- c. Only Bids that are uploaded on the Stock Exchanges Platform are considered for allocation/Allotment. The Designated Intermediaries are given until 5:00 pm on the Bid/Offer Closing Date to modify select fields uploaded in the Stock Exchange Platform during the Bid/Offer Period after which the Stock Exchange(s) send the bid information to the Registrar to the Offer for further processing.

# Participation by Promoters, Promoter Group, the Book Running Lead Managers, the Syndicate Members and persons related to Promoters/Promoter Group/the Book Running Lead Managers

The Book Running Lead Managers and the Syndicate Members shall not be allowed to purchase Equity Shares in this Offer in any manner, except towards fulfilling their underwriting obligations. However, the associates and affiliates of the Book Running Lead Managers and the Syndicate Members may Bid for Equity Shares in the Offer, either in the QIB Portion or in the Non-Institutional Portion as may be applicable to such Bidders, and such subscription may be on their own account or on behalf of their clients. All categories of investors, including associates or affiliates of the Book Running Lead Managers and Syndicate Members, shall be treated equally for the purpose of allocation to be made on a proportionate basis.

Except as stated below, neither the Book Running Lead Managers nor any associate of the Book Running Lead Managers can apply in the Offer under the Anchor Investor Portion:

- (i) mutual funds sponsored by entities which are associate of the Book Running Lead Managers;
- (ii) insurance companies promoted by entities which are associate of the Book Running Lead Managers;
- (iii) AIFs sponsored by the entities which are associate of the Book Running Lead Managers; or

(iv) FPIs other than individuals, corporate bodies and family offices, sponsored by the entities which are associate of the Book Running Lead Managers.

Further, the Promoters and members of the Promoter Group shall not participate by applying for Equity Shares in the Offer. Further, persons related to the Promoters and Promoter Group shall not apply in the Offer under the Anchor Investor Portion. A qualified institutional buyer who has any of the following rights in relation to the Company shall be deemed to be a person related to the Promoters or Promoter Group of our Company:

- (i) rights under a shareholders' agreement or voting agreement entered into with the Promoters or Promoter Group of our Company;
- (ii) veto rights; or
- (iii) right to appoint any nominee director on our Board.

Further, an Anchor Investor shall be deemed to be an "associate of the Book Running Lead Managers" if:

- (i) either of them controls, directly or indirectly through its subsidiary or holding company, not less than 15% of the voting rights in the other; or
- (ii) either of them, directly or indirectly, by itself or in combination with other persons, exercises control over the other; or
- (iii) there is a common director, excluding nominee director, amongst the Anchor Investors and the Book Running Lead Managers.

# **Bids by Mutual Funds**

With respect to Bids by Mutual Funds, a certified copy of their SEBI registration certificate must be lodged along with the Bid cum Application Form. Failing this, our Company, the Promoter Selling Shareholders and the Investor Selling Shareholders, in consultation with the Book Running Lead Managers, reserve the right to reject any Bid without assigning any reason thereof, subject to applicable law.

Bids made by asset management companies or custodians of Mutual Funds shall specifically state names of the concerned schemes for which such Bids are made.

In case of a Mutual Fund, a separate Bid can be made in respect of each scheme of the Mutual Fund registered with SEBI and such Bids in respect of more than one scheme of the Mutual Fund will not be treated as multiple Bids provided that the Bids clearly indicate the scheme concerned for which such Bid has been made.

No Mutual Fund scheme shall invest more than 10% of its NAV in equity shares or equity-related instruments of any single company, provided that the limit of 10% shall not be applicable for investments in case of index fund or sector or industry specific scheme. No Mutual Fund under all its schemes should own more than 10% of any company's paid-up share capital carrying voting rights.

# **Bids by Eligible Employees**

The Bid must be for a minimum of  $[\bullet]$  Equity Shares and in multiples of  $[\bullet]$  Equity Shares thereafter so as to ensure that the Bid Amount payable by the Eligible Employee does not exceed  $\gtrless$  500,000 on a net basis (net of employee discount, if any).

However, the initial allocation to an Eligible Employee in the Employee Reservation Portion shall not exceed ₹ 200,000 (net of employee discount, if any). Allotment in the Employee Reservation Portion will be as detailed in the section "*Offer Structure*" on page 383.

However, Allotments to Eligible Employees in excess of ₹ 200,000 (net of employee discount, if any)shall be considered on a proportionate basis, in the event of undersubscription in the Employee Reservation Portion, subject to the total Allotment to an Eligible Employee not exceeding ₹ 500,000 (net of employee discount, if any). Subsequent undersubscription, if any, in the Employee Reservation Portion shall be added back to the Net Offer.

Eligible Employees Bidding in the Employee Reservation Portion may Bid at the Cut-off Price.

Bids under the Employee Reservation Portion by Eligible Employees shall be:

- (i) Made only in the prescribed Bid cum Application Form or Revision Form (i.e. pink colour form).
- (ii) Only Eligible Employees (excluding such other persons not eligible under applicable laws, rules, regulations and guidelines) would be eligible to apply in this Offer under the Employee Reservation Portion.
- (iii) In case of joint bids, the sole/ First Bidder shall be the Eligible Employee.

- (iv) Bids by Eligible Employees may be made at Cut-off Price.
- (v) Only those Bids, which are received at or above the Offer Price would be considered for allocation under this portion.
- (vi) If the aggregate demand in this portion is less than or equal to [●] Equity Shares at or above the Offer Price (net of employee discount, if any), full allocation shall be made to the Eligible Employees to the extent of their demand.
- (vii) Bids by Eligible Employees in the Employee Reservation Portion and in the Net Offer portion shall not be treated as multiple Bids. Our Company reserves the right to reject, in its absolute discretion, all or any multiple Bids in any or all categories.
- (viii) Eligible Employees shall not Bid through the UPI mechanism. Under-subscription, if any, in the Employee Reservation Portion will be added back to the Net Offer.

In the event of under-subscription in the Employee Reservation Portion, the unsubscribed portion will be available for allocation and Allotment, proportionately to all Eligible Employees who have Bid in excess of ₹ 200,000 (net of employee discount, if any), subject to the maximum value of Allotment made to such Eligible Employee not exceeding ₹ 500,000 (net of employee discount, if any).

If the aggregate demand in this portion is greater than  $[\bullet]$  Equity Shares at or above the Offer Price, the allocation shall be made on a proportionate basis. For the method of proportionate basis of Allotment, see "*Offer Procedure*" beginning on page 386.

# **Bids by Eligible NRIs**

Eligible NRIs Bidding on non-repatriation basis are advised to use the Bid cum Application Form for residents (white in colour). Eligible NRIs Bidding on a repatriation basis are advised to use the Bid cum Application Form meant for Non-Residents (blue in colour). Only Bids accompanies by payment in Indian Rupees or freely convertible foreign exchange will be considered for Allotment.

Eligible NRIs may obtain copies of Bid cum Application Form from the Designated Intermediaries. Eligible NRI Bidders Bidding on a repatriation basis by using the Non-Resident Forms should authorize their SCSB (if they are Bidding directly through the SCSB) or confirm or accept the UPI Mandate Request (in case of UPI Bidders Bidding through the UPI Mechanism) to block their Non-Resident External ("NRE") accounts, or Foreign Currency Non-Resident ("FCNR") Accounts, and eligible NRI Bidders Bidding on a non-repatriation basis by using Resident Forms should authorize their respective SCSBs (if they are Bidding directly through SCSB) or confirm or accept the UPI Mandate Request (in case of UPI Bidders Bidding through the UPI Mechanism) to block their Non-Resident Ordinary ("NRO") accounts for the full Bid Amount, at the time of the submission of the Bid cum Application Form.

Participation of Eligible NRIs in the Offer shall be subject to compliance with the FEMA NDI Rules. In accordance with the FEMA NDI Rules, the total holding by any individual NRI, on a repatriation basis, shall not exceed 5% of the total paid-up equity share capital on a fully diluted basis or shall not exceed 5% of the paid-up value of each series of debentures or preference shares or share warrants issued by an Indian company and the total holdings of all NRIs and OCIs put together shall not exceed 10% of the total paid-up value of each series of debentures or preference shares or preference shares or share warrant. Provided that the aggregate ceiling of 10% may be raised to 24% if a special resolution to that effect is passed by the general body of the Indian company.

NRIs will be permitted to apply in the Offer through Channel I or Channel II (as specified in the UPI Circulars). Further, subject to applicable law, NRIs may use Channel IV (as specified in the UPI Circulars) to apply in the Offer, provided the UPI facility is enabled for their NRE/ NRO accounts.

For further details of restrictions on investment by NRIs, see "Restrictions on Foreign Ownership of Indian Securities" on page 403.

Participation of Eligible NRIs in the Offer shall be subject to the FEMA NDI Rules.

# **Bids by HUFs**

Bids by Hindu Undivided Families or HUFs should be made, in the individual name of the *Karta*. The Bidder/applicant should specify that the Bid is being made in the name of the HUF in the Bid cum Application Form/Application Form as follows: "Name of sole or first Bidder/applicant: XYZ Hindu Undivided Family applying through XYZ, where XYZ is the name of the *Karta*". Bids/Applications by HUFs may be considered at par with Bids/Applications from individuals.

# **Bids by FPIs**

An FPI may purchase or sell equity shares of an Indian company which is listed or to be listed on a recognised stock exchange in India, and/or may purchase or sell securities other than equity instruments.

FPIs are permitted to participate in the Offer subject to compliance with conditions and restrictions which may be specified by the Government from time to time.

In terms of the SEBI FPI Regulations, the investment in Equity Shares by a single FPI or an investor group (which means multiple entities registered as FPIs and directly or indirectly having common ownership of more than 50% or common control) must be below 10% of our total paid-up equity share capital on a fully diluted basis. Further, in terms of the FEMA NDI Rules, the total holding by each FPI (or a group) shall be less than 10% of the total paid-up equity share capital of our Company on a fully diluted basis and the aggregate limit for FPI investments shall be sectoral caps applicable to our Company, which is 100% of the total paid-up equity share capital of our Company on a fully diluted basis.

In terms of the FEMA Non-debt Instruments Rules, for calculating the aggregate holding of FPIs in a company, holding of all registered FPIs shall be included.

In case the total holding of an FPI increases beyond 10% of the total paid-up equity share capital, on a fully diluted basis or 10% or more of the paid-up value of any series of debentures or preference shares or share warrants issued that may be issued by our Company, the total investment made by the FPI will be re-classified as FDI subject to the conditions as specified by SEBI and the RBI in this regard and our Company and the investor will be required to comply with applicable reporting requirements.

In case of Bids made by FPIs, a certified copy of the certificate of registration issued under the SEBI FPI Regulations is required to be attached to the Bid cum Application Form, failing which our Company and the Selling Shareholders reserves the right to reject any Bid without assigning any reason. FPIs who wish to participate in the Offer are advised to use the Bid cum Application Form for Non-Residents (blue in colour).

As specified in the General Information Document, it is hereby clarified that bids received from FPIs bearing the same PAN shall be treated as multiple Bids and are liable to be rejected, except for Bids from FPIs that utilize the multiple investment manager structure in accordance with the Operational Guidelines for Foreign Portfolio Investors and Designated Depository Participants issued to facilitate implementation of SEBI FPI Regulations ("MIM Structure"), provided such Bids have been made with different beneficiary account numbers, Client IDs and DP IDs. Accordingly, it should be noted that multiple Bids received from FPIs, who do not utilize the MIM Structure, and bear the same PAN, are liable to be rejected. In order to ensure valid Bids, FPIs making multiple Bids using the same PAN, and with different beneficiary account numbers, Client IDs and DP IDs, are required to provide a confirmation along with each of their Bid cum Application Forms that the relevant FPIs making multiple Bids utilize the MIM Structure and indicate the name of their respective investment managers in such confirmation. In the absence of such confirmation from the relevant FPIs, such multiple Bids are liable to be rejected. Further, in the following cases, the bids by FPIs will not be considered as multiple Bids: involving (i) the MIM Structure and indicating the name of their respective investment managers in such confirmation; (ii) offshore derivative instruments ("ODI") which have obtained separate FPI registration for ODI and proprietary derivative investments; (iii) sub funds or separate class of investors with segregated portfolio who obtain separate FPI registration; (iv) FPI registrations granted at investment strategy level/sub fund level where a collective investment scheme or fund has multiple investment strategies/sub-funds with identifiable differences and managed by a single investment manager; (v) multiple branches in different jurisdictions of foreign bank registered as FPIs; (vi) Government and Government related investors registered as Category 1 FPIs; and (vii) Entities registered as Collective Investment Scheme having multiple share classes.

To ensure compliance with the above requirement, SEBI, pursuant to its circular dated July 13, 2018, has directed that at the time of finalisation of the Basis of Allotment, the Registrar shall (i) use the PAN issued by the Income Tax Department of India for checking compliance for a single FPI; and (ii) obtain validation from Depositories for the FPIs who have invested in the Offer to ensure there is no breach of the investment limit, within the timelines for issue procedure, as prescribed by SEBI from time to time.

Subject to compliance with all applicable Indian laws, rules, regulations, guidelines and approvals in terms of Regulation 21 of the SEBI FPI Regulations, an FPI, may issue, subscribe to or otherwise deal in offshore derivative instruments (as defined under the SEBI FPI Regulations as any instrument, by whatever name called, which is issued overseas by a FPI against securities held by it in India, as its underlying) directly or indirectly, only in the event (i) such offshore derivative instruments are issued only by persons registered as Category I FPIs; (ii) such offshore derivative instruments are issued only to persons eligible for registration as Category I FPIs; (iii) such offshore derivative instruments are issued after compliance with 'know your client' norms; and (iv) such other conditions as may be specified by SEBI from time to time.

An FPI issuing offshore derivative instruments is also required to ensure that any transfer of offshore derivative instruments issued by or on its behalf, is carried out subject to *inter alia* the following conditions:

- (a) such offshore derivative instruments are transferred only to persons in accordance with Regulation 21(1) of the SEBI FPI Regulations; and
- (b) prior consent of the FPI is obtained for such transfer, except when the persons to whom the offshore derivative instruments are to be transferred to are pre-approved by the FPI.

Participation of FPIs in the Offer shall be subject to the FEMA NDI Rules.

Please note that in terms of the General Information Document, the maximum Bid by any Bidder including QIB Bidder should not exceed the investment limits prescribed for them under applicable laws. Further, MIM Bids by an FPI Bidder utilising the MIM Structure shall be aggregated for determining the permissible maximum Bid. Further, please note that as disclosed in this Red Herring Prospectus read with the General Information Document, Bid Cum Application Forms are liable to be rejected in the event that the Bid in the Bid cum Application Form "exceeds the Offer size and/or investment limit or maximum number of the Equity Shares that can be held under applicable laws or regulations or maximum amount permissible under applicable laws or regulations, or under the terms of this Red Herring Prospectus."

For example, an FPI must ensure that any Bid by a single FPI and/ or an investor group (which means the same multiple entities having common ownership directly or indirectly of more than 50% or common control) (collective, the "**FPI Group**") shall be below 10% of the total paid-up equity share capital of our Company on a fully diluted basis. Any Bids by FPIs and/ or the FPI Group (including but not limited to (a) FPIs Bidding through the MIM Structure; or (b) FPIs with separate registrations for offshore derivative instruments and proprietary derivative instruments) for 10% or more of our total paid-up post Offer equity share capital shall be liable to be rejected.

# **Bids under Power of Attorney**

In case of Bids made pursuant to a power of attorney or by limited companies, corporate bodies, registered societies, eligible FPIs, AIFs, Mutual Funds, insurance companies, insurance finds set up by the army, navy or air force of India, insurance funds set up by the Department of Posts, India or the National Investment Fund and provident funds with a minimum corpus of ₹ 250 million and pension funds with a minimum corpus of ₹ 250 million registered with the Pension Fund Regulatory and Development Authority established under sub-section (1) of section 3 of the Pension Fund Regulatory and Development Authority Act, 2013 (in each case, subject to applicable law and in accordance with their respective constitutional documents), a certified copy of the power of attorney or the relevant resolution or authority, as the case may be, along with a certified copy of the memorandum of association and articles of association and/or bye laws, as applicable must be lodged along with the Bid cum Application Form. Failing this, our Company and the Selling Shareholders reserve the right to accept or reject any Bid in whole or in part, in either case, without assigning any reasons thereof.

Our Company, the Promoter Selling Shareholders and the Investor Selling Shareholders, in consultation with the Book Running Lead Managers in their absolute discretion, reserve the right to relax the above condition of simultaneous lodging of the power of attorney along with the Bid cum Application Form.

# Bids by SEBI registered VCFs, AIFs and FVCIs

The SEBI FVCI Regulations as amended, *inter alia*, prescribe the investment restrictions on VCFs, and FVCIs registered with SEBI. Further, the SEBI AIF Regulations prescribe, amongst others, the investment restrictions on AIFs. Accordingly, the holding in any company by any individual VCF or FVCI registered with SEBI should not exceed 25% of the corpus of the VCF or FVCI. Further, VCFs and FVCIs can invest only up to 33.33% of the investible funds in various prescribed instruments, including in public offerings.

Category I AIFs and Category II AIFs cannot invest more than 25% of the investible funds in an investee company directly or through investment in the units of other AIF. A Category III AIF cannot invest more than 10% of the investible funds in an investee company directly or through investment in the units of other AIF. A VCF registered as a Category I AIF, as defined in the SEBI AIF Regulations, cannot invest more than one-third of its investible funds by way of subscription to an initial public offering of a venture capital undertaking. Pursuant to the repeal of the SEBI VCF Regulations, the VCFs which have not reregistered as an AIF under the SEBI AIF Regulations shall continue to be regulated by the SEBI VCF Regulations until the existing fund or scheme managed by the fund is wound up and such fund shall not launch any new scheme after the notification of the SEBI AIF Regulations. Our Company, the Selling Shareholders, severally and not jointly, and the Book Running Lead Managers will not be responsible for loss, if any, incurred by the Bidder on account of conversion of foreign currency.

Participation of VCFs, AIFs or FVCIs in the Offer shall be subject to the FEMA NDI Rules.

# All non-resident investors should note that refunds (in case of Anchor Investors), dividends and other distributions, if any, will be payable in Indian Rupees only and net of bank charges and commission.

# **Bids by Limited Liability Partnerships**

In case of Bids made by limited liability partnerships registered under the Limited Liability Partnership Act, 2008, a certified copy of certificate of registration issued under the Limited Liability Partnership Act, 2008, must be attached to the Bid cum Application Form. Failing this, our Company, the Promoter Selling Shareholders and the Investor Selling Shareholders, in consultation with the Book Running Lead Managers reserve the right to reject any Bid without assigning any reason thereof.

# Bids by banking companies

In case of Bids made by banking companies registered with RBI, certified copies of: (i) the certificate of registration issued by RBI, and (ii) the approval of such banking company's investment committee are required to be attached to the Bid cum Application Form, failing which our Company, the Promoter Selling Shareholders and the Investor Selling Shareholders, in consultation with the Book Running Lead Managers reserves the right to reject any Bid without assigning any reason.

The investment limit for banking companies in non-financial services companies as per the Banking Regulation Act, 1949, as amended ("Banking Regulation Act"). and the Master Direction - Reserve Bank of India (Financial Services provided by

Banks) Directions, 2016, as amended, is 10% of the paid-up share capital of the investee company, not being its subsidiary engaged in non-financial services, or 10% of the banking company's own paid-up share capital and reserves, whichever is less. Further, the aggregate investment by a banking company in subsidiaries and other entities engaged in financial and non-financial services company cannot exceed 20% of the bank's paid-up share capital and reserves.

However, a banking company would be permitted to invest in excess of 10% but not exceeding 30% of the paid-up share capital of such investee company, subject to prior approval of the RBI, if (i) the investee company is engaged in non-financial activities permitted for banking companies in terms of Section 6(1) of the Banking Regulation Act; (ii) the additional acquisition is through restructuring of debt, or to protect the banking company's interest on loans/investments made to a company; (iii) hold along with its subsidiaries, associates or joint ventures or entities directly or indirectly controlled by the bank; and mutual funds managed by asset management companies controlled by the bank, more than 20% of the investee company's paid up share capital engaged in non-financial services. However, this cap doesn't apply to the cases mentioned in (i) and (ii) above.

Further, the aggregate investment by a banking company in all its subsidiaries and other entities engaged in financial services and non-financial services, including overseas investments, cannot exceed 20% of the banking company's paid up share capital and reserves.

The banking company is required to submit a time-bound action plan for disposal of such shares within a specified period to RBI. A banking company would require a prior approval of RBI to make investment in a (i) subsidiary or a financial services company that is not a subsidiary (with certain exceptions prescribed); and (ii) non-financial services company in excess of 10% of such investee company's paid-up share capital as stated in para 5(a)(v)(c)(i) of the Master Direction - Reserve Bank of India (Financial Services provided by Banks) Directions, 2016, as amended.

# **Bids by SCSBs**

SCSBs participating in the Offer are required to comply with the terms of the circulars bearing numbers CIR/CFD/DIL/12/2012 and CIR/CFD/DIL/1/2013 dated September 13, 2012 and January 2, 2013, respectively, issued by SEBI. Such SCSBs are required to ensure that for making applications on their own account using ASBA, they should have a separate account in their own name with any other SEBI registered SCSBs. Further, such account shall be used solely for the purpose of making application in public issues and clear demarcated funds should be available in such account for such applications.

# **Bids by Insurance Companies**

In case of Bids made by insurance companies registered with the IRDAI, a certified copy of certificate of registration issued by IRDAI must be attached to the Bid cum Application Form. Failing this, our Company, the Promoter Selling Shareholders and the Investor Selling Shareholders, in consultation with the Book Running Lead Managers reserve the right to reject any Bid without assigning any reason thereof, subject to applicable law.

The exposure norms for insurers are prescribed under the Insurance Regulatory and Development Authority of India (Investment) Regulations, 2016, as amended ("**IRDAI Investment Regulations**"), based on investments in the equity shares of a company, the entire group of the investee company and the industry sector in which the investee company operates. Insurance companies participating in the Offer are advised to refer to the IRDAI Investment Regulations for specific investment limits applicable to them and shall comply with all applicable regulations, guidelines and circulars issued by IRDAI from time to time.

# **Bids by Provident Funds/Pension Funds**

In case of Bids made by provident funds/pension funds with minimum corpus of ₹250 million registered with the Pension Fund Regulatory and Development Authority established under sub-section (1) of section 3 of the Pension Fund Regulatory and Development Authority Act, 2013, subject to applicable law, a certified copy of a certificate from a chartered accountant certifying the corpus of the provident fund/pension fund must be attached to the Bid cum Application Form. Failing this, our Company, the Promoter Selling Shareholders and the Investor Selling Shareholders, in consultation with the Book Running Lead Managers reserve the right to reject any Bid, without assigning any reason thereof.

# Bids by Systemically Important Non-Banking Financial Companies

In case of Bids made by Systemically Important Non-Banking Financial Companies registered with RBI, certified copies of: (i) the certificate of registration issued by RBI, (ii) certified copy of its last audited financial statements on a standalone basis, (iii) a net worth certificate from its statutory auditor, and (iv) such other approval as may be required by the Systemically Important Non-Banking Financial Companies, are required to be attached to the Bid cum Application Form. Failing this, our Company, the Promoter Selling Shareholders and the Investor Selling Shareholders, in consultation with the Book Running Lead Managers, reserves the right to reject any Bid without assigning any reason thereof, subject to applicable law. Systemically Important NBFCs participating in the Offer shall comply with all applicable regulations, guidelines and circulars issued by RBI from time to time.

The investment limit for Systemically Important NBFCs shall be as prescribed by RBI from time to time.

# **Bids by Anchor Investors**

In accordance with the SEBI ICDR Regulations, in addition to details and conditions mentioned in this section, the key terms for participation by Anchor Investors are provided below.

- 1) Anchor Investor Application Forms will be made available for the Anchor Investor Portion at the offices of the Book Running Lead Managers.
- 2) The Bid must be for a minimum of such number of Equity Shares so that the Bid Amount exceeds ₹ 100 million. A Bid cannot be submitted for over 60% of the QIB Portion. In case of a Mutual Fund, separate Bids by individual schemes of a Mutual Fund will be aggregated to determine the minimum application size of ₹ 100 million.
- 3) One-third of the Anchor Investor Portion will be reserved for allocation to domestic Mutual Funds.
- 4) Bidding for Anchor Investors will open one Working Day before the Bid/ Offer Opening Date, and will be completed on the same day.
- 5) Our Company, the Promoter Selling Shareholders and the Investor Selling Shareholders, in consultation with the Book Running Lead Managers will finalize allocation to the Anchor Investors on a discretionary basis, provided that the minimum number of Allottees in the Anchor Investor Portion will not be less than: (a) maximum of two Anchor Investors, where allocation under the Anchor Investor Portion is up to ₹ 100 million; (b) minimum of two and maximum of 15 Anchor Investors, where the allocation under the Anchor Investor Portion is more than ₹ 100 million but up to ₹ 2,500 million, subject to a minimum Allotment of ₹ 50 million per Anchor Investors and a maximum of 15 Anchor Investors for allocation up to ₹ 2,500 million, subject to a minimum Allotment of ₹ 50 million per Anchor Investors and a maximum of 15 Anchor Investors for allocation up to ₹ 2,500 million, subject to minimum Allotment of ₹ 50 million and an additional 10 Anchor Investors for every additional ₹ 2,500 million, subject to minimum Allotment of ₹ 50 million and an additional 10 Anchor Investors for every additional ₹ 2,500 million, subject to minimum Allotment of ₹ 50 million and an additional 10 Anchor Investors for every additional ₹ 2,500 million, subject to minimum Allotment of ₹ 50 million per Anchor Investors for every additional ₹ 2,500 million.
- 6) Allocation to Anchor Investors will be completed on the Anchor Investor Bidding Date. The number of Equity Shares allocated to Anchor Investors and the price at which the allocation is made, will be made available in the public domain by the Book Running Lead Managers before the Bid/ Offer Opening Date, through intimation to the Stock Exchanges.
- 7) Anchor Investors cannot withdraw or lower the size of their Bids at any stage after submission of the Bid.
- 8) If the Offer Price is greater than the Anchor Investor Allocation Price, the additional amount being the difference between the Offer Price and the Anchor Investor Allocation Price will be payable by the Anchor Investors on the Anchor Investor Pay-in Date specified in the CAN. If the Offer Price is lower than the Anchor Investor Allocation Price, Allotment to successful Anchor Investors will be at the higher price, i.e., the Anchor Investor Offer Price.
- 9) Equity Shares Allotted in the Anchor Investor Portion will be locked in for a period of 30 days from the date of Allotment.
- 10) Neither the (a) Book Running Lead Managers (s) or any associate of the Book Running Lead Managers (other than mutual funds sponsored by entities which are associate of the Book Running Lead Managers or insurance companies promoted by entities which are associate of the Book Running Lead Managers or Alternate Investment Funds (AIFs) sponsored by the entities which are associates of the Book Running Lead Managers or FPIs, other than individuals, corporate bodies and family offices, sponsored by the entities which are associate of the Book Running Lead Managers) nor (b) the Promoters, Promoter Group or any person related to the Promoters or members of the Promoter Group shall apply under the Anchor Investors category.
- 11) Bids made by QIBs under both the Anchor Investor Portion and the QIB Portion will not be considered multiple Bids.

For more information, please read the General Information Document.

The information set out above is given for the benefit of the Bidders. Our Company, the Selling Shareholders, severally and not jointly and the Book Running Lead Managers are not liable for any amendments or modification or changes to applicable laws or regulations, which may occur after the date of this Red Herring Prospectus. Bidders are advised to make their independent investigations and ensure that any single Bid from them does not exceed the applicable investment limits or maximum number of the Equity Shares that can be held by them under applicable law or regulations, or as will be specified in this Red Herring Prospectus.

# **Information for Bidders**

The relevant Designated Intermediary will enter a maximum of three Bids at different price levels opted in the Bid cum Application Form and such options are not considered as multiple Bids. It is the Bidder's responsibility to obtain the acknowledgment slip from the relevant Designated Intermediary. The registration of the Bid by the Designated Intermediary does not guarantee that the Equity Shares shall be allocated/Allotted. Such Acknowledgement Slip will be non-negotiable and by itself will not create any obligation of any kind. When a Bidder revises his or her Bid, he /she shall surrender the earlier Acknowledgement Slip and may request for a revised acknowledgement slip from the relevant Designated Intermediary as proof of his or her having revised the previous Bid.

In relation to electronic registration of Bids, the permission given by the Stock Exchanges to use their network and software of the electronic bidding system should not in any way be deemed or construed to mean that the compliance with various statutory and other requirements by our Company, the Selling Shareholders and/or the Book Running Lead Managers are cleared or approved by the Stock Exchanges; nor does it in any manner warrant, certify or endorse the correctness or completeness of compliance with the statutory and other requirements, nor does it take any responsibility for the financial or other soundness of our Company, the management or any scheme or project of our Company; nor does it in any manner warrant, certify or endorse the correctness or completeness of any of the contents of this Red Herring Prospectus or the Prospectus; nor does it warrant that the Equity Shares will be listed or will continue to be listed on the Stock Exchanges

# **General Instructions**

QIB Bidders and Non-Institutional Bidders are not allowed to withdraw their Bid(s) or lower the size of their Bid(s) (in terms of quantity of Equity Shares or the Bid Amount) at any stage. Anchor Investors are not allowed to withdraw their Bids after the Anchor Investor Bidding Date. RIBs and Eligible Employees Bidding in the Employee Reservation Portion can revise their Bids during the Bid/ Offer Period and withdraw their Bids until Bid/ Offer Closing Date.

# Do's:

- 1. Ensure that your PAN is linked with Aadhaar and you are in compliance with Central Board of Direct Taxes notification dated February 13, 2020 and press release dated June 25, 2021;
- 2. Check if you are eligible to apply as per the terms of this Red Herring Prospectus and under applicable law, rules, regulations, guidelines and approvals. All Bidders (other than Anchor Investors) should submit their Bids through the ASBA process only;
- 3. Ensure that you have Bid within the Price Band;
- 4. Read all the instructions carefully and complete the Bid cum Application Form in the prescribed form;
- 5. Ensure that you (other than in the case of Anchor Investors) have mentioned the correct details of ASBA Account (i.e. bank account number) in the Bid cum Application Form if you are not an UPI bidding using the UPI Mechanism in the Bid cum Application Form and if you are an UPI Bidder using the UPI Mechanism ensure that you have mentioned the correct UPI ID (with maximum length of 45 characters including the handle), in the Bid cum Application Form;
- 6. UPI Bidders using UPI Mechanism through the SCSBs and mobile applications shall ensure that the name of the bank appears in the list of SCSBs which are live on UPI, as displayed on the SEBI website. UPI Bidders shall ensure that the name of the app and the UPI handle which is used for making the application appears in Annexure 'A' to the SEBI circular no. SEBI/HO/CFD/DIL2/COR/P/2019/85 dated July 26, 2019;
- 7. Ensure that your Bid cum Application Form bearing the stamp of a Designated Intermediary is submitted to the Designated Intermediary at the relevant Bidding Centre (except in case of electronic Bids) within the prescribed time. Bidders (other than Anchor Investors) shall submit the Bid cum Application Form in the manner set out in the GID;
- 8. Ensure that you mandatorily have funds equal to or higher than the Bid Amount in the ASBA Account maintained with the SCSB before submitting the ASBA Form to the relevant Designated Intermediaries;
- 9. If the first Bidder is not the bank account holder, ensure that the Bid cum Application Form is signed by the account holder. Ensure that you have an account with an SCSB and have mentioned the correct bank account number in the Bid cum Application Form (for all ASBA Bidders other than UPI Bidders Bidding using the UPI Mechanism);
- 10. Ensure that the signature of the First Bidder in case of joint Bids, is included in the Bid cum Application Forms;
- 11. Ensure that you request for and receive a stamped acknowledgement counterfoil or acknowledgment specifying the application number as a proof of having accepted Bid cum Application Form for all your Bid options from the concerned Designated Intermediary;
- 12. The ASBA bidders shall ensure that bids above ₹ 500,000, are uploaded only by the SCSBs;
- 13. Ensure that the name(s) given in the Bid cum Application Form is/are exactly the same as the name(s) in which the beneficiary account is held with the Depository Participant. In case of joint Bids, the Bid cum Application Form should contain only the name of the First Bidder whose name should also appear as the first holder of the beneficiary account held in joint names. Ensure that the signature of the First Bidder is included in the Bid cum Application Forms;
- 14. UPI Bidders Bidding in the Offer to ensure that they shall use only their own ASBA Account or only their own bank account linked UPI ID) to make an application in the Offer and not ASBA Account or bank account linked UPI ID of any third party;
- 15. Bidders not using the UPI Mechanism, should submit their Bid cum Application Form directly with SCSBs and/or the designated branches of SCSBs or the relevant Designated Intermediary, as applicable;

- 16. UPI Bidders in the Offer to ensure that they shall use only their own ASBA Account or only their own bank account linked UPI ID which is UPI 2.0 certified by NPCI to make an application in the Offer and not ASBA Account or bank account linked UPI ID of any third party;
- 17. Ensure that you submit the revised Bids to the same Designated Intermediary, through whom the original Bid was placed and obtain a revised acknowledgment;
- 18. Ensure that you have correctly signed the authorisation/undertaking box in the Bid cum Application Form, or have otherwise provided an authorisation to the SCSB or Sponsor Banks, as applicable, via the electronic mode, for blocking funds in the ASBA Account equivalent to the Bid Amount mentioned in the Bid cum Application Form, as the case may be, at the time of submission of the Bid. In case of UPI Bidders submitting their Bids and participating in the Offer through the UPI Mechanism, ensure that you authorise the UPI Mandate Request, including in case of any revision of Bids, raised by the Sponsor Banks for blocking of funds equivalent to Bid Amount and subsequent debit of funds in case of Allotment;
- 19. Except for Bids (i) on behalf of the Central or State Governments and the officials appointed by the courts, who, in terms of the SEBI circular no. MRD/Dop/Cir-20/2008 dated June 30, 2008, may be exempt from specifying their PAN for transacting in the securities market, (ii) submitted by investors who are exempt from the requirement of obtaining/specifying their PAN for transacting in the securities market, and (iii) Bids by persons resident in the state of Sikkim, who, in terms of a SEBI circular no. MRD/DoP/SE/Cir- 8 /2006 dated July 20, 2006, may be exempted from specifying their PAN for transacting in the securities market, all Bidders should mention their PAN allotted under the IT Act. The exemption for the Central or the State Government and officials appointed by the courts and for investors residing in the State of Sikkim is subject to (a) the Demographic Details received from the respective depositories confirming the exemption granted to the beneficiary owner by a suitable description in the PAN field and the beneficiary account remaining in "active status"; and (b) in the case of residents of Sikkim, the address as per the Demographic Details evidencing the same. All other applications in which PAN is not mentioned will be rejected;
- 20. Ensure that the Demographic Details are updated, true and correct in all respects;
- 21. Ensure that thumb impressions and signatures other than in the languages specified in the Eighth Schedule to the Constitution of India are attested by a Magistrate or a Notary Public or a Special Executive Magistrate under official seal;
- 22. Ensure that the category and the investor status is indicated in the Bid cum Application Form to ensure proper upload of your Bid in the electronic Bidding system of the Stock Exchanges;
- 23. Ensure that in case of Bids under power of attorney or by limited companies, corporates, trust, etc., relevant documents are submitted;
- 24. Ensure that Bids submitted by any person resident outside India is in compliance with applicable foreign and Indian laws;
- 25. UPI Bidders who wish to Bid using the UPI Mechanism, should submit Bid with the Designated Intermediaries, pursuant to which the UPI Bidder should ensure acceptance of the UPI Mandate Request received from the Sponsor Bank(s) to authorise blocking of funds equivalent to the revised Bid Amount in the UPI Bidder's ASBA Account;
- 26. Since the Allotment will be in demat form only, ensure that the Bidder's depository account is active, the correct DP ID, Client ID, the PAN, UPI ID, if applicable, are mentioned in their Bid cum Application Form and that the name of the Bidder, the DP ID, Client ID, the PAN and UPI ID, if applicable, entered into the online IPO system of the Stock Exchanges by the relevant Designated Intermediary, as applicable, matches with the name, DP ID, Client ID, PAN and UPI ID, if applicable, available in the Depository database;
- 27. RIBs who wish to revise their Bids using the UPI Mechanism, should submit the revised Bid with the Designated Intermediaries, pursuant to which RIBs should ensure acceptance of the UPI Mandate Request received from the Sponsor Banks to authorise blocking of funds equivalent to the revised Bid Amount in the RIB's ASBA Account;
- 28. Ensure that you have accepted the UPI Mandate Request received from the Sponsor Banks prior to 12:00 p.m. of the Working Day immediately after the Bid/ Offer Closing Date;
- 29. Anchor Investors should submit the Anchor Investor Application Forms to the BRLMs;
- 30. FPIs making MIM Bids using the same PAN, and different beneficiary account numbers, Client IDs and DP IDs, are required to submit a confirmation that their Bids are under the MIM structure and indicate the name of their investment managers in such confirmation which shall be submitted along with each of their Bid cum Application Forms. In the absence of such confirmation from the relevant FPIs, such MIM Bids shall be rejected;
- 31. UPI Bidders shall ensure that details of the Bid are reviewed and verified by opening the attachment in the UPI Mandate Request and then proceed to authorise the UPI Mandate Request using his/her UPI PIN. Upon the

authorisation of the mandate using his/her UPI PIN, an UPI Bidder may be deemed to have verified the attachment containing the application details of the UPI Bidder in the UPI Mandate Request and have agreed to block the entire Bid Amount and authorised the Sponsor Banks to block the Bid Amount mentioned in the Bid Cum Application Form; and

32. Ensure that while Bidding through a Designated Intermediary, the Bid cum Application Form (other than for Anchor Investors and UPI Bidders Bidding using the UPI Mechanism) is submitted to a Designated Intermediary in a Bidding Centre and that the SCSB where the ASBA Account, as specified in the ASBA Form, is maintained has named at least one branch at that location for the Designated Intermediary to deposit ASBA Forms (a list of such branches is available on the website of SEBI at www.sebi.gov.in).

The Bid cum Application Form is liable to be rejected if the above instructions, as applicable, are not complied with. Application made using incorrect UPI handle or using a bank account of an SCSB or SCSBs which is not mentioned in the Annexure 'A' to the SEBI circular no. SEBI/HO/CFD/DIL2/CIR/P/2019/85 dated July 26, 2019 is liable to be rejected.

# Don'ts:

- 1. Do not Bid for lower than the minimum Bid size;
- 2. Do not pay the Bid Amount in cheques, demand drafts or by cash, money order, postal order or by stock invest;
- 3. Do not send Bid cum Application Forms by post; instead submit the same to the Designated Intermediary only;
- 4. Do not Bid at Cut-off Price (for Bids by QIBs and Non-Institutional Bidders);
- 5. Do not instruct your respective banks to release the funds blocked in the ASBA Account under the ASBA process;
- 6. Do not submit the Bid for an amount more than funds available in your ASBA account;
- 7. Do not submit Bids on plain paper or on incomplete or illegible Bid cum Application Forms or on Bid cum Application Forms in a colour prescribed for another category of a Bidder;
- 8. In case of ASBA Bidders, do not submit more than one ASBA Form ASBA Account;
- 9. If you are an UPI Bidder are using UPI mechanism, do not submit more than one Bid cum Application Form for each UPI ID;
- 10. Anchor Investors should not Bid through the ASBA process;
- 11. Do not submit the ASBA Forms to any Designated Intermediary that is not authorised to collect the relevant ASBA Forms or to our Company;
- 12. Do not Bid on a Bid cum Application Form that does not have the stamp of the relevant Designated Intermediary;
- 13. Do not submit the General Index Register (GIR) number instead of the PAN;
- 14. Do not submit incorrect details of the DP ID, Client ID, PAN and UPI ID, if applicable, or provide details for a beneficiary account which is suspended or for which details cannot be verified by the Registrar to the Offer;
- 15. Do not submit a Bid in case you are not eligible to acquire Equity Shares under applicable law or your relevant constitutional documents or otherwise;
- 16. Do not Bid if you are not competent to contract under the Indian Contract Act, 1872 (other than minors having valid depository accounts as per Demographic Details provided by the depository);
- 17. Do not submit a Bid/revise a Bid Amount, with a price less than the Floor Price or higher than the Cap Price;
- 18. Do not submit a Bid using UPI ID, if you are not a UPI Bidder;
- 19. Do not Bid on another Bid cum Application Form or the Anchor Investor Application Form, as the case may be, after you have submitted a Bid to any of the Designated Intermediaries;
- 20. Do not Bid for Equity Shares more than what is specified for each category;
- 21. If you are a QIB, do not submit your Bid after 3 p.m. on the QIB Bid/ Offer Closing Date;
- 22. Do not fill up the Bid cum Application Form such that the number of Equity Shares Bid for, exceeds the Offer size and/or investment limit or maximum number of the Equity Shares that can be held under applicable laws or regulations or maximum amount permissible under applicable laws or regulations, or under the terms of this Red Herring Prospectus;

- 23. Do not withdraw your Bid or lower the size of your Bid (in terms of quantity of the Equity Shares or the Bid Amount) at any stage, if you are a QIB or a Non-Institutional Bidder. RIBs can revise or withdraw their Bids on or before the Bid/ Offer Closing Date;
- 24. Do not submit Bids to a Designated Intermediary at a location other than the Bidding Centres. If you are UPI Bidder and are using UPI Mechanism, do not submit the ASBA Form directly with SCSBs;
- 25. If you are an UPI Bidder which is submitting the ASBA Form with any of the Designated Intermediaries and using your UPI ID for the purpose of blocking of funds, do not use any third party bank account or third party linked bank account UPI ID;
- 26. Do not Bid if you are an OCB;
- 27. UPI Bidders Bidding through the UPI Mechanism using the incorrect UPI handle or using a bank account of an SCSB and/ or mobile applications which is not mentioned in the list provided on the SEBI website is liable to be rejected;
- 28. Do not submit the Bid cum Application Forms to any non-SCSB bank; and
- 29. Do not submit a Bid cum Application Form with third party ASBA Bank Account or UPI ID (in case of Bids submitted by UPI Bidder using the UPI Mechanism).
- 30. Do not Bid for a Bid Amount exceeding ₹200,000 (for Bids by Retail Individual Bidders); and
- 31. Do not link the UPI ID with a bank account maintained with a bank that is not UPI 2.0 certified by the NPCI in case of Bids submitted by UPI Bidders using the UPI Mechanism.

The Bid cum Application Form is liable to be rejected if the above instructions, as applicable, are not complied with.

Further, in case of any pre-Offer or post-Offer related issues regarding share certificates/ demat credit/refund orders/unblocking etc., investors can reach out the Company Secretary and Compliance Officer. For further details of the Company Secretary and Compliance Officer, see "General Information" and "Our Management" on pages 79 and 199, respectively.

For helpline details of the Book Running Lead Managers pursuant to the SEBI/HO.CFD.DIL2/CIR/P/2021/2480/1/M dated March 16, 2021, see "General Information - Book Running Lead Managers" on page 80.

In case of any delay in unblocking of amounts in the ASBA Accounts (including amounts blocked through the UPI Mechanism) exceeding four Working Days from the Bid/ Offer Closing Date, the Bidder shall be compensated in accordance with applicable law. The Book Running Lead Managers shall, in their sole discretion, identify and fix the liability on such intermediary or entity responsible for such delay in unblocking. Further, Bidders shall be entitled to compensation in the manner specified in the SEBI circular no. SEBI/HO/CFD/DIL2/CIR/P/2021/2480/1/M dated March 16, 2021 in case of delays in resolving investor grievances in relation to blocking/unblocking of funds.

For details of grounds for technical rejections of a Bid cum Application Form, please see the General Information Document.

# Names of entities responsible for finalising the basis of allotment in a fair and proper manner

The authorised employees of the Designated Stock Exchanges, along with the Book Running Lead Managers and the Registrar, shall ensure that the Basis of Allotment is finalised in a fair and proper manner in accordance with the procedure specified in SEBI ICDR Regulations.

# Method of allotment as may be prescribed by SEBI from time to time

Our Company will not make any allotment in excess of the Equity Shares offered through the Offer through this Red Herring Prospectus and the Prospectus except in case of oversubscription for the purpose of rounding off to make allotment, in consultation with the Designated Stock Exchange. Further, upon oversubscription, an allotment of not more than 1% of the Offer may be made for the purpose of making allotment in minimum lots.

The allotment of Equity Shares to applicants other than to the RIBs, Non-Institutional Bidders and Anchor Investors shall be on a proportionate basis within the respective investor categories and the number of securities allotted shall be rounded off to the nearest integer, subject to minimum allotment being equal to the minimum application size as determined and disclosed. The Allotment of Equity Shares to Anchor Investors shall be on a discretionary basis.

The allocation to each NIB shall not be less than ₹200,000, subject to availability of Equity Shares in the Non-Institutional Portion and the remaining available Equity Shares, if any, shall be allocated on a proportionate basis in accordance with the conditions specified in this regard in Schedule XIII of the SEBI ICDR Regulations.

The allotment of Equity Shares to each RIB shall not be less than the minimum bid lot, subject to the availability of shares in RIB category, and the remaining available shares, if any, shall be allotted on a proportionate basis.

# Payment into Anchor Investor Escrow Accounts

Our Company, the Promoter Selling Shareholders and the Investor Selling Shareholders, in consultation with the Book Running Lead Managers will decide the list of Anchor Investors to whom the CAN will be sent, pursuant to which, the details of the Equity Shares allocated to them in their respective names will be notified to such Anchor Investors. For Anchor Investors, the payment instruments for payment into the Anchor Investor Escrow Account should be drawn in favour of:

- (a) In case of resident Anchor Investors: "HONASA CONSUMER LIMITED RESIDENT ANCHOR INVESTOR ACCOUNT"
- (b) In case of Non-Resident Anchor Investors: "HONASA CONSUMER LIMITED NON RESIDENT ANCHOR INVESTOR ACCOUNT"

Anchor Investors should note that the escrow mechanism is not prescribed by SEBI and has been established as an arrangement between our Company, the Selling Shareholders, the Syndicate, the Escrow Banks and the Registrar to the Offer to facilitate collections of Bid amounts from Anchor Investors.

# **Pre-Offer Advertisement**

Subject to Section 30 of the Companies Act, our Company shall, after filing this Red Herring Prospectus with the RoC, publish a pre-Offer advertisement, in the form prescribed under the SEBI ICDR Regulations, in all editions of English national daily newspaper The Financial Express and all editions of Hindi national daily newspaper Jansatta (Hindi also being the regional language of New Delhi, where our Registered Office is located) each with wide circulation.

In the pre-Offer advertisement, we shall state the Bid/ Offer Opening Date and the Bid/ Offer Closing Date. This advertisement, subject to the provisions of Section 30 of the Companies Act, shall be in the format prescribed in Part A of Schedule X of the SEBI ICDR Regulations.

# Allotment advertisement

Our Company, the Book Running Lead Managers and the Registrar shall publish an allotment advertisement before commencement of trading, disclosing the date of commencement of trading in all editions of English national daily newspaper, The Financial Express and all editions of Hindi national daily newspaper Jansatta (Hindi also being the regional language of New Delhi, where our Registered Office is located) each with wide circulation.

The information set out above is given for the benefit of the Bidders/applicants. Our Company, the Selling Shareholders, severally and not jointly and the Book Running Lead Managers are not liable for any amendments or modification or changes in applicable laws or regulations, which may occur after the date of this Red Herring Prospectus. Bidders/applicants are advised to make their independent investigations and ensure that the number of Equity Shares Bid for do not exceed the prescribed limits under applicable laws or regulations.

# Signing of the Underwriting Agreement and Filing with the RoC

- (a) Our Company, the Selling Shareholders and the Underwriters intend to enter into an Underwriting Agreement after the finalisation of the Offer Price, but prior to filing of the Prospectus.
- (b) After signing the Underwriting Agreement, an updated Red Herring Prospectus will be filed with the RoC in accordance with applicable law, which would then be termed as the Prospectus. The Prospectus will contain details of the Offer Price, the Anchor Investor Offer Price, the Offer size, and underwriting arrangements and will be complete in all material respects.

# Impersonation

# Attention of the Bidders is specifically drawn to the provisions of sub-section (1) of Section 38 of the Companies Act, which is reproduced below:

# "Any person who:

- (a) makes or abets making of an application in a fictitious name to a company for acquiring, or subscribing for, its securities; or
- (b) makes or abets making of multiple applications to a company in different names or in different combinations of his name or surname for acquiring or subscribing for its securities; or
- (c) otherwise induces directly or indirectly a company to allot, or register any transfer of, securities to him, or to any other person in a fictitious name, shall be liable for action under Section 447."

The liability prescribed under Section 447 of the Companies Act, for fraud involving an amount of at least ₹ 1 million or 1% of the turnover of the Company, whichever is lower, includes imprisonment for a term which shall not be less than six months

extending up to 10 years and fine of an amount not less than the amount involved in the fraud, extending up to three times such amount (provided that where the fraud involves public interest, such term shall not be less than three years.) Further, where the fraud involves an amount less than  $\gtrless 1$  million or one per cent of the turnover of the company, whichever is lower, and does not involve public interest, any person guilty of such fraud shall be punishable with imprisonment for a term which may extend to five years or with fine which may extend to  $\gtrless 5$  million or with both.

# Undertakings by our Company

Our Company undertakes the following:

- adequate arrangements shall be made to collect all Bid cum Application Forms submitted by Bidders (including Anchor Investor Application Form from Anchor Investors);
- the complaints received in respect of the Offer shall be attended to by our Company expeditiously and satisfactorily;
- all steps for completion of the necessary formalities for listing and commencement of trading at all the Stock Exchanges where the Equity Shares are proposed to be listed shall be taken within six Working Days of the Bid/ Offer Closing Date or within such other time period prescribed by SEBI;
- the funds required for making refunds (to the extent applicable) as per the mode(s) disclosed shall be made available to the Registrar to the Offer by our Company;
- if Allotment is not made within three working days from the Bid/ Offer Closing Date or such other prescribed timelines under applicable laws, the entire subscription amount received will be refunded/unblocked within the time prescribed under applicable laws. If there is a delay beyond such prescribed time, our Company shall pay interest prescribed under the Companies Act, the SEBI ICDR Regulations and other applicable laws for the delayed period;
- where refunds (to the extent applicable) are made through electronic transfer of funds, a suitable communication shall be sent to the applicant within time prescribed under applicable laws, giving details of the bank where refunds shall be credited along with amount and expected date of electronic credit of refund;
- that if our Company does not proceed with the Offer after the Bid/ Offer Closing Date but prior to Allotment, the reason thereof shall be given as a public notice within two days of the Bid/ Offer Closing Date. The public notice shall be issued in the same newspapers where the pre-Offer advertisements were published. The Stock Exchanges shall be informed promptly;
- where release of block on the application amount for unsuccessful bidders or part of the application amount in case of proportionate allotment, a suitable communication shall be sent to the applicants;
- except for Equity Shares that may be allotted pursuant to exercise of options granted under the ESOP Schemes and the Equity Shares allotted pursuant to the Fresh Issue, no further issue of the Equity Shares shall be made till the Equity Shares offered through this Red Herring Prospectus are listed or until the Bid monies are unblocked in ASBA Account/refunded on account of non-listing, under-subscription, etc;
- that if the Offer is withdrawn after the Bid/ Offer Closing Date, our Company shall be required to file a fresh offer document with SEBI, in the event a decision is taken to proceed with the Offer subsequently; and
- that our Company shall not have recourse to the Net Proceeds until the final approval for listing and trading of the Equity Shares from all the Stock Exchanges where listing is sought has been received.

# Undertakings by the Selling Shareholders

Each of the Selling Shareholders specifically undertakes and confirms, as applicable, severally and not jointly, in relation to itself and its Offered Shares that:

- it is the legal and beneficial holder of and has clear legal, valid and marketable title to its respective portion of the Offered Shares, and that such Offered Shares shall be transferred in the Offer, free and clear of any encumbrance;
- its respective portion of the Offered Shares shall be transferred to an escrow demat account in dematerialized form accordance with the Share Escrow Agreement to be executed between the Company, the Selling Shareholders and the Share Escrow Agent for the Offer;
- it shall not have recourse to the proceeds from the Offer for Sale until final listing and trading approvals are received from the Stock Exchanges, until which time all monies received shall be kept in a separate bank account in a scheduled bank, within the meaning of Section 40(3) of the Companies Act, 2013.

Only the statements and undertakings in relation to each of the Selling Shareholders and its respective portion of the Offered Shares which are specifically "confirmed" or "undertaken" by such Selling Shareholder in this Red Herring Prospectus, shall

be deemed to be "statements and undertakings specifically confirmed or undertaken" by such respective Selling Shareholders. All other statements and/ or undertakings in this Red Herring Prospectus shall be statements and undertakings made by our Company even if the same relates to the Selling Shareholders.

# **Utilisation of Net Proceeds**

Our Board of Directors certifies and declares that:

- all monies received out of the Fresh Issue shall be credited/transferred to a separate bank account other than the bank account referred to in sub-section (3) of Section 40 of the Companies Act;
- details of all monies utilized out of the Fresh Issue shall be disclosed, and continue to be disclosed till the time any part of the Net Proceeds remains unutilized, under an appropriate separate head in the balance sheet of our Company indicating the purpose for which such monies have been utilized; and
- details of all unutilized monies out of the Fresh Issue, if any shall be disclosed under an appropriate separate head in the balance sheet of our Company indicating the form in which such unutilized monies have been invested.

# **RESTRICTIONS ON FOREIGN OWNERSHIP OF INDIAN SECURITIES**

Foreign investment in Indian securities is regulated through the Industrial Policy, 1991 of the Government of India and FEMA. While the Industrial Policy, 1991 prescribes the limits and the conditions subject to which foreign investment can be made in different sectors of the Indian economy, FEMA regulates the precise manner in which such investment may be made. Under the Industrial Policy, unless specifically restricted, foreign investment is freely permitted in all sectors of the Indian economy up to any extent and without any prior approvals, but the foreign investor is required to follow certain prescribed procedures for making such investment. The RBI and the concerned ministries/departments are responsible for granting approval for foreign investment. The Government has from time to time made policy pronouncements on foreign direct investment ("FDI") through press notes and press releases. The DPIIT issued the Consolidated FDI Policy Circular of 2020 ("Consolidated FDI Policy"), which, with effect from October 15, 2020 consolidated and superseded all previous press notes, press releases, circulars and clarifications on FDI issued by DPIIT that were in force and effect prior to October 15, 2020. The Consolidated FDI Policy will be valid until the DPIIT issues an updated circular. FDI in companies engaged in sectors/ activities which are not listed in the FDI Policy is permitted up to 100% of the paid-up share capital of such company under the automatic route, subject to compliance with certain prescribed conditions.

The transfer of shares between an Indian resident and a non-resident does not require the prior approval of the RBI, provided that (i) the activities of the investee company are under the automatic route under the Consolidated FDI Policy and such transfer does not attract the provisions of the SEBI Takeover Regulations; (ii) the non-resident shareholding is within the sectoral limits under the Consolidated FDI Policy; and (iii) the pricing is in accordance with the guidelines prescribed by SEBI and RBI.

Further, in accordance with Press Note No. 3 (2020 Series), dated April 17, 2020 issued by the DPIIT and the Foreign Exchange Management (Non-debt Instruments) Amendment Rules, 2020 which came into effect from April 22, 2020, any investment, subscription, purchase or sale of equity instruments by entities of a country which shares land border with India or where the beneficial owner of an investment into India is situated in or is a citizen of any such country ("**Restricted Investors**"), will require prior approval of the Government, as prescribed in the Consolidated FDI Policy and the FEMA NDI Rules. Further, in the event of transfer of ownership of any existing or future foreign direct investment in an entity in India, directly or indirectly, resulting in the beneficial ownership falling within the aforesaid restriction/ purview, such subsequent change in the beneficial ownership will also require approval of the Government. Furthermore, on April 22, 2020, the Ministry of Finance, Government of India has also made a similar amendment to the FEMA NDI Rules. Pursuant to the Foreign Exchange Management (Non-debt Instruments) (Fourth Amendment) Rules, 2020, a multilateral bank or fund, of which India is a member, shall not be treated as an entity of a particular country nor shall any country be treated as the beneficial owner of the investments of such bank of fund in India. Each Bidder should seek independent legal advice about its ability to participate in the Offer. In the event such prior approval of the Government of India is required, and such approval has been obtained, the Bidder shall intimate our Company and the Registrar to the Offer in writing about such approval along with a copy thereof within the Bid/ Offer Period.

In accordance with the FEMA NDI Rules, participation by non-residents in the Offer is restricted to participation by (i) FPIs under Schedule II of the FEMA Non-debt Instruments Rules, in the Offer subject to limit of the individual holding of an FPI below 10% of the post-Offer paid-up capital of our Company on a fully diluted basis and the aggregate limit for FPI investment currently not exceeding the sectoral or statutory cap; and (ii) Eligible NRIs only on non-repatriation basis under Schedule IV of the FEMA NDI Rules.

As per the existing policy of the Government, OCBs cannot participate in the Offer.

The Equity Shares offered in the Offer have not been and will not be registered under the U.S. Securities Act or any other applicable law of the United States and, unless so registered, may not be offered or sold within the United States, except pursuant to an exemption from, or in a transaction not subject to, the registration requirements of the U.S. Securities Act and applicable state securities laws. Accordingly, the Equity Shares are only being offered and sold (i) within the United States only to persons reasonably believed to be "qualified institutional buyers" (as defined in Rule 144A under the U.S. Securities Act) in transactions exempt from, or not subject to, the registration requirements of the U.S. Securities Act, and (ii) outside the United States in offshore transactions in compliance with Regulation S under the U.S. Securities Act and the applicable laws of the jurisdiction where those offers and sales occur.

The Equity Shares have not been and will not be registered, listed or otherwise qualified in any other jurisdiction outside India and may not be offered or sold, and Bids may not be made by persons in any such jurisdiction, except in compliance with the applicable laws of such jurisdiction.

For further details, see "Offer Procedure" beginning on page 386.

The above information is given for the benefit of the Bidders. Our Company, the Selling Shareholders, severally and not jointly, and the Book Running Lead Managers are not liable for any amendments or modification or changes in applicable laws or regulations, which may occur after the date of this Red Herring Prospectus. Bidders are advised to make their independent investigations and ensure that the number of Equity Shares Bid for do not exceed the applicable limits under laws or regulations.

# SECTION VIII: DESCRIPTION OF EQUITY SHARES AND TERMS OF THE ARTICLES OF ASSOCIATION

Capitalised terms used in this section have the meanings that have been given to such terms in the Articles of Association of

our Company. The main provisions of the Articles of Association of our Company are detailed below.

This set of Articles of Association has been approved pursuant to the provisions of Section 14 of the Companies Act, 2013 and by a Special Resolution passed at the Extraordinary General Meeting of our Company held on October 3, 2023. These Articles have been adopted as the Articles of Association of the Company in substitution for and to the exclusion of all the existing Articles thereof.

#### Authorised share capital

The authorised share capital of the Company shall be such amount, divided into such class(es), denomination(s) and number of shares in the Company as stated in Clause V of the Memorandum of Association, with power to increase or reduce such capital from time to time and power to divide the shares in the capital for the time being into other classes and to attach thereto respectively such preferential, convertible, deferred, qualified, or other special rights, privileges, conditions or restrictions and to vary, modify or abrogate the same in such manner as may be determined by or in accordance with the Articles of the Company, subject to the provisions of applicable law for the time being in force.

#### New capital part of the existing capital

Except so far as otherwise provided by the conditions of issue or by these Articles, any capital raised by the creation of new shares shall be considered as part of the existing capital, and shall be subject to the provisions herein contained, with reference to the payment of calls and installments, forfeiture, lien, surrender, transfer and transmission, voting and otherwise.

#### Sub-division, consolidation and cancellation of share certificate

Subject to the provisions of the Act, the Company in its General Meetings may, by an Ordinary Resolution, from time to time:

- (a) increase the share capital by such sum, to be divided into shares of such amount as it thinks expedient;
- (b) divide, sub-divide or consolidate its shares, or any of them, and the resolution whereby any share is sub-divided, may determine that as between the holders of the shares resulting from such sub-division one or more of such shares have some preference or special advantage in relation to dividend, capital or otherwise as compared with the others;
- (c) cancel shares which at the date of such General Meeting have not been taken or agreed to be taken by any person and diminish the amount of its share capital by the amount of the shares so cancelled;
- (d) consolidate and divide all or any of its share capital into shares of larger amount than its existing shares; provided that any consolidation and division which results in changes in the voting percentage of Members shall require applicable approvals under the Act; and
- (e) convert all or any of its fully paid-up shares into stock, and reconvert that stock into fully paid-up shares of any denomination.

#### **Reduction of capital**

The Company may, by a Special Resolution as prescribed by the Act, reduce in any manner and in accordance with the provisions of the Act—

- (a) its share capital; and/or
- (b) any capital redemption reserve account; and/or
- (c) any share premium account

and in particular without prejudice to the generality of the foregoing power may be: (i) extinguishing or reducing the liability on any of its shares in respect of share capital not paid up; (ii) either with or without extinguishing or reducing liability on any of its shares, cancel paid up share capital which is lost or is unrepresented by available assets; or (iii) either with or without extinguishing or reducing liability on any of its shares, pay off any paid up share capital which is in excess of the wants of the Company; and may, if and so far as is necessary, alter its Memorandum, by reducing the amount of its share capital and of its shares accordingly.

#### **Dematerialisation of securities**

(a) The Company shall recognise interest in dematerialised securities under the Depositories Act, 1996.

Subject to the provisions of the Act, either the Company or the investor may exercise an option to issue (in case of the Company only), deal in, hold the securities (including shares) with a Depository in electronic form and the certificates in respect thereof shall be dematerialized, in which event, the rights and obligations of the parties concerned and matters connected therewith or incidental thereof shall be governed by the provisions of the Depositories Act, 1996 as amended from time to time or any statutory modification(s) thereto or re-enactment thereof, the Securities and Exchange Board of India (Depositories and Participants) Regulations, 2018 and other applicable laws.

# (b) <u>Dematerialisation/Re-materialisation of securities</u>

Notwithstanding anything to the contrary or inconsistent contained in these Articles, the Company shall be entitled to dematerialise its existing securities, re materialise its securities held in Depositories and/or offer its fresh securities in the dematerialised form pursuant to the Depositories Act, 1996 and the regulations framed thereunder, if any.

#### (c) <u>Option to receive security certificate or hold securities with the Depository</u>

Every person subscribing to or holding securities of the Company shall have the option to receive the security certificate or hold securities with a Depository. Where a person opts to hold a security with the Depository, the Company shall intimate such Depository of the details of allotment of the security and on receipt of such information, the Depository shall enter in its Record, the name of the allottees as the beneficial owner of that Security.

## (d) <u>Securities in electronic form</u>

All securities held by a Depository shall be dematerialized and held in electronic form. No certificate shall be issued for the securities held by the Depository.

#### (e) <u>Beneficial owner deemed as absolute owner</u>

Except as ordered by a court of competent jurisdiction or by applicable law required and subject to the provisions of the Act, the Company shall be entitled to treat the person whose name appears on the applicable register as the holder of any security or whose name appears as the beneficial owner of any security in the records of the Depository as the absolute owner thereof and accordingly shall not be bound to recognize any benami trust or equity, equitable contingent, future, partial interest, other claim to or interest in respect of such securities or (except only as by these Articles otherwise expressly provided) any right in respect of a security other than an absolute right thereto in accordance with these Articles, on the part of any other person whether or not it has expressed or implied notice thereof but the Board shall at their sole discretion register any security in the joint names of any two or more persons or the survivor or survivors of them.

## (f) <u>Register and index of beneficial owners</u>

The Company shall cause to be kept a register and index of Members with details of securities held in materialised and dematerialised forms in any media as may be permitted by law including any form of electronic media in accordance with all applicable provisions of the Companies Act, 2013 and the Depositories Act, 1996. The register and index of beneficial owners maintained by a Depository under the Depositories Act, 1996 shall be deemed to be a register and index of Members for the purposes of this Act. The Company shall have the power to keep in any state or country outside India, a branch Register of Members, of Members resident in that state or country.

#### Buy back of shares

Notwithstanding anything contained in these Articles, but subject to all applicable provisions of the Act or any other law for the time being in force, the Company may purchase its own shares or other specified securities.

#### Annual general meetings

- (a) The Company shall in each year hold a General Meeting as its Annual General Meeting in addition to any other meeting in that year and not more than fifteen months shall elapse between the dates of two annual general meetings.
- (b) An Annual General Meeting of the Company shall be held in accordance with the provisions of the Act.

#### **Extraordinary general meetings**

All General Meetings other than the Annual General Meeting shall be called "Extraordinary General Meeting". Provided that, the Board may, whenever it thinks fit, call an Extraordinary General Meeting.

#### Extraordinary meetings on requisition

The Board shall, on the requisition of Members, convene an Extraordinary General Meeting of the Company in the circumstances and in the manner provided under the Act.

# Notice for general meetings

All General Meetings shall be convened by giving not less than clear twenty-one (21) days' notice, in such manner as is prescribed under the Act, specifying the place, date and hour of the meeting and a statement of the business proposed to be transacted at such a meeting, in the manner mentioned in the Act. Notice shall be given to all the Members and to such persons as are under the Act and/or these Articles entitled to receive such notice from the Company but any accidental omission to give notice to or non-receipt of the notice by any Member or other person to whom it should be given shall not invalidate the proceedings of any General Meetings.

The Members may participate in General Meetings through such modes as permitted by applicable laws.

#### Shorter notice admissible

Upon compliance with the relevant provisions of the Act, an Annual General Meeting or any General Meeting may be convened by giving a shorter notice than twenty-one (21) days if consent is given in writing or by electronic mode by not less than 95 (ninety five) percent of the Shareholders entitled to vote at that meeting.

#### Voting rights of members

Subject to any rights or restrictions for the time being attached to any class or classes of shares:

- (a) On a show of hands every Member holding Equity Shares and present in person shall have one vote.
- (b) On a poll, every Member holding Equity Shares therein shall have voting rights in proportion to his share in the paid-up equity share capital.
- (c) A Member may exercise his vote at a meeting by electronic means in accordance with the Act and shall vote only once.

#### Number of directors

Unless otherwise determined by General Meeting, the number of Directors shall not be less than three (3) and not more than fifteen (15), and at least one (1) Director shall be resident of India in the previous year.

Provided that the Company may appoint more than fifteen (15) directors after passing a Special Resolution.

The following are the first Directors of the Company

- (a) Varun Alagh;
- (b) Ghazal Alagh; and

#### **Board composition**

- (1) The Board of the Company shall at all times be constituted in compliance with the applicable law including the provisions of the Act and the Securities and Exchange Board of India (Listing Obligations and Disclosure Requirements) Regulations, 2015.
- (2) The Board, which shall exercise such powers, shall manage the Company and functions as are permitted under the Act and the Charter Documents. Subject to compliance with applicable Laws and article 98, the Board shall at all times comprise a maximum of 15 (fifteen) Directors including such other number and categories of Directors, including independent Directors (as such term is understood under the Act) as may be required to comply with applicable legal and regulatory requirements under the Applicable Laws, including the Act and the Securities and Exchange Board of India (Listing Obligations and Disclosure Requirements) Regulations, 2015.

The Chairman will act in a fair and reasonable manner and shall not have a second or casting vote in any Board Meetings.

The Chairman be permitted to hold the position of both the Chairman of the Board and/or General Meeting as well as Whole time Director/ managing director/ chief executive officer /equivalent position thereof in the Company as may be decided by the Board of Directors and as permitted by applicable laws from time to time.

#### **Meetings of The Board**

(a) The Board of Directors shall meet at least four (4) times a year with a maximum gap of one hundred and twenty (120) days between two (2) meetings of the Board for the dispatch of business, adjourn and otherwise regulate its meetings and proceedings as it thinks fit in accordance with the Act. Place of meetings of the Board shall be at a location as specified in the notice convening the meeting.

- (b) The chairman may, at any time, and the secretary or such other Officer of the Company as may be authorised in this behalf on the requisition of Director shall at any time summon a meeting of the Board. Notice of at least seven (7) days in writing of every meeting of the Board shall be given to every Director and every alternate Director at his usual address whether in India or abroad, provided always that a meeting may be convened by a shorter notice to transact urgent business subject to the condition that at least one independent director, if any, shall be present at the meeting and in case of absence of independent directors from such a meeting of the Board, decisions taken at such a meeting shall be circulated to all the directors and shall be final only on ratification thereof by at least one independent director, if any.
- (c) The notice of each meeting of the Board shall include (i) the time for the proposed meeting; (ii) the venue for the proposed meeting; and (iii) an agenda setting out the business proposed to be transacted at the meeting.
- (d) To the extent permissible by applicable law, the Directors may participate in a meeting of the Board or any committee thereof, through electronic mode, that is, by way of video conferencing i.e., audio visual electronic communication facility. The notice of the meeting must inform the Directors regarding the availability of participation through video conferencing. Any Director participating in a meeting through the use of video conferencing shall be counted for the purpose of quorum.

## SECTION IX: OTHER INFORMATION

# MATERIAL CONTRACTS AND DOCUMENTS FOR INSPECTION

The copies of the following documents and contracts which have been entered or are to be entered into by our Company (not being contracts entered into in the ordinary course of business carried on by our Company) which are or may be deemed material will be attached to the copy of this Red Herring Prospectus which will be filed with the RoC. Copies of the contracts and also the documents for inspection referred to hereunder, may be inspected at our Registered Office between 10 a.m. and 5 p.m. on all Working Days from date of this Red Herring Prospectus until the Bid/ Offer Closing Date. The copies of the contracts and also the documents for inspection referred to hereunder will be uploaded on the website of our Company at https://honasa.in/investor/, and will be available for inspection from date of this Red Herring Prospectus until the Bid/ Offer Closing Date (except for such agreements executed after the Bid/ Offer Closing Date).

# A. Material Contracts for the Offer

- (1) Offer Agreement dated December 28, 2022, amongst our Company, the Selling Shareholders and the BRLMs, as amended pursuant to amendment agreement dated October 19, 2023.
- (2) Registrar Agreement dated December 23, 2022, amongst our Company, the Selling Shareholders, and the Registrar to the Offer.
- (3) Cash Escrow and Sponsor Banks Agreement dated October 19, 2023 amongst our Company, the Selling Shareholders, the Registrar to the Offer, the BRLMs, the Syndicate Members, the Escrow Collection Bank(s), Sponsor Banks, Public Offer Account Bank and the Refund Bank(s).
- (4) Share Escrow Agreement dated October 18, 2023 amongst the Selling Shareholders, our Company and the Share Escrow Agent.
- (5) Syndicate Agreement dated October 19, 2023 amongst our Company, the Selling Shareholders, the BRLMs, Registrar and Syndicate Members.
- (6) Underwriting Agreement dated [•] amongst our Company, the Selling Shareholders, and the Underwriters.

# B. Material Documents

- (1) Certified copies of updated MoA and AoA, amended from time to time.
- (2) Certificates of incorporation of the Company dated September 16, 2016 and November 11, 2022 issued to our Company, issued by the RoC.
- (3) Resolution of the Board of Directors dated December 15, 2022 authorising the Offer and other related matters.
- (4) Resolution of the Board of Directors dated December 22, 2023 and IPO Committee on December 28, 2023 approving the DRHP.
- (5) Resolution of the Board of Directors dated October 21, 2023 and IPO Committee on October 23, 2023 approving this RHP.
- (6) Consent letter received from the following Selling Shareholders:

Sl. No.	Name of the Selling Shareholders	Date of the consent letter
1.	Varun Alagh	December 28, 2022
2.	Ghazal Alagh	December 28, 2022
3.	Fireside Ventures Fund	October 10, 2023
4.	Sofina	October 10, 2023
5.	Stellaris	October 9, 2023
6.	Kunal Bahl	October 9, 2023
7.	Rishabh Harsh Mariwala	October 9, 2023
8.	Rohit Kumar Bansal	October 9, 2023
9.	Shilpa Shetty Kundra	October 7, 2023

- (7) Shareholder's Agreement dated December 16, 2021 entered into between and amongst the Company, the Promoters, Suhail Sameer, Fireside Ventures Trust, Sofina, Fireside Ventures Fund, Peak XV, Sequoia Capital, Stellaris, Kunal Bahl, Rohit Kumar Bansal, Rishabh Harsh Mariwala and Evolvence India Fund III Ltd read with the letter dated March 31, 2022 from all the Shareholders formally documenting the agreement amongst all the Shareholders on April 1, 2021 for waiver of the buy back obligation of the Company.
- (8) SHA Amendment Agreement dated December 15, 2022 to the Shareholder's Agreement.

- (9) 2023 SHA Amendment Agreement dated October 13, 2023 to the Shareholder's Agreement.
- (10) Employment Agreement dated December 22, 2022 between Varun Alagh and our Company.
- (11) Employment Agreement dated December 22, 2022 between Ghazal Alagh and Company.
- (12) Written consent dated October 23, 2023 from our Statutory Auditor, namely, S.R. Batliboi & Associates LLP to include their names as required under section 26(1) of the Companies Act, 2013 read with SEBI ICDR Regulations, in this RHP, and as an "expert" as defined under section 2(38) of the Companies Act, 2013 in in respect of their (a) examination report dated October 13, 2023 on the Restated Ind AS Summary Statements, and (b) report dated October 13, 2023 on the statement of special tax benefits and such consent has not been withdrawn as on the date of this RHP. However, the term "expert" shall not be construed to mean an "expert" as defined under the U.S. Securities Act.
- (13) The examination report dated October 13, 2023 of our Statutory Auditor on the Restated Ind AS Summary Statements, included in this Red Herring Prospectus.
- (14) The report on statement of possible special tax benefits dated October 13, 2023 from our Statutory Auditors.
- (15) Consents of our Directors, our Company Secretary and Compliance Officer, Legal Counsel to our Company as to Indian law, Bankers to our Company, Banker(s) to the Offer, the BRLMs, Syndicate Members, and the Registrar to the Offer.
- (16) Written consent letter dated October 13, 2023 from B.B. & Associates, Chartered Accountants from ICAI, to include their name as required under Section 26(1) of the Companies Act, 2013 read with SEBI ICDR Regulations in this Red Herring Prospectus and as an 'expert' as defined under Section 2(38) of Companies Act, 2013 in respect of the certificates issued by them in their capacity as an independent chartered accountant to our Company.
- (17) Resolution dated December 23, 2022 and October 13, 2023 passed by the Audit Committee approving the KPIs for disclosure;
- (18) Consent letter dated October 7. 2023 from RedSeer with respect to RedSeer Report.
- (19) Consent letter dated October 3, 2023 issued by GoldVIP Technology Solutions Private Limited.
- (20) Consent letter dated September 27, 2023 issued by NielsenIQ (India) Private Limited.
- (21) Certificate dated October 13, 2023 issued by B.B. & Associates, Chartered Accountants certifying the KPIs of the Company.
- (22) Share purchase and share subscription agreement dated December 22, 2021 entered between our Company, Vishal Gupta, Prashant Sinha, Mohamed Asif, Just4Kids, amongst others along with the addendum to the share purchase and share subscription agreement dated June 24, 2022.
- (23) Memorandum of understanding dated October 20, 2022 entered between our Company, Vishal Gupta, Prashant Sinha, Mohamed Asif and Just4Kids.
- (24) Shareholders agreement dated December 22, 2021 as amended by the amendment agreement dated June 24, 2022 entered between our Company, Just4Kids, Vishal Gupta, Prashant Sinha and Mohamed Asif.
- (25) Share purchase and share subscription agreement dated February 17, 2022 entered between our Company, Fusion, Aneesh Sheth, Ashit Sheth, amongst others.
- (26) Share purchase agreement dated October 20, 2022 executed between our Company, Fusion and Aneesh Sheth.
- (27) Shareholders agreement dated February 17, 2022 as amended by the addendum agreement dated August 11, 2022, each entered between our Company, Fusion, Aneesh Sheth.
- (28) 1<sup>st</sup> addendum to the shareholders agreement dated February 17, 2022 entered between Fusion, our Company and Aneesh Sheth.
- (29) Agreement between our Company and TLG India Private Limited dated December 8, 2022 read with addendum dated October 6, 2023.
- (30) Industry Report titled "Report on Beauty and Personal Care Market in India" dated October 7, 2023 prepared and issued by RedSeer and commissioned and paid for by the Company, exclusively for the purpose of this Offer.

- (31) Audited Special Purpose Ind AS standalone financial statements of the Company as at and for the years ended March 31, 2021 and March 31, 2020.
- (32) E-mail dated May 8, 2023 received from SEBI pursuant to a complaint received from JK on May 2, 2023 in relation to certain disclosures in the DRHP, along with our replies dated May 16, 2023, to SEBI and JK.
- (33) Copies of annual reports of our Company for the preceding three Fiscals.
- (34) Due Diligence Certificate dated December 28, 2023 addressed to SEBI from the BRLMs.
- (35) In-principle listing approvals dated January 18, 2023 and January 19, 2023 issued by BSE and NSE respectively.
- (36) Tripartite agreement dated December 6, 2021 amongst our Company, NSDL and the Registrar to the Offer.
- (37) Tripartite agreement dated August 5, 2022 amongst our Company, CDSL and the Registrar to the Offer.
- (38) SEBI final observation letter dated July 28, 2023.

Any of the contracts or documents mentioned in this Red Herring Prospectus may be amended or modified at any time if so required in the interest of our Company or if required by the other parties, without notice to the Shareholders subject to compliance of the provisions contained in the Companies Act and other relevant statutes.

I hereby certify and declare that all relevant provisions of the Companies Act and the guidelines, regulations or rules issued by the Government of India or the guidelines, regulations or rules issued by SEBI, established under Section 3 of the SEBI Act, as the case may be, have been complied with and no statement, disclosure and undertaking made in this Red Herring Prospectus is contrary to the provisions of the Companies Act, the SCRA, the SCRR, the SEBI Act, each as amended or rules made or guidelines or regulations issued thereunder, as the case may be. I further certify that all the statements and disclosures made in this Red Herring Prospectus are true and correct.

# SIGNED BY THE DIRECTOR OF OUR COMPANY

Varun Alagh Chairman, Whole-time Director and Chief Executive Officer

Place: Grungeram Date: 23/10/2023

I hereby certify and declare that all relevant provisions of the Companies Act and the guidelines, regulations or rules issued by the Government of India or the guidelines, regulations or rules issued by SEBI, established under Section 3 of the SEBI Act, as the case may be, have been complied with and no statement, disclosure and undertaking made in this Red Herring Prospectus is contrary to the provisions of the Companies Act, the SCRA, the SCRR, the SEBI Act, each as amended or rules made or guidelines or regulations issued thereunder, as the case may be. I further certify that all the statements and disclosures made in this Red Herring Prospectus are true and correct.

SIGNED BY THE DIRECTOR OF OUR COMPANY

Ghazal Aligh.

Ghazal Alagh Whole-time Director and Chief Innovation Officer

Place: Gulugram. Date: 23/10/2023

I hereby certify and declare that all relevant provisions of the Companies Act and the guidelines, regulations or rules issued by the Government of India or the guidelines, regulations or rules issued by SEBI, established under Section 3 of the SEBI Act, as the case may be, have been complied with and no statement, disclosure and undertaking made in this Red Herring Prospectus is contrary to the provisions of the Companies Act, the SCRA, the SCRR, the SEBI Act, each as amended or rules made or guidelines or regulations issued thereunder, as the case may be. I further certify that all the statements and disclosures made in this Red Herring Prospectus are true and correct.

# SIGNED BY THE DIRECTOR OF OUR COMPANY

Ishaan Mittal

Non-Executive Director

Place: Bengaluru

I hereby certify and declare that all relevant provisions of the Companies Act and the guidelines, regulations or rules issued by the Government of India or the guidelines, regulations or rules issued by SEBI, established under Section 3 of the SEBI Act, as the case may be, have been complied with and no statement, disclosure and undertaking made in this Red Herring Prospectus is contrary to the provisions of the Companies Act, the SCRA, the SCRR, the SEBI Act, each as amended or rules made or guidelines or regulations issued thereunder, as the case may be. I further certify that all the statements and disclosures made in this Red Herring Prospectus are true and correct.

SIGNED BY THE DIRECTOR OF OUR COMPANY

Vivek Gambh

Vivek Gambhir Independent Director

Place: New Delhi Date: 23/10/2023

I hereby certify and declare that all relevant provisions of the Companies Act and the guidelines, regulations or rules issued by the Government of India or the guidelines, regulations or rules issued by SEBI, established under Section 3 of the SEBI Act, as the case may be, have been complied with and no statement, disclosure and undertaking made in this Red Herring Prospectus is contrary to the provisions of the Companies Act, the SCRA, the SCRR, the SEBI Act, each as amended or rules made or guidelines or regulations issued thereunder, as the case may be. I further certify that all the statements and disclosures made in this Red Herring Prospectus are true and correct.

# SIGNED BY THE DIRECTOR OF OUR COMPANY

-55

Subramaniam Somasundaram Independent Director

Place: (1) Rongalose Date: (1) 23/10/2023

I hereby certify and declare that all relevant provisions of the Companies Act and the guidelines, regulations or rules issued by the Government of India or the guidelines, regulations or rules issued by SEBI, established under Section 3 of the SEBI Act, as the case may be, have been complied with and no statement, disclosure and undertaking made in this Red Herring Prospectus is contrary to the provisions of the Companies Act, the SCRA, the SCRR, the SEBI Act, each as amended or rules made or guidelines or regulations issued thereunder, as the case may be. I further certify that all the statements and disclosures made in this Red Herring Prospectus are true and correct.

SIGNED BY THE DIRECTOR OF OUR COMPANY

Nanta conto

Namita Gupta Independent Director

Place: Gurug ram

Date: 23/10/2023

I hereby certify and declare that all relevant provisions of the Companies Act and the guidelines, regulations or rules issued by the Government of India or the guidelines, regulations or rules issued by SEBI, established under Section 3 of the SEBI Act, as the case may be, have been complied with and no statement, disclosure and undertaking made in this Red Herring Prospectus is contrary to the provisions of the Companies Act, the SCRA, the SCRR, the SEBI Act, each as amended or rules made or guidelines or regulations issued thereunder, as the case may be. I further certify that all the statements and disclosures made in this Red Herring Prospectus are true and correct.

# SIGNED BY THE CHIEF FINANCIAL OFFICER OF OUR COMPANY

Raman Preet Sohi Chief Financial Officer

Place: Guugsam

Date: 23/10/2023

I, Varun Alagh, hereby confirm that all statements, disclosures and undertakings specifically made by me in this Red Herring Prospectus in relation to me, as a Promoter Selling Shareholder and my portion of the Offered Shares, are true and correct. I assume no responsibility, as a Promoter Selling Shareholder for any other statements, disclosures and undertakings, including, any of the statements, disclosures or undertakings made or confirmed by or relating to the Company or any other Selling Shareholder(s) or any other person(s) in this Red Herring Prospectus.

Varun Alagh Place: Gurugram Date: 23.10,2023

I, Ghazal Alagh, hereby confirm that all statements, disclosures and undertakings specifically made by me in this Red Herring Prospectus in relation to me, as a Promoter Selling Shareholder and my portion of the Offered Shares, are true and correct. I assume no responsibility, as a Promoter Selling Shareholder for any other statements, disclosures and undertakings, including, any of the statements, disclosures or undertakings made or confirmed by or relating to the Company or any other Selling Shareholder(s) or any other person(s) in this Red Herring Prospectus.

George Hege.

Ghazal Alagh Place: Gurugram Date: 23.10.2023

We, Fireside Ventures Investment Fund – I, hereby confirm that all statements, disclosures and undertakings specifically made by us in this Red Herring Prospectus in relation to us, as an Investor Selling Shareholder and our portion of the Offered Shares, are true and correct. Fireside Ventures Investment Fund – I, assumes no responsibility as an Investor Selling Shareholder, for any other statements, disclosures and undertakings, including, any of the statements, disclosures or undertakings made or confirmed by or relating to the Company or any other Selling Shareholder(s) or any other person(s) in this Red Herring Prospectus.

Signed on behalf of Fireside Ventures Investment Fund - 1

(a scheme of Fireside Ventures Investment Trust) acting through its trustee Catalyst Trusteeship Limited (erstwhile Milestone Trusteeship Services Pvt Ltd) and duly represented by its investment manager Fireside Investment Advisory LLP

Authorised Signatory: Kanwaljit Singh

Place: Bangalore

We, Sofina Ventures SA, hereby confirm that all statements, disclosures and undertakings specifically made by us in this Red Herring Prospectus in relation to us, as an Investor Selling Shareholder and our portion of the Offered Shares, are true and correct. Sofina Ventures SA assumes no responsibility as an Investor Selling Shareholder, for any other statements, disclosures and undertakings, including, any of the statements, disclosures or undertakings made or confirmed by or relating to the Company or any other Selling Shareholder(s) or any other person(s) in this Red Herring Prospectus.

Signed on behalf of Sofina Ventures SA

Authorised Signatory: Amélie Lagache

Place: Brussels

Date: October 23, 2023

Signed on behalf of Sofina Ventures SA

Authorised Signatory: Wauthier de Bassompierre

Place: Brussels

We, Stellaris Venture Partners India I, hereby confirm that all statements, disclosures and undertakings specifically made by us in this Red Herring Prospectus in relation to us, as an Investor Selling Shareholder and our portion of the Offered Shares, are true and correct. Stellaris Venture Partners India I, assumes no responsibility as an Investor Selling Shareholder, for any other statements, disclosures and undertakings, including, any of the statements, disclosures or undertakings made or confirmed by or relating to the Company or any other Selling Shareholder(s) or any other per on(a) in this Red Herring Prospectus.



Signed on behalf of Stellaris Venture Partners India I (a scheme of Stellaris Venture Partners India Trust) acting through its trustee Catalyst Trusteeship Limited (erstwhile Milestone Trusteeship Services Pvt Ltd) and duly represented by its investment manager Stellaris Advisors LLP

Authorised Signatory: RAHUL CHOWDHKI

Place: Bangalore

I, Kunal Bahl, hereby confirm that all statements, disclosures and undertakings specifically made by me in this Red Herring Prospectus in relation to me, as an Other Selling Shareholder and my portion of the Offered Shares, are true and correct. I assume no responsibility as an Other Selling Shareholder, for any other statements, disclosures and undertakings, including, any of the statements, disclosures or undertakings made or confirmed by or relating to the Company or any other Selling Shareholder(s) or any other person(s) in this Red Herring Prospectus.

Kunal Bohl

Kunal Bahl Place: GURUGRAM Date: October 23, 2023

I, Rishabh Harsh Mariwala, hereby confirm that all statements, disclosures and undertakings specifically made by me in this Red Herring Prospectus in relation to me, as an Other Selling Shareholder and my portion of the Offered Shares, are true and correct. I assume no responsibility as an Other Selling Shareholder, for any other statements, disclosures and undertakings, including, any of the statements, disclosures or undertakings made or confirmed by or relating to the Company or any other Selling Shareholder(s) or any other person(s) in this Red Herring Prospectus.

Khhaina

Rishabh Harsh Mariwala

Place: Mumbai Date: October 23, 2023

I, Rohit Kumar Bansal, hereby confirm that all statements, disclosures and undertakings specifically made by me in this Red Herring Prospectus in relation to me, as an Other Selling Shareholder and my portion of the Offered Shares, are true and correct. I assume no responsibility as an Other Selling Shareholder, for any other statements, disclosures and undertakings, including, any of the statements, disclosures or undertakings made or confirmed by or relating to the Company or any other Selling Shareholder(s) or any other person(s) in this Red Herring Prospectus.

- Thent Famel.

Rohit Kumar Bansal

Place: Gurugram

I, Shilpa Shetty Kundra, hereby confirm that all statements, disclosures and undertakings specifically made by me in this Red Herring Prospectus in relation to me, as an Other Selling Shareholder and my portion of the Offered Shares, are true and correct. I assume no responsibility as an Other Selling Shareholder, for any other statements, disclosures and undertakings, including, any of the statements, disclosures or undertakings made or confirmed by or relating to the Company or any other Selling Shareholder(s) or any other person(s) in this Red Herring Prospectus.

Shilpa Shetty Kundra Place: Mumbai

Date: 23/10/2023